

MotorLand Aragon 5.077 m

1 / 2

Aragon Round, 1-2-3 April 2016

Superstock 1000 - Results Qualifying

No.	Rider	Nat	Team	Bike	Time	Gap	Rel.	Laps	Speed	
									Avg	Max
1	21 F. MARINO	FRA	PATA Yamaha Official Stock Team	Yamaha YZF R1	1'52.773			12	162,071	295,1
2	12 M. RINALDI	ITA	Aruba.it Racing - Junior Team	Ducati 1199 Panigale R	1'52.845	0.072	0.072	10	161,967	293,5
3	5 M. FACCANI	ITA	Triple-M Racing	Ducati 1199 Panigale R	1'52.927	0.154	0.082	10	161,850	287,2
4	84 R. RUSSO	ITA	PATA Yamaha Official Stock Team	Yamaha YZF R1	1'52.960	0.187	0.033	11	161,802	298,3
5	2 R. TAMBURINI	ITA	Nuova M2 Racing	Aprilia RSV4 RF	1'53.005	0.232	0.045	12	161,738	296,7
6	35 R. DE ROSA	ITA	Althea BMW Racing Team	BMW S 1000 RR	1'53.022	0.249	0.017	11	161,714	297,5
7	36 L. MERCADO	ARG	Aruba.it Racing - Junior Team	Ducati 1199 Panigale R	1'53.814	1.041	0.792	10	160,588	297,5
8	7 M. SCHEIB	CHI	TARGO Bank EasyRace SBK Team	BMW S 1000 RR	1'53.895	1.122	0.081	10	160,474	293,5
9	74 K. CALIA	ITA	Nuova M2 Racing	Aprilia RSV4 RF	1'54.073	1.300	0.178	11	160,224	299,2
10	41 F. D'ANNUNZIO	ITA	FDA Racing Team	BMW S 1000 RR	1'54.098	1.325	0.025	11	160,189	288,0
11	54 T. RAZGATLIOGLU	TUR	Kawasaki Puccetti Racing	Kawasaki ZX-10R	1'54.481	1.708	0.383	11	159,653	294,3
12	11 J. GUARNONI	FRA	Pedercini Racing Kawasaki	Kawasaki ZX-10R	1'54.532	1.759	0.051	11	159,582	291,1
13	70 L. VITALI	ITA	Team 2R Racing	BMW S 1000 RR	1'54.567	1.794	0.035	11	159,533	289,5
14	44 A. TUCCI	ITA	Berclaz Racing by MotoXracing	Yamaha YZF R1	1'54.684	1.911	0.117	10	159,370	293,5
15	87 L. MARCONI	ITA	Team Trasimeno	Yamaha YZF R1	1'54.701	1.928	0.017	11	159,346	292,7
16	58 E. PUSCEDDU	ITA	SK-Racing Team by Barni	Ducati 1199 Panigale R	1'54.833	2.060	0.132	4	159,163	285,0
17	59 A. MANTOVANI	ITA	Guandalini Racing Yamaha	Yamaha YZF R1	1'54.884	2.111	0.051	10	159,093	293,5
18	67 B. STARING	AUS	Agro On-Benjan-Kawasaki	Kawasaki ZX-10R	1'54.960	2.187	0.076	12	158,987	292,7
19	23 C. PONSSON	FRA	Pedercini Racing Kawasaki	Kawasaki ZX-10R	1'55.025	2.252	0.065	12	158,898	288,0
20	123 L. SALVADORI	ITA	GP Project	Aprilia RSV4 RF	1'55.029	2.256	0.004	10	158,892	287,2
21	77 W. TESSELS	NED	MTM / HS Kawasaki	Kawasaki ZX-10R	1'55.122	2.349	0.093	12	158,764	290,3
22	43 F. MASSEI	ITA	Team Trasimeno	Yamaha YZF R1	1'55.125	2.352	0.003	11	158,760	289,5
23	3 S. SUCHET	SUI	Berclaz Racing by MotoXracing	Yamaha YZF R1	1'55.309	2.536	0.184	12	158,506	290,3
24	32 M. MOSER	GER	Triple-M Racing	Ducati 1199 Panigale R	1'55.412	2.639	0.103	11	158,365	283,5
25	69 D. MCFADDEN	RSA	Agro On-Benjan-Kawasaki	Kawasaki ZX-10R	1'55.437	2.664	0.025	10	158,331	291,1
26	16 G. BLACK	GBR	MTM / HS Kawasaki	Kawasaki ZX-10R	1'55.472	2.699	0.035	12	158,283	282,7
27	121 A. ANDREOZZI	ITA	Team Pedercini	Kawasaki ZX-10R	1'55.626	2.853	0.154	4	158,072	283,5
28	19 J. PUFFE	GER	Agro On-Benjan-Kawasaki	Kawasaki ZX-10R	1'55.730	2.957	0.104	11	157,930	294,3
29	93 R. MERCANDELLI	ITA	Team Pedercini	Kawasaki ZX-10R	1'56.638	3.865	0.908	11	156,700	283,5
30	9 T. FINSTERBUSCH	GER	BCC-Racing Team	Yamaha YZF R1	1'56.925	4.152	0.287	11	156,316	288,8
31	51 E. VIONNET	SUI	Motos Vionnet	BMW S 1000 RR	1'56.973	4.200	0.048	13	156,251	293,5
32	13 F. SANCHIONI	ITA	PUNTO MOTO Corse by Clasitaly	Kawasaki ZX-10R	1'57.078	4.305	0.105	12	156,111	289,5
33	91 L. OPPEDISANO	ITA	Saviofficina Racingteam	Kawasaki ZX-10R	1'57.086	4.313	0.008	12	156,101	287,2
34	95 M. POPOV	CZE	DRT Racing Team	Yamaha YZF R1	1'57.151	4.378	0.065	13	156,014	291,1
35	47 R. HARTOG	NED	Team Hartog - Jenik - Against Cance	Kawasaki ZX-10R	1'57.194	4.421	0.043	11	155,957	289,5
36	99 F. CAVALLI	ITA	PUNTO MOTO Corse by Clasitaly	Kawasaki ZX-10R	1'57.714	4.941	0.520	12	155,268	284,2
37	26 M. SBAIZ	ITA	Berclaz Racing by MotoXracing	Yamaha YZF R1	1'57.915	5.142	0.201	2	155,003	285,7
38	18 L. DE ULACIA	ESP	Kawasaki Palmeto PL Racing	Kawasaki ZX-10R	1'58.164	5.391	0.249	12	154,677	285,7
39	6 A. SIMONESCHI	ITA	BWG Racing	Kawasaki ZX-10R	2'00.124	7.351	1.960	10	152,153	281,3
----- Not Qualified -----										
NQ	34 T. TOFFEL	SUI	Motos Vionnet	BMW S 1000 RR	2'00.704	7.931	0.580	12	151,422	288,0

Qualifying Lap Time (107% of 1'52.773): 2'00.668

AIR	Humidity:	36%	Temp:	16°C
TRACK	Condition:	Dry	Temp:	35°C

Lap Record:	2015 L.Savadori	1'52.577	162,350	Km/h
Best Lap:	2015 L.Savadori	1'52.577	162,350	Km/h

Start 02/04/2016 14:15
End 14:47

The results are provisional until the end of the time limit for protests and appeals and the completion of the technical checks.

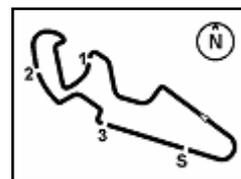
FICR PERUGIA TIMING



Official Tyre Supplier



Official Timekeeper



Aragon Round, 1-2-3 April 2016 Superstock 1000 - Results Qualifying

Session Highlights

14.15.12		Start
14.19.55	Russo	On the Gravel - Re-Joined - Turn 1
14.21.34		On the Gravel - Re-Joined
14.21.58	Sbaiz	Crashed - Rider OK - Turn 4
14.25.56	Sbaiz	Entered Pits
14.34.25	Pusceddu	Crashed - Rider OK - Turn 5
14.35.10	Andreozzi	Crashed - Rider OK - Turn 16
14.36.30	Andreozzi	Entered Pits
14.36.37	Pusceddu	Entered Pits
14.40.33	Vitali	On the Gravel - Re-Joined
14.46.04	De Rosa	Crashed - Rider OK - Turn 7
14.46.22	De Rosa	Re-joined
14.47.23		End Of Session

Fastest Laps Sequence

No.	Rider	Nat	Team	Bike	Local Time	Time	Gap	Avg
21	F. MARINO	FRA	PATA Yamaha Official Stock Team	Yamaha YZF R1	14:18'48.083	1'55.611		158,092
84	R. RUSSO	ITA	PATA Yamaha Official Stock Team	Yamaha YZF R1	14:19'24.544	1'55.286	-0.325	158,538
36	L. MERCADO	ARG	Aruba.it Racing - Junior Team	Ducati 1199 Panigale R	14:19'27.092	1'55.238	-0.048	158,604
5	M. FACCANI	ITA	Triple-M Racing	Ducati 1199 Panigale R	14:20'10.159	1'54.296	-0.942	159,911
5	M. FACCANI	ITA	Triple-M Racing	Ducati 1199 Panigale R	14:22'04.303	1'54.144	-0.152	160,124
21	F. MARINO	FRA	PATA Yamaha Official Stock Team	Yamaha YZF R1	14:22'36.517	1'54.067	-0.077	160,232
84	R. RUSSO	ITA	PATA Yamaha Official Stock Team	Yamaha YZF R1	14:23'37.778	1'53.796	-0.271	160,614
21	F. MARINO	FRA	PATA Yamaha Official Stock Team	Yamaha YZF R1	14:34'15.186	1'52.773	-1.023	162,071

02/04/2016 Start
14:15

End
14:47

The results are provisional until the end of the time limit for protests and appeals and the completion of the technical checks.

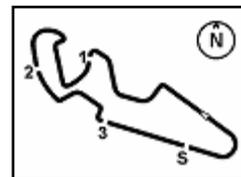
FICR PERUGIA TIMING



Official Tyre Supplier



Official Timekeeper



Aragon Round, 1-2-3 April 2016

Superstock 1000 - Best Sector & Speed Qualifying

MotorLand Aragon 5.077 m

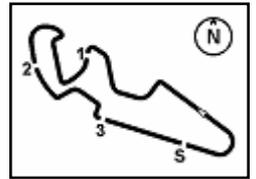
Best Lap

1	21 F. MARINO	Yamaha YZF R1	1'52.773
2	12 M. RINALDI	Ducati 1199 Panigale R	1'52.845
3	5 M. FACCANI	Ducati 1199 Panigale R	1'52.927
4	84 R. RUSSO	Yamaha YZF R1	1'52.960
5	2 R. TAMBURINI	Aorilia RS4 RF	1'53.005
6	35 R. DE ROSA	BMW S 1000 RR	1'53.022
7	36 L. MERCADO	Ducati 1199 Panigale R	1'53.814
8	7 M. SCHEIB	BMW S 1000 RR	1'53.895
9	74 K. CALIA	Aorilia RS4 RF	1'54.073
10	41 F. D'ANNUNZIO	BMW S 1000 RR	1'54.098
11	54 T. RAZGATLIOGLU	Kawasaki ZX-10R	1'54.481
12	11 J. GUARNONI	Kawasaki ZX-10R	1'54.532
13	70 L. VITALI	BMW S 1000 RR	1'54.567
14	44 A. TUCCI	Yamaha YZF R1	1'54.684
15	87 L. MARCONI	Yamaha YZF R1	1'54.701
16	58 E. PUSCEDDU	Ducati 1199 Panigale R	1'54.833
17	59 A. MANTOVANI	Yamaha YZF R1	1'54.884
18	67 B. STARING	Kawasaki ZX-10R	1'54.960
19	23 C. PONSSON	Kawasaki ZX-10R	1'55.025
20	123 L. SALVADORI	Aorilia RS4 RF	1'55.029
21	77 W. TESSELS	Kawasaki ZX-10R	1'55.122
22	43 F. MASSEI	Yamaha YZF R1	1'55.125
23	3 S. SUCHET	Yamaha YZF R1	1'55.309
24	32 M. MOSER	Ducati 1199 Panigale R	1'55.412
25	69 D. MCFADDEN	Kawasaki ZX-10R	1'55.437
26	16 G. BLACK	Kawasaki ZX-10R	1'55.472
27	121 A. ANDREOZZI	Kawasaki ZX-10R	1'55.626
28	19 J. PUFFE	Kawasaki ZX-10R	1'55.730
29	93 R. MERCANDELLI	Kawasaki ZX-10R	1'56.638
30	9 T. FINSTERBUSCH	Yamaha YZF R1	1'56.925
31	51 E. VIONNET	BMW S 1000 RR	1'56.973
32	13 F. SANCHIONI	Kawasaki ZX-10R	1'57.078
33	91 L. OPPEDISANO	Kawasaki ZX-10R	1'57.086
34	95 M. POPOV	Yamaha YZF R1	1'57.151
35	47 R. HARTOG	Kawasaki ZX-10R	1'57.194
36	99 F. CAVALLI	Kawasaki ZX-10R	1'57.714
37	26 M. SBAIZ	Yamaha YZF R1	1'57.915
38	18 L. DE ULACIA	Kawasaki ZX-10R	1'58.164
39	6 A. SIMONESCHI	Kawasaki ZX-10R	2'00.124
40	34 T. TOFFEL	BMW S 1000 RR	2'00.704

Top Speeds

1	74 K. CALIA	Aprilia RS4 RF	299.2
2	84 R. RUSSO	Yamaha YZF R1	298.3
3	36 L. MERCADO	Ducati 1199 Panigale R	297.5
4	35 R. DE ROSA	BMW S 1000 RR	297.5
5	2 R. TAMBURINI	Aorilia RS4 RF	296.7
6	21 F. MARINO	Yamaha YZF R1	295.1
7	54 T. RAZGATLIOGLU	Kawasaki ZX-10R	294.3
8	19 J. PUFFE	Kawasaki ZX-10R	294.3
9	51 E. VIONNET	BMW S 1000 RR	293.5
10	44 A. TUCCI	Yamaha YZF R1	293.5
11	12 M. RINALDI	Ducati 1199 Panigale R	293.5
12	59 A. MANTOVANI	Yamaha YZF R1	293.5
13	7 M. SCHEIB	BMW S 1000 RR	293.5
14	67 B. STARING	Kawasaki ZX-10R	292.7
15	87 L. MARCONI	Yamaha YZF R1	292.7
16	69 D. MCFADDEN	Kawasaki ZX-10R	291.1
17	11 J. GUARNONI	Kawasaki ZX-10R	291.1
18	95 M. POPOV	Yamaha YZF R1	291.1
19	3 S. SUCHET	Yamaha YZF R1	290.3
20	77 W. TESSELS	Kawasaki ZX-10R	290.3
21	70 L. VITALI	BMW S 1000 RR	289.5
22	43 F. MASSEI	Yamaha YZF R1	289.5
23	13 F. SANCHIONI	Kawasaki ZX-10R	289.5
24	47 R. HARTOG	Kawasaki ZX-10R	289.5
25	9 T. FINSTERBUSCH	Yamaha YZF R1	288.8
26	23 C. PONSSON	Kawasaki ZX-10R	288.8
27	41 F. D'ANNUNZIO	BMW S 1000 RR	288.0
28	34 T. TOFFEL	BMW S 1000 RR	288.0
29	123 L. SALVADORI	Aorilia RS4 RF	287.2
30	5 M. FACCANI	Ducati 1199 Panigale R	287.2
31	91 L. OPPEDISANO	Kawasaki ZX-10R	287.2
32	18 L. DE ULACIA	Kawasaki ZX-10R	285.7
33	26 M. SBAIZ	Yamaha YZF R1	285.7
34	58 E. PUSCEDDU	Ducati 1199 Panigale R	285.0
35	99 F. CAVALLI	Kawasaki ZX-10R	284.2
36	93 R. MERCANDELLI	Kawasaki ZX-10R	283.5
37	121 A. ANDREOZZI	Kawasaki ZX-10R	283.5
38	32 M. MOSER	Ducati 1199 Panigale R	283.5
39	16 G. BLACK	Kawasaki ZX-10R	282.7
40	6 A. SIMONESCHI	Kawasaki ZX-10R	281.3

Seg. 1			Seg. 2			Seg. 3			Seg. 4			Seg. 5		
1	84 R. RUSSO	32.144	1	35 R. DE ROSA	31.707	1	12 M. RINALDI	21.744	1	35 R. DE ROSA	11.027	1	21 F. MARINO	15.580
2	12 M. RINALDI	32.160	2	5 M. FACCANI	31.753	2	21 F. MARINO	21.755	2	74 K. CALIA	11.070	2	35 R. DE ROSA	15.582
3	2 R. TAMBURINI	32.182	3	12 M. RINALDI	31.777	3	84 R. RUSSO	21.768	3	7 M. SCHEIB	11.190	3	12 M. RINALDI	15.704
4	21 F. MARINO	32.187	4	84 R. RUSSO	31.799	4	5 M. FACCANI	21.773	4	36 L. MERCADO	11.195	4	5 M. FACCANI	15.730
5	5 M. FACCANI	32.206	5	21 F. MARINO	31.814	5	2 R. TAMBURINI	21.784	5	2 R. TAMBURINI	11.204	5	84 R. RUSSO	15.737
6	35 R. DE ROSA	32.418	6	2 R. TAMBURINI	31.829	6	41 F. D'ANNUNZIO	21.860	6	21 F. MARINO	11.223	6	2 R. TAMBURINI	15.809
7	41 F. D'ANNUNZIO	32.523	7	36 L. MERCADO	31.913	7	36 L. MERCADO	21.917	7	84 R. RUSSO	11.239	7	74 K. CALIA	15.821
8	74 K. CALIA	32.541	8	41 F. D'ANNUNZIO	31.989	8	35 R. DE ROSA	21.964	8	44 A. TUCCI	11.249	8	59 A. MANTOVANI	15.872
9	36 L. MERCADO	32.548	9	11 J. GUARNONI	32.000	9	54 T. RAZGATLIOGLU	21.974	9	51 E. VIONNET	11.256	9	77 W. TESSELS	15.872
10	54 T. RAZGATLIOGLU	32.602	10	7 M. SCHEIB	32.081	10	7 M. SCHEIB	22.012	10	3 S. SUCHET	11.258	10	54 T. RAZGATLIOGLU	15.899
11	58 E. PUSCEDDU	32.616	11	74 K. CALIA	32.109	11	74 K. CALIA	22.050	11	12 M. RINALDI	11.281	11	7 M. SCHEIB	15.902
12	70 L. VITALI	32.636	12	58 E. PUSCEDDU	32.171	12	70 L. VITALI	22.068	12	54 T. RAZGATLIOGLU	11.344	12	11 J. GUARNONI	15.914
13	7 M. SCHEIB	32.638	13	23 C. PONSSON	32.199	13	69 D. MCFADDEN	22.071	13	87 L. MARCONI	11.345	13	43 F. MASSEI	15.924
14	43 F. MASSEI	32.659	14	70 L. VITALI	32.235	14	67 B. STARING	22.076	14	58 E. PUSCEDDU	11.347	14	67 B. STARING	15.929
15	32 M. MOSER	32.721	15	59 A. MANTOVANI	32.237	15	59 A. MANTOVANI	22.122	15	47 R. HARTOG	11.354	15	87 L. MARCONI	15.930
16	44 A. TUCCI	32.759	16	123 L. SALVADORI	32.299	16	123 L. SALVADORI	22.141	16	19 J. PUFFE	11.362	16	58 E. PUSCEDDU	15.955
17	87 L. MARCONI	32.788	17	44 A. TUCCI	32.311	17	11 J. GUARNONI	22.165	17	70 L. VITALI	11.369	17	36 L. MERCADO	15.973
18	67 B. STARING	32.823	18	87 L. MARCONI	32.322	18	44 A. TUCCI	22.191	18	95 M. POPOV	11.374	18	16 G. BLACK	16.000
19	11 J. GUARNONI	32.851	19	54 T. RAZGATLIOGLU	32.342	19	16 G. BLACK	22.207	19	41 F. D'ANNUNZIO	11.380	19	23 C. PONSSON	16.009
20	121 A. ANDREOZZI	32.861	20	77 W. TESSELS	32.360	20	23 C. PONSSON	22.225	20	9 T. FINSTERBUSCH	11.384	20	3 S. SUCHET	16.019
21	3 S. SUCHET	32.891	21	32 M. MOSER	32.378	21	43 F. MASSEI	22.277	21	59 A. MANTOVANI	11.386	21	70 L. VITALI	16.029
22	23 C. PONSSON	32.899	22	67 B. STARING	32.401	22	93 R. MERCANDELLI	22.285	22	69 D. MCFADDEN	11.394	22	41 F. D'ANNUNZIO	16.044
23	59 A. MANTOVANI	32.909	23	3 S. SUCHET	32.404	23	19 J. PUFFE	22.293	23	16 G. BLACK	11.398	23	44 A. TUCCI	16.050
24	123 L. SALVADORI	32.918	24	69 D. MCFADDEN	32.411	24	32 M. MOSER	22.301	24	11 J. GUARNONI	11.400	24	123 L. SALVADORI	16.088
25	77 W. TESSELS	32.939	25	19 J. PUFFE	32.447	25	87 L. MARCONI	22.316	25	77 W. TESSELS	11.427	25	9 T. FINSTERBUSCH	16.151
26	69 D. MCFADDEN	33.050	26	43 F. MASSEI	32.452	26	58 E. PUSCEDDU	22.325	26	13 F. SANCHIONI	11.429	26	32 M. MOSER	16.153
27	19 J. PUFFE	33.067	27	16 G. BLACK	32.486	27	121 A. ANDREOZZI	22.411	27	43 F. MASSEI	11.433	27	121 A. ANDREOZZI	16.162
28	9 T. FINSTERBUSCH	33.108	28	121 A. ANDREOZZI	32.634	28	95 M. POPOV	22.430	28	67 B. STARING	11.445	28	69 D. MCFADDEN	16.162
29	16 G. BLACK	33.196	29	13 F. SANCHIONI	32.862	29	77 W. TESSELS	22.446	29	91 L. OPPEDISANO	11.450	29	51 E. VIONNET	16.185
30	93 R. MERCANDELLI	33.308	30	95 M. POPOV	32.871	30	3 S. SUCHET	22.450	30	5 M. FACCANI	11.459	30	47 R. HARTOG	16.190
31	13 F. SANCHIONI	33.519	31	93 R. MERCANDELLI	32.880	31	9 T. FINSTERBUSCH	22.517	31	34 T. TOFFEL	11.464	31	95 M. POPOV	16.199
32	91 L. OPPEDISANO	33.582	32	51 E. VIONNET	32.881	32	13 F. SANCHIONI	22.564	32	23 C. PONSSON	11.489	32	13 F. SANCHIONI	16.201
33	99 F. CAVALLI	33.647	33	91 L. OPPEDISANO	32.916	33	91 L. OPPEDISANO	22.632	33	121 A. ANDREOZZI	11.512	33	19 J. PUFFE	16.229
34	95 M. POPOV	33.730	34	9 T. FINSTERBUSCH	32.967	34	26 M. SBAIZ	22.711	34	123 L. SALVADORI	11.527	34	99 F. CAVALLI	16.232
35	47 R. HARTOG	33.742	35	47 R. HARTOG	32.983	35	51 E. VIONNET	22.748	35	32 M. MOSER	11.547	35	18 L. DE ULACIA	16.276
36	51 E. VIONNET	33.811	36	99 F. CAVALLI	33.075	36	47 R. HARTOG	22.803	36	99 F. CAVALLI	11.555	36	26 M. SBAIZ	16.320
37	18 L. DE ULACIA	33.843	37	18 L. DE ULACIA	33.206	37	99 F. CAVALLI	22.864	37	26 M. SBAIZ	11.558	37	93 R. MERCANDELLI	16.322
38	26 M. SBAIZ	33.867	38	26 M. SBAIZ	33.459	38	18 L. DE ULACIA	22.898	38	93 R. MERCANDELLI	11.560	38	91 L. OPPEDISANO	16.397
39	6 A. SIMONESCHI	34.209	39	6 A. SIMONESCHI	33.705	39	34 T. TOFFEL	23.211	39	18 L. DE ULACIA	11.636	39	6 A. SIMONESCHI	16.794
40	34 T. TOFFEL	34.474	40	34 T. TOFFEL	33.836	40	6 A. SIMONESCHI	23.311	40	6 A. SIMONESCHI	11.734	40	34 T. TOFFEL	17.006



MotorLand Aragon 5.077 m

1 / 2

Aragon Round, 1-2-3 April 2016

Superstock 1000 - Ideal Times Qualifying

No.	Rider	Nat	Bike	Seg. 1 Diff. 1	Seg. 2 Diff. 2	Seg. 3 Diff. 3	Seg. 4 Diff. 4	Seg. 5 Diff. 5	Ideal Time Best Lap	Pos.	Diff.
1	21 F. MARINO	FRA	Yamaha YZF R1	32.187 0.100	31.814	21.755 0.060	11.223 0.054	15.580	1'52.559 1'52.773	1	0.214
2	12 M. RINALDI	ITA	Ducati 1199 Panigale R	32.160	31.777	21.744 0.051	11.281 0.128	15.704	1'52.666 1'52.845	2	0.179
3	84 R. RUSSO	ITA	Yamaha YZF R1	32.144	31.799 0.036	21.768 0.129	11.239 0.108	15.737	1'52.687 1'52.960	4	0.273
4	35 R. DE ROSA	ITA	BMW S 1000 RR	32.418	31.707 0.013	21.964 0.164	11.027 0.147	15.582	1'52.698 1'53.022	6	0.324
5	2 R. TAMBURINI	ITA	Aprilia RSV4 RF	32.182 0.091	31.829	21.784	11.204 0.106	15.809	1'52.808 1'53.005	5	0.197
6	5 M. FACCANI	ITA	Ducati 1199 Panigale R	32.206	31.753	21.773	11.459 0.006	15.730	1'52.921 1'52.927	3	0.006
7	36 L. MERCADO	ARG	Ducati 1199 Panigale R	32.548	31.913 0.010	21.917 0.022	11.195 0.236	15.973	1'53.546 1'53.814	7	0.268
8	74 K. CALIA	ITA	Aprilia RSV4 RF	32.541 0.032	32.109	22.050 0.289	11.070 0.085	15.821 0.076	1'53.591 1'54.073	9	0.482
9	41 F. D'ANNUNZIO	ITA	BMW S 1000 RR	32.523	31.989 0.130	21.860 0.083	11.380 0.052	16.044 0.037	1'53.796 1'54.098	10	0.302
10	7 M. SCHEIB	CHI	BMW S 1000 RR	32.638	32.081	22.012	11.190 0.072	15.902	1'53.823 1'53.895	8	0.072
11	54 T. RAZGATLIOGLU	TUR	Kawasaki ZX-10R	32.602 0.068	32.342 0.078	21.974 0.073	11.344 0.026	15.899 0.075	1'54.161 1'54.481	11	0.320
12	11 J. GUARNONI	FRA	Kawasaki ZX-10R	32.851 0.140	32.000	22.165 0.040	11.400	15.914 0.022	1'54.330 1'54.532	12	0.202
13	70 L. VITALI	ITA	BMW S 1000 RR	32.636	32.235	22.068	11.369 0.204	16.029 0.026	1'54.337 1'54.567	13	0.230
14	58 E. PUSCEDDU	ITA	Ducati 1199 Panigale R	32.616	32.171	22.325	11.347 0.259	15.955 0.160	1'54.414 1'54.833	16	0.419
15	59 A. MANTOVANI	ITA	Yamaha YZF R1	32.909 0.077	32.237 0.085	22.122 0.196	11.386	15.872	1'54.526 1'54.884	17	0.358
16	44 A. TUCCI	ITA	Yamaha YZF R1	32.759 0.035	32.311	22.191	11.249 0.074	16.050 0.015	1'54.560 1'54.684	14	0.124
17	67 B. STARING	AUS	Kawasaki ZX-10R	32.823	32.401 0.097	22.076 0.121	11.445 0.068	15.929	1'54.674 1'54.960	18	0.286
18	87 L. MARCONI	ITA	Yamaha YZF R1	32.788	32.322	22.316	11.345	15.930	1'54.701 1'54.701	15	0.000
19	43 F. MASSEI	ITA	Yamaha YZF R1	32.659	32.452 0.138	22.277 0.127	11.433 0.022	15.924 0.093	1'54.745 1'55.125	22	0.380
20	23 C. PONSSON	FRA	Kawasaki ZX-10R	32.899 0.029	32.199 0.044	22.225 0.086	11.489 0.040	16.009 0.005	1'54.821 1'55.025	19	0.204
21	123 L. SALVADORI	ITA	Aprilia RSV4 RF	32.918 0.013	32.299	22.141	11.527 0.043	16.088	1'54.973 1'55.029	20	0.056
22	3 S. SUCHET	SUI	Yamaha YZF R1	32.891	32.404	22.450 0.203	11.258 0.026	16.019 0.058	1'55.022 1'55.309	23	0.287
23	77 W. TESSELS	NED	Kawasaki ZX-10R	32.939 0.073	32.360	22.446	11.427 0.005	15.872	1'55.044 1'55.122	21	0.078
24	69 D. MCFADDEN	RSA	Kawasaki ZX-10R	33.050	32.411 0.075	22.071 0.147	11.394 0.127	16.162	1'55.088 1'55.437	25	0.349
25	32 M. MOSER	GER	Ducati 1199 Panigale R	32.721	32.378 0.236	22.301	11.547 0.076	16.153	1'55.100 1'55.412	24	0.312
26	16 G. BLACK	GBR	Kawasaki ZX-10R	33.196	32.486 0.003	22.207	11.398 0.182	16.000	1'55.287 1'55.472	26	0.185
27	19 J. PUFFE	GER	Kawasaki ZX-10R	33.067	32.447	22.293 0.259	11.362	16.229 0.073	1'55.398 1'55.730	28	0.332
28	121 A. ANDREOZZI	ITA	Kawasaki ZX-10R	32.861	32.634	22.411 0.046	11.512	16.162	1'55.580 1'55.626	27	0.046
29	9 T. FINSTERBUSCH	GER	Yamaha YZF R1	33.108	32.967 0.220	22.517 0.354	11.384 0.173	16.151 0.051	1'56.127 1'56.925	30	0.798
30	93 R. MERCANDELLI	ITA	Kawasaki ZX-10R	33.308 0.262	32.880	22.285	11.560	16.322 0.021	1'56.355 1'56.638	29	0.283
31	13 F. SANCHIONI	ITA	Kawasaki ZX-10R	33.519 0.173	32.862 0.015	22.564	11.429 0.314	16.201 0.001	1'56.575 1'57.078	32	0.503
32	95 M. POPOV	CZE	Yamaha YZF R1	33.730 0.054	32.871	22.430	11.374 0.139	16.199 0.354	1'56.604 1'57.151	34	0.547
33	51 E. VIONNET	SUI	BMW S 1000 RR	33.811 0.025	32.881	22.748	11.256 0.067	16.185	1'56.881 1'56.973	31	0.092

02/04/2016

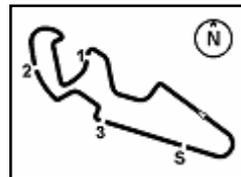
FICR PERUGIA TIMING



Official Tyre Supplier



Official Timekeeper



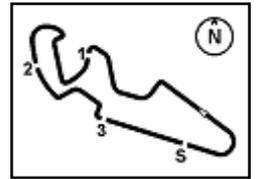
MotorLand Aragon 5.077 m

2 / 2

Aragon Round, 1-2-3 April 2016

Superstock 1000 - Ideal Times Qualifying

No.	Rider	Nat	Bike	Seg. 1 Diff. 1	Seg. 2 Diff. 2	Seg. 3 Diff. 3	Seg. 4 Diff. 4	Seg. 5 Diff. 5	Ideal Time		
									Best Lap	Pos.	Diff.
34	91 L. OPPEDISANO	ITA	Kawasaki ZX-10R	33.582	32.916 0.109	22.632	11.450	16.397	1'56.977 1'57.086	33	0.109
35	47 R. HARTOG	NED	Kawasaki ZX-10R	33.742	32.983 0.036	22.803 0.029	11.354 0.057	16.190	1'57.072 1'57.194	35	0.122
36	99 F. CAVALLI	ITA	Kawasaki ZX-10R	33.647 0.274	33.075 0.017	22.864	11.555 0.023	16.232 0.027	1'57.373 1'57.714	36	0.341
37	18 L. DE ULACIA	ESP	Kawasaki ZX-10R	33.843 0.065	33.206 0.072	22.898	11.636 0.094	16.276 0.074	1'57.859 1'58.164	38	0.305
38	26 M. SBAIZ	ITA	Yamaha YZF R1	33.867	33.459	22.711	11.558	16.320	1'57.915 1'57.915	37	0.000
39	6 A. SIMONESCHI	ITA	Kawasaki ZX-10R	34.209	33.705 0.194	23.311	11.734 0.177	16.794	1'59.753 2'00.124	39	0.371
40	34 T. TOFFEL	SUI	BMW S 1000 RR	34.474 0.171	33.836 0.193	23.211 0.349	11.464	17.006	1'59.991 2'00.704	40	0.713
Overall Ideal Time				32.144	31.707	21.744	11.027	15.580	1'52.202		



Aragon Round, 1-2-3 April 2016

Superstock 1000 - Chronological Analysis Qualifying

MotorLand Aragon 5.077 m

1° 21 F. MARINO (1'52.773)

Lap	Seg. 1	Seg. 2	Seg. 3	Seg. 4	Seg. 5	Lap Time	km/h	Local Time
1	33.010	32.527	22.429	11.390	16.104	1:55.611	290.3	14:16'52.472
2	32.716	32.712	22.426	11.442	16.021	1:54.367	290.3	14:18'48.083
3	32.526	32.118	22.123	11.407	15.893	1:54.067	291.1	14:22'36.517
4	32.693	35.038	22.771	11.463	19.847	2:01.812 P	288.8	14:24'38.329
5	6'22.282	32.485	21.870	11.334	16.113	7'44.084 P	292.7	14:32'22.413
6	32.287	31.814	21.815	11.277	15.580	1:52.773	294.3	14:34'15.186
7	35.005	38.146	22.155	11.361	15.944	2:02.611	288.0	14:36'17.797
8	32.187	32.124	21.755	11.308	15.609	1:52.983	291.9	14:38'10.780
9	32.396	31.895	21.901	11.223	15.827	1:53.242	295.1	14:40'04.022
10	39.878	33.352	23.778	11.752	15.848	2:04.608	288.0	14:42'08.630
11	32.387	31.934	21.865	11.356	15.737	1:53.279	291.9	14:44'01.909
12	32.447	32.029	21.817	11.297	15.734	1:53.324	295.1	14:45'55.233

2° 12 M. RINALDI (1'52.845)

Lap	Seg. 1	Seg. 2	Seg. 3	Seg. 4	Seg. 5	Lap Time	km/h	Local Time
1	33.194	33.268	22.585	13.346	16.266	1:55.497	289.5	14:17'40.231
2	32.854	32.482	22.210	11.469	16.142	1:55.187	293.5	14:19'35.728
3	32.821	32.346	22.217	11.456	16.314	1:55.187	293.5	14:21'30.915
4	36.021	32.321	22.071	11.281	16.050	1:54.454	293.5	14:23'25.369
5	7'32.236	34.118	22.531	11.890	22.782	2:07.342 P	286.5	14:25'32.711
6	32.236	32.758	22.284	11.426	16.067	8'54.771 P	290.3	14:34'27.482
7	32.496	31.929	21.744	11.444	15.783	1:53.396	288.8	14:36'20.878
8	32.160	31.777	21.795	11.409	15.704	1:52.845	291.9	14:38'13.723
9	33.888	34.598	22.859	12.740	21.644	2:05.729 P	260.9	14:40'19.452
10	1'59.915	32.376	22.199	11.470	15.767	3'21.727 P	290.3	14:43'41.179
11	32.262	31.938	21.812	11.469	15.855	1:53.336	292.7	14:45'34.515

3° 5 M. FACCANI (1'52.927)

Lap	Seg. 1	Seg. 2	Seg. 3	Seg. 4	Seg. 5	Lap Time	km/h	Local Time
1	32.766	33.728	22.594	11.620	16.221	1:54.296	285.0	14:18'15.863
2	32.707	32.149	21.967	11.547	15.867	1:54.296	285.0	14:20'10.159
3	32.718	32.269	21.838	11.474	15.856	1:54.144	285.7	14:22'04.303
4	37.833	32.293	22.231	11.554	15.958	1:54.754	284.2	14:23'59.057
5	7'52.869	34.201	22.176	11.474	16.082	9'16.802 P	282.0	14:26'04.465
6	32.206	31.753	21.773	11.465	15.730	1:52.927	285.0	14:35'21.267
7	36.165	32.973	22.177	11.465	18.235	2:12.237	285.0	14:37'14.194
8	32.333	32.973	22.177	11.465	18.235	2:12.237	285.0	14:39'26.431
9	32.333	31.887	21.917	11.459	15.943	1:53.539	286.5	14:41'19.970
10	32.735	32.308	21.960	11.555	15.841	1:54.399	286.5	14:43'14.369
11	32.518	32.756	21.984	11.520	15.917	1:54.695	287.2	14:45'09.064

4° 84 R. RUSSO (1'52.960)

Lap	Seg. 1	Seg. 2	Seg. 3	Seg. 4	Seg. 5	Lap Time	km/h	Local Time
1	32.912	32.363	22.590	11.496	15.925	1:55.286	293.5	14:17'29.258
2	46.591	32.363	22.590	11.496	15.925	1:55.286	293.5	14:19'24.544
3	32.562	34.944	28.023	12.413	17.467	2:19.438	285.0	14:21'43.982
4	32.529	31.949	21.913	11.497	15.875	1:53.796	291.1	14:23'37.778
5	32.528	33.002	22.118	11.624	15.904	1:55.176	290.3	14:25'32.954
6	32.650	33.669	23.385	12.134	21.044	2:02.882 P	279.8	14:27'35.836
7	6'29.568	32.816	21.888	11.769	15.749	7'51.790 P	287.2	14:35'27.626
8	32.144	31.835	21.897	11.347	15.737	1:52.960	292.7	14:37'20.586
9	32.197	31.799	28.729	15.592	16.206	2:04.523	264.1	14:39'25.109
10	39.029	32.084	21.768	11.553	15.782	2:00.216	290.3	14:41'25.325
11	32.182	32.086	22.120	11.256	15.852	1:53.496	298.3	14:43'18.821
12	32.381	32.456	23.243	11.239	15.912	1:55.231	298.3	14:45'14.052

5° 2 R. TAMBURINI (1'53.005)

Lap	Seg. 1	Seg. 2	Seg. 3	Seg. 4	Seg. 5	Lap Time	km/h	Local Time
1	33.198	34.297	22.903	11.579	16.196	1:56.294	291.1	14:17'07.561
2	32.600	32.969	22.694	11.242	16.191	1:56.294	291.1	14:19'03.855
3	32.829	32.189	22.277	11.242	16.004	1:54.541	295.1	14:20'58.962
4	34.934	33.316	22.727	11.445	20.002	2:02.424 P	289.5	14:22'53.503
5	3'51.172	32.816	22.229	11.378	16.135	5'13.730 P	291.9	14:30'09.657
6	32.605	32.278	22.126	11.301	16.112	1:54.422	293.5	14:32'04.079
7	34.282	33.490	22.663	11.284	20.304	2:02.023 P	293.5	14:34'06.102
8	3'28.544	33.282	22.894	11.272	16.646	4'52.638 P	287.2	14:38'58.740
9	32.273	31.829	21.784	11.310	15.809	1:53.005	292.7	14:40'51.745
10	32.182	31.844	21.926	11.256	15.848	1:53.056	294.3	14:42'44.801
11	32.340	32.436	21.934	11.260	15.832	1:53.802	295.9	14:44'38.603
12	32.679	32.521	22.187	11.204	15.848	1:54.439	296.7	14:46'33.042

6° 35 R. DE ROSA (1'53.022)

Lap	Seg. 1	Seg. 2	Seg. 3	Seg. 4	Seg. 5	Lap Time	km/h	Local Time
1	32.963	35.721	23.836	12.300	16.882	1:55.408	291.9	14:17'53.565
2	34.904	32.566	22.416	11.314	16.149	1:55.408	291.9	14:19'48.973
3	32.796	33.259	22.767	11.612	16.210	1:58.752	290.3	14:21'47.725
4		32.025	21.964	11.067	15.950	1:53.802	297.5	14:23'41.527

4	32.903	32.223	22.314	11.077	15.862	1:54.379	295.1	14:25'35.906
5	32.850	32.110	22.307	11.191	15.956	1:54.414	294.3	14:27'30.320
6	36.725	33.242	22.844	11.997	22.269	2:07.077 P	282.7	14:29'37.397
7	5'23.709	33.737	22.414	11.223	16.913	6'47.996 P	291.9	14:36'25.393
8	32.597	31.707	22.122	11.027	15.666	1:53.119	295.1	14:38'18.512
9	43.077	43.129	31.955	17.861	23.510	2'39.532		14:40'58.044
10	37.449	35.906	23.828	15.922	17.383	2:10.058		14:43'08.102
11	32.418	31.720	22.128	11.174	15.582	1:53.022	295.9	14:45'01.124

7° 36 L. MERCADO (1'53.814)

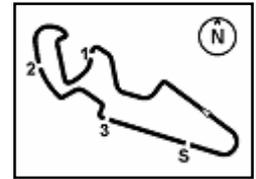
Lap	Seg. 1	Seg. 2	Seg. 3	Seg. 4	Seg. 5	Lap Time	km/h	Local Time
1	33.035	38.451	26.725	18.312	16.971	1:55.238	297.5	14:17'31.854
2	42.184	32.503	22.335	11.195	16.170	1:55.238	297.5	14:19'27.092
3	33.039	32.266	22.942	11.386	16.285	2:12.082	293.5	14:21'39.174
4	32.972	32.581	22.377	11.381	16.399	1:55.948	293.5	14:23'35.122
5	34.056	32.672	22.365	11.466	19.936	2:02.495 P	289.5	14:27'33.165
6	8'51.364	33.402	22.396	11.586	16.240	10'14.988 P	283.5	14:37'48.153
7	32.698	32.114	21.998	11.455	16.013	1:54.278	286.5	14:39'42.431
8	32.555	31.913	21.979	11.447	16.055	1:53.949	286.5	14:41'36.380
9	32.548	31.923	21.939	11.431	15.973	1:53.814	291.1	14:43'30.194
10	32.642	32.076	21.917	11.408	16.040	1:54.083	291.1	14:45'24.277

8° 7 M. SCHEIB (1'53.895)

Lap	Seg. 1	Seg. 2	Seg. 3	Seg. 4	Seg. 5	Lap Time	km/h	Local Time
1	38.837	35.118	23.517	11.601	17.023	2:03.493	285.0	14:17'54.023
2	37.365	33.796	22.911	11.336	16.613	2:01.591	285.0	14:19'57.516
3	32.990	32.276	22.411	11.342	16.190	1:55.449	285.0	14:21'59.107
4	40.793	33.005	22.999	12.622	21.943	2:11.362 P	279.1	14:26'05.918
5	6'10.959	32.816	22.795	11.190	16.135	7'33.895 P	293.5	14:33'39.813
6	37.982	43.145	23.922	31.949	17.036	2:34.034		14:36'13.847
7	39.029	33.335	22.347	11.359	16.081	2:02.151	285.0	14:38'15.998
8	32.638	32.081	22.012	11.262	15.902	1:53.895	288.8	14:40'09.893
9	39.971	34.004	23.538	12.888	22.279	2:12.680 P	271.4	14:42'22.573
10	2'17.168	34.390	22.627	11.379	16.443	3:42.007 P	285.7	14:46'04.580

9° 74 K. CALIA (1'54.073)

Lap	Seg. 1	Seg. 2	Seg. 3	Seg. 4	Seg. 5	Lap Time	km/h	Local Time
1	33.099	32.815	23.110	11.212	16.473	1:56.709	292.7	14:17'27.610
2	33.092	32.594	22.827	11.188	16.195	1:55.896	294.3	14:19'24.319
3	33.067	37.854	24.032	13.694	22.339	2:10.986 P	285.0	14:21'20.215
4	2'39.409	32.898	22.553	11.287	16.248	4:02.395 P	291.9	14:27'33.596
5	32.822	32.739	22.314	11.301	16.290	1:55.466	291.1	14:29'29.062
6	33.709	32.690	22.467	11.264	21.661			



Aragon Round, 1-2-3 April 2016

Superstock 1000 - Chronological Analysis Qualifying

MotorLand Aragon 5.077 m

12° 11 J. GUARNONI (1'54.532)									
Lap	Seg. 1	Seg. 2	Seg. 3	Seg. 4	Seg. 5	Lap Time	km/h	Local Time	
1	33.895	35.675	26.744	12.301	16.733	267.3	14:17'29.499		
2	38.130	34.763	25.325	19.799	19.677	2'17.694	14:21'44.295		
3	33.483	32.535	22.445	11.437	16.098	1'55.998	14:23'40.293		
4	38.969	34.550	23.005	12.568	21.359	2'10.451 P	14:25'50.744		
5	7'19.335	54.184	24.806	12.228	16.438	9'06.991 P	271.4	14:34'57.735	
6	33.101	32.466	22.213	11.490	15.969	1'55.239	282.0	14:36'52.974	
7	40.900	34.792	23.084	11.490	16.240	2'06.506	282.7	14:38'59.480	
8	32.991	32.000	22.205	11.400	15.936	1'54.532	285.7	14:40'54.012	
9	34.176	33.269	23.394	11.546	16.170	1'58.555	283.5	14:42'52.567	
10	32.851	32.204	22.165	11.468	15.977	1'54.665	285.0	14:44'47.232	
11	33.006	32.276	22.296	11.435	15.914	1'54.927	285.0	14:46'42.159	

18° 67 B. STARING (1'54.960)									
Lap	Seg. 1	Seg. 2	Seg. 3	Seg. 4	Seg. 5	Lap Time	km/h	Local Time	
1	33.774	33.693	23.548	11.616	16.546	283.5	14:17'06.765		
2	33.204	32.994	22.552	11.569	16.456	1'57.479	287.2	14:19'04.244	
3	33.376	32.706	22.297	11.589	16.165	1'56.133	283.5	14:22'57.849	
4	33.192	32.569	22.543	11.502	16.333	1'56.139	284.2	14:24'53.988	
5	33.572	32.836	22.608	11.591	19.881	2'00.488 P	280.5	14:26'54.476	
6	5'08.407	33.963	23.837	11.681	16.225	6'34.113 P	279.8	14:33'25.579	
7	33.519	32.401	22.076	11.507	16.039	1'55.542	282.7	14:35'24.131	
8	32.823	32.498	22.197	11.513	15.929	1'54.960	282.0	14:37'19.091	
9	32.933	32.458	25.163	17.091	20.679	2'08.324	284.2	14:39'27.415	
10	33.779	38.028	22.969	11.519	16.080	2'02.375	283.5	14:41'29.790	
11	33.023	32.472	22.241	11.691	16.108	1'55.535	284.2	14:43'25.325	
12	33.049	35.752	25.815	13.171	23.487	2'11.274 P	283.5	14:45'36.599	

13° 70 L. VITALI (1'54.567)									
Lap	Seg. 1	Seg. 2	Seg. 3	Seg. 4	Seg. 5	Lap Time	km/h	Local Time	
1	33.296	34.816	25.170	11.462	16.701	290.3	14:17'02.222		
2	33.209	32.558	22.364	11.451	16.170	1'55.752	286.5	14:20'54.294	
3	32.780	32.553	22.432	11.507	16.247	1'55.519	284.2	14:22'49.813	
4	37.879	34.433	22.742	11.735	20.235	2'07.024 P	282.0	14:24'56.837	
5	7'20.474	32.893	22.486	11.369	16.029	8'43.251 P	289.5	14:33'40.088	
6	37.850	43.463	23.657	30.940	18.686	2'34.596	282.0	14:36'14.684	
7	32.936	32.359	22.167	11.550	16.058	1'55.070	283.5	14:38'09.754	
8	32.636	32.235	22.068	11.573	16.055	1'54.567	288.8	14:40'04.321	
9	43.000	36.814	23.662	16.624	16.974	2'17.074	283.5	14:42'21.395	
10	32.688	32.454	22.291	11.537	16.407	1'55.377	283.5	14:44'16.772	
11	40.231	32.751	22.225	12.895	17.179	2'05.281	283.5	14:46'22.053	

19° 23 C. PONSSON (1'55.025)									
Lap	Seg. 1	Seg. 2	Seg. 3	Seg. 4	Seg. 5	Lap Time	km/h	Local Time	
1	35.260	34.089	23.298	11.894	16.525	276.2	14:16'58.416		
2	37.139	33.016	23.187	11.497	16.404	2'01.243	288.0	14:20'59.945	
3	33.386	32.627	22.473	11.539	16.111	1'56.136	284.2	14:22'56.081	
4	35.562	33.125	40.757	12.619	21.008	2'23.071 P	276.9	14:25'19.152	
5	5'46.440	34.822	25.505	11.881	16.292	7'14.940 P	279.1	14:32'34.092	
6	36.884	36.891	23.879	11.829	16.245	2'05.728	279.1	14:34'39.820	
7	33.003	32.428	22.225	11.511	16.009	1'55.176	283.5	14:36'34.996	
8	32.899	32.199	22.422	11.535	16.095	1'55.150	280.5	14:38'30.146	
9	38.938	36.560	25.330	11.666	16.242	2'08.736	282.0	14:40'38.882	
10	36.875	35.876	22.657	11.673	16.207	2'03.288	280.5	14:42'42.170	
11	32.928	32.243	22.311	11.529	16.014	1'55.025	286.5	14:44'37.195	
12	33.334	32.335	22.320	11.489	16.142	1'55.620	283.5	14:46'32.815	

14° 44 A. TUCCI (1'54.684)									
Lap	Seg. 1	Seg. 2	Seg. 3	Seg. 4	Seg. 5	Lap Time	km/h	Local Time	
1	33.185	34.473	23.568	11.455	16.481	287.2	14:17'01.791		
2	33.111	32.550	22.462	11.339	16.351	1'55.813	288.0	14:20'54.032	
3	35.874	33.215	22.762	12.228	16.272	2'00.351	285.0	14:22'54.383	
4	33.727	34.259	22.878	11.699	21.468	2'04.031 P	276.2	14:24'58.414	
5	9'05.899	34.598	22.234	11.384	16.201	10'30.316 P	289.5	14:35'28.730	
6	32.794	32.311	22.191	11.323	16.065	1'54.684	289.5	14:37'23.414	
7	32.759	32.314	22.277	13.843	19.831	2'01.024	289.5	14:39'24.438	
8	34.404	33.949	22.487	11.361	16.050	1'58.251	288.8	14:41'22.689	
9	32.861	32.318	22.445	11.249	16.162	1'55.035	293.5	14:43'17.724	
10	32.773	33.141	22.858	11.276	16.116	1'56.164	291.1	14:45'13.888	

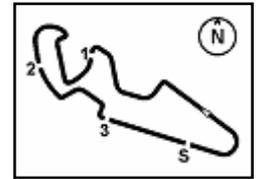
20° 123 L. SALVADORI (1'55.029)									
Lap	Seg. 1	Seg. 2	Seg. 3	Seg. 4	Seg. 5	Lap Time	km/h	Local Time	
1	33.823	32.693	23.086	11.588	16.442	1'57.632	285.7	14:17'27.980	
2	33.409	32.636	22.634	11.691	16.378	1'56.748	283.5	14:21'22.360	
3	33.416	33.052	22.462	11.527	16.387	1'56.844	285.0	14:23'19.204	
4	36.984	35.707	25.871	14.497	23.617	2'16.676 P	252.3	14:25'35.880	
5	8'33.932	35.234	27.073	29.856	26.592	10'32.687 P	280.5	14:36'08.567	
6	36.392	36.513	23.736	12.795	16.197	2'05.633	260.9	14:38'14.200	
7	32.918	32.431	22.373	11.681	16.215	1'55.618	279.8	14:40'09.818	
8	36.334	33.445	23.874	18.333	20.257	2'12.243	280.5	14:42'22.061	
9	32.931	32.299	22.141	11.570	16.088	1'55.029	287.2	14:44'17.090	
10	36.507	36.067	24.605	11.771	18.959	2'07.909	272.0	14:46'24.999	

15° 87 L. MARCONI (1'54.701)									
Lap	Seg. 1	Seg. 2	Seg. 3	Seg. 4	Seg. 5	Lap Time	km/h	Local Time	
1	33.471	36.476	24.063	11.808	16.844	267.3	14:17'32.632		
2	33.837	32.915	22.774	11.421	16.353	1'57.300	291.9	14:21'27.057	
3	33.626	32.830	22.655	11.445	16.413	1'56.969	289.5	14:23'24.026	
4	36.849	34.501	23.643	12.564	22.854	2'10.411 P	266.0	14:25'34.437	
5	5'37.429	38.427	26.231	36.991	29.228	7'48.306 P	289.5	14:33'22.743	
6	34.472	34.778	22.508	11.354	16.168	1'59.280	288.0	14:35'22.023	
7	33.555	35.204	22.433	11.782	16.162	1'59.136	288.8	14:37'21.159	
8	33.013	32.379	22.446	11.370	16.176	1'55.384	286.5	14:39'16.543	
9	32.907	32.377	22.341	11.459	16.141	1'55.225	287.2	14:41'11.768	
10	37.203	37.153	26.984	20.179	17.331	2'18.850	283.5	14:43'30.618	
11	32.788	32.322	22.316	11.345	15.930	1'54.701	292.7	14:45'25.319	

21° 77 W. TESSELS (1'55.122)									
Lap	Seg. 1	Seg. 2	Seg. 3	Seg. 4	Seg. 5	Lap Time	km/h	Local Time	
1	34.727	34.562	23.964	11.578	16.443	284.2	14:17'09.928		
2	33.372	32.935	22.854	11.528	16.142	1'58.186	282.7	14:19'08.114	
3	45.241	38.720	28.040	11.427	16.359	2'19.787	288.0	14:21'04.606	
4	33.700	33.000	22.853	11.581	16.362	1'57.496	285.0	14:25'21.889	
5	33.377	32.821	22.597	11.655	16.256	1'56.706	280.5	14:27'18.595	
6	35.137	33.967	22.962	11.929	23.758	2'07.753 P	276.2	14:29'26.348	
7	5'07.372	44.081	23.187	11.626	16.272	6'42.533 P	279.8	14:36'08.886	
8	32.939	35.299	22.747	11.497	15.941	1'58.423	284.2	14:38'07.309	
9	33.013	32.563	22.476	11.444	16.060	1'55.556	288.0	14:40'02.865	
10	40.706	34.080	23.829	11.803	15.981	2'06.399	288.8	14:42'09.264	
11	33.012	32.360	22.446	11.432	15.872	1'55.122	290.3	14:44'04.386	
12	33.243	32.807	22.536	11.443	15.992	1'56.021	288.0	14:46'00.407	

16° 58 E. PUSCEDDU (1'54.833)									
Lap	Seg. 1	Seg. 2	Seg. 3	Seg. 4	Seg. 5	Lap Time	km/h	Local Time	
1	32.939	34.905	24.369	11.462	16.653	281.3	14:18'09.028		
2	32.616	32.460	22.708	11.458	16.253	1'55.818	282.7	14:20'04.846	
3	34.598	33.886	24.611	12.192	22.748	2'07.885 P	259.6	14:24'07.564	
4	8'09.087	32.819	22.771	11.347	15.955	9'31.979 P	285.0	14:33'39.543	

22° 43 F. MASSEI (1'55.125)									
Lap	Seg. 1	Seg. 2	Seg. 3	Seg. 4	Seg. 5	Lap Time	km/h	Local Time	



MotorLand Aragon 5.077 m

Aragon Round, 1-2-3 April 2016

Superstock 1000 - Chronological Analysis Qualifying

3	33.341	33.211	22.856	11.440	16.496	1'57.344	285.7	14:22'52.872
4	42.055	33.436	23.158	11.484	20.141	2'10.274 P	283.5	14:25'03.146
5	4'25.185	33.189	22.811	11.496	16.470	1'59.151 P	284.2	14:30'52.297
6	33.143	32.567	22.806	11.468	16.167	1'56.151	285.7	14:32'48.448
7	32.891	32.404	22.653	11.284	16.077	1'55.309	288.8	14:34'43.757
8	33.005	32.684	22.587	11.418	16.118	1'55.812	284.2	14:36'39.569
9	33.514	32.626	22.450	11.258	16.552	1'56.400	290.3	14:38'35.969
10	34.374	33.951	23.123	11.337	21.202	2'03.987 P	285.7	14:40'39.566
11	2'36.923	32.941	22.499	11.263	16.051	3'59.677 P	290.3	14:44'39.633
12	33.002	32.511	22.724	11.468	16.019	1'55.724	286.5	14:46'35.357

2	37.851	33.974	23.027	11.703	16.734	2'03.289	279.1	14:21'21.031
3	34.103	36.723	22.784	11.851	20.689	2'06.150 P	279.1	14:23'27.181
4	7'38.330	35.079	23.445	11.642	16.505	9'05.001 P	281.3	14:32'32.182
5	35.147	33.306	22.603	11.627	16.322	1'59.005	283.5	14:34'31.187
6	33.570	32.880	22.285	11.560	16.343	1'56.638	280.5	14:36'27.825
7	38.134	33.618	22.788	11.704	16.497	2'02.741	275.5	14:38'30.566
8	33.879	33.751	22.515	11.724	16.325	1'58.194	279.8	14:40'28.760
9	33.308	32.902	22.304	11.828	16.350	1'56.692	281.3	14:42'25.452
10	40.291	34.639	23.103	11.751	16.760	2'06.544	281.3	14:44'31.996
11	35.281	41.154	23.350	12.464	21.019	2'13.268 P	270.7	14:46'45.264

24° 32 M. MOSER (1'55.412)								
Lap	Seg. 1	Seg. 2	Seg. 3	Seg. 4	Seg. 5	Lap Time	km/h	Local Time
1	35.239	35.156	23.728	11.631	17.171	277.6	14:17'54.678	
2	33.359	33.049	22.896	11.566	16.964	1'59.714	276.9	14:19'54.392
3	34.700	33.461	22.757	11.722	16.637	1'59.277	274.1	14:21'51.543
4	33.353	32.795	22.535	11.675	16.584	1'56.942	276.2	14:23'50.820
5	41.162	33.350	22.763	11.925	22.823	2'12.023 P	270.4	14:27'59.785
6	7'09.241	34.568	25.233	11.760	16.615	8'37.417 P	273.0	14:36'37.202
7	33.068	33.845	22.560	11.782	16.264	1'57.519	273.4	14:38'34.721
8	32.721	32.614	22.301	11.623	16.163	1'55.412	276.9	14:40'30.133
9	32.884	32.378	22.418	11.547	16.319	1'55.546	283.5	14:42'25.679
10	33.516	33.001	22.904	11.766	16.431	1'57.618	277.6	14:44'23.297
11	32.996	32.778	22.693	11.581	16.480	1'56.528	278.4	14:46'19.825

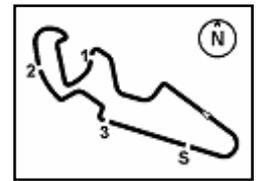
30° 9 T. FINSTERBUSCH (1'56.925)								
Lap	Seg. 1	Seg. 2	Seg. 3	Seg. 4	Seg. 5	Lap Time	km/h	Local Time
1	34.416	35.966	24.365	11.580	16.960	288.0	14:17'13.935	
2	34.035	33.338	23.042	11.566	16.313	1'58.675	287.2	14:19'12.610
3	34.077	32.967	22.934	11.384	16.470	1'57.790	288.8	14:21'10.400
4	33.883	33.271	22.874	11.466	16.383	1'58.071	288.0	14:23'08.471
5	33.879	34.410	23.238	11.478	16.394	1'59.403	286.5	14:25'07.874
6	33.806	33.597	23.009	11.682	23.000	2'05.094 P	281.3	14:27'12.968
7	6'42.352	34.424	23.113	12.457	16.326	8'08.672 P	272.0	14:35'21.640
8	33.991	34.487	22.582	11.542	16.151	1'58.753	285.0	14:37'20.393
9	33.108	33.187	22.871	11.557	16.202	1'56.925	285.0	14:39'17.318
10	35.619	34.037	22.517	11.623	16.244	2'00.040	283.5	14:41'17.358
11	33.319	34.751	24.192	11.766	16.212	2'00.240	286.5	14:43'17.598
12	35.751	34.095	22.948	11.443	16.338	2'00.575	288.8	14:45'18.173

25° 69 D. MCFADDEN (1'55.437)								
Lap	Seg. 1	Seg. 2	Seg. 3	Seg. 4	Seg. 5	Lap Time	km/h	Local Time
1	34.245	34.297	24.567	11.534	17.818	288.8	14:17'12.248	
2	33.402	33.484	23.052	11.394	16.596	1'58.771	291.1	14:19'11.019
3	33.561	32.801	22.476	11.509	16.379	1'56.567	285.7	14:21'07.586
4	33.561	32.621	22.575	11.608	16.638	1'57.003	284.2	14:23'04.589
5	33.611	32.852	22.584	11.542	24.352	2'04.941 P	285.0	14:25'09.530
6	7'08.493	33.287	22.593	11.505	16.276	8'32.154 P	285.0	14:32'41.684
7	33.171	32.411	22.321	11.603	16.354	1'55.860	279.8	14:35'37.544
8	33.050	32.486	22.218	11.521	16.162	1'55.437	281.3	14:37'32.981
9	33.113	32.989	22.594	12.166	21.495	2'02.357 P	274.1	14:39'35.338
10	2'00.951	35.833	23.936	11.676	16.409	3'28.805 P	282.7	14:43'04.143
11	33.093	32.810	22.071	11.573	16.317	1'55.864	283.5	14:45'00.007

31° 51 E. VIONNET (1'56.973)								
Lap	Seg. 1	Seg. 2	Seg. 3	Seg. 4	Seg. 5	Lap Time	km/h	Local Time
1	34.846	35.580	24.992	11.539	17.232	288.0	14:17'11.106	
2	35.832	33.691	23.171	11.438	16.655	1'59.801	293.5	14:19'10.907
3	34.829	33.967	23.435	11.462	16.968	2'01.664	288.8	14:21'12.571
4	34.829	33.697	23.459	11.504	16.759	2'00.248	288.0	14:23'12.819
5	34.551	33.928	23.274	11.587	16.546	1'59.886	287.2	14:25'12.705
6	34.401	34.134	23.287	11.586	21.880	2'05.288 P	284.2	14:27'17.993
7	3'45.037	34.106	23.106	11.396	16.737	5'10.382 P	287.2	14:32'28.375
8	33.836	32.881	22.748	11.323	16.185	1'56.973	292.7	14:34'25.348
9	36.824	33.443	22.943	11.412	16.494	2'01.116	288.8	14:36'26.464
10	35.024	34.806	23.098	11.410	16.420	2'00.758	288.0	14:38'27.222
11	33.894	33.139	22.945	11.256	16.464	1'57.698	293.5	14:40'24.920
12	33.811	33.239	22.933	11.421	16.563	1'57.967	289.5	14:42'22.887
13	34.040	33.131	22.874	11.795	16.430	1'58.270	286.5	14:44'21.157
14	34.014	33.250	22.947	11.444	16.380	1'58.035	288.0	14:46'19.192

26° 16 G. BLACK (1'55.472)								
Lap	Seg. 1	Seg. 2	Seg. 3	Seg. 4	Seg. 5	Lap Time	km/h	Local Time
1	34.095	35.241	24.709	11.398	16.882	294.3	14:17'10.882	
2	33.904	33.314	22.915	11.572	16.533	1'58.429	282.0	14:19'09.311
3	33.583	32.758	22.747	11.663	16.269	1'57.341	281.3	14:21'06.652
4	33.583	32.937	22.914	11.616	16.494	1'57.544	279.8	14:23'04.196
5	33.420	33.005	22.607	11.669	16.436	1'57.137	280.5	14:25'01.333
6	41.336	33.597	23.013	11.776	22.059	2'11.781 P	278.4	14:27'13.114
7	5'28.938	36.484	25.293	11.589	16.127	6'58.431 P	281.3	14:34'11.545
8	33.252	32.486	22.232	11.470	16.495	1'55.935	282.7	14:36'07.480
9	34.201	35.675	23.276	11.614	16.219	2'00.985	281.3	14:38'08.465
10	33.196	32.489	22.207	11.580	16.000	1'55.472	282.0	14:40'03.937
11	33.437	32.733	22.417	11.646	16.331	1'56.564	279.8	14:42'00.501
12	33.282	32.767	22.448	11.615	16.294	1'56.406	281.3	14:43'56.907
13	33.355	32.917	22.733	11.648	16.288	1'56.941	279.8	14:45'53.848

32° 13 F. SANCHIONI (1'57.078)								
Lap	Seg. 1	Seg. 2	Seg. 3	Seg. 4	Seg. 5	Lap Time	km/h	Local Time
1	38.842	36.252	25.235	11.813	16.801	274.8	14:17'15.753	
2	34.377	33.535	23.254	11.429	16.550	2'03.610	282.7	14:19'13.363
3	34.306	33.091	28.784	25.356	19.948	2'21.556	273.4	14:21'40.919
4	42.359	33.155	22.954	11.458	16.326	1'58.199	284.2	14:23'39.118
5	3'45.346	41.934	25.053	11.933	16.673	5'20.939 P	279.1	14:31'14.549
6	33.819	32.953	22.765	11.551	16.201	1'57.289	282.7	14:33'11.858
7	33.519	32.862	22.612	11.720	16.531	1'57.244	278.4	14:35'09.092
8	33.692	32.877	22.564	11.743	16.202	1'57.078	278.4	14:37'06.170
9	41.136	36.995	22.895	13.969	17.490	2'12.485	289.5	14:39'18.655
10	35.927	33.091	22.699	11.561	16.209	1'59.487	282.0	14:41'18.142
11	33.800	32.893	23.343	11.468	16.347	1'57.851	2	



MotorLand Aragon 5.077 m

Aragon Round, 1-2-3 April 2016

Superstock 1000 - Chronological Analysis Qualifying

4 / 4

6	34.872	34.732	23.725	12.153	22.846	2'08.328 P	278.4	14:29'22.748	5	35.237	34.324	23.409	11.834	17.592	2'02.396	280.5	14:30'54.854
7	3'42.667	33.800	22.992	11.649	16.722	5'07.830 P	284.2	14:34'30.578	6	35.079	34.598	23.754	12.038	17.734	2'03.203	277.6	14:32'58.057
8	34.062	33.384	22.541	11.454	16.305	1'57.746	285.0	14:36'28.324	7	35.126	34.712	23.985	11.834	17.513	2'03.170	279.8	14:35'01.227
9	33.953	33.224	22.660	11.571	16.296	1'57.704	281.3	14:38'26.028	8	34.902	34.286	23.211	11.721	17.451	2'01.571	276.9	14:37'02.798
10	34.043	33.052	22.612	11.634	16.199	1'57.540	281.3	14:40'23.568	9	34.592	33.836	23.621	11.641	17.386	2'01.076	279.1	14:39'03.874
11	33.784	32.871	22.430	11.513	16.553	1'57.151	285.0	14:42'20.719	10	38.852	33.870	23.768	11.873	17.694	2'06.057	275.5	14:41'09.931
12	38.957	33.315	23.200	11.646	16.458	2'03.576	285.0	14:44'24.295	11	34.474	34.893	23.438	11.788	17.451	2'02.044	279.8	14:43'11.975
13	33.730	33.064	22.759	11.424	16.352	1'57.329	285.0	14:46'21.624	12	34.645	34.029	23.560	11.464	17.006	2'00.704	288.0	14:45'12.679

35° 47 R. HARTOG (1'57.194)

Lap	Seg. 1	Seg. 2	Seg. 3	Seg. 4	Seg. 5	Lap Time	km/h	Local Time
1	35.023	35.462	24.120	11.354	16.859	2'00.042	293.5	14:17'11.379
2	34.080	33.759	23.339	11.440	16.481	289.5	289.5	14:19'11.421
3	34.095	33.016	23.210	11.431	16.483	1'58.664	285.0	14:21'10.085
4	34.095	33.016	23.149	11.406	16.494	1'58.160	284.2	14:23'08.245
5	33.824	33.341	23.098	11.506	16.391	1'58.160	282.7	14:25'06.405
6	44.550	33.863	23.452	11.634	21.739	2'15.238 P	281.3	14:27'21.643
7	3'40.837	33.801	23.186	11.631	16.471	5'05.926 P	284.2	14:32'27.569
8	33.854	33.044	22.855	11.521	16.423	1'57.697	285.0	14:34'25.266
9	33.854	32.983	22.803	11.425	16.286	1'57.351	283.5	14:36'22.617
10	33.742	33.019	22.832	11.411	16.190	1'57.194	287.2	14:38'19.811
11	37.513	35.709	23.384	11.922	21.965	2'10.493 P	280.5	14:40'30.304
12	4'05.924	48.113	33.870	13.403	20.374	6'01.684 P	252.9	14:46'31.988

36° 99 F. CAVALLI (1'57.714)

Lap	Seg. 1	Seg. 2	Seg. 3	Seg. 4	Seg. 5	Lap Time	km/h	Local Time
1	44.898	34.707	23.804	11.759	16.650	2'14.855	278.4	14:17'05.117
2	34.628	34.859	23.427	11.671	20.000	2'14.855	279.8	14:19'19.972
3	34.628	33.306	23.165	11.999	16.573	1'59.671	273.4	14:21'19.643
4	40.567	37.328	23.167	11.601	16.335	2'08.998	279.1	14:23'28.641
5	34.448	35.213	23.288	11.560	16.453	2'00.962	280.5	14:25'29.603
6	34.279	33.456	23.142	11.726	16.398	1'59.001	273.4	14:27'28.604
7	44.323	36.143	24.926	12.628	22.542	2'20.562 P	268.7	14:29'49.166
8	3'24.825	37.050	23.361	11.555	16.260	4'53.051 P	282.7	14:34'42.217
9	33.647	39.589	23.287	12.680	16.712	2'05.915	276.2	14:36'48.132
10	33.733	33.442	22.967	11.608	16.232	1'57.982	276.2	14:38'46.114
11	33.679	33.075	22.894	14.561	22.645	2'06.854	280.5	14:40'52.968
12	37.467	34.850	24.054	13.963	21.059	2'11.393	285.0	14:43'04.361
13	33.921	33.092	22.864	11.578	16.259	1'57.714	284.2	14:45'02.075

37° 26 M. SBAIZ (1'57.915)

Lap	Seg. 1	Seg. 2	Seg. 3	Seg. 4	Seg. 5	Lap Time	km/h	Local Time
1	35.129	35.508	23.573	11.706	16.869	2'00.690	284.2	14:17'09.677
2	33.867	34.006	23.316	11.668	16.571	285.7	285.7	14:19'10.367
3	33.867	33.459	22.711	11.558	16.320	1'57.915	285.0	14:21'08.282

38° 18 L. DE ULACIA (1'58.164)

Lap	Seg. 1	Seg. 2	Seg. 3	Seg. 4	Seg. 5	Lap Time	km/h	Local Time
1	35.265	34.983	23.920	11.860	16.972	2'00.234	285.0	14:19'26.657
2	34.204	33.540	22.994	11.840	16.595	2'00.234	281.3	14:21'26.891
3	34.194	33.638	22.990	11.693	16.395	1'58.920	285.7	14:23'25.811
4	34.194	33.441	23.174	11.733	16.401	1'58.943	281.3	14:25'24.754
5	33.908	33.278	22.898	11.730	16.350	1'58.164	279.8	14:27'22.918
6	34.010	34.048	23.269	11.770	21.991	2'05.088 P	280.5	14:29'28.006
7	3'47.176	34.778	23.149	11.739	16.514	5'13.356 P	284.2	14:34'41.362
8	34.135	33.827	23.273	11.636	16.302	1'59.173	282.0	14:36'40.535
9	33.843	33.206	22.938	11.750	16.469	1'58.206	280.5	14:38'38.741
10	34.195	33.442	23.785	11.801	16.467	1'59.690	280.5	14:40'38.431
11	34.276	33.419	23.136	11.820	16.424	1'59.075	280.5	14:42'37.506
12	34.074	33.594	23.107	11.759	16.349	1'58.883	283.5	14:44'36.389
13	34.477	33.757	23.411	11.745	16.276	1'59.666	285.7	14:46'36.055

39° 6 A. SIMONESCHI (2'00.124)

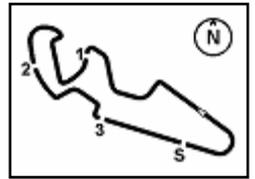
Lap	Seg. 1	Seg. 2	Seg. 3	Seg. 4	Seg. 5	Lap Time	km/h	Local Time
1	35.099	37.012	25.451	12.141	17.799	2'03.134	274.1	14:17'51.088
2	35.062	34.144	24.184	12.126	17.581	2'03.134	273.4	14:19'54.222
3	4'41.186	34.459	24.396	12.001	23.250	2'09.168 P	277.6	14:22'03.390
4	34.723	41.836	24.588	12.137	17.092	6'16.839 P	276.2	14:28'20.229
5	34.723	33.999	23.730	11.991	17.213	2'01.656	276.9	14:30'21.885
6	34.325	33.785	23.518	11.843	17.032	2'00.503	279.8	14:32'22.388
7	45.424	36.661	24.524	11.958	22.808	2'21.375 P	279.1	14:34'43.763
8	2'43.702	34.648	23.739	11.908	17.026	4'11.023 P	274.8	14:38'54.786
9	34.209	33.899	23.311	11.911	16.794	2'00.124	278.4	14:40'54.910
10	34.441	33.705	23.469	11.734	16.802	2'00.151	281.3	14:42'55.061
11	43.634	35.796	24.721	19.321	21.937	2'25.409	276.2	14:45'20.470

40° 34 T. TOFFEL (2'00.704)

Lap	Seg. 1	Seg. 2	Seg. 3	Seg. 4	Seg. 5	Lap Time	km/h	Local Time
1	39.339	36.752	25.611	11.791	18.569	2'08.626	266.0	14:17'17.711
2	36.275	35.459	24.401	11.961	17.466	2'08.626	278.4	14:19'26.337
3	36.275	34.775	24.282	11.865	17.903	2'05.100	280.5	14:21'31.437
4	36.028	34.661	24.039	11.721	22.851	2'09.300 P	281.3	14:23'40.737
5	3'43.475	34.625	24.032	11.840	17.749	5'11.721 P	276.2	14:28'52.458

P = Pits In/Out - C = Lap-Time Cancelled





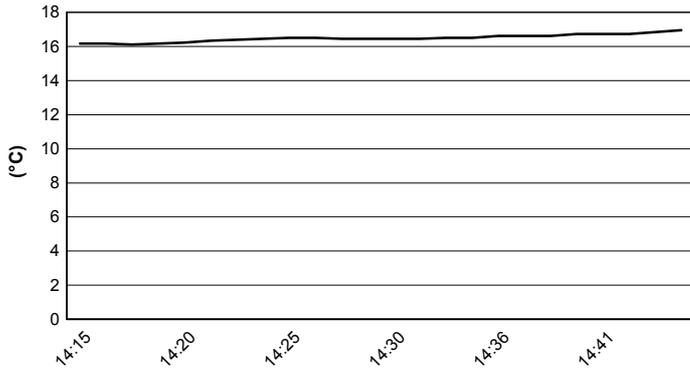
MotorLand Aragon 5.077 m

Aragon Round, 1-2-3 April 2016

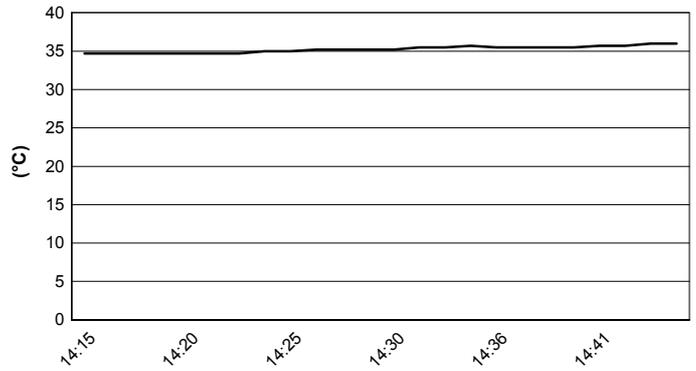
Superstock 1000 - Weather Report Qualifying

Session started 14:15 Session ended 14:47

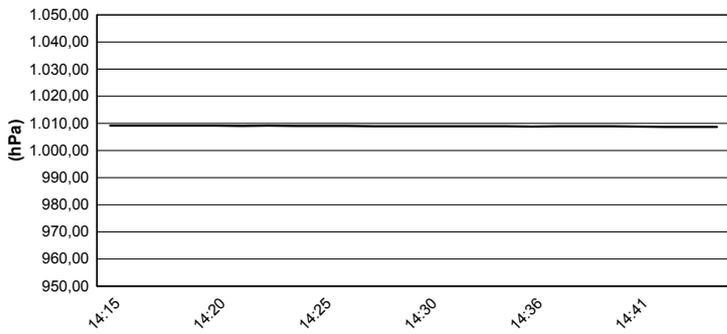
Air Temperature



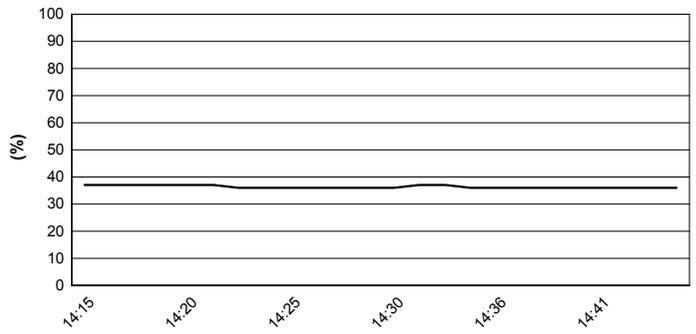
Track Temperature



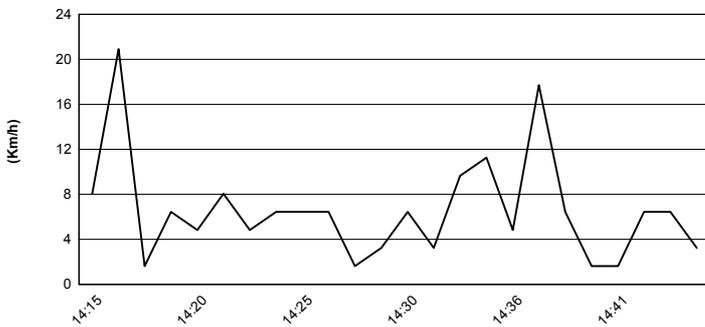
Air Pressure



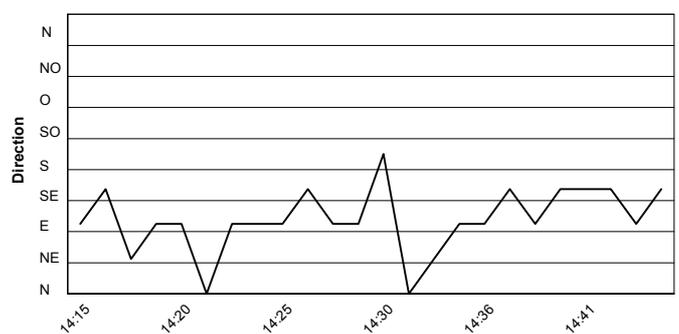
Humidity

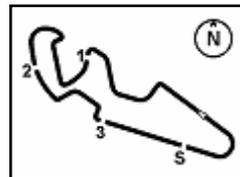


Wind Speed



Wind Direction





MotorLand Aragon 5.077 m

Aragon Round, 1-2-3 April 2016 Superstock 1000 - Pole Ranking

	2013	2014	2015	2016
01 Aragon	Barrier (Fra) Bmw 2'01.347 (158,5 Km/h)	Mercado (Arg) Duc 2'01.610 (158,2 Km/h)	Savadori (Ita) Apr 1'52.577 (162,4 Km/h)	Marino (Fra) Yam 1'52.773 (162,1 Km/h)
02 Assen	La Marra (Ita) Duc 1'38.571 (165,9 Km/h)	Savadori (Ita) Kaw 1'38.252 (166,4 Km/h)	Savadori (Ita) Apr 1'36.998 (168,6 Km/h)	
03 Imola	Barrier (Fra) Bmw 1'49.900 (161,7 Km/h)	Massei (Ita) Duc 1'50.351 (161,0 Km/h)	Jezek (Cze) Duc 1'49.071 (162,9 Km/h)	
04 Donington			Tamburini (Ita) Bmw 1'29.449 (161,9 Km/h)	
05 Misano Adriatico		Savadori (Ita) Kaw 1'38.974 (153,7 Km/h)	Savadori (Ita) Apr 1'36.384 (157,8 Km/h)	
06 Monza	Barrier (Fra) Bmw 1'45.870 (196,4 Km/h)			
08 Magny-Cours	Guarnoni (Fra) Kaw 1'41.523 (156,4 Km/h)	Savadori (Ita) Kaw 1'40.781 (157,6 Km/h)	Guarnoni (Fra) Yam 1'57.937 (134,6 Km/h)	
09 Jerez	Guarnoni (Fra) Kaw 1'45.062 (151,6 Km/h)	Mercado (Arg) Duc 1'45.018 (151,6 Km/h)	Tamburini (Ita) Bmw 1'44.188 (152,8 Km/h)	

2016

1 F. Marino

ALL TIMES

14	S. Barrier	4	M. Pirro	2	L. Mercado
13	A. Badovini	3	C. Burns	1	D. Jefferies
7	W. Tortoroglio	3	M. Fabrizio	1	F. Foret
7	V. Iannuzzo	3	E. La Marra	1	J. Morley
7	C. Corti	3	J. Guarnoni	1	G. Mason
7	L. Savadori	3	R. Tamburini	1	C. Vermeulen
6	X. Simeon	2	S. Nebel	1	M. Nutt
6	D. Petrucci	2	J. Ellison	1	R. Chiarello
5	G. Vizziello	2	F. Capriotti	1	I. Sala
5	M. Berger	2	L. Alfonsi	1	M. Bauer
4	K. Harris	2	D. Oliver	1	B. Veneman
4	D. Van Keymeulen	2	A. Polita	1	M. Smrz
4	K. Sofuoglu	2	I. Dionisi	1	M. Baiocco
4	N. Canepa	2	L. Lanzi	1	I. Silva
4	D. Giugliano	2	L. Scassa	1	O. Jezek
4	B. Roberts	2	M. Roccoli	1	L. Baz