

French Round, 30 September 1-2 October 2016

World Supersport - Results Race

Laps 19 = 83,809 Km - Time Of Race 32'31.738 - Avg. 154,587 km/h

Pos	Race	Grid	No. Rider	Nat	Team	Bike	Class	LL	Gap	Fastest Lap	Speed	Qualifying		Ranking		
												Time	Speed	R	Tot	Pos
1	5	16	J. CLUZEL	FRA	MV Agusta Reparto Corse	MV Agusta F3 675		19		1'42.328	260,2	1'58.162	244,9	25	116	3
2	7	66	N. TUULI	FIN	Kallio Racing	Yamaha YZF R6		19	0.248	1'42.095	260,9	1'58.625	244,9	20	40	13
3	3	86	A. BADOVINI	ITA	Gemar Balloons - Team Lorini	Honda CBR600RR		19	0.525	1'42.299	257,8	1'56.694	241,1	16	68	9
4	10	47	A. BASSANI	ITA	San Carlo Team Italia	Kawasaki ZX-6R	ESS	19	2.232	1'42.190	259,6	2'01.141	228,8	13	44	11
5	11	21	R. KRUMMENACHER	SUI	Kawasaki Puccetti Racing	Kawasaki ZX-6R		19	4.643	1'42.108	260,2	2'02.527	237,9	11	129	2
6	13	64	F. CARICASULO	ITA	Bardahl Evan Bros. Honda Racing	Honda CBR600RR		19	16.261	1'42.551	255,9	1'59.400	239,5	10	75	7
7	37	111	K. SMITH	GBR	CIA Landlord Insurance Honda	Honda CBR600RR		19	21.470	1'42.984	255,9	241,6	9	84	5	
8	6	55	I. MYKHALCHYK	UKR	DS Junior Team	Kawasaki ZX-6R	ESS	19	28.259	1'42.517	258,4	1'58.456	243,8	8	30	18
9	36	87	L. ZANETTI	ITA	MV Agusta Reparto Corse	MV Agusta F3 675		19	30.763	1'43.512	259,0	226,4	7	44	12	
10	24	63	Z. KHAIRUDDIN	MAS	Orelac Racing VerdNatura	Kawasaki ZX-6R		19	32.302	1'43.584	259,6	2'03.953	239,5	6	46	10
11	27	77	K. RYDE	GBR	Schmidt Racing	Kawasaki ZX-6R		19	35.340	1'43.312	262,1	2'04.884	224,5	5	12	25
12	31	38	H. SOOMER	EST	Kallio Racing	Yamaha YZF R6		19	37.524	1'43.762	258,4	2'06.422	220,0	4	4	30
13	23	69	O. JEZEK	CZE	Team GoEleven	Kawasaki ZX-6R		19	38.923	1'43.855	252,3	2'03.169	241,1	3	36	14
14	21	80	X. PINSACH	ESP	Gemar Balloons - Team Lorini	Honda CBR600RR		19	39.177	1'43.806	257,8	2'02.452	227,4	2	2	33
15	29	81	L. STAPLEFORD	GBR	Profile Racing	Triumph Daytona 675		19	43.171	1'43.434	254,7	2'04.959	221,3	1	33	15
16	26	44	R. ROLFO	ITA	Team Factory Varnag	MV Agusta F3 675		19	44.020	1'43.846	257,8	2'04.392	234,3	15	23	
17	28	10	N. CALERO	ESP	Orelac Racing VerdNatura	Kawasaki ZX-6R		19	44.899	1'43.823	255,3	2'04.943	242,7	1	36	
18	15	23	C. TANGRE	FRA	Team Yohann Moto Sport	Suzuki GSX-R600	ESS	19	45.069	1'44.091	252,3	2'00.579	232,3	1	35	
19	18	26	G. ANTIGA	FRA	MTM / HS Kawasaki	Kawasaki ZX-6R	ESS	19	54.271	1'44.299	252,3	2'01.350	241,6			
20	17	83	L. EPIS	AUS	Response RE Racing	Kawasaki ZX-6R		19	57.437	1'44.267	254,1	2'01.007	242,2			
21	25	42	S. FROSSARD	SUI	Team CMS	Yamaha YZF R6		19	57.583	1'44.509	251,2	2'04.200	231,8			
22	20	58	C. STOLL	FRA	CS Race Team	Triumph Daytona 675		19	1'01.697	1'45.084	252,3	2'01.656	236,3			
23	19	183	P. POLESSO	FRA	TCP Racing	Yamaha YZF R6		19	1'02.399	1'44.721	251,2	2'01.547	240,5			
24	32	35	S. HILL	GBR	CIA Landlord Insurance Honda	Honda CBR600RR		19	1'06.788	1'45.134	252,3	2'06.695	228,3			
25	38	12	C. GOBBI	ITA	VFT Racing	Yamaha YZF R6	ESS	19	1'11.386	1'44.894	250,6	197,1				
26	33	6	D. STIRPE	ITA	Scuderia Maranga Racing	Kawasaki ZX-6R	ESS	19	1'14.651	1'45.562	252,9	2'06.886	214,7	6	28	
27	16	78	H. OKUBO	JPN	CIA Landlord Insurance Honda	Honda CBR600RR		19	1'20.906	1'43.860	254,1	2'00.807	231,8	13	24	
28	34	50	B. ORTT	CAN	WILSport Racedays Honda	Honda CBR600RR	ESS	19	1'20.968	1'46.097	250,0	2'07.481	238,9			
29	35	20	D. LOUREIRO	RSA	WILSport Racedays Honda	Honda CBR600RR	ESS	19	1'21.373	1'45.810	250,0	2'07.786	228,8			
30	30	123	F. PERON	FRA	Team 23 FELIX LE PI-LOT by ASPI	Yamaha YZF R6		19	1'29.867	1'46.155	248,8	2'06.343	236,3			
-----Not Classified-----																
RET	8	11	C. GAMARINO	ITA	Team GoEleven	Kawasaki ZX-6R		18	1 Lap	1'43.205	255,3	1'58.743	238,9	30	17	
RET	14	71	C. BERGMAN	SWE	CIA Landlord Insurance Honda	Honda CBR600RR		17	2 Laps	1'43.046	255,9	1'59.757	241,6	15	22	
RET	1	1	K. SOFUOGLU	TUR	Kawasaki Puccetti Racing	Kawasaki ZX-6R		11	8 Laps	1'42.188	255,9	1'55.461	243,8	171	1	
RET	9	61	A. ZACCONE	ITA	San Carlo Team Italia	Kawasaki ZX-6R	ESS	9	10 Laps	1'45.291	251,7	2'00.417	229,8	26	19	
RET	4	4	G. REA	GBR	GRT Racing Team	MV Agusta F3 675		8	11 Laps	1'42.304	261,5	1'58.006	247,7	81	6	
RET	22	65	M. CANDUCCI	ITA	GRT Racing Team	MV Agusta F3 675		1	18 Laps	257,8	2'02.781	247,1				
RET	2	2	P. JACOBSEN	USA	Honda World Supersport Team	Honda CBR600RR		0		243,8	1'55.786	244,9		109	4	

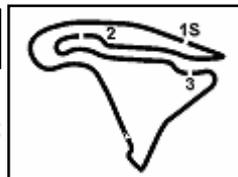
AIR	Humidity:	58%	Temp:	16°C
TRACK	Condition:	Dry	Temp:	22°C

Pole	Kenan Sofuoglu	1'55.461	137,532	Km/h
Fastest Lap	6° Niki Tuuli	1'42.095	155,537	Km/h
Lap Record	2009 C.Crutchlow	1'41.407	156,590	Km/h
Best Lap	2014 J.Cluzel	1'40.550	157,930	Km/h

Start 02/10/2016 11:21 End 11:55 The results are provisional until the end of the time limit for protests and appeals and the completion of the technical checks.

These data/results cannot be reproduced, stored and/or transmitted in whole or in part by any manner of electronic, mechanical, photocopying, recording, broadcasting or otherwise now known or herein after developed without the previous express consent by the copyright owner, except for reproduction in daily press and regular printed publications on sale to the public within 60 days of the event related to those data/results and always provided that copyright symbol appears together as follows below.

© DORNA WSBK ORGANIZATION Srl 2016



French Round, 30 September 1-2 October 2016

World Supersport - Results Race

LAP LEADERS

No.	Rider	From	To	Laps	Total
1	K. SOFUOGLU	1	11	11	11
66	N. TUULI	12	18	7	7
16	J. CLUZEL	19	19	1	1

TOTAL LEADER LAPS

No.	Rider	Laps	No.	Rider	Laps
1	K. SOFUOGLU	85	13	A. WEST	4
2	P. JACOBSEN	29	86	A. BADOVINI	4
63	Z. KHAIRUDDIN	9	4	G. REA	1
66	N. TUULI	9	111	K. SMITH	1
21	R. KRUMMENACHER	6			
64	F. CARICASULO	6			
16	J. CLUZEL	5			

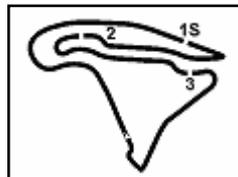
RACE HIGHLIGHTS

11.18.14		Warm-up Lap Start
11.21.22		Start
11.22.13	2 Jacobsen	Crashed - Turn 7
11.22.32	61 Zaccone	Crashed - Turn 5
11.22.33	65 Canducci	Crashed - Turn 5
11.23.16	65 Canducci	Entered Pits
11.23.33	2 Jacobsen	Out
11.23.55	65 Canducci	Out
11.24.23		No Jump Start
11.34.20	4 Rea	Crashed - Turn 8
11.37.25	61 Zaccone	Entered Pits
11.39.12	55 Mykhalchyk	Crashed - Re Joined - Turn 5
11.39.45	61 Zaccone	Out
11.40.28	1 Sofuoglu	Crashed - Turn 3
11.41.46	4 Rea	Out
11.42.51	1 Sofuoglu	Out
11.50.36	71 Bergman	Stop - Technical Problem
11.51.02	78 Okubo	Crashed - Turn 13
11.51.12	78 Okubo	Re-joined
11.51.16	71 Bergman	Entered Pits
11.53.49	11 Gamarino	Crashed - Turn 7
11.55.30		End Of Session

02/10/2016 Start 11:21 End 11:55 The results are provisional until the end of the time limit for protests and appeals and the completion of the technical checks.

These data/results cannot be reproduced, stored and/or transmitted in whole or in part by any manner of electronic, mechanical, photocopying, recording, broadcasting or otherwise now known or herein after developed without the previous express consent by the copyright owner, except for reproduction in daily press and regular printed publications on sale to the public within 60 days of the event related to those data/results and always provided that copyright symbol appears together as follows below.

© DORNA WSBK ORGANIZATION Srl 2016



Magny-Cours 4.411 m

French Round, 30 September 1-2 October 2016

World Supersport - Lap Chart Race

1 / 4

Pos	Lap																		
	1	2	3	4	5	6	7	8	9	10	11	12	13	14	15	16	17	18	19
1	1	1	1	1	1	1	1	1	1	1	1	66	66	66	66	66	66	66	66
2	16	16	16	16	16	16	16	16	16	16	16	16	16	16	16	16	16	16	66
3	4	86	86	86	86	86	86	86	66	66	66	66	47	47	47	47	47	86	86
4	86	4	4	4	4	4	4	4	47	47	47	47	86	86	86	86	86	47	47
5	66	47	47	47	66	66	66	66	86	86	86	86	21	21	21	21	21	21	21
6	47	66	66	66	47	47	47	64	21	21	21	64	64	64	64	64	64	64	64
7	55	55	55	55	55	55	55	21	64	64	64	71	71	71	71	111	111	111	111
8	21	21	21	64	64	64	64	55	55	55	71	11	11	11	11	71	11	11	55
9	71	64	64	21	21	21	71	71	71	71	11	111	111	111	111	11	55	55	87
10	64	11	71	71	11	11	71	11	11	11	111	87	55	55	55	55	87	87	63
11	11	71	11	11	71	71	11	111	111	111	87	55	87	87	87	87	63	63	77
12	23	63	87	87	87	87	111	87	87	87	77	77	77	77	63	63	77	77	38
13	83	87	63	63	111	111	87	77	77	77	55	63	63	63	77	77	38	38	69
14	63	23	77	111	63	63	77	63	63	63	63	69	69	69	38	38	69	69	80
15	10	77	111	77	77	77	63	69	69	69	69	38	38	38	69	69	80	80	81
16	87	83	23	23	69	69	69	38	38	38	38	23	78	78	78	78	81	81	44
17	77	111	69	69	23	23	23	23	23	23	23	78	80	80	80	80	23	23	10
18	183	69	83	83	83	38	38	83	78	78	78	80	23	81	81	81	10	44	23
19	111	10	38	38	38	83	83	78	83	80	80	81	81	23	23	23	44	10	26
20	69	183	10	10	10	10	10	80	80	10	10	10	10	10	10	10	26	26	83
21	35	35	35	35	80	80	80	10	10	81	81	44	44	44	44	44	83	83	42
22	38	38	78	78	78	78	78	44	44	44	44	26	26	26	26	26	42	42	58
23	58	58	183	183	35	44	44	26	81	83	83	83	83	83	83	83	183	183	183
24	6	78	58	80	26	26	26	81	26	26	26	183	183	183	183	42	58	58	35
25	50	6	26	26	44	183	81	183	183	183	183	35	42	42	42	183	35	35	12
26	26	26	80	58	183	81	183	35	35	35	35	42	35	35	58	58	12	12	6
27	12	80	6	44	58	35	35	58	58	58	58	58	58	58	35	35	6	6	78
28	78	50	44	6	81	58	58	12	12	12	42	12	12	12	12	12	71	78	50
29	81	12	12	12	6	12	12	42	42	42	12	6	6	6	6	6	78	20	20
30	123	81	50	81	12	6	6	6	6	6	6	50	50	50	50	50	20	50	123
31	80	44	81	50	42	42	42	50	50	50	50	20	20	20	20	20	50	123	
32	42	42	42	42	50	50	50	20	20	20	20	123	123	123	123	123	123		
33	20	123	20	20	20	20	20	123	123	123	123								
34	44	20	123	123	123	123	123	61	61										
35	61	61	61	61	61	61	61	4											
36	65																		

Final Result		
1	16 J. CLUZEL	Laps 19
2	66 N. TUULI	0.248
3	86 A. BADOVINI	0.525
4	47 A. BASSANI	2.232
5	21 R. KRUMMENACHER	4.643
6	64 F. CARICASULO	16.261
7	111 K. SMITH	21.470
8	55 I. MYKHALCHYK	28.259
9	87 L. ZANETTI	30.763
10	63 Z. KHAIRUDDIN	32.302
11	77 K. RYDE	35.340
12	38 H. SOOMER	37.524
13	69 O. JEZEK	38.923
14	80 X. PINSACH	39.177
15	81 L. STAPLEFORD	43.171
16	44 R. ROLFO	44.020
17	10 N. CALERO	44.899
18	23 C. TANGRE	45.069
19	26 G. ANTIGA	54.271
20	83 L. EPIS	57.437
21	42 S. FROSSARD	57.583
22	58 C. STOLL	1'01.697
23	183 P. POLESSO	1'02.399
24	35 S. HILL	1'06.788
25	12 C. GOBBI	1'11.386
26	6 D. STIRPE	1'14.651
27	78 H. OKUBO	1'20.906
28	50 B. ORTT	1'20.968
29	20 D. LOUREIRO	1'21.373
30	123 F. PERON	1'29.867
RET	11 C. GAMARINO	1 Lap
RET	71 C. BERGMAN	2 Laps
RET	1 K. SOFUOGLU	8 Laps
RET	61 A. ZACCONE	10 Laps
RET	4 G. REA	11 Laps
RET	65 M. CANDUCCI	18 Laps
RET	2 P. JACOBSEN	

These data/results cannot be reproduced, stored and/or transmitted in whole or in part by any manner of electronic, mechanical, photocopying, recording, broadcasting or otherwise now known or herein after developed without the previous express consent by the copyright owner, except for reproduction in daily press and regular printed publications on sale to the public within 60 days of the event related to those data/results and always provided that copyright symbol appears together as follows below.

© DORNA WSBK ORGANIZATION Srl 2016

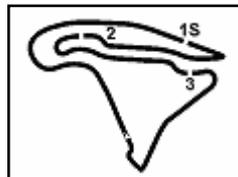
FICR PERUGIA TIMING



Official Tyre Supplier



Official Timekeeper



Magny-Cours 4.411 m

French Round, 30 September 1-2 October 2016

World Supersport - Lap Chart Race

2 / 4

Lap 1

1	1 K.Sofuoglu (TUR)	
2	16 J.Cluzel (FRA)	0.541
3	4 G.Rea (GBR)	0.732
4	86 A.Badovini (ITA)	0.845
5	66 N.Tuuli (FIN)	1.240
6	47 A.Bassani (ITA)	1.475
7	55 I.Mykhalchuk (UKR)	1.843
8	21 R.Krummenacher (SU)	2.426
9	71 C.Bergman (SWE)	2.711
10	64 F.Caricasulo (ITA)	2.869
11	11 C.Gamarino (ITA)	3.082
12	23 C.Tangre (FRA)	4.477
13	83 L.Epis (AUS)	4.952
14	63 Z.Khairuddin (MAS)	5.112
15	10 N.Calero (ESP)	5.316
16	87 L.Zanetti (ITA)	5.562
17	77 K.Ryde (GBR)	6.359
18	183 P.Polesso (FRA)	6.596
19	111 K.Smith (GBR)	6.914
20	69 O.Jezek (CZE)	7.093
21	35 S.Hill (GBR)	7.548
22	38 H.Soomer (EST)	7.911
23	58 C.Stoll (FRA)	8.320
24	6 D.Stirpe (ITA)	8.930
25	50 B.Ortt (CAN)	9.111
26	26 G.Antiga (FRA)	9.340
27	12 C.Gobbi (ITA)	9.514
28	78 H.Okubo (JPN)	9.672
29	81 L.Stapleford (GBR)	10.009
30	123 F.Peron (FRA)	10.225
31	80 X.Pinsach (ESP)	10.370
32	42 S.Frossard (SUI)	10.596
33	20 D.Loureiro (RSA)	11.070
34	44 R.Rolfo (ITA)	12.113
35	61 A.Zaccone (ITA)	20.808
36	65 M.Canducci (ITA)	28.094

1	1 K.Sofuoglu (TUR)	
2	16 J.Cluzel (FRA)	0.162
3	86 A.Badovini (ITA)	0.414
4	4 G.Rea (GBR)	0.725
5	47 A.Bassani (ITA)	1.315
6	66 N.Tuuli (FIN)	1.784
7	55 I.Mykhalchuk (UKR)	2.164
8	21 R.Krummenacher (SU)	2.698
9	71 C.Bergman (SWE)	2.969
10	64 F.Caricasulo (ITA)	4.725
11	11 C.Gamarino (ITA)	4.889
12	87 L.Zanetti (ITA)	8.563
13	63 Z.Khairuddin (MAS)	9.040
14	77 K.Ryde (GBR)	9.224
15	111 K.Smith (GBR)	9.478
16	23 C.Tangre (FRA)	10.113
17	69 O.Jezek (CZE)	10.973
18	83 L.Epis (AUS)	11.329
19	38 H.Soomer (EST)	11.841
20	10 N.Calero (ESP)	12.058
21	35 S.Hill (GBR)	13.243
22	78 H.Okubo (JPN)	13.328
23	183 P.Polesso (FRA)	13.728
24	58 C.Stoll (FRA)	14.343
25	26 G.Antiga (FRA)	14.579
26	80 X.Pinsach (ESP)	14.926
27	6 D.Stirpe (ITA)	15.824
28	44 R.Rolfo (ITA)	16.438
29	12 C.Gobbi (ITA)	17.180
30	50 B.Ortt (CAN)	18.360
31	81 L.Stapleford (GBR)	18.588
32	42 S.Frossard (SUI)	18.650
33	20 D.Loureiro (RSA)	20.632
34	123 F.Peron (FRA)	21.071
35	61 A.Zaccone (ITA)	28.334

3	86 A.Badovini (ITA)	0.433
4	4 G.Rea (GBR)	0.810
5	66 N.Tuuli (FIN)	1.486
6	47 A.Bassani (ITA)	1.729
7	55 I.Mykhalchuk (UKR)	2.569
8	64 F.Caricasulo (ITA)	3.062
9	21 R.Krummenacher (SU)	3.336
10	11 C.Gamarino (ITA)	7.377
11	71 C.Bergman (SWE)	7.789
12	87 L.Zanetti (ITA)	10.730
13	111 K.Smith (GBR)	11.473
14	63 Z.Khairuddin (MAS)	11.802
15	77 K.Ryde (GBR)	11.968
16	69 O.Jezek (CZE)	14.023
17	23 C.Tangre (FRA)	14.618
18	83 L.Epis (AUS)	16.057
19	38 H.Soomer (EST)	16.354
20	10 N.Calero (ESP)	16.522
21	80 X.Pinsach (ESP)	18.376
22	78 H.Okubo (JPN)	18.731
23	35 S.Hill (GBR)	19.891
24	26 G.Antiga (FRA)	19.965
25	44 R.Rolfo (ITA)	20.101
26	183 P.Polesso (FRA)	20.346
27	58 C.Stoll (FRA)	20.629
28	81 L.Stapleford (GBR)	21.826
29	6 D.Stirpe (ITA)	22.739
30	12 C.Gobbi (ITA)	23.039
31	42 S.Frossard (SUI)	25.541
32	50 B.Ortt (CAN)	27.344
33	20 D.Loureiro (RSA)	28.961
34	123 F.Peron (FRA)	30.489
35	61 A.Zaccone (ITA)	35.350

Lap 8

1	1 K.Sofuoglu (TUR)	
2	16 J.Cluzel (FRA)	0.216
3	66 N.Tuuli (FIN)	0.471
4	47 A.Bassani (ITA)	1.866
5	86 A.Badovini (ITA)	2.294
6	64 F.Caricasulo (ITA)	4.283
7	21 R.Krummenacher (SU)	4.475
8	55 I.Mykhalchuk (UKR)	4.771
9	71 C.Bergman (SWE)	10.324
10	11 C.Gamarino (ITA)	10.687
11	111 K.Smith (GBR)	13.613
12	87 L.Zanetti (ITA)	14.433
13	77 K.Ryde (GBR)	14.746
14	63 Z.Khairuddin (MAS)	15.270
15	69 O.Jezek (CZE)	20.039
16	38 H.Soomer (EST)	20.918
17	23 C.Tangre (FRA)	21.271
18	83 L.Epis (AUS)	22.772
19	78 H.Okubo (JPN)	22.872
20	80 X.Pinsach (ESP)	23.173
21	10 N.Calero (ESP)	23.469
22	44 R.Rolfo (ITA)	24.422
23	26 G.Antiga (FRA)	25.458
24	81 L.Stapleford (GBR)	25.710
25	183 P.Polesso (FRA)	27.136
26	35 S.Hill (GBR)	29.565
27	58 C.Stoll (FRA)	29.783
28	12 C.Gobbi (ITA)	31.496
29	42 S.Frossard (SUI)	33.436
30	6 D.Stirpe (ITA)	33.462
31	50 B.Ortt (CAN)	39.346
32	20 D.Loureiro (RSA)	40.692
33	123 F.Peron (FRA)	43.791
34	61 A.Zaccone (ITA)	45.474
35	4 G.Rea (GBR)	

Lap 2

1	1 K.Sofuoglu (TUR)	
2	16 J.Cluzel (FRA)	0.240
3	86 A.Badovini (ITA)	0.416
4	4 G.Rea (GBR)	0.714
5	47 A.Bassani (ITA)	1.459
6	66 N.Tuuli (FIN)	1.837
7	55 I.Mykhalchuk (UKR)	2.285
8	21 R.Krummenacher (SU)	2.522
9	64 F.Caricasulo (ITA)	2.631
10	11 C.Gamarino (ITA)	3.436
11	71 C.Bergman (SWE)	3.824
12	63 Z.Khairuddin (MAS)	6.997
13	87 L.Zanetti (ITA)	7.232
14	23 C.Tangre (FRA)	7.501
15	77 K.Ryde (GBR)	7.884
16	83 L.Epis (AUS)	8.229
17	111 K.Smith (GBR)	8.368
18	69 O.Jezek (CZE)	8.648
19	10 N.Calero (ESP)	8.923
20	183 P.Polesso (FRA)	9.431
21	35 S.Hill (GBR)	9.709
22	38 H.Soomer (EST)	9.854
23	58 C.Stoll (FRA)	10.908
24	78 H.Okubo (JPN)	11.669
25	6 D.Stirpe (ITA)	11.882
26	26 G.Antiga (FRA)	12.123
27	80 X.Pinsach (ESP)	12.449
28	50 B.Ortt (CAN)	13.796
29	12 C.Gobbi (ITA)	13.951
30	81 L.Stapleford (GBR)	14.154
31	44 R.Rolfo (ITA)	14.249
32	42 S.Frossard (SUI)	14.517
33	123 F.Peron (FRA)	15.689
34	20 D.Loureiro (RSA)	16.003
35	61 A.Zaccone (ITA)	24.778

Lap 4

1	1 K.Sofuoglu (TUR)	
2	16 J.Cluzel (FRA)	0.305
3	86 A.Badovini (ITA)	0.423
4	4 G.Rea (GBR)	0.785
5	47 A.Bassani (ITA)	1.553
6	66 N.Tuuli (FIN)	1.943
7	55 I.Mykhalchuk (UKR)	2.297
8	64 F.Caricasulo (ITA)	3.136
9	21 R.Krummenacher (SU)	3.307
10	71 C.Bergman (SWE)	5.935
11	11 C.Gamarino (ITA)	6.104
12	87 L.Zanetti (ITA)	9.857
13	63 Z.Khairuddin (MAS)	10.353
14	111 K.Smith (GBR)	10.570
15	77 K.Ryde (GBR)	10.789
16	23 C.Tangre (FRA)	12.456
17	69 O.Jezek (CZE)	12.807
18	83 L.Epis (AUS)	13.600
19	38 H.Soomer (EST)	13.904
20	10 N.Calero (ESP)	14.107
21	35 S.Hill (GBR)	16.211
22	78 H.Okubo (JPN)	16.450
23	183 P.Polesso (FRA)	16.709
24	80 X.Pinsach (ESP)	16.945
25	26 G.Antiga (FRA)	17.130
26	58 C.Stoll (FRA)	17.761
27	44 R.Rolfo (ITA)	18.190
28	6 D.Stirpe (ITA)	19.277
29	12 C.Gobbi (ITA)	20.371
30	81 L.Stapleford (GBR)	20.496
31	50 B.Ortt (CAN)	22.683
32	42 S.Frossard (SUI)	22.883
33	20 D.Loureiro (RSA)	25.044
34	123 F.Peron (FRA)	25.945
35	61 A.Zaccone (ITA)	31.429

Lap 6

1	1 K.Sofuoglu (TUR)	
2	16 J.Cluzel (FRA)	0.292
3	86 A.Badovini (ITA)	0.398
4	4 G.Rea (GBR)	0.691
5	66 N.Tuuli (FIN)	1.158
6	47 A.Bassani (ITA)	1.496
7	55 I.Mykhalchuk (UKR)	2.844
8	64 F.Caricasulo (ITA)	3.295
9	21 R.Krummenacher (SU)	3.487
10	11 C.Gamarino (ITA)	8.530
11	71 C.Bergman (SWE)	8.873
12	87 L.Zanetti (ITA)	12.155
13	111 K.Smith (GBR)	12.368
14	63 Z.Khairuddin (MAS)	12.963
15	77 K.Ryde (GBR)	13.095
16	69 O.Jezek (CZE)	15.963
17	23 C.Tangre (FRA)	16.567
18	38 H.Soomer (EST)	18.158
19	83 L.Epis (AUS)	18.564
20	10 N.Calero (ESP)	18.754
21	80 X.Pinsach (ESP)	20.155
22	78 H.Okubo (JPN)	20.330
23	44 R.Rolfo (ITA)	21.524
24	26 G.Antiga (FRA)	22.117
25	183 P.Polesso (FRA)	22.647
26	81 L.Stapleford (GBR)	23.060
27	35 S.Hill (GBR)	24.395
28	58 C.Stoll (FRA)	24.532
29	12 C.Gobbi (ITA)	26.475
30	6 D.Stirpe (ITA)	26.734
31	42 S.Frossard (SUI)	28.360
32	50 B.Ortt (CAN)	31.538
33	20 D.Loureiro (RSA)	33.148
34	123 F.Peron (FRA)	35.202
35	61 A.Zaccone (ITA)	39.155

Lap 9

1	1 K.Sofuoglu (TUR)	
2	16 J.Cluzel (FRA)	0.155
3	66 N.Tuuli (FIN)	0.368
4	47 A.Bassani (ITA)	1.490
5	86 A.Badovini (ITA)	
6	21 R.Krummenacher (SU)	3.919

Lap 5

1	1 K.Sofuoglu (TUR)	
2	16 J.Cluzel (FRA)	0.249

Lap 7

1	1 K.Sofuoglu (TUR)	
2	16 J.Cluzel (FRA)	0.137
3	86 A.Badovini (ITA)	0.287
4	4 G.Rea (GBR)	0.463

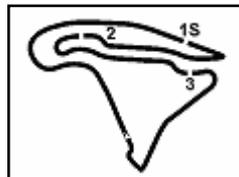
Lap 3

1	1 K.Sofuoglu (TUR)	
2	16 J.Cluzel (FRA)	0.541
3	4 G.Rea (GBR)	0.732
4	86 A.Badovini (ITA)	0.845
5	66 N.Tuuli (FIN)	1.240
6	47 A.Bassani (ITA)	1.475
7	55 I.Mykhalchuk (UKR)	1.843
8	21 R.Krummenacher (SU)	2.426
9	71 C.Bergman (SWE)	2.711
10	64 F.Caricasulo (ITA)	2.869
11	11 C.Gamarino (ITA)	3.082
12	23 C.Tangre (FRA)	4.477
13	83 L.Epis (AUS)	4.952
14	63 Z.Khairuddin (MAS)	5.112
15	10 N.Calero (ESP)	5.316
16	87 L.Zanetti (ITA)	5.562
17	77 K.Ryde (GBR)	6.359
18	183 P.Polesso (FRA)	6.596
19	111 K.Smith (GBR)	6.914
20	69 O.Jezek (CZE)	7.093
21	35 S.Hill (GBR)	7.548
22	38 H.Soomer (EST)	7.911
23	58 C.Stoll (FRA)	8.320
24	6 D.Stirpe (ITA)	8.930
25	50 B.Ortt (CAN)	9.111
26	26 G.Antiga (FRA)	9.340
27	12 C.Gobbi (ITA)	9.514
28	78 H.Okubo (JPN)	9.672
29	81 L.Stapleford (GBR)	10.009
30	123 F.Peron (FRA)	10.225
31	80 X.Pinsach (ESP)	10.370
32	42 S.Frossard (SUI)	10.596
33	20 D.Loureiro (RSA)	11.070
34	44 R.Rolfo (ITA)	12.113
35	61 A.Zaccone (ITA)	20.808
36	65 M.Canducci (ITA)	28.094

These data/results cannot be reproduced, stored and/or transmitted in whole or in part by any manner of electronic, mechanical, photocopying, recording, broadcasting or otherwise now known or herein after developed without the previous express consent by the copyright owner, except for reproduction in daily press and regular printed publications on sale to the public within 60 days of the event related to those data/results and always provided that copyright symbol appears together as follows below.

© DORNA WSBK ORGANIZATION Srl 2016





Magny-Cours 4.411 m

French Round, 30 September 1-2 October 2016

World Supersport - Lap Chart Race

3 / 4

7	64 F. Caricasulo (ITA)	4.491	12	77 K. Ryde (GBR)	20.059	19	81 L. Stapleford (GBR)	30.856	27	35 S. Hill (GBR)	53.127
8	55 I. Mykhalchuk (UKR)	4.868	13	55 I. Mykhalchuk (UKR)	20.227	20	10 N. Calero (ESP)	31.122	28	12 C. Gobbi (ITA)	53.430
9	71 C. Bergman (SWE)	11.013	14	63 Z. Khairuddin (MAS)	20.529	21	44 R. Rolfo (ITA)	34.058	29	6 D. Stirpe (ITA)	58.332
10	11 C. Gamarino (ITA)	11.387	15	69 O. Jezek (CZE)	25.595	22	26 G. Antiga (FRA)	35.295	30	50 B. Ort (CAN)	1'05.454
11	111 K. Smith (GBR)	14.130	16	38 H. Soomer (EST)	26.083	23	83 L. Epis (AUS)	35.777	31	20 D. Loureiro (RSA)	1'05.727
12	87 L. Zanetti (ITA)	15.254	17	23 C. Tangre (FRA)	26.761	24	183 P. Polesso (FRA)	42.280	32	123 F. Peron (FRA)	1'11.966
13	77 K. Ryde (GBR)	15.531	18	78 H. Okubo (JPN)	27.848	25	42 S. Frossard (SUI)	43.984			
14	63 Z. Khairuddin (MAS)	15.957	19	80 X. Pinsach (ESP)	28.303	26	35 S. Hill (GBR)	44.902			
15	69 O. Jezek (CZE)	21.585	20	10 N. Calero (ESP)	28.933	27	58 C. Stoll (FRA)	45.040			
16	38 H. Soomer (EST)	22.002	21	81 L. Stapleford (GBR)	29.257	28	12 C. Gobbi (ITA)	46.083			
17	23 C. Tangre (FRA)	22.440	22	44 R. Rolfo (ITA)	30.444	29	6 D. Stirpe (ITA)	51.216			
18	78 H. Okubo (JPN)	24.190	23	83 L. Epis (AUS)	32.023	30	50 B. Ort (CAN)	57.850			
19	83 L. Epis (AUS)	24.802	24	26 G. Antiga (FRA)	32.179	31	20 D. Loureiro (RSA)	58.472			
20	80 X. Pinsach (ESP)	24.944	25	183 P. Polesso (FRA)	36.908	32	123 F. Peron (FRA)	1'04.648			
21	10 N. Calero (ESP)	25.143	26	35 S. Hill (GBR)	39.629						
22	44 R. Rolfo (ITA)	25.564	27	58 C. Stoll (FRA)	39.791						
23	81 L. Stapleford (GBR)	26.455	28	42 S. Frossard (SUI)	40.254						
24	26 G. Antiga (FRA)	27.018	29	12 C. Gobbi (ITA)	40.897						
25	183 P. Polesso (FRA)	28.920	30	6 D. Stirpe (ITA)	44.559						
26	35 S. Hill (GBR)	31.804	31	50 B. Ort (CAN)	51.403						
27	58 C. Stoll (FRA)	32.496	32	20 D. Loureiro (RSA)	51.786						
28	12 C. Gobbi (ITA)	34.209	33	123 F. Peron (FRA)	56.529						
29	42 S. Frossard (SUI)	35.300									
30	6 D. Stirpe (ITA)	36.677									
31	50 B. Ort (CAN)	42.923									
32	20 D. Loureiro (RSA)	44.387									
33	123 F. Peron (FRA)	47.330									
34	61 A. Zacccone (ITA)	55.558									

Lap 16

1	66 N. Tuuli (FIN)	
2	16 J. Cluzel (FRA)	0.388
3	47 A. Bassani (ITA)	0.806
4	86 A. Badovini (ITA)	0.957
5	21 R. Krummenacher (SU)	2.907
6	64 F. Caricasulo (ITA)	10.082
7	111 K. Smith (GBR)	18.760
8	71 C. Bergman (SWE)	19.092
9	11 C. Gamarino (ITA)	19.354
10	55 I. Mykhalchuk (UKR)	24.637
11	87 L. Zanetti (ITA)	26.118
12	63 Z. Khairuddin (MAS)	27.104
13	77 K. Ryde (GBR)	28.376
14	38 H. Soomer (EST)	32.749
15	69 O. Jezek (CZE)	33.719
16	78 H. Okubo (JPN)	33.994
17	80 X. Pinsach (ESP)	34.273
18	81 L. Stapleford (GBR)	34.993
19	23 C. Tangre (FRA)	36.291
20	10 N. Calero (ESP)	36.474
21	44 R. Rolfo (ITA)	38.497
22	26 G. Antiga (FRA)	42.772
23	83 L. Epis (AUS)	45.584
24	42 S. Frossard (SUI)	50.238
25	183 P. Polesso (FRA)	51.290
26	58 C. Stoll (FRA)	52.721
27	35 S. Hill (GBR)	56.332
28	12 C. Gobbi (ITA)	56.882
29	6 D. Stirpe (ITA)	1'01.808
30	50 B. Ort (CAN)	1'09.315
31	20 D. Loureiro (RSA)	1'09.531
32	123 F. Peron (FRA)	1'15.911

Lap 17

1	66 N. Tuuli (FIN)	
2	16 J. Cluzel (FRA)	0.260
3	86 A. Badovini (ITA)	0.667
4	47 A. Bassani (ITA)	0.995
5	21 R. Krummenacher (SU)	3.095
6	64 F. Caricasulo (ITA)	11.954
7	111 K. Smith (GBR)	19.234
8	11 C. Gamarino (ITA)	21.887
9	55 I. Mykhalchuk (UKR)	26.086
10	87 L. Zanetti (ITA)	27.445
11	63 Z. Khairuddin (MAS)	28.612
12	77 K. Ryde (GBR)	30.675
13	38 H. Soomer (EST)	34.500
14	69 O. Jezek (CZE)	35.727
15	80 X. Pinsach (ESP)	35.962
16	81 L. Stapleford (GBR)	36.697
17	23 C. Tangre (FRA)	39.241
18	10 N. Calero (ESP)	39.502
19	44 R. Rolfo (ITA)	40.182
20	26 G. Antiga (FRA)	46.825
21	83 L. Epis (AUS)	49.737
22	42 S. Frossard (SUI)	53.208
23	183 P. Polesso (FRA)	55.082
24	58 C. Stoll (FRA)	55.322
25	35 S. Hill (GBR)	59.495
26	12 C. Gobbi (ITA)	1'01.187
27	6 D. Stirpe (ITA)	1'05.626
28	71 C. Bergman (SWE)	1'06.468
29	78 H. Okubo (JPN)	1'12.304
30	20 D. Loureiro (RSA)	1'13.406
31	50 B. Ort (CAN)	1'13.888
32	123 F. Peron (FRA)	1'20.031

Lap 18

1	66 N. Tuuli (FIN)	
2	16 J. Cluzel (FRA)	0.448
3	47 A. Bassani (ITA)	1.108
4	86 A. Badovini (ITA)	1.241
5	21 R. Krummenacher (SU)	2.953
6	64 F. Caricasulo (ITA)	8.595
7	71 C. Bergman (SWE)	16.188
8	11 C. Gamarino (ITA)	17.038
9	111 K. Smith (GBR)	17.974
10	55 I. Mykhalchuk (UKR)	23.962
11	87 L. Zanetti (ITA)	24.883
12	63 Z. Khairuddin (MAS)	25.754
13	77 K. Ryde (GBR)	26.546
14	38 H. Soomer (EST)	31.719
15	69 O. Jezek (CZE)	32.126
16	78 H. Okubo (JPN)	32.664
17	80 X. Pinsach (ESP)	33.005
18	81 L. Stapleford (GBR)	33.519
19	23 C. Tangre (FRA)	34.091
20	10 N. Calero (ESP)	34.373
21	44 R. Rolfo (ITA)	36.990
22	26 G. Antiga (FRA)	39.769
23	83 L. Epis (AUS)	41.657
24	183 P. Polesso (FRA)	47.854
25	42 S. Frossard (SUI)	48.142
26	58 C. Stoll (FRA)	50.060

Lap 10

1	1 K. Sofuoglu (TUR)	
2	16 J. Cluzel (FRA)	0.224
3	66 N. Tuuli (FIN)	0.414
4	47 A. Bassani (ITA)	1.665
5	86 A. Badovini (ITA)	1.852
6	21 R. Krummenacher (SU)	4.332
7	64 F. Caricasulo (ITA)	5.167
8	55 I. Mykhalchuk (UKR)	5.409
9	71 C. Bergman (SWE)	11.800
10	11 C. Gamarino (ITA)	12.333
11	111 K. Smith (GBR)	15.455
12	87 L. Zanetti (ITA)	16.990
13	77 K. Ryde (GBR)	17.220
14	63 Z. Khairuddin (MAS)	17.656
15	69 O. Jezek (CZE)	23.443
16	38 H. Soomer (EST)	23.671
17	23 C. Tangre (FRA)	24.272
18	78 H. Okubo (JPN)	26.136
19	80 X. Pinsach (ESP)	26.491
20	10 N. Calero (ESP)	27.298
21	81 L. Stapleford (GBR)	28.011
22	44 R. Rolfo (ITA)	28.280
23	83 L. Epis (AUS)	28.645
24	26 G. Antiga (FRA)	29.272
25	183 P. Polesso (FRA)	31.972
26	35 S. Hill (GBR)	35.261
27	58 C. Stoll (FRA)	35.394
28	12 C. Gobbi (ITA)	37.495
29	42 S. Frossard (SUI)	37.933
30	6 D. Stirpe (ITA)	40.600
31	50 B. Ort (CAN)	47.122
32	20 D. Loureiro (RSA)	48.164
33	123 F. Peron (FRA)	52.053

Lap 11

1	1 K. Sofuoglu (TUR)	
2	16 J. Cluzel (FRA)	0.389
3	66 N. Tuuli (FIN)	1.066
4	47 A. Bassani (ITA)	2.048
5	86 A. Badovini (ITA)	2.219
6	21 R. Krummenacher (SU)	4.252
7	64 F. Caricasulo (ITA)	5.731
8	71 C. Bergman (SWE)	13.050
9	11 C. Gamarino (ITA)	13.363
10	111 K. Smith (GBR)	17.011
11	87 L. Zanetti (ITA)	19.540

Lap 12

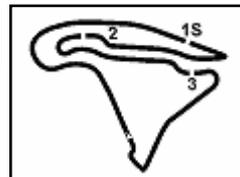
1	66 N. Tuuli (FIN)	
2	16 J. Cluzel (FRA)	0.407
3	47 A. Bassani (ITA)	1.323
4	86 A. Badovini (ITA)	1.484
5	21 R. Krummenacher (SU)	3.190
6	64 F. Caricasulo (ITA)	5.587
7	71 C. Bergman (SWE)	12.928
8	11 C. Gamarino (ITA)	13.321
9	111 K. Smith (GBR)	16.751
10	87 L. Zanetti (ITA)	20.530
11	55 I. Mykhalchuk (UKR)	20.730
12	77 K. Ryde (GBR)	20.942
13	63 Z. Khairuddin (MAS)	21.236
14	69 O. Jezek (CZE)	26.652
15	38 H. Soomer (EST)	26.864
16	23 C. Tangre (FRA)	28.158
17	78 H. Okubo (JPN)	28.329
18	80 X. Pinsach (ESP)	28.618
19	81 L. Stapleford (GBR)	29.437
20	10 N. Calero (ESP)	29.584
21	44 R. Rolfo (ITA)	32.046
22	26 G. Antiga (FRA)	33.505
23	83 L. Epis (AUS)	34.065
24	183 P. Polesso (FRA)	39.257
25	35 S. Hill (GBR)	41.667
26	42 S. Frossard (SUI)	41.787
27	58 C. Stoll (FRA)	42.068
28	12 C. Gobbi (ITA)	43.052
29	6 D. Stirpe (ITA)	47.451
30	50 B. Ort (CAN)	54.308
31	20 D. Loureiro (RSA)	54.565
32	123 F. Peron (FRA)	1'00.014

Lap 13

1	66 N. Tuuli (FIN)	
2	16 J. Cluzel (FRA)	0.497
3	47 A. Bassani (ITA)	1.221
4	86 A. Badovini (ITA)	1.403
5	21 R. Krummenacher (SU)	3.460
6	64 F. Caricasulo (ITA)	6.082
7	71 C. Bergman (SWE)	13.677
8	11 C. Gamarino (ITA)	14.948
9	111 K. Smith (GBR)	17.342
10	55 I. Mykhalchuk (UKR)	21.853
11	87 L. Zanetti (ITA)	22.590
12	77 K. Ryde (GBR)	22.851
13	63 Z. Khairuddin (MAS)	23.259
14	69 O. Jezek (CZE)	28.500
15	38 H. Soomer (EST)	28.904
16	78 H. Okubo (JPN)	29.833
17	80 X. Pinsach (ESP)	30.187
18	23 C. Tangre (FRA)	30.519

These data/results cannot be reproduced, stored and/or transmitted in whole or in part by any manner of electronic, mechanical, photocopying, recording, broadcasting or otherwise now known or herein after developed without the previous express consent by the copyright owner, except for reproduction in daily press and regular printed publications on sale to the public within 60 days of the event related to those data/results and always provided that copyright symbol appears together as follows below.

© DORNA WSBK ORGANIZATION Srl 2016



French Round, 30 September 1-2 October 2016

World Supersport - Lap Chart Race

1	66 N.Tuuli (FIN)	
2	16 J.Cluzel (FRA)	0.316
3	86 A.Badovini (ITA)	0.442
4	47 A.Bassani (ITA)	1.201
5	21 R.Krummenacher (SU)	3.642
6	64 F.Caricasulo (ITA)	13.799
7	111 K.Smith (GBR)	20.220
8	11 C.Gamarino (ITA)	23.826
9	55 I.Mykhalchuk (UKR)	27.269
10	87 L.Zanetti (ITA)	29.215
11	63 Z.Khairuddin (MAS)	30.426
12	77 K.Ryde (GBR)	33.029
13	38 H.Soomer (EST)	36.278
14	69 O.Jezek (CZE)	37.357
15	80 X.Pinsach (ESP)	37.597
16	81 L.Stapleford (GBR)	40.338
17	23 C.Tangre (FRA)	42.118
18	44 R.Rolfo (ITA)	42.268
19	10 N.Calero (ESP)	42.633
20	26 G.Antiga (FRA)	50.678
21	83 L.Epis (AUS)	53.775
22	42 S.Frossard (SUI)	55.738
23	183 P.Polesso (FRA)	58.650
24	58 C.Stoll (FRA)	58.794
25	35 S.Hill (GBR)	1'03.352
26	12 C.Gobbi (ITA)	1'05.988
27	6 D.Stirpe (ITA)	1'10.012
28	78 H.Okubo (JPN)	1'16.784
29	20 D.Loureiro (RSA)	1'17.181
30	50 B.Ort (CAN)	1'17.584
31	123 F.Peron (FRA)	1'24.630

Lap 19

1	16 J.Cluzel (FRA)	
2	66 N.Tuuli (FIN)	0.248
3	86 A.Badovini (ITA)	0.525
4	47 A.Bassani (ITA)	2.232
5	21 R.Krummenacher (SU)	4.643
6	64 F.Caricasulo (ITA)	16.261
7	111 K.Smith (GBR)	21.470
8	55 I.Mykhalchuk (UKR)	28.259
9	87 L.Zanetti (ITA)	30.763
10	63 Z.Khairuddin (MAS)	32.302
11	77 K.Ryde (GBR)	35.340
12	38 H.Soomer (EST)	37.524
13	69 O.Jezek (CZE)	38.923
14	80 X.Pinsach (ESP)	39.177
15	81 L.Stapleford (GBR)	43.171
16	44 R.Rolfo (ITA)	44.020
17	10 N.Calero (ESP)	44.899
18	23 C.Tangre (FRA)	45.069
19	26 G.Antiga (FRA)	54.271
20	83 L.Epis (AUS)	57.437
21	42 S.Frossard (SUI)	57.583
22	58 C.Stoll (FRA)	1'01.697
23	183 P.Polesso (FRA)	1'02.399
24	35 S.Hill (GBR)	1'06.788
25	12 C.Gobbi (ITA)	1'11.386
26	6 D.Stirpe (ITA)	1'14.651
27	78 H.Okubo (JPN)	1'20.906
28	50 B.Ort (CAN)	1'20.968
29	20 D.Loureiro (RSA)	1'21.373
30	123 F.Peron (FRA)	1'29.867

These data/results cannot be reproduced, stored and/or transmitted in whole or in part by any manner of electronic, mechanical, photocopying, recording, broadcasting or otherwise now known or herein after developed without the previous express consent by the copyright owner, except for reproduction in daily press and regular printed publications on sale to the public within 60 days of the event related to those data/results and always provided that copyright symbol appears together as follows below.

© DORNA WSBK ORGANIZATION Srl 2016

French Round, 30 September 1-2 October 2016

World Supersport - Best Sector & Speed Race

Magny-Cours 4.411 m

Results

Pos	Rider	Team	Laps
1	16 J. CLUZEL	MV Aqusta F3 675	19
2	66 N. TUULI	Yamaha YZF R6	0.248
3	86 A. BADOVINI	Honda CBR600RR	0.525
4	47 A. BASSANI	Kawasaki ZX-6R	2.232
5	21 R. KRUMMENACHER	Kawasaki ZX-6R	4.643
6	64 F. CARICASULO	Honda CBR600RR	16.261
7	111 K. SMITH	Honda CBR600RR	21.470
8	55 I. MYKHALCHYK	Kawasaki ZX-6R	28.259
9	87 L. ZANETTI	MV Aqusta F3 675	30.763
10	63 Z. KHAIRUDDIN	Kawasaki ZX-6R	32.302
11	77 K. RYDE	Kawasaki ZX-6R	35.340
12	38 H. SOOMER	Yamaha YZF R6	37.524
13	69 O. JEZEK	Kawasaki ZX-6R	38.923
14	80 X. PINSACH	Honda CBR600RR	39.177
15	81 L. STAPLEFORD	Triumph Daytona 675	43.171
16	44 R. ROLFO	MV Aqusta F3 675	44.020
17	10 N. CALERO	Kawasaki ZX-6R	44.899
18	23 C. TANGRE	Suzuki GSX-R600	45.069
19	26 G. ANTIGA	Kawasaki ZX-6R	54.271
20	83 L. EPIS	Kawasaki ZX-6R	57.437
21	42 S. FROSSARD	Yamaha YZF R6	57.583
22	58 C. STOLL	Triumph Daytona 675	1'01.697
23	183 P. POLESSO	Yamaha YZF R6	1'02.399
24	35 S. HILL	Honda CBR600RR	1'06.788
25	12 C. GOBBI	Yamaha YZF R6	1'11.386
26	6 D. STIRPE	Kawasaki ZX-6R	1'14.651
27	78 H. OKUBO	Honda CBR600RR	1'20.906
28	50 B. ORTT	Honda CBR600RR	1'20.968
29	20 D. LOUREIRO	Honda CBR600RR	1'21.373
30	123 F. PERON	Yamaha YZF R6	1'29.867
RET	11 C. GAMARINO	Kawasaki ZX-6R	1 Lap
RET	71 C. BERGMAN	Honda CBR600RR	2 Laps
RET	1 K. SOFUOGLU	Kawasaki ZX-6R	8 Laps
RET	61 A. ZACCONE	Kawasaki ZX-6R	10 Laps
RET	4 G. REA	MV Aqusta F3 675	11 Laps
RET	65 M. CANDUCCI	MV Aqusta F3 675	18 Laps
RET	2 P. JACOBSEN	Honda CBR600RR	

Best Sector & Speed

Pos	Rider	Team	Time
1	77 K. RYDE	Kawasaki ZX-6R	262.1
2	4 G. REA	MV Aqusta F3 675	261.5
3	66 N. TUULI	Yamaha YZF R6	260.9
4	21 R. KRUMMENACHER	Kawasaki ZX-6R	260.2
5	16 J. CLUZEL	MV Aqusta F3 675	260.2
6	63 Z. KHAIRUDDIN	Kawasaki ZX-6R	259.6
7	47 A. BASSANI	Kawasaki ZX-6R	259.6
8	87 L. ZANETTI	MV Aqusta F3 675	259.0
9	55 I. MYKHALCHYK	Kawasaki ZX-6R	258.4
10	38 H. SOOMER	Yamaha YZF R6	258.4
11	86 A. BADOVINI	Honda CBR600RR	257.8
12	44 R. ROLFO	MV Aqusta F3 675	257.8
13	80 X. PINSACH	Honda CBR600RR	257.8
14	65 M. CANDUCCI	MV Aqusta F3 675	257.8
15	1 K. SOFUOGLU	Kawasaki ZX-6R	255.9
16	64 F. CARICASULO	Honda CBR600RR	255.9
17	71 C. BERGMAN	Honda CBR600RR	255.9
18	111 K. SMITH	Honda CBR600RR	255.9
19	11 C. GAMARINO	Kawasaki ZX-6R	255.3
20	10 N. CALERO	Kawasaki ZX-6R	255.3
21	81 L. STAPLEFORD	Triumph Daytona 675	254.7
22	83 L. EPIS	Kawasaki ZX-6R	254.1
23	78 H. OKUBO	Honda CBR600RR	254.1
24	6 D. STIRPE	Kawasaki ZX-6R	252.9
25	69 O. JEZEK	Kawasaki ZX-6R	252.3
26	23 C. TANGRE	Suzuki GSX-R600	252.3
27	26 G. ANTIGA	Kawasaki ZX-6R	252.3
28	35 S. HILL	Honda CBR600RR	252.3
29	58 C. STOLL	Triumph Daytona 675	252.3
30	61 A. ZACCONE	Kawasaki ZX-6R	251.7
31	183 P. POLESSO	Yamaha YZF R6	251.2
32	42 S. FROSSARD	Yamaha YZF R6	251.2
33	12 C. GOBBI	Yamaha YZF R6	250.6
34	50 B. ORTT	Honda CBR600RR	250.0
35	20 D. LOUREIRO	Honda CBR600RR	250.0
36	123 F. PERON	Yamaha YZF R6	248.8
37	2 P. JACOBSEN	Honda CBR600RR	243.8

Seg. 1

1	66 N. TUULI	30.845
2	47 A. BASSANI	30.941
3	21 R. KRUMMENACHER	30.967
4	64 F. CARICASULO	31.010
5	86 A. BADOVINI	31.016
6	16 J. CLUZEL	31.024
7	4 G. REA	31.076
8	55 I. MYKHALCHYK	31.084
9	63 Z. KHAIRUDDIN	31.134
10	1 K. SOFUOGLU	31.153
11	81 L. STAPLEFORD	31.204
12	77 K. RYDE	31.218
13	111 K. SMITH	31.251
14	71 C. BERGMAN	31.262
15	78 H. OKUBO	31.267
16	11 C. GAMARINO	31.279
17	80 X. PINSACH	31.287
18	38 H. SOOMER	31.306
19	44 R. ROLFO	31.486
20	10 N. CALERO	31.504
21	69 O. JEZEK	31.535
22	87 L. ZANETTI	31.555
23	26 G. ANTIGA	31.567
24	83 L. EPIS	31.612
25	183 P. POLESSO	31.671
26	23 C. TANGRE	31.703
27	42 S. FROSSARD	31.749
28	61 A. ZACCONE	31.825
29	58 C. STOLL	31.873
30	12 C. GOBBI	31.904
31	35 S. HILL	31.972
32	6 D. STIRPE	31.988
33	20 D. LOUREIRO	32.037
34	50 B. ORTT	32.069
35	123 F. PERON	32.487

Seg. 2

1	47 A. BASSANI	22.112
2	21 R. KRUMMENACHER	22.123
3	1 K. SOFUOGLU	22.245
4	66 N. TUULI	22.246
5	86 A. BADOVINI	22.257
6	16 J. CLUZEL	22.352
7	111 K. SMITH	22.388
8	55 I. MYKHALCHYK	22.400
9	4 G. REA	22.436
10	71 C. BERGMAN	22.450
11	64 F. CARICASULO	22.488
12	80 X. PINSACH	22.525
13	77 K. RYDE	22.558
14	81 L. STAPLEFORD	22.558
15	87 L. ZANETTI	22.561
16	11 C. GAMARINO	22.602
17	83 L. EPIS	22.637
18	38 H. SOOMER	22.642
19	78 H. OKUBO	22.651
20	63 Z. KHAIRUDDIN	22.706
21	69 O. JEZEK	22.720
22	26 G. ANTIGA	22.729
23	35 S. HILL	22.776
24	23 C. TANGRE	22.785
25	44 R. ROLFO	22.785
26	10 N. CALERO	22.820
27	58 C. STOLL	22.852
28	61 A. ZACCONE	22.873
29	183 P. POLESSO	22.901
30	42 S. FROSSARD	22.909
31	20 D. LOUREIRO	23.046
32	12 C. GOBBI	23.072
33	50 B. ORTT	23.153
34	6 D. STIRPE	23.183
35	123 F. PERON	23.209
36	65 M. CANDUCCI	43.894

Seg. 3

1	66 N. TUULI	22.733
2	4 G. REA	22.789
3	86 A. BADOVINI	22.792
4	16 J. CLUZEL	22.825
5	64 F. CARICASULO	22.843
6	1 K. SOFUOGLU	22.847
7	55 I. MYKHALCHYK	22.899
8	21 R. KRUMMENACHER	22.967
9	47 A. BASSANI	22.991
10	111 K. SMITH	23.039
11	71 C. BERGMAN	23.079
12	11 C. GAMARINO	23.113
13	38 H. SOOMER	23.125
14	87 L. ZANETTI	23.126
15	23 C. TANGRE	23.143
16	44 R. ROLFO	23.188
17	63 Z. KHAIRUDDIN	23.200
18	78 H. OKUBO	23.202
19	81 L. STAPLEFORD	23.206
20	183 P. POLESSO	23.262
21	26 G. ANTIGA	23.270
22	80 X. PINSACH	23.288
23	77 K. RYDE	23.302
24	12 C. GOBBI	23.307
25	69 O. JEZEK	23.312
26	42 S. FROSSARD	23.319
27	10 N. CALERO	23.392
28	83 L. EPIS	23.415
29	58 C. STOLL	23.427
30	35 S. HILL	23.473
31	6 D. STIRPE	23.543
32	50 B. ORTT	23.725
33	123 F. PERON	23.759
34	20 D. LOUREIRO	23.778
35	61 A. ZACCONE	23.898
36	65 M. CANDUCCI	24.439

Seg. 4

1	47 A. BASSANI	25.691
2	55 I. MYKHALCHYK	25.779
3	86 A. BADOVINI	25.809
4	16 J. CLUZEL	25.815
5	21 R. KRUMMENACHER	25.823
6	64 F. CARICASULO	25.832
7	111 K. SMITH	25.855
8	1 K. SOFUOGLU	25.859
9	4 G. REA	25.872
10	11 C. GAMARINO	25.875
11	66 N. TUULI	25.909
12	71 C. BERGMAN	25.947
13	87 L. ZANETTI	25.950
14	77 K. RYDE	25.960
15	10 N. CALERO	25.962
16	69 O. JEZEK	26.031
17	44 R. ROLFO	26.036
18	81 L. STAPLEFORD	26.037
19	78 H. OKUBO	26.091
20	26 G. ANTIGA	26.115
21	80 X. PINSACH	26.118
22	63 Z. KHAIRUDDIN	26.132
23	38 H. SOOMER	26.152
24	23 C. TANGRE	26.257
25	183 P. POLESSO	26.275
26	83 L. EPIS	26.301
27	58 C. STOLL	26.312
28	42 S. FROSSARD	26.379
29	12 C. GOBBI	26.388
30	61 A. ZACCONE	26.449
31	6 D. STIRPE	26.487
32	35 S. HILL	26.545
33	123 F. PERON	26.635
34	50 B. ORTT	26.669
35	20 D. LOUREIRO	26.682

02/10/2016

These data/results cannot be reproduced, stored and/or transmitted in whole or in part by any manner of electronic, mechanical, photocopying, recording, broadcasting or otherwise now known or herein after developed without the previous express consent by the copyright owner, except for reproduction in daily press and regular printed publications on sale to the public within 60 days of the event related to those data/results and always provided that copyright symbol appears together as follows below.

© DORNA WSBK ORGANIZATION Srl 2016

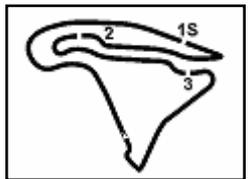
FICR PERUGIA TIMING



Official Tyre Supplier



Official Timekeeper



French Round, 30 September 1-2 October 2016

World Supersport - Chronological Analysis Race

Magny-Cours 4.411 m

Start at 11:21'02.695

1 / 6

16 J. CLUZEL (1'42.328)							
Lap	Seq. 1	Seq. 2	Seq. 3	Seq. 4	Lap Time	km/h	Local Time
1	31.673	23.063	23.205	26.009	1'43.950	252.3	11:22'46.645
2	31.487	22.398	23.135	25.929	1'42.949	252.3	11:24'29.594
3	31.274	22.422	22.950	25.931	1'42.577	257.1	11:26'12.171
4	31.277	22.456	22.979	25.815	1'42.527	257.1	11:27'54.698
5	31.126	22.375	22.939	26.143	1'42.583	254.1	11:29'37.281
6	31.109	22.486	22.909	25.962	1'42.466	257.8	11:31'19.747
7	31.097	22.566	22.895	26.183	1'42.741	257.8	11:33'02.488
8	31.233	22.411	22.825	26.068	1'42.537	256.5	11:34'45.025
9	31.074	22.656	23.117	26.029	1'42.876	257.8	11:36'27.901
10	31.078	22.352	22.970	25.928	1'42.328	256.5	11:38'10.229
11	31.143	22.399	22.920	25.891	1'42.353	257.8	11:39'52.582
12	31.322	22.389	23.056	26.766	1'43.533	252.9	11:41'36.115
13	31.172	22.500	22.850	26.123	1'42.645	257.8	11:43'18.760
14	31.283	22.448	22.963	26.120	1'42.814	255.9	11:45'01.574
15	31.173	22.450	22.981	26.008	1'42.612	258.4	11:46'44.186
16	31.356	22.478	22.972	25.866	1'42.672	257.1	11:48'26.858
17	31.084	22.447	22.963	26.039	1'42.533	260.2	11:50'09.391
18	31.173	22.416	23.072	25.927	1'42.588	259.0	11:51'51.979
19	31.024	22.511	22.996	25.923	1'42.454	260.2	11:53'34.433

6	30.946	22.449	22.995	25.800	1'42.190	257.8	11:31'20.951
7	30.941	22.523	22.991	25.942	1'42.397	259.6	11:33'03.348
8	30.950	22.623	23.848	25.906	1'43.327	257.8	11:34'46.675
9	31.089	22.225	23.305	25.942	1'42.561	255.3	11:36'29.236
10	31.069	22.324	23.202	25.839	1'42.434	256.5	11:38'11.670
11	31.214	22.212	23.176	25.969	1'42.571	256.5	11:39'54.241
12	31.223	22.303	23.281	25.983	1'42.790	255.9	11:41'37.031
13	31.114	22.249	23.237	25.853	1'42.453	255.3	11:43'19.484
14	31.536	22.241	23.153	25.846	1'42.776	254.7	11:45'02.260
15	31.159	22.338	23.213	25.876	1'42.586	255.9	11:46'44.846
16	31.322	22.112	23.042	25.954	1'42.300	255.3	11:48'27.276
17	31.091	22.432	23.427	25.900	1'42.850	251.7	11:50'10.126
18	31.048	22.524	23.170	25.996	1'42.738	257.1	11:51'52.864
19	31.504	22.591	23.512	26.194	1'43.801	252.3	11:53'36.665

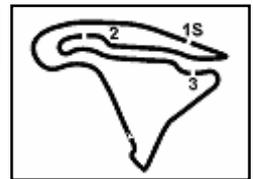
66 N. TUULI (1'42.095)							
Lap	Seq. 1	Seq. 2	Seq. 3	Seq. 4	Lap Time	km/h	Local Time
1	31.788	23.387	23.204	26.270	1'44.649	251.2	11:22'47.344
2	31.614	23.181	23.127	25.925	1'43.847	252.3	11:24'31.191
3	31.145	22.521	22.939	25.997	1'42.602	260.9	11:26'13.793
4	31.041	22.459	22.936	26.107	1'42.543	260.9	11:27'56.336
5	30.949	22.413	22.911	25.909	1'42.182	257.1	11:29'38.518
6	30.956	22.246	22.876	26.017	1'42.095	260.2	11:31'20.613
7	30.981	22.391	22.956	26.122	1'42.450	260.2	11:33'03.063
8	30.893	22.566	22.733	26.025	1'42.217	253.5	11:34'45.280
9	30.907	22.600	23.138	26.129	1'42.834	255.3	11:36'28.114
10	30.845	22.523	22.944	25.993	1'42.305	257.8	11:38'10.419
11	30.927	22.979	22.820	26.114	1'42.840	259.0	11:39'53.259
12	31.090	22.462	22.844	26.053	1'42.449	259.6	11:41'35.708
13	31.187	22.423	23.008	25.937	1'42.555	255.9	11:43'18.263
14	31.263	22.634	22.997	25.972	1'42.866	254.7	11:45'01.129
15	31.260	22.462	22.934	25.953	1'42.609	255.3	11:46'43.738
16	31.252	22.607	22.909	25.964	1'42.732	255.3	11:48'26.470
17	31.115	22.512	22.906	26.128	1'42.661	256.5	11:50'09.131
18	31.212	22.352	22.926	26.042	1'42.532	255.3	11:51'51.663
19	31.197	22.828	22.942	26.051	1'43.018	254.1	11:53'34.681

21 R. KRUMMENACHER (1'42.108)							
Lap	Seq. 1	Seq. 2	Seq. 3	Seq. 4	Lap Time	km/h	Local Time
1	32.417	23.537	23.515	26.366	1'45.835	246.0	11:22'48.530
2	31.364	22.716	23.178	26.088	1'43.346	258.4	11:24'31.876
3	30.967	22.942	23.088	25.834	1'42.831	259.6	11:26'14.707
4	31.133	22.465	23.014	26.381	1'42.993	258.4	11:27'57.700
5	31.165	22.631	23.021	25.851	1'42.668	254.1	11:29'40.368
6	31.140	22.427	23.037	25.970	1'42.574	260.2	11:31'22.942
7	31.339	22.595	23.011	25.856	1'42.801	259.0	11:33'05.743
8	31.065	22.840	23.483	26.153	1'43.541	255.3	11:34'49.284
9	31.179	22.296	23.015	25.891	1'42.381	257.1	11:36'31.665
10	31.207	22.525	23.087	25.853	1'42.672	255.9	11:38'14.337
11	31.184	22.123	22.967	25.834	1'42.108	257.1	11:39'56.445
12	31.134	22.369	23.075	25.875	1'42.453	257.1	11:41'38.898
13	31.103	22.556	23.277	25.889	1'42.825	258.4	11:43'21.723
14	31.097	22.486	23.135	25.823	1'42.541	257.8	11:45'04.264
15	31.133	22.387	23.032	25.875	1'42.427	257.1	11:46'46.691
16	31.136	22.461	23.216	25.873	1'42.686	257.8	11:48'29.377
17	31.187	22.531	23.179	25.952	1'42.849	258.4	11:50'12.226
18	31.221	22.497	23.271	26.090	1'43.079	257.1	11:51'55.305
19	31.495	22.638	23.336	26.302	1'43.771	252.3	11:53'39.076

86 A. BADOVINI (1'42.299)							
Lap	Seq. 1	Seq. 2	Seq. 3	Seq. 4	Lap Time	km/h	Local Time
1	31.649	23.177	23.226	26.202	1'44.254	238.9	11:22'46.949
2	31.268	22.509	23.073	25.971	1'42.821	251.7	11:24'29.770
3	31.161	22.489	22.963	26.040	1'42.653	252.9	11:26'12.423
4	31.200	22.370	23.002	25.821	1'42.393	257.1	11:27'54.816
5	31.016	22.773	22.846	26.014	1'42.649	254.7	11:29'37.465
6	31.136	22.415	22.901	25.936	1'42.388	257.8	11:31'19.853
7	31.213	22.553	22.851	26.168	1'42.785	257.8	11:33'02.638
8	31.252	23.331	23.890	25.992	1'44.465	254.7	11:34'47.103
9	31.299	22.339	22.792	25.869	1'42.299	256.5	11:36'29.402
10	31.141	22.443	22.995	25.876	1'42.455	255.9	11:38'11.857
11	31.359	22.513	22.827	25.866	1'42.555	254.7	11:39'54.412
12	31.136	22.559	23.085	26.000	1'42.780	255.9	11:41'37.192
13	31.202	22.477	22.885	25.910	1'42.474	257.1	11:43'19.666
14	31.426	22.391	23.069	26.017	1'42.903	252.3	11:45'02.569
15	31.152	22.450	22.924	25.884	1'42.410	254.7	11:46'44.979
16	31.423	22.257	22.860	25.908	1'42.448	255.3	11:48'27.427
17	31.071	22.470	23.021	25.809	1'42.371	254.7	11:50'09.798
18	31.036	22.454	22.931	25.886	1'42.307	255.3	11:51'52.105
19	31.026	22.754	22.947	26.126	1'42.853	255.9	11:53'34.958

64 F. CARICASULO (1'42.551)							
Lap	Seq. 1	Seq. 2	Seq. 3	Seq. 4	Lap Time	km/h	Local Time
1	32.642	23.422	23.536	26.678	1'46.278	243.2	11:22'48.973
2	31.471	22.540	23.011	25.990	1'43.012	254.1	11:24'31.985
3	31.179	22.691	23.131	25.992	1'42.993	255.9	11:26'14.978
4	31.091	22.488	22.843	26.129	1'42.551	254.1	11:27'57.529
5	31.140	22.558	22.944	25.923	1'42.565	250.0	11:29'40.094
6	31.010	22.660	22.913	26.073	1'42.656	254.7	11:31'22.750
7	31.267	22.730	22.855	25.832	1'42.684	250.6	11:33'05.434
8	31.013	23.072	23.444	26.129	1'43.658	255.9	11:34'49.092
9	31.423	22.702	23.081	25.939	1'43.145	247.7	11:36'32.237
10	31.139	22.654	22.917	26.163	1'42.935	254.7	11:38'15.172
11	31.119	22.627	22.978	26.028	1'42.752	255.3	11:39'57.924
12	31.205	22.812	23.391	25.963	1'43.371	254.1	11:41'41.295
13	31.255	22.736	23.100	25.959	1'43.050	252.9	11:43'24.345
14	31.339	23.064	23.299	26.249	1'43.951	251.7	11:45'08.296
15	31.544	22.901	23.307	26.285	1'44.037	252.3	11:46'52.333
16	31.556	22.970	23.384	26.309	1'44.219	251.7	11:48'36.552
17	31.672	23.014	23.565	26.282	1'44.533	250.0	11:50'21.085
18	31.526	23.002	23.507	26.342	1'44.377	252.3	11:52'05.462
19	31.839	23.256	23.460	26.677	1'45.232	250.6	11:53'50.694

47 A. BASSANI (1'42.190)							
Lap	Seq. 1	Seq. 2	Seq. 3	Seq. 4	Lap Time	km/h	Local Time
1	31.963	23.372	23.521	26.028	1'44.884	246.0	11:22'47.579
2	31.406	22.844	23.293	25.691	1'43.234	255.9	11:24'30.813
3	31.294	22.322	23.169	25.726	1'42.511	257.1	11:26'13.324
4	31.286	22.335	23.149	25.852	1'42.622	255.9	11:27'55



French Round, 30 September 1-2 October 2016

World Supersport - Chronological Analysis Race

Magny-Cours 4.411 m

2 / 6

Start at 11:21'02.695

14	31.483	22.587	23.165	25.888	1'43.123	248.8	11:45'18.728
15	31.456	22.505	23.168	25.855	1'42.984	250.6	11:47'01.712
16	31.251	22.526	23.505	26.236	1'43.518	251.7	11:48'45.230
17	31.443	22.553	23.039	26.100	1'43.135	249.4	11:50'28.365
18	31.360	22.809	23.117	26.232	1'43.518	247.7	11:52'11.883
19	31.410	22.874	23.245	26.491	1'44.020	247.1	11:53'55.903

77 K. RYDE (1'43.312)

Lap	Seq. 1	Seq. 2	Seq. 3	Seq. 4	Lap Time	km/h	Local Time
1	33.945	25.092	24.013	26.718	1'49.768	248.3	11:22'52.463
2	31.510	23.278	23.692	26.295	1'44.775	258.4	11:24'37.238
3	31.698	22.885	23.302	26.110	1'43.995	259.6	11:26'21.233
4	31.695	22.558	23.541	26.155	1'43.949	257.1	11:28'05.182
5	31.393	22.851	23.303	26.271	1'43.818	259.0	11:29'49.000
6	31.382	22.740	23.312	26.116	1'43.550	262.1	11:31'32.550
7	31.218	22.754	23.365	25.975	1'43.312	260.9	11:33'15.862
8	31.322	22.830	23.565	25.976	1'43.693	257.1	11:34'59.555
9	31.501	22.696	23.565	25.960	1'43.722	254.7	11:36'43.277
10	31.681	22.715	23.493	26.059	1'43.948	255.3	11:38'27.225
11	31.528	23.630	23.540	26.329	1'45.027	254.7	11:40'12.252
12	31.589	22.730	23.525	26.554	1'44.398	259.6	11:41'56.650
13	31.366	22.819	23.934	26.345	1'44.464	257.8	11:43'41.114
14	31.449	22.622	23.765	26.168	1'44.004	258.4	11:45'25.118
15	31.615	23.214	23.836	26.501	1'45.166	259.6	11:47'10.284
16	31.704	22.786	23.611	26.461	1'44.562	255.9	11:48'54.846
17	31.776	22.739	23.924	26.521	1'44.960	257.1	11:50'39.806
18	31.829	22.663	23.869	26.525	1'44.886	255.9	11:52'24.692
19	31.961	22.752	23.961	26.407	1'45.081	254.1	11:54'09.773

38 H. SOOMER (1'43.762)

Lap	Seq. 1	Seq. 2	Seq. 3	Seq. 4	Lap Time	km/h	Local Time
1	35.239	24.322	23.936	27.813	1'51.320	243.2	11:22'54.015
2	31.981	22.891	23.593	26.728	1'45.193	254.7	11:24'39.208
3	31.806	22.704	23.209	26.923	1'44.642	254.7	11:26'23.850
4	31.513	23.138	23.318	26.478	1'44.447	258.4	11:28'08.297
5	31.741	23.097	23.464	26.787	1'45.089	255.3	11:29'53.386
6	31.636	22.656	23.628	26.307	1'44.227	252.9	11:31'37.613
7	31.532	22.886	23.125	26.245	1'43.788	254.1	11:33'21.401
8	31.306	22.642	23.492	26.886	1'44.326	257.1	11:35'05.727
9	31.472	22.843	23.929	26.347	1'44.021	254.1	11:36'49.748
10	31.466	22.876	23.286	26.300	1'43.928	256.5	11:38'33.676
11	31.613	23.278	23.205	26.504	1'44.600	235.3	11:40'18.276
12	31.652	22.761	23.320	26.563	1'44.296	256.5	11:42'02.572
13	31.496	23.065	23.461	26.573	1'44.595	254.1	11:43'47.167
14	31.410	22.871	23.568	26.486	1'44.335	255.9	11:45'31.502
15	31.375	22.910	23.428	26.242	1'43.955	254.7	11:47'15.457
16	31.622	22.772	23.216	26.152	1'43.762	252.3	11:48'59.219
17	31.732	22.726	23.515	26.439	1'44.412	252.3	11:50'43.631
18	31.733	22.749	23.340	26.488	1'44.310	251.7	11:52'27.941
19	31.576	22.801	23.437	26.202	1'44.016	251.2	11:54'11.957

69 O. JEZEK (1'43.855)

Lap	Seq. 1	Seq. 2	Seq. 3	Seq. 4	Lap Time	km/h	Local Time
1	33.549	25.910	23.933	27.110	1'50.502	244.3	11:22'53.197
2	31.733	23.222	23.376	26.474	1'44.805	251.7	11:24'38.002
3	31.789	23.244	23.504	26.443	1'44.980	251.7	11:26'22.982
4	31.535	22.985	23.388	26.310	1'44.218	252.3	11:28'07.200
5	31.560	22.894	23.370	26.031	1'43.855	250.0	11:29'51.055
6	31.630	22.959	23.557	26.217	1'44.363	251.2	11:31'35.418
7	31.714	23.227	23.340	26.355	1'44.636	248.8	11:33'20.054
8	31.621	23.214	23.753	26.206	1'44.794	249.4	11:35'04.848
9	31.836	22.900	23.401	26.346	1'44.483	248.3	11:36'49.331
10	31.716	22.745	23.401	26.255	1'44.117	248.3	11:38'33.448
11	31.757	23.020	23.312	26.251	1'44.340	247.7	11:40'17.788
12	31.928	22.720	23.476	26.448	1'44.572	249.4	11:42'02.360
13	31.737	22.911	23.479	26.276	1'44.403	247.1	11:43'46.763
14	31.695	22.871	23.498	26.358	1'44.422	248.8	11:45'31.185
15	31.712	23.271	23.445	26.251	1'44.679	249.4	11:47'15.864
16	31.635	22.945	23.453	26.292	1'44.325	252.3	11:49'00.189
17	31.772	22.992	23.493	26.412	1'44.669	250.0	11:50'44.858
18	31.571	22.847	23.352	26.392	1'44.162	250.6	11:52'29.200
19	31.634	22.919	23.490	26.293	1'44.336	249.4	11:54'13.356

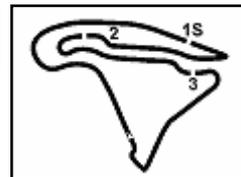
80 X. PINSACH (1'43.806)

Lap	Seq. 1	Seq. 2	Seq. 3	Seq. 4	Lap Time	km/h	Local Time
1	33.186	28.548	24.599	27.446	1'53.779	252.3	11:22'56.474
2	32.125	23.436	23.288	26.480	1'45.329	252.3	11:24'41.803
3	31.595	23.273	23.683	26.581	1'45.132	241.1	11:26'26.935
4	31.675	22.645	23.543	26.540	1'44.403	254.7	11:28'11.338
5	31.495	22.947	23.510	26.118	1'44.070	250.6	11:29'55.408

P = Pits In/Out - C = Lap-Time Cancelled

These data/results cannot be reproduced, stored and/or transmitted in whole or in part by any manner of electronic, mechanical, photocopying, recording, broadcasting or otherwise now known or herein after developed without the previous express consent by the copyright owner, except for reproduction in daily press and regular printed publications on sale to the public within 60 days of the event related to those data/results and always provided that copyright symbol appears together as follows below.

© DORNA WSBK ORGANIZATION Srl 2016



French Round, 30 September 1-2 October 2016

World Supersport - Chronological Analysis Race

Magny-Cours 4.411 m

Start at 11:21'02.695

6	31.750	22.618	23.587	26.247	1'44.202	255.9	11:31'39.610
7	31.417	22.770	23.323	26.474	1'43.984	257.1	11:33'23.594
8	31.423	23.103	23.535	26.327	1'44.388	254.1	11:35'07.982
9	31.641	23.014	23.668	26.385	1'44.708	240.5	11:36'52.690
10	31.498	22.525	23.463	26.320	1'43.806	256.5	11:38'36.496
11	31.518	22.858	23.339	26.285	1'44.000	238.9	11:40'20.496
12	31.440	22.745	23.401	26.244	1'43.830	257.8	11:42'04.326
13	31.455	22.813	23.428	26.428	1'44.124	254.1	11:43'48.450
14	31.465	22.790	23.399	26.292	1'43.946	253.5	11:45'32.396
15	31.408	23.027	23.582	26.330	1'44.347	255.3	11:47'16.743
16	31.370	22.749	23.479	26.402	1'44.000	255.3	11:49'00.743
17	31.287	23.227	23.528	26.308	1'44.350	254.1	11:50'45.093
18	31.366	22.962	23.393	26.446	1'44.167	254.1	11:52'29.260
19	31.350	23.090	23.466	26.444	1'44.350	254.7	11:54'13.610

14	31.572	22.820	23.461	26.364	1'44.217	253.5	11:45'33.602
15	31.511	23.165	23.409	26.424	1'44.509	252.3	11:47'18.111
16	31.610	23.113	23.569	26.541	1'44.833	252.9	11:49'02.944
17	32.002	23.442	23.834	26.410	1'45.688	251.7	11:50'48.632
18	31.915	23.295	23.904	26.550	1'45.664	246.6	11:52'34.296
19	31.572	23.267	23.579	26.618	1'45.036	247.7	11:54'19.332

3 / 6

23 C. TANGRE (1'44.091)

Lap	Seg. 1	Seg. 2	Seg. 3	Seg. 4	Lap Time	km/h	Local Time
1	33.198	24.106	23.873	26.709	1'47.886	247.1	11:22'50.581
2	32.439	23.129	23.653	27.053	1'46.274	244.3	11:24'36.855
3	31.996	23.140	23.415	26.716	1'45.267	248.8	11:26'22.122
4	32.025	22.897	23.388	26.417	1'44.727	247.1	11:28'06.849
5	32.004	23.053	23.362	26.382	1'44.801	244.3	11:29'51.650
6	31.953	22.856	23.242	26.321	1'44.372	247.1	11:31'36.022
7	31.866	22.862	23.204	26.326	1'44.258	247.1	11:33'20.280
8	31.793	22.894	23.776	27.337	1'45.800	248.8	11:35'06.080
9	31.911	22.795	23.143	26.257	1'44.106	245.5	11:36'50.186
10	31.845	22.785	23.200	26.261	1'44.091	247.1	11:38'34.277
11	31.895	22.978	23.395	26.401	1'44.677	247.7	11:40'18.954
12	32.013	22.893	23.389	26.617	1'44.912	246.6	11:42'03.866
13	31.986	22.951	23.420	26.559	1'44.916	250.0	11:43'48.782
14	31.703	23.006	23.287	26.656	1'44.652	252.3	11:45'33.434
15	31.703	22.905	23.381	26.406	1'44.395	248.3	11:47'17.829
16	31.917	22.867	23.508	26.640	1'44.932	247.7	11:49'02.761
17	32.300	23.165	23.463	26.684	1'45.612	247.7	11:50'48.373
18	32.209	23.106	23.503	26.590	1'45.408	243.8	11:52'33.781
19	32.026	23.156	23.576	26.963	1'45.721	250.0	11:54'19.502

26 G. ANTIGA (1'44.299)

Lap	Seg. 1	Seg. 2	Seg. 3	Seg. 4	Lap Time	km/h	Local Time
1	33.513	27.601	24.300	27.335	1'52.749	242.7	11:22'55.444
2	32.993	23.028	23.593	26.419	1'46.033	252.3	11:24'41.477
3	31.915	23.114	23.696	26.386	1'45.111	250.6	11:26'26.588
4	32.182	22.962	23.270	26.521	1'44.935	251.7	11:28'11.523
5	31.875	23.163	23.657	26.779	1'45.474	249.4	11:29'56.997
6	31.954	23.171	23.323	26.127	1'44.575	247.1	11:31'41.572
7	31.928	22.822	23.418	26.228	1'44.396	250.6	11:33'25.968
8	31.800	22.729	23.504	26.266	1'44.299	250.0	11:35'10.267
9	31.829	22.982	23.510	26.176	1'44.497	239.5	11:36'54.764
10	31.677	23.055	23.664	26.117	1'44.513	250.6	11:38'39.277
11	31.567	23.246	23.859	26.423	1'45.095	251.2	11:40'24.372
12	31.970	23.038	23.561	26.272	1'44.841	242.2	11:42'09.213
13	31.701	22.878	23.548	26.218	1'44.345	249.4	11:43'53.558
14	31.891	22.996	23.889	26.115	1'44.891	248.8	11:45'38.449
15	31.966	23.059	23.762	26.271	1'45.058	248.8	11:47'23.507
16	32.012	23.248	23.949	26.526	1'45.735	247.7	11:49'09.242
17	32.267	23.463	24.120	26.864	1'46.714	246.6	11:50'55.956
18	32.253	23.403	24.032	26.697	1'46.385	242.2	11:52'42.341
19	32.202	23.484	24.139	26.538	1'46.363	245.5	11:54'28.704

83 L. EPIS (1'44.267)

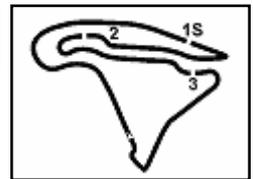
Lap	Seg. 1	Seg. 2	Seg. 3	Seg. 4	Lap Time	km/h	Local Time
1	33.035	24.576	23.921	26.829	1'48.361	250.0	11:22'51.056
2	32.460	23.552	23.683	26.832	1'46.272	252.9	11:24'37.583
3	32.138	23.096	23.583	26.938	1'45.755	254.1	11:26'23.338
4	32.026	22.831	23.436	26.362	1'44.655	252.3	11:28'07.993
5	32.078	22.933	23.471	26.614	1'45.096	249.4	11:29'53.089
6	31.867	23.017	23.660	26.386	1'44.930	251.7	11:31'38.019
7	32.031	23.078	23.691	26.301	1'45.101	250.6	11:33'23.120
8	31.662	22.637	23.544	26.618	1'44.461	250.6	11:35'07.581
9	31.928	22.905	23.698	26.436	1'44.967	250.0	11:36'52.548
10	31.862	23.321	24.432	26.487	1'46.102	250.0	11:38'38.650
11	31.665	23.621	23.474	26.825	1'45.566	253.5	11:40'24.216
12	32.065	22.880	23.679	26.933	1'45.557	250.6	11:42'09.773
13	31.737	22.707	23.415	26.408	1'44.267	251.7	11:43'54.040
14	31.612	23.072	23.779	26.582	1'45.045	252.3	11:45'39.085
15	32.103	23.424	23.866	26.917	1'46.310	250.6	11:47'25.395
16	32.171	23.436	24.250	26.802	1'46.659	244.9	11:49'12.054
17	32.187	23.264	24.353	27.010	1'46.814	246.0	11:50'58.868
18	32.408	23.189	24.124	26.849	1'46.570	244.3	11:52'45.438
19	32.275	23.362	24.084	26.711	1'46.432	243.2	11:54'31.870

81 L. STAPLEFORD (1'43.434)

Lap	Seg. 1	Seg. 2	Seg. 3	Seg. 4	Lap Time	km/h	Local Time
1	34.597	26.898	24.491	27.432	1'53.418	226.9	11:22'56.113
2	32.424	23.678	24.343	26.950	1'47.395	243.2	11:24'43.508
3	32.538	23.793	24.046	26.712	1'47.089	235.8	11:26'30.597
4	32.067	22.833	23.311	26.081	1'44.292	251.7	11:28'14.889
5	31.273	23.108	23.529	26.059	1'43.969	241.6	11:29'58.858
6	31.480	22.934	23.206	26.037	1'43.657	239.5	11:31'42.515
7	31.272	23.595	23.228	26.323	1'44.418	254.7	11:33'26.933
8	31.256	22.558	23.411	26.361	1'43.586	252.9	11:35'10.519
9	31.460	22.680	23.397	26.145	1'43.682	251.2	11:36'54.201
10	31.212	22.850	23.542	26.211	1'43.815	245.5	11:38'38.016
11	31.289	22.737	23.343	26.065	1'43.434	250.6	11:40'21.450
12	31.266	22.831	23.283	26.315	1'43.695	252.3	11:42'05.145
13	31.266	23.041	23.468	26.199	1'43.974	253.5	11:43'49.119
14	31.204	22.818	23.364	26.297	1'43.683	250.0	11:45'32.802
15	31.276	23.007	23.803	26.369	1'44.455	240.0	11:47'17.257
16	31.348	22.820	23.627	26.411	1'44.206	250.6	11:49'01.463
17	31.403	22.918	23.688	26.356	1'44.365	253.5	11:50'45.828
18	32.137	23.545	23.999	26.492	1'46.173	246.0	11:52'32.001
19	31.781	23.081	24.143	26.598	1'45.603	249.4	11:54'17.604

44 R. ROLFO (1'43.846)

Lap	Seg. 1	Seg. 2	Seg. 3	Seg. 4	Lap Time	km/h	Local Time
1	41.850	23.591	23.656	26.425	1'55.522	249.4	11:22'58.217
2	31.844	23.056	23.807	26.679	1'45.386	243.2	11:24'43.603
3	32.284	22.818	23.295	26.447	1'44.844	255.9	11:26'28.447
4	31.580	23.114	23.206	26.236	1'44.136	251.7	11:28'12.583
5	31.732	23.019	23.316	26.483	1'44.550	251.2	11:29'57.133
6	31.727	22.842	23.241	26.036	1'43.846	254.1	11:31'40.979
7	31.486	22.906	23.188	26.273	1'43.853	254.7	11:33'24.832
8	31.529	23.175	23.415	26.280	1'44.399	257.8	11:35'09.231
9	31.506	23.102	23.321	26.150	1'44.079	250.0	11:36'53.310
10	31.671	23.016	23.732	26.556	1'44.975	237.9	11:38'38.285
11	31.678	23.040	23.415	26.219	1'44.352	250.6	11:40'22.637
12	32.008	23.266	23.609	26.234	1'45.117	255.3	11:42'07.754
13	31.641	23.277	23.479	26.170	1'44.567	253.5	11:43'52.321
14	31.591	22.961	23.589	26.219	1'44.360	255.3	11:45'36.681
15	31.635	22.961	23.266	26.185	1'44.047	252.9	11:47'20.728
16	31.764	22.785	23.470	26.220	1'44.239	252.9	11:49'04.967
17	31.690	22.811	23.476	26.369	1'44.346	252.3	11:50'49.313
18	31.599	23					



Magny-Cours 4.411 m

French Round, 30 September 1-2 October 2016

World Supersport - Chronological Analysis Race

Start at 11:21'02.695

4 / 6

42 S. FROSSARD (1'44.509)

Lap	Seq. 1	Seq. 2	Seq. 3	Seq. 4	Lap Time	km/h	Local Time
1	34.478	26.872	24.505	28.150	1'54.005	222.7	11:22'56.700
2	32.565	23.334	24.549	26.723	1'47.171	245.5	11:24'43.871
3	32.244	23.971	23.987	26.586	1'46.788	232.3	11:26'30.659
4	32.244	23.683	23.761	26.929	1'46.617	237.4	11:28'17.276
5	32.174	23.074	23.608	26.441	1'45.297	248.8	11:30'02.573
6	32.144	23.029	23.591	26.478	1'45.242	248.8	11:31'47.815
7	31.922	22.951	23.488	26.512	1'44.873	250.0	11:33'32.688
8	31.749	22.979	23.639	27.190	1'45.557	251.2	11:35'18.235
9	31.967	22.996	23.319	26.519	1'44.801	248.3	11:37'03.046
10	31.928	23.064	23.434	26.466	1'44.892	248.3	11:38'47.938
11	31.771	22.930	23.372	26.436	1'44.509	250.0	11:40'32.447
12	31.815	23.019	23.629	26.585	1'45.048	249.4	11:42'17.495
13	31.951	22.909	23.361	26.531	1'44.752	248.8	11:44'02.247
14	31.807	23.131	23.532	26.394	1'44.864	248.8	11:45'47.111
15	31.958	22.910	23.352	26.549	1'44.769	248.8	11:47'31.880
16	32.012	22.987	23.443	26.386	1'44.828	248.8	11:49'16.708
17	32.095	23.153	23.456	26.927	1'45.631	247.7	11:51'02.339
18	32.025	23.012	23.546	26.479	1'45.062	246.0	11:52'47.401
19	31.834	22.984	23.418	26.379	1'44.615	247.1	11:54'32.016

58 C. STOLL (1'45.084)

Lap	Seq. 1	Seq. 2	Seq. 3	Seq. 4	Lap Time	km/h	Local Time
1	34.345	25.633	24.166	27.585	1'51.729	243.8	11:22'54.424
2	32.655	23.191	23.629	26.363	1'45.838	245.5	11:24'40.262
3	32.421	23.375	23.744	26.550	1'46.090	243.8	11:26'26.352
4	32.359	23.418	23.624	26.401	1'45.802	244.3	11:28'12.154
5	32.327	23.249	23.619	26.312	1'45.507	246.0	11:29'57.661
6	32.386	23.363	23.458	27.119	1'46.326	247.7	11:31'43.987
7	32.352	23.078	23.427	26.463	1'45.320	245.5	11:33'29.307
8	32.138	22.999	23.664	26.484	1'45.285	248.3	11:35'14.592
9	32.549	22.874	23.484	26.743	1'45.650	243.8	11:37'00.242
10	32.165	22.852	23.531	26.609	1'45.157	244.9	11:38'45.399
11	32.769	23.307	23.721	26.788	1'46.585	242.7	11:40'31.984
12	32.383	23.297	23.522	26.590	1'45.792	243.8	11:42'17.776
13	32.068	23.098	23.545	26.816	1'45.527	249.4	11:44'03.303
14	31.873	23.066	23.559	26.586	1'45.084	252.3	11:45'48.387
15	32.162	23.262	23.662	26.325	1'45.411	250.0	11:47'33.798
16	32.235	23.095	23.696	26.367	1'45.393	241.6	11:49'19.191
17	32.163	22.867	23.581	26.651	1'45.262	244.3	11:51'04.453
18	32.080	23.187	23.896	26.841	1'46.004	246.0	11:52'50.457
19	32.243	23.076	23.685	26.669	1'45.673	246.0	11:54'36.130

183 P. POLESSO (1'44.721)

Lap	Seq. 1	Seq. 2	Seq. 3	Seq. 4	Lap Time	km/h	Local Time
1	33.501	25.188	24.243	27.073	1'50.005	242.2	11:22'52.700
2	32.345	23.407	23.601	26.732	1'46.085	241.6	11:24'38.785
3	32.297	23.631	23.939	27.085	1'46.952	247.7	11:26'25.737
4	32.095	23.164	23.262	26.844	1'45.365	250.0	11:28'11.102
5	32.068	23.281	23.583	27.344	1'46.276	247.1	11:29'57.378
6	32.096	23.052	23.301	26.275	1'44.724	247.1	11:31'42.102
7	31.783	23.140	23.317	26.791	1'45.031	251.2	11:33'27.133
8	31.671	23.195	23.633	26.313	1'44.812	251.2	11:35'11.945
9	31.815	23.068	23.399	26.439	1'44.721	246.0	11:36'56.666
10	32.134	23.249	23.526	26.402	1'45.311	246.0	11:38'41.977
11	32.026	22.901	23.458	28.739	1'47.124	245.5	11:40'29.101
12	32.485	23.225	23.582	26.572	1'45.864	246.0	11:42'14.965
13	32.073	23.241	23.663	26.601	1'45.578	247.1	11:44'00.543
14	32.019	23.276	23.633	26.463	1'45.391	245.5	11:45'45.934
15	32.135	23.299	23.725	26.499	1'45.658	244.9	11:47'31.592
16	32.390	23.284	23.655	26.839	1'46.168	242.7	11:49'17.760
17	32.178	23.198	23.932	27.145	1'46.453	247.7	11:51'04.213
18	32.134	23.264	23.918	26.784	1'46.100	243.8	11:52'50.313
19	32.375	23.419	23.845	26.880	1'46.519	242.7	11:54'36.832

35 S. HILL (1'45.134)

Lap	Seq. 1	Seq. 2	Seq. 3	Seq. 4	Lap Time	km/h	Local Time
1	34.684	25.179	24.050	27.044	1'50.957	227.8	11:22'53.652
2	32.202	22.865	23.648	26.696	1'45.411	252.3	11:24'39.063
3	32.368	23.358	23.717	26.746	1'46.189	252.3	11:26'25.252
4	32.105	23.078	23.473	26.696	1'45.352	250.0	11:28'10.604
5	32.166	23.493	23.647	27.013	1'46.319	246.0	11:29'56.923

P = Pits In/Out - C = Lap-Time Cancelled

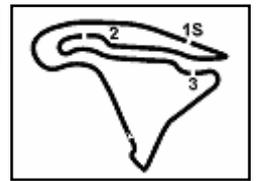
These data/results cannot be reproduced, stored and/or transmitted in whole or in part by any manner of electronic, mechanical, photocopying, recording, broadcasting or otherwise now known or herein after developed without the previous express consent by the copyright owner, except for reproduction in daily press and regular printed publications on sale to the public within 60 days of the event related to those data/results and always provided that copyright symbol appears together as follows below.

© DORNA WSBK ORGANIZATION Srl 2016

Lap	Seq. 1	Seq. 2	Seq. 3	Seq. 4	Lap Time	km/h	Local Time
6	32.640	23.339	23.828	27.120	1'46.927	235.3	11:31'43.850
7	32.256	22.948	23.500	26.584	1'45.288	246.0	11:33'29.138
8	32.143	22.843	23.705	26.545	1'45.236	247.7	11:35'14.374
9	32.111	22.776	23.593	26.696	1'45.176	244.9	11:36'59.550
10	32.254	22.944	23.670	26.848	1'45.716	246.0	11:38'45.266
11	32.944	23.142	23.737	26.733	1'46.556	245.5	11:40'31.822
12	32.210	22.984	23.684	26.675	1'45.553	246.6	11:42'17.375
13	32.227	23.158	23.663	26.742	1'45.790	250.6	11:44'03.165
14	31.972	22.941	23.603	26.618	1'45.134	248.8	11:45'48.299
15	32.211	23.334	25.737	27.284	1'48.566	248.3	11:47'36.865
16	32.232	23.105	23.919	26.681	1'45.937	245.5	11:49'22.802
17	32.212	22.968	23.849	26.795	1'45.824	244.9	11:51'08.626
18	32.222	23.496	23.817	26.854	1'46.389	245.5	11:52'55.015
19	32.237	23.295	23.902	26.772	1'46.206	243.8	11:54'41.221

Lap	Seq. 1	Seq. 2	Seq. 3	Seq. 4	Lap Time	km/h	Local Time
1	35.557	25.232	24.313	27.821	1'52.923	232.3	11:22'55.618
2	33.011	23.728	24.064	26.884	1'47.687	232.8	11:24'43.305
3	32.560	23.408	23.307	26.609	1'45.884	237.4	11:26'29.189
4	32.166	23.072	23.798	26.539	1'45.575	247.1	11:28'14.764
5	31.993	23.147	23.537	26.630	1'45.307	241.6	11:30'00.071
6	32.070	23.416	23.781	26.592	1'45.859	240.5	11:31'45.930
7	31.940	23.093	23.473	26.388	1'44.894	250.0	11:33'30.824
8	31.904	23.144	23.836	26.597	1'45.481	250.6	11:35'16.305
9	32.146	23.083	23.807	26.614	1'45.650	246.0	11:37'01.955
10	32.042	23.103	23.687	26.713	1'45.545	250.0	11:38'47.500
11	32.157	23.235	23.590	26.608	1'45.590	247.1	11:40'33.090
12	32.219	23.152	23.708	26.591	1'45.670	250.6	11:42'18.760
13	32.114	23.191	23.568	26.713	1'45.586	250.6	11:44'04.346
14	32.089	23.274	23.921	26.771	1'46.055	245.5	11:45'50.401
15	32.208	23.203	24.172	27.184	1'46.767	248.8	11:47'37.168
16	32.033	23.281	23.920	26.950	1'46.184	238.4	11:49'23.352
17	32.185	23.235	24.288	27.258	1'46.966	250.6	11:51'10.318
18	32.360	23.614	24.267	27.092	1'47.333	247.7	11:52'57.651
19	32.450	23.956	24.418	27.344	1'48.168	246.0	11:54'45.819

Lap	Seq. 1	Seq. 2	Seq. 3	Seq. 4	Lap Time	km/h	Local Time
1	35.557	25.232	24.313	27.821	1'52.923	232.3	11:22'55.618
2	33.011	23.728	24.064	26.884	1'47.687	232.8	11:24'43.305
3	32.560	23.408	23.307	26.609	1'45.884	237.4	11:26'29.189
4	32.166	23.072	23.798	26.539	1'45.575	247.1	11:28'14.764
5	31.993	23.147	23.537	26.630	1'45.307	241.6	11:30'00.071
6	32.070	23.416	23.781	26.592	1'45.859	240.5	11:31'45.930
7	31.940	23.093	23.473	26.388	1'44.894	250.0	11:33'30.824
8	31.904	23.144	23.836	26.597	1'45.481	250.6	11:35'16.305
9	32.146	23.083	23.807	26.614	1'45.650	246.0	11:37'01.955
10	32.042	23.103	23.687	26.713	1'45.545	250.0	11:38'47.500
11	32.157	23.235	23.590	26.608	1'45.590	247.1	11:40'33.090
12	32.219	23.152	23.708	26.591	1'45.670	250.6	11:42'18.760
13	32.114	23.191	23.568	26.713	1'45.586	250.6	11:44'04.346
14	32.089	23.274	23.921	26.771	1'46.055	245.5	11:45'50.401
15	32.208	23.203					



Magny-Cours 4.411 m

French Round, 30 September 1-2 October 2016

World Supersport - Chronological Analysis Race

Start at 11:21'02.695

Lap	31.651	22.651	23.328	26.387	1'44.017	251.7	11:45'32.113
14	31.701	22.903	23.456	26.229	1'44.289	252.9	11:47'16.402
16	31.508	22.796	23.299	26.459	1'44.062	252.3	11:49'00.464
17	31.468	23.230	23.865	1'02.408	2'20.971	252.9	11:51'21.435
18	32.712	23.513	23.981	26.806	1'47.012	244.3	11:53'08.447
19	32.391	23.368	24.154	26.979	1'46.892	246.6	11:54'55.339

50 B. ORTT (1'46.097)

Lap	Seq. 1	Seq. 2	Seq. 3	Seq. 4	Lap Time	km/h	Local Time
1	35.365	24.933	24.533	27.689	1'52.520	243.8	11:22'55.215
2	33.145	23.560	24.222	27.008	1'47.935	248.8	11:24'43.150
3	32.853	23.692	24.005	26.669	1'47.219	250.0	11:26'30.369
4	32.492	23.531	23.833	26.851	1'46.707	249.4	11:28'17.076
5	32.463	23.547	23.899	27.391	1'47.300	242.7	11:30'04.376
6	32.429	23.303	24.011	26.874	1'46.617	246.6	11:31'50.993
7	32.566	23.763	23.912	26.685	1'46.926	244.3	11:33'37.919
8	32.244	23.215	24.070	26.707	1'46.236	244.9	11:35'24.155
9	32.551	23.251	23.894	26.818	1'46.514	243.2	11:37'10.669
10	32.530	23.357	23.764	26.807	1'46.458	243.2	11:38'57.127
11	32.428	23.419	23.830	26.792	1'46.469	243.2	11:40'43.596
12	32.364	23.153	24.081	26.822	1'46.420	243.8	11:42'30.016
13	32.299	23.237	23.791	26.770	1'46.097	245.5	11:44'16.113
14	32.314	23.415	23.871	27.114	1'46.714	243.2	11:46'02.827
15	32.458	23.218	23.922	26.767	1'46.365	242.7	11:47'49.192
16	32.370	23.409	23.943	26.871	1'46.593	241.6	11:49'35.785
17	32.417	23.617	23.992	27.208	1'47.234	243.2	11:51'23.019
18	32.107	23.235	23.725	27.161	1'46.228	244.9	11:53'09.247
19	32.069	23.226	23.924	26.934	1'46.154	246.0	11:54'55.401

20 D. LOUREIRO (1'45.810)

Lap	Seq. 1	Seq. 2	Seq. 3	Seq. 4	Lap Time	km/h	Local Time
1	35.929	26.084	25.116	27.350	1'54.479	233.8	11:22'57.174
2	33.059	23.914	24.165	27.045	1'48.183	242.2	11:24'45.357
3	32.570	23.541	24.172	27.001	1'47.284	248.3	11:26'32.641
4	32.575	23.583	23.956	26.682	1'46.796	247.1	11:28'19.437
5	32.282	23.356	23.944	26.974	1'46.556	246.0	11:30'05.993
6	32.362	23.326	23.973	26.949	1'46.610	245.5	11:31'52.603
7	32.164	23.297	23.892	26.882	1'46.235	247.1	11:33'38.838
8	32.146	23.329	24.337	26.851	1'46.663	244.9	11:35'25.501
9	32.240	23.288	24.339	26.765	1'46.632	246.0	11:37'12.133
10	32.167	23.046	23.843	26.980	1'46.036	246.6	11:38'58.169
11	32.073	23.130	23.778	26.829	1'45.810	248.3	11:40'43.979
12	32.037	23.481	23.931	26.845	1'46.294	246.6	11:42'30.273
13	32.180	23.383	23.857	27.042	1'46.462	242.7	11:44'16.735
14	32.324	23.606	23.874	26.934	1'46.738	245.5	11:46'03.473
15	32.066	23.213	23.937	26.776	1'45.992	250.0	11:47'49.465
16	32.089	23.668	23.957	26.822	1'46.536	246.6	11:49'36.001
17	32.275	23.337	23.968	26.956	1'46.536	243.8	11:51'22.537
18	32.187	23.241	23.878	27.001	1'46.307	243.2	11:53'08.844
19	32.061	23.442	24.317	27.142	1'46.962	246.6	11:54'55.806

123 F. PERON (1'46.155)

Lap	Seq. 1	Seq. 2	Seq. 3	Seq. 4	Lap Time	km/h	Local Time
1	35.037	25.654	24.836	28.107	1'53.634	236.8	11:22'56.329
2	33.084	24.093	24.130	27.407	1'48.714	248.8	11:24'45.043
3	32.843	23.806	24.161	27.227	1'48.037	242.7	11:26'33.080
4	32.576	23.665	24.104	26.913	1'47.258	244.9	11:28'20.338
5	32.560	23.625	24.136	26.862	1'47.183	241.6	11:30'07.521
6	32.683	23.461	24.011	26.981	1'47.136	241.1	11:31'54.657
7	32.607	23.209	24.092	26.804	1'46.712	241.1	11:33'41.369
8	32.615	23.426	24.298	26.892	1'47.231	240.5	11:35'28.600
9	32.516	23.247	24.010	26.703	1'46.476	240.0	11:37'15.076
10	32.612	23.398	24.080	26.892	1'46.982	240.0	11:39'02.058
11	32.524	23.325	24.012	26.803	1'46.664	240.5	11:40'48.722
12	32.815	23.366	23.995	26.824	1'47.000	241.1	11:42'35.722
13	32.521	23.917	24.072	26.679	1'47.189	241.6	11:44'22.911
14	32.487	23.308	23.897	26.946	1'46.638	241.6	11:46'09.549
15	32.551	23.210	23.759	26.635	1'46.155	240.5	11:47'55.704
16	32.576	23.259	23.899	26.943	1'46.677	241.6	11:49'42.381
17	32.533	23.358	24.027	26.863	1'46.781	240.0	11:51'29.162
18	32.796	23.530	24.051	26.754	1'47.131	239.5	11:53'16.293
19	32.694	23.775	24.389	27.149	1'48.007	238.4	11:55'04.300

P = Pits In/Out - C = Lap-Time Cancelled

These data/results cannot be reproduced, stored and/or transmitted in whole or in part by any manner of electronic, mechanical, photocopying, recording, broadcasting or otherwise now known or herein after developed without the previous express consent by the copyright owner, except for reproduction in daily press and regular printed publications on sale to the public within 60 days of the event related to those data/results and always provided that copyright symbol appears together as follows below.

© DORNA WSBK ORGANIZATION Srl 2016

11 C. GAMARINO (1'43.205)

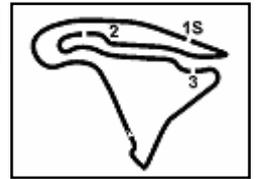
Lap	Seq. 1	Seq. 2	Seq. 3	Seq. 4	Lap Time	km/h	Local Time
1	32.253	24.196	23.506	26.536	1'46.491	254.1	11:22'49.186
2	31.654	22.735	23.340	25.875	1'43.604	255.3	11:24'32.790
3	31.583	22.992	23.424	26.109	1'44.108	250.0	11:26'16.898
4	31.389	22.813	23.215	26.182	1'43.599	252.3	11:28'00.497
5	31.432	23.081	23.431	25.968	1'43.912	253.5	11:29'44.409
6	31.758	22.700	23.157	25.961	1'43.576	246.6	11:31'27.985
7	31.851	22.944	23.167	26.089	1'44.051	246.0	11:33'12.036
8	31.351	22.602	23.457	26.050	1'43.460	252.9	11:34'55.496
9	31.525	22.705	23.215	26.192	1'43.637	250.6	11:36'39.133
10	31.279	22.660	23.186	26.080	1'43.205	251.2	11:38'22.338
11	31.340	22.785	23.113	25.980	1'43.218	251.7	11:40'05.556
12	31.462	22.629	23.358	26.024	1'43.473	252.9	11:41'49.029
13	31.501	22.648	23.460	26.573	1'44.182	250.6	11:43'33.211
14	31.443	23.088	23.363	26.116	1'44.010	248.8	11:45'17.221
15	31.519	22.721	23.272	26.043	1'43.555	248.8	11:47'00.776
16	31.502	23.060	23.510	26.976	1'45.048	250.0	11:48'45.824
17	31.596	22.807	24.463	26.328	1'45.194	248.3	11:50'31.018
18	31.739	22.824	23.340	26.568	1'44.471	247.7	11:52'15.489

71 C. BERGMAN (1'43.046)

Lap	Seq. 1	Seq. 2	Seq. 3	Seq. 4	Lap Time	km/h	Local Time
1	32.527	23.305	23.567	26.721	1'46.120	254.1	11:22'48.815
2	31.721	22.898	23.789	25.955	1'44.363	254.7	11:24'33.178
3	31.262	22.804	23.325	26.165	1'43.556	255.9	11:26'16.734
4	31.547	22.746	23.188	26.113	1'43.594	250.6	11:28'00.328
5	31.527	23.405	23.399	26.162	1'44.493	248.8	11:29'44.821
6	31.606	22.726	23.195	25.980	1'43.507	252.9	11:31'28.328
7	31.603	22.674	23.079	25.999	1'43.355	251.7	11:33'11.683
8	31.490	22.512	23.262	26.186	1'43.450	250.0	11:34'55.133
9	31.591	22.672	23.335	26.028	1'43.626	247.7	11:36'38.759
10	31.447	22.504	23.202	25.947	1'43.046	248.8	11:38'21.805
11	31.432	22.660	23.275	26.071	1'43.438	249.4	11:40'05.243
12	31.590	22.481	23.190	26.132	1'43.393	250.0	11:41'48.636
13	31.455	22.493	23.316	26.040	1'43.304	249.4	11:43'31.940
14	31.574	22.657	23.305	26.108	1'43.644	248.8	11:45'15.584
15	31.608	22.775	23.598	26.361	1'44.342	246.0	11:46'59.296
16	32.095	23.013	23.661	26.867	1'45.636	236.8	11:48'45.562
17	32.113	25.072			2'30.037 P	235.8	11:51'15.599

1 K. SOFUOGLU (1'42.188)

Lap	Seq. 1	Seq. 2	Seq. 3	Seq. 4	Lap Time	km/h	Local Time
1	31.066	22.858	23.326	26.			



Magny-Cours 4.411 m

6 / 6

Start at 11:21'02.695

5	31.103	22.719	22.875	25.967	1'42.664	254.7	11:29'37.842
6	31.207	22.436	22.789	25.872	1'42.304	255.3	11:31'20.146
7	31.092	22.586	22.908	26.082	1'42.668	258.4	11:33'02.814
8	31.076	23.139			8'06.018 P	261.5	11:41'08.832

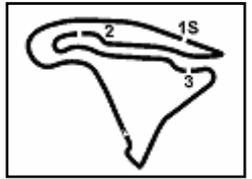
65 M. CANDUCCI (40'39.999)

Lap	Seq. 1	Seq. 2	Seq. 3	Seq. 4	Lap Time	km/h	Local Time
1	33.119	43.894	24.439	30.051	2'11.503 P	257.8	11:23'14.198

P = Pits In/Out - C = Lap-Time Cancelled

These data/results cannot be reproduced, stored and/or transmitted in whole or in part by any manner of electronic, mechanical, photocopying, recording, broadcasting or otherwise now known or herein after developed without the previous express consent by the copyright owner, except for reproduction in daily press and regular printed publications on sale to the public within 60 days of the event related to those data/results and always provided that copyright symbol appears together as follows below.

© DORNA WSBK ORGANIZATION Srl 2016

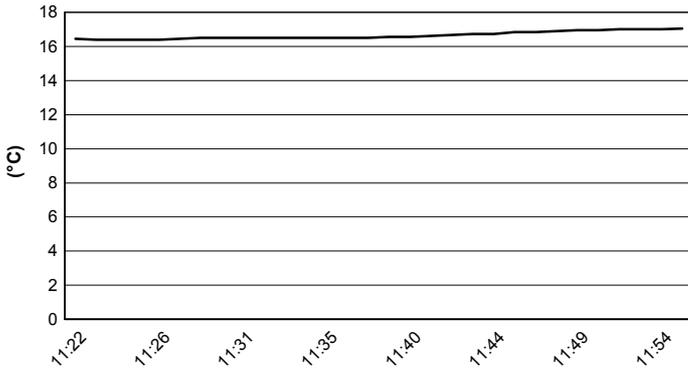


Magny-Cours 4.411 m

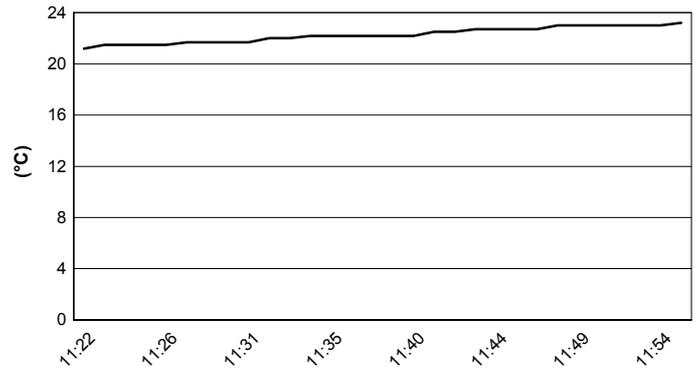
French Round, 30 September 1-2 October 2016
World Supersport - Weather Report Race

Session started 11:21 Session ended 11:55

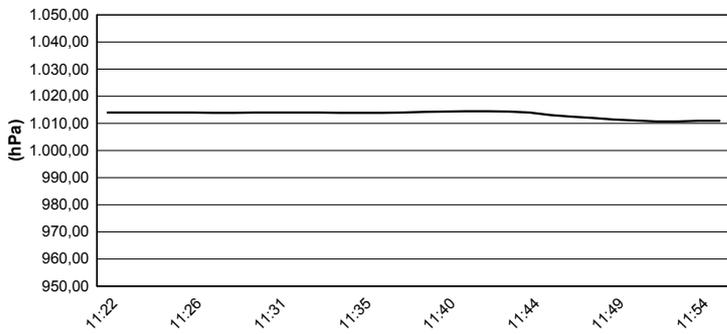
Air Temperature



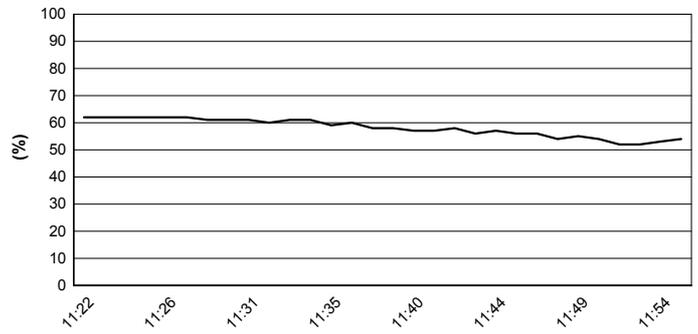
Track Temperature



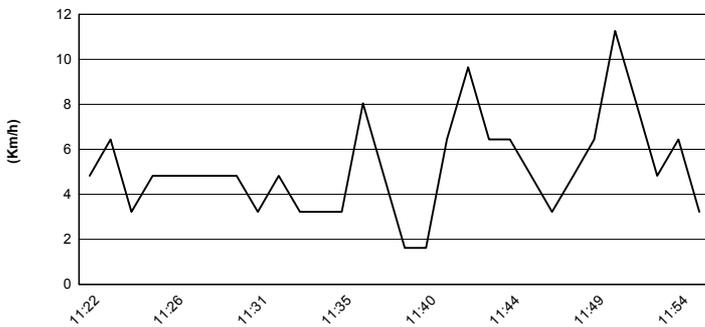
Air Pressure



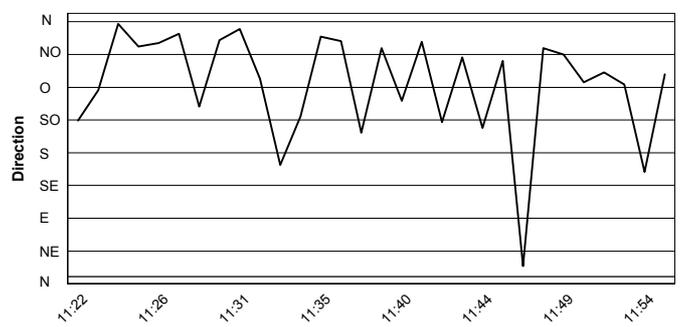
Humidity



Wind Speed

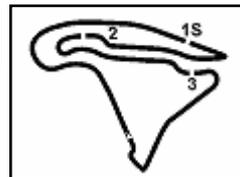


Wind Direction



These data/results cannot be reproduced, stored and/or transmitted in whole or in part by any manner of electronic, mechanical, photocopying, recording, broadcasting or otherwise now known or herein after developed without the previous express consent by the copyright owner, except for reproduction in daily press and regular printed publications on sale to the public within 60 days of the event related to those data/results and always provided that copyright symbol appears together as follows below.
© DORNA WSBK ORGANIZATION Srl 2016





Magny-Cours 4.411 m

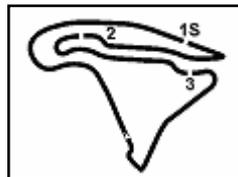
French Round, 30 September 1-2 October 2016 World Supersport - Championship Standings

Points	Points From First	Points From Previous	Races																					
			February 28 PHILLIP ISLAND	March 13 BURIRAM	April 3 ARAGON	April 17 ASSEN	May 1 IMOLA	May 15 SEPANG	May 29 DONINGTON PARK	June 19 MISANO	September 18 LAUSITZRING	October 2 MAGNY-COURS	October 16 JEREZ	October 28 LOSAIL										
1 SOFUOGLU Kenan (TUR)	171			20 4	25 2	16 2	25 1	10 1	25 1	25 1	25 1	25 1	1											
2 KRUMMENACHER Randy (SUI)	129	42	25 1	13 1	20 1	13 1	2	8 2	16 2	13 2	10 2	11 2												
3 CLUZEL Jules (FRA)	116	55	13	25 3	13 3	4	20 3	9 3	8 4	5	16 4	25 3												
4 JACOBSEN Patrick (USA)	109	62	7	11 5	16 2	5	8	16 6	13 5	20 3	20 3	13 3	4											
5 SMITH Kyle (GBR)	84	87	25	11 12	5 10	25 3	6 4	11 4	10 5	7	7 6	9 5												
6 REA Gino (GBR)	81	90	3	9 7	7 7	10	20 5	8	16 6	13 6	16 4	5	6											
7 CARICASULO Federico (ITA)	75	96	6	20 2	4	9 4	5 6	9 6	6 8	5 8	8	11 8	10 7											
8 BALDOLINI Alex (ITA)	74	97	1	10 6	10 4	7	11 7	13 5	7 7	9 7	10 6	4 7	8											
9 BADOVINI Ayrton (ITA)	68	103	6				9 18	8 15	25 9	7 9	9	3 9	16 9											
10 KHAIRUDDIN Zulfahmi (MAS)	46	125	22	3 13	9 11	8 7	12	14	20 10	10	10	10	6 10											
11 BASSANI Axel (ITA)	44	127	2			10 16	8 13	3 13	15	15	9 13	1 14	13 11											
12 ZANETTI Lorenzo (ITA)	44	127	0		8 13	17	19	20	3 20	6 18	11 15	9 11	7 11											
13 TUULI Niki (FIN)	40	131	4									20 19	20 13											
14 JEZEK Ondrej (CZE)	36	135	4	8 8	6 9	2 10	7 11	10 9	11	11	11	12	3 14											
15 STAPLEFORD Luke (GBR)	33	138	3		2 20	24	4 23	24	2 21	11 17	8 16	5 13	1 15											
16 TEROL Nicolas (ESP)	31	140	2	5 11	17	16 6	3 10	7 10	12	12	12	14	16											
17 GAMARINO Christian (ITA)	30	141	1	13 4	10	6 9	6 9	11	5 13	13	13	16	17											
18 MYKHALCHYK Illia (UKR)	30	141	0			3 23	10 15	4 15	16	3 16	18	2 18	8 17											
19 ZACCONE Alessandro (ITA)	26	145	4			11 14	16	11 12	14	4 14	17	17	19											
20 WAHR Kevin (GER)	17	154	9		4 19	7 14	16	5 17	17	19	1	19	20	20										
21 WEST Anthony (AUS)	16	155	1	16 3	7	10	14	17	17	19	20	21	21											
22 BERGMAN Christoffer (SWE)	15	156	1								7 23	8 22	22											
23 ROLFO Roberto (ITA)	15	156	0	7 9	14	18	20	2 19	4 19	2 21	21	22	22											
24 OKUBO Hikari (JPN)	13	158	2						1 27	1 26	5 23	6 24	24											
25 RYDE Kyle (GBR)	12	159	1			4 22	2 23	1 21	22	22	23	26	5 25											

First Line: Championship Standings - Second Line: Ranking Progression

These data/results cannot be reproduced, stored and/or transmitted in whole or in part by any manner of electronic, mechanical, photocopying, recording, broadcasting or otherwise now known or herein after developed without the previous express consent by the copyright owner, except for reproduction in daily press and regular printed publications on sale to the public within 60 days of the event related to those data/results and always provided that copyright symbol appears together as follows below.

© DORNA WSBK ORGANIZATION Srl 2016



Magny-Cours 4.411 m

French Round, 30 September 1-2 October 2016

World Supersport - Championship Standings

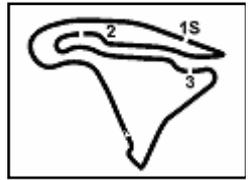
2 / 3

	Points	Points From First	Points From Previous	February 28	March 13	April 3	April 17	May 1	May 15	May 29	June 19	September 18	October 2	October 16	October 28			
				PHILLIP ISLAND	BURIRAM	ARAGON	ASSEN	IMOLA	SEPANG	DONINGTON PARK	MISANO	LAUSITZRING	MAGNY-COURS	JEREZ	LOSAIL			
26 WAGNER Aiden (AUS)	9	162	3	6 10	1 14	18	20	21	22	22	2 22	25	26					
27 SCOTT Glenn (AUS)	7	164	2	4 12	3 14	18	20	21	22	22	23	26	27					
28 STIRPE Davide (ITA)	6	165	1								6 27	28	28					
29 KRAISART Decha (THA)	5	166	1		5 17	21	25	25	25	25	28	29	29					
30 SOOMER Hannes (EST)	4	167	1										4 30					
31 MANFREDI Kevin (ITA)	4	167	0								4 29	30	30					
32 MORCIANO Luigi (ITA)	3	168	1								3 30	31	32					
33 PINSACH Xavier (ESP)	2	169	1										2 33					
34 PHILLIS Alex (AUS)	2	169	0	2 14	20	24	26	26	26	26	31	32	33					
35 TANGRE Cédric (FRA)	1	170	1				1 27	27	27	28	32	33	35					
36 CALERO Nacho (ESP)	1	170	0			1 26	27	27	27	28	32	33	35					
37 LEVY Mitch (AUS)	1	170	0	1 15	22	26	27	27	27	28	32	33	35					

First Line: Championship Standings - Second Line: Ranking Progression

These data/results cannot be reproduced, stored and/or transmitted in whole or in part by any manner of electronic, mechanical, photocopying, recording, broadcasting or otherwise now known or herein after developed without the previous express consent by the copyright owner, except for reproduction in daily press and regular printed publications on sale to the public within 60 days of the event related to those data/results and always provided that copyright symbol appears together as follows below.

© DORNA WSBK ORGANIZATION Srl 2016



French Round, 30 September 1-2 October 2016
Championship Standings

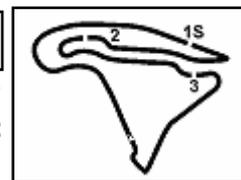
Points	Points From First	Points From Previous	European Supersport													
			February 28 PHILLIP ISLAND	March 13 BURIRAM	April 3 ARAGON	April 17 ASSEN	May 1 IMOLA	May 15 SEPANG	May 29 DONINGTON PARK	June 19 MISANO	September 18 LAUSITZRING	October 2 MAGNY-COURS	October 16 JEREZ	October 28 LOSAIL		
1 BASSANI Axel (ITA)	44				10 2	8 1	3 2	2	2	9 1	1 1	13 1				
2 MYKHALCHYK Illia (UKR)	30 14			3 3	10 2	4 3	3	3 3	3	2 3	8 2					
3 ZACCONE Alessandro (ITA)	26 18 4			11 1	3	11 1	1	4 1	2	2	3					
4 STIRPE Davide (ITA)	6 38 20								6 4	4	4					
5 TANGRE Cédric (FRA)	1 43 5				1 4	4	4	4	5	5	5					

First Line: Championship Standings - Second Line: Ranking Progression

These data/results cannot be reproduced, stored and/or transmitted in whole or in part by any manner of electronic, mechanical, photocopying, recording, broadcasting or otherwise now known or herein after developed without the previous express consent by the copyright owner, except for reproduction in daily press and regular printed publications on sale to the public within 60 days of the event related to those data/results and always provided that copyright symbol appears together as follows below.

© DORNA WSBK ORGANIZATION Srl 2016





Magny-Cours 4.411 m

French Round, 30 September 1-2 October 2016

World Supersport - Manufacturers Standings

	Points	Points From First	Points From Previous	February 28 PHILLIP ISLAND	March 13 BURIRAM	April 3 ARAGON	April 17 ASSEN	May 1 IMOLA	May 15 SEPANG	May 29 DONINGTON PARK	June 19 MISANO	September 18 LAUSITZRING	October 2 MAGNY-COURS	October 16 JEREZ	October 28 LOSAIL			
1 KAWASAKI	219			25 1	20 1	25 1	16 1	25 1	20 1	25 1	25 1	25 1	13 1					
2 HONDA	180	39		20 2	16 2	9 3	25 3	16 3	25 2	20 2	20 2	13 2	16 2					
3 MV AGUSTA	177	42	3	10 4	25 3	16 2	20 2	20 2	16 3	13 3	16 3	16 3	25 3					
4 YAMAHA	68	151	109	16 3	5 4	4 4	2 4	1 4				20 4	20 4					
5 TRIUMPH	31	188	37				4 5	5 5	2 5	11 5	8 5	5 5	1 5					
6 SUZUKI	5	214	26				1 6	6 6			4 6		6 6					

First Line: Championship Standings - Second Line: Ranking Progression

These data/results cannot be reproduced, stored and/or transmitted in whole or in part by any manner of electronic, mechanical, photocopying, recording, broadcasting or otherwise now known or herein after developed without the previous express consent by the copyright owner, except for reproduction in daily press and regular printed publications on sale to the public within 60 days of the event related to those data/results and always provided that copyright symbol appears together as follows below.

© DORNA WSBK ORGANIZATION Srl 2016

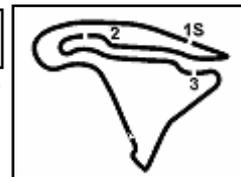
FKR PERUGIA TIMING



Official Tyre Supplier



Official Timekeeper



Magny-Cours 4.411 m

French Round, 30 September 1-2 October 2016

World Supersport - Pirelli Best Lap Award

Points	Points From First	Points From Previous	February 28	March 13	April 3	April 17	May 1	May 15	May 29	June 19	September 18	October 2	October 16	October 28				
			PHILLIP ISLAND	BURIRAM	ARAGON	ASSEN	IMOLA	SEPANG	DONINGTON PARK	MISANO	LAUSITZRING	MAGNY-COURS	JEREZ	LOSAIL				
Fastest Laps																		
1 SMITH Kyle (GBR)	3			1		1			1									
2 SOFUOGLU Kenan (TUR)	2 1				1					1								
3 TUULI Niki (FIN)	2 1 0										1	1						
4 CLUZEL Jules (FRA)	1 2 1						1											
5 JACOBSEN Patrick (USA)	1 2 0							1										
6 ZANETTI Lorenzo (ITA)	1 2 0	1																

These data/results cannot be reproduced, stored and/or transmitted in whole or in part by any manner of electronic, mechanical, photocopying, recording, broadcasting or otherwise now known or herein after developed without the previous express consent by the copyright owner, except for reproduction in daily press and regular printed publications on sale to the public within 60 days of the event related to those data/results and always provided that copyright symbol appears together as follows below.

© DORNA WSBK ORGANIZATION Srl 2016

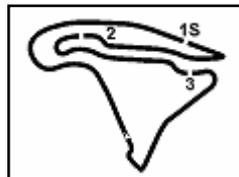
FKR PERUGIA TIMING



Official Tyre Supplier



Official Timekeeper



Magny-Cours 4.411 m

French Round, 30 September 1-2 October 2016

World Supersport - Rider's Performance

1 / 2


	Points	Points From First	Points From Previous	February 28 PHILLIP ISLAND		March 13 BURIRAM		April 3 ARAGON		April 17 ASSEN		May 1 IMOLA		May 15 SEPANG		May 29 DONINGTON PARK		June 19 MISANO		September 18 LAUSITZRING		October 2 MAGNY-COURS		October 16 JEREZ		October 28 LOSAIL												
				G	R	G	R	G	R	G	R	G	R	G	R	G	R	G	R	G	R	G	R	G	R	G	R	G	R	G	R	G	R	G	R	G	R	
1 SOFUOGLU	171			1	Rt	3	2	1	1	3	3	2	1	1	6	1	1	2	1	1	1	1	Rt															
2 KRUMMENACHER	129	42		3	1	2	4	2	2	1	4	4		2	8	5	3	4	4	5	6	11	5															
3 CLUZEL	116	55	13	8	17	1	1	3	4	13	18	1	2	7	7	13	8	8	Rt	6	3	5	1															
4 JACOBSEN	109	62	7	2	5	4	3	4	Rt	4	Rt	3	3	4	4	2	2	3	2	9	4	2	Rt															
5 SMITH	84	87	25	10	Rt	6	5	18	11	6	1	14	10	15	5	8	6	20	Rt	12	9	37	7															
6 REA	81	90	3	18	7	9	9	9	Rt	8	2	9	Rt	3	3	7	4	11	3	3	Rt	4	Rt															
7 CARICASULO	75	96	6	4	2	15	17	16	7	20	11	7	7	11	10	15	11	1	Ex	11	5	13	6															
8 BALDOLINI	74	97	1	6	6	5	6	7	Rt	5	5	8	4	14	9	4	7	13	6	16	12	12																
9 BADOVINI	68	103	6							15	7	6	8	6	1	6	9	6	Rt	8	13	3	3															
10 KHAIRUDDIN	46	125	22	17	13	13	7	17	8	22	20	11	25	5	2	22	20	29	Rt	24	22	24	10															
11 BASSANI	44	127	2					12	6	24	8	17	13			19	17	19	7	18	15	10	4															
12 ZANETTI	44	127	0	5	Rt	16	8	6	Rt	9	29	5	Ex	12	13	9	10	15	5	7	7	36	9															
13 TUULI	40	131	4																	2	2	7	2															
14 JEZEK	36	135	4	14	8	17	10	20	14	7	9	10	6	9	17	12	Rt			26	Rt	23	13															
15 STAPLEFORD	33	138	3							2	12	37	18	17	14	3	5	10	8	10	11	29	15															
16 TEROL	31	140	2	11	11	8	Rt	8	3	14	13	13	9	10	Rt	18	Rt	24	18																			
17 MYKHALCHYK	30	141	1					15	13	11	6	20	12			10	13	9	16	14	14	6	8															
18 GAMARINO	30	141	0	7	4	20	16	5	10	18	10	18	16	13	11	14	Rt	5	Rt	25	19	8	Rt															
19 ZACCONE	26	145	4					10	5	16	19	12	5			11	12	7	Rt	15	Rt	9	Rt															
20 WAHR	17	154	9	12		11	12	14	9	10	16	16	11	18	Rt			28	15	13	16																	
21 WEST	16	155	1	13	3					12																												
22 BERGMAN	15	156	1	15	16	10	14			25	25	30	24	20	18	21	16	14	9	4	8	14	Rt															
23 ROLFO	15	156	0	22	9	23	18	11	Rt	17	22	15	14	8	12	20	14	12	Rt	19	18	26	16															
24 OKUBO	13	158	2	19	Rt	12	20	27	16	27	24	26	19	16	15	16	15	16	11	20	10	16	27															
25 RYDE	12	159	1	9	19	19	Rt	13	12	21	14	22	15			26	21	33	22	17	17	27	11															
26 WAGNER	9	162	3	16	10	21	15	22	Rt			21	17	21	16	29	19	27	14																			
27 SCOTT	7	164	2	20	12	18	13	35								34																						
28 STIRPE	6	165	1					19	19	19	23	24	21			30	27	17	10	32	26	33	26															
29 KRAISART	5	166	1			14	11																															
30 SOOMER	4	167	1																	23	21	31	12															
31 MANFREDI	4	167	0															36	12																			
32 MORCIANO	3	168	1															18	13																			
33 PINSACH	2	169	1																																			

G = Grid - 1 = Race 1 - 2 = Race 2

Ns = Did Not Start - Rt = Retired - Ex = Excluded

These data/results cannot be reproduced, stored and/or transmitted in whole or in part by any manner of electronic, mechanical, photocopying, recording, broadcasting or otherwise now known or herein after developed without the previous express consent by the copyright owner, except for reproduction in daily press and regular printed publications on sale to the public within 60 days of the event related to those data/results and always provided that copyright symbol appears together as follows below.

© DORNA WSBK ORGANIZATION Srl 2016



French Round, 30 September 1-2 October 2016

World Supersport - Rider's Performance

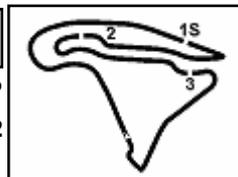
	Points	Points From First	Points From Previous	February 28 PHILLIP ISLAND		March 13 BURIRAM		April 3 ARAGON		April 17 ASSEN		May 1 IMOLA		May 15 SEPANG		May 29 DONINGTON PARK		June 19 MISANO		September 18 LAUSITZRING		October 2 MAGNY-COURS		October 16 JEREZ		October 28 LOSAIL					
				G	R	G	R	G	R	G	R	G	R	G	R	G	R	G	R	G	R	G	R	G	R	G	R	G	R	G	R
34 PHILLIS	2	169	0	23	14																										
35 CALERO	1	170	1	21	18	22	19	21	15	26	27	22	19	21	24	24	26	Rt	27	24	28	17									
36 TANGRE	1	170	0					29	Rt	15	31	26			25	26	31	21	28	25	15	18									
37 LEVY	1	170	0	24	15																										

G = Grid - 1 = Race 1 - 2 = Race 2

Ns = Did Not Start - Rt = Retired - Ex = Excluded

These data/results cannot be reproduced, stored and/or transmitted in whole or in part by any manner of electronic, mechanical, photocopying, recording, broadcasting or otherwise now known or herein after developed without the previous express consent by the copyright owner, except for reproduction in daily press and regular printed publications on sale to the public within 60 days of the event related to those data/results and always provided that copyright symbol appears together as follows below.

© DORNA WSBK ORGANIZATION Srl 2016



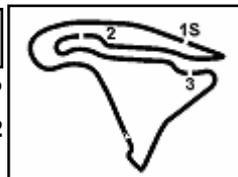
French Round, 30 September 1-2 October 2016

World Supersport - Best Laps & Speeds

No.	Rider		Best Lap		FP1		FP2		FP3		SP1		SP2		WU		RC		
	Nat	Bike	laps	speed	laps	speed	laps	speed	laps	speed	laps	speed	laps	speed	laps	speed	laps	speed	
1	1	K. SOFUOGLU	78	260	25	258	24	260	7	242		7	244	4	258	11	256		
		TUR Kawasaki ZX-6R																	
2	21	R. KRUMMENACHER	78	260	24	257	24	260	5	215		4	238	2	253	19	260		
		SUI Kawasaki ZX-6R																	
3	55	I. MYKHALCHYK	87	259	24	254	23	259	6	236		7	244	8	259	19	258		
		UKR Kawasaki ZX-6R																	
4	86	A. BADOVINI	64	258	10	255	18	256	6	233		7	241	4	255	19	258		
		ITA Honda CBR600RR																	
5	47	A. BASSANI	86	260	24	257	25	257	3	193		7	229	8	258	19	260		
		ITA Kawasaki ZX-6R																	
6	66	N. TUULI	83	263	18	257	25	261	6	235		7	245	8	263	19	261		
		FIN Yamaha YZF R6																	
7	16	J. CLUZEL	71	260	19	259	18	257				7	245	8	260	19	260		
		FRA MV Agusta F3 675																	
8	11	C. GAMARINO	84	256	24	255	21	256	6	223		7	239	8	253	18	255		
		ITA Kawasaki ZX-6R																	
9	25	A. BALDOLINI	50	257	25	257	21	257	4	237									
		ITA MV Agusta F3 675																	
10	4	G. REA	74	262	22	252	20	250	3	224	7	243	6	248	8	260	8	262	
		GBR MV Agusta F3 675																	
11	61	A. ZACCONE	67	255	22	255	15	254	6	225		7	230	8	255	9	252		
		ITA Kawasaki ZX-6R																	
12	2	P. JACOBSEN	72	260	22	257	22	260	6	216	7	231	7	245	8	260			
		USA Honda CBR600RR																	
13	87	L. ZANETTI	67	260	18	257	20	260	3	217				7	258	19	259		
		ITA MV Agusta F3 675																	
14	64	F. CARICASULO	85	256	24	253	21	254	6	229	7	239		8	255	19	256		
		ITA Honda CBR600RR																	
15	78	H. OKUBO	84	256	26	253	21	256	5	218	6	232		7	251	19	254		
		JPN Honda CBR600RR																	
16	71	C. BERGMAN	88	257	25	255	25	256	6	235	7	242		8	257	17	256		
		SWE Honda CBR600RR																	
17	65	M. CANDUCCI	63	261	18	254	25	257	6	235	6	247		8	261				
		ITA MV Agusta F3 675																	
18	111	K. SMITH	85	257	28	255	23	257	7	239				8	255	19	256		
		GBR Honda CBR600RR																	
19	77	K. RYDE	85	262	25	257	21	258	6	223	6	225		8	256	19	262		
		GBR Kawasaki ZX-6R																	
20	81	L. STAPLEFORD	92	255	26	251	27	255	6	213	6	221		8	254	19	255		
		GBR Triumph Daytona 675																	

These data/results cannot be reproduced, stored and/or transmitted in whole or in part by any manner of electronic, mechanical, photocopying, recording, broadcasting or otherwise now known or herein after developed without the previous express consent by the copyright owner, except for reproduction in daily press and regular printed publications on sale to the public within 60 days of the event related to those data/results and always provided that copyright symbol appears together as follows below.

© DORNA WSBK ORGANIZATION Srl 2016



French Round, 30 September 1-2 October 2016

World Supersport - Best Laps & Speeds

No.	Rider		Best Lap		FP1	FP2	FP3	SP1	SP2	WU	RC					
	Nat	Bike	laps	speed	laps speed	laps speed	laps speed	laps speed	laps speed	laps speed	laps speed					
21	26	G. ANTIGA	1'43.340		1'44.449	1'43.340	2'16.416	2'01.350		1'45.350	1'44.299					
	FRA	Kawasaki ZX-6R	89	253	25	253	26	253	5	229	6	242	8	251	19	252
22	23	C. TANGRE	1'43.363		1'44.159	1'43.363	2'04.377	2'00.579		1'45.088	1'44.091					
	FRA	Suzuki GSX-R600	88	252	25	249	24	251	6	224	6	232	8	250	19	252
23	44	R. ROLFO	1'43.415		1'44.000	1'43.415	2'14.975	2'04.392		1'44.163	1'43.846					
	ITA	MV Agusta F3 675	82	258	23	251	21	255	5	210	6	234	8	256	19	258
24	63	Z. KHAIRUDDIN	1'43.432		1'44.563	1'43.432	2'07.829	2'03.953		1'43.817	1'43.584					
	MAS	Kawasaki ZX-6R	84	260	22	255	23	257	6	232	6	239	8	259	19	260
25	38	H. SOOMER	1'43.466		1'43.600	1'44.478	2'08.314	2'06.422		1'43.466	1'43.762					
	EST	Yamaha YZF R6	71	260	20	255	18	255	5	243	2	220	7	260	19	258
26	69	O. JEZEK	1'43.504		1'43.504	1'44.072	2'10.311	2'03.169		1'43.914	1'43.855					
	CZE	Kawasaki ZX-6R	80	260	26	260	16	257	5	211	6	241	8	252	19	252
27	80	X. PINSACH	1'43.533		1'43.797	1'43.533		2'02.452		1'44.925	1'43.806					
	ESP	Honda CBR600RR	84	258	27	253	24	255		7	227	7	255	19	258	
28	10	N. CALERO	1'43.680		1'44.294	1'43.680	2'09.751	2'04.943		1'44.298	1'43.823					
	ESP	Kawasaki ZX-6R	89	258	25	258	25	257	6	234	6	243	8	254	19	255
29	6	D. STIRPE	1'44.112		1'44.112	1'44.136	2'14.421	2'06.886		1'50.994	1'45.562					
	ITA	Kawasaki ZX-6R	86	254	26	252	23	254	6	196	6	215	6	241	19	253
30	83	L. EPIS	1'44.267		1'45.396	1'44.765	2'08.127	2'01.007		1'47.270	1'44.267					
	AUS	Kawasaki ZX-6R	78	254	20	249	22	250	6	233	7	242	4	251	19	254
31	12	C. GOBBI	1'44.395		1'44.778	1'44.395	2'08.629			1'46.082	1'44.894					
	ITA	Yamaha YZF R6	68	252	19	252	18	252	5	208	7	252	7	252	19	251
32	42	S. FROSSARD	1'44.509		1'45.820	1'45.342	2'15.924	2'04.200		1'46.159	1'44.509					
	SUI	Yamaha YZF R6	80	251	22	247	21	248	5	201	6	232	7	250	19	251
33	183	P. POLESSO	1'44.597		1'44.951	1'44.597	2'05.038	2'01.547		1'46.693	1'44.721					
	FRA	Yamaha YZF R6	90	251	24	250	26	246	6	234	7	241	8	248	19	251
34	58	C. STOLL	1'44.834		1'46.087	1'44.846	2'03.670	2'01.656		1'44.834	1'45.084					
	FRA	Triumph Daytona 675	70	252	12	244	18	245	6	233	7	236	8	247	19	252
35	35	S. HILL	1'45.134		1'46.538	1'45.265	2'08.308	2'06.695		1'46.294	1'45.134					
	GBR	Honda CBR600RR	85	254	27	250	24	254	6	226	2	228	7	252	19	252
36	20	D. LOUREIRO	1'45.272		1'45.784	1'45.272	2'14.590	2'07.786		1'47.628	1'45.810					
	RSA	Honda CBR600RR	87	250	27	246	24	249	4	228	6	229	7	247	19	250
37	123	F. PERON	1'45.922		1'46.559	1'45.922	2'12.058	2'06.343			1'46.155					
	FRA	Yamaha YZF R6	72	249	22	247	19	243	6	210	6	236		19	249	
38	50	B. ORTT	1'45.951		1'47.886	1'45.951	2'15.532	2'07.481		1'46.959	1'46.097					
	CAN	Honda CBR600RR	73	250	12	244	23	245	6	222	6	239	7	246	19	250
39	7	A. LICCIARDI	1'51.347		1'51.347	1'52.650										
	BEL	Honda CBR600RR	30	246	21	245	9	246								

02/10/2016

These data/results cannot be reproduced, stored and/or transmitted in whole or in part by any manner of electronic, mechanical, photocopying, recording, broadcasting or otherwise now known or herein after developed without the previous express consent by the copyright owner, except for reproduction in daily press and regular printed publications on sale to the public within 60 days of the event related to those data/results and always provided that copyright symbol appears together as follows below.

© DORNA WSBK ORGANIZATION Srl 2016

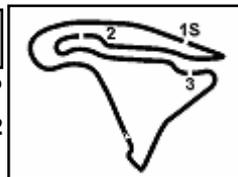
FICR PERUGIA TIMING



Official Tyre Supplier



Official Timekeeper



French Round, 30 September 1-2 October 2016

World Supersport - Race Winners

	2013	2014	2015	2016
01 Phillip Island GP Circuit	Sofuoglu K. (Tur) Kaw	Cluzel J. (Fra) Mva	Cluzel J. (Fra) Mva	Krummenacher R. (Sui) Kaw
02 Chang International			Wilairot R. (Tha) Hon	Cluzel J. (Fra) Mva
03 MotorLand Aragon	Foret F. (Fra) Kaw	Sofuoglu K. (Tur) Kaw	Sofuoglu K. (Tur) Kaw	Sofuoglu K. (Tur) Kaw
04 TT Circuit Assen	Lowes S. (Gbr) Yam	van der Mark M. (Ned) Hon	Sofuoglu K. (Tur) Kaw	Smith K. (Gbr) Hon
05 Imola Circuit	Sofuoglu K. (Tur) Kaw	Zanetti L. (Ita) Hon	Sofuoglu K. (Tur) Kaw	Sofuoglu K. (Tur) Kaw
06 Sepang International		van der Mark M. (Ned) Hon	Jacobsen P. (Usa) Hon	Badovini A. (Ita) Hon
07 Donington Park	Lowes S. (Gbr) Yam	van der Mark M. (Ned) Hon	Sofuoglu K. (Tur) Kaw	Sofuoglu K. (Tur) Kaw
08 Misano World Circuit		Cluzel J. (Fra) Mva	Cluzel J. (Fra) Mva	Sofuoglu K. (Tur) Kaw
09 Lausitzring				Sofuoglu K. (Tur) Kaw
10 Circuit de Nevers	Sofuoglu K. (Tur) Kaw	Cluzel J. (Fra) Mva	Jacobsen P. (Usa) Hon	Cluzel J. (Fra) Mva
11 Circuito de Jerez	Lowes S. (Gbr) Yam	van der Mark M. (Ned) Hon	Sofuoglu K. (Tur) Kaw	
12 Losail International		van der Mark M. (Ned) Hon	Smith K. (Gbr) Hon	

2016

- 5 K. Sofuoglu
- 2 J. Cluzel
- 1 A. Badovini
- 1 R. Krummenacher
- 1 K. Smith

ALL TIMES

- | | | |
|-------------------|-----------------|-------------------|
| 37 K. Sofuoglu | 5 C. Crutchlow | 1 P. Riba |
| 16 F. Foret | 4 J. Whitham | 1 W. Zeelenberg |
| 12 S. Charpentier | 4 K. Curtain | 1 G. Nannelli |
| 12 E. Laverty | 4 C. Vermeulen | 1 J. Vd Goorbergh |
| 12 J. Cluzel | 3 I. MacPherson | 1 L. Lanzi |
| 11 K. Muggeridge | 3 C. Kellner | 1 A. Badovini |
| 8 S. Lowes | 3 L. Scassa | 1 Y. Tiberio |
| 7 A. Pitt | 3 J. Lascorz | 1 M. Roccoli |
| 6 P. Casoli | 3 J. Rea | 1 M. Pirro |
| 6 K. Fujiwara | 2 R. Xaus | 1 G. Rea |
| 6 S. Chambon | 2 J. Brookes | 1 L. Zanetti |
| 6 J. Teuchert | 2 A. West | 1 R. Wilairot |
| 6 B. Parkes | 2 K. Smith | 1 R. |
| 6 C. Davies | 2 P. Jacobsen | Krummenacher |
| 6 M. van der Mark | 1 P. Bontempi | |

These data/results cannot be reproduced, stored and/or transmitted in whole or in part by any manner of electronic, mechanical, photocopying, recording, broadcasting or otherwise now known or herein after developed without the previous express consent by the copyright owner, except for reproduction in daily press and regular printed publications on sale to the public within 60 days of the event related to those data/results and always provided that copyright symbol appears together as follows below.

© DORNA WSBK ORGANIZATION Srl 2016

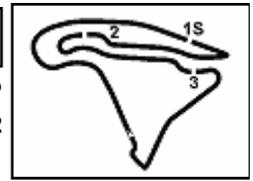
FICR PERUGIA TIMING



Official Tyre Supplier



Official Timekeeper



French Round, 30 September 1-2 October 2016

World Supersport - Team Standings

	February 28 PHILLIP ISLAND	March 13 BURIRAM	April 3 ARAGON	April 17 ASSEN	May 1 IMOLA	May 15 SEPANG	May 29 DONINGTON PARK	June 19 MISANO	September 18 LAUSITZRING	October 2 MAGNY-COURS	October 16 JEREZ	October 28 LOSAIL						
1 Kawasaki Puccetti Racing	300																	
SOFUOGLU Kenan	171		20	25	16	25	10	25	25	25								
KRUMMENACHER Randy	129	25	13	20	13		8	16	13	10	11							
2 MV Agusta Reparto Corse	160																	
CLUZEL Jules	116		25	13		20	9	8		16	25							
ZANETTI Lorenzo	44		8				3	6	11	9	7							
3 Honda World Supersport Team	109																	
JACOBSEN Patrick	109	11	16			16	13	20	20	13								
4 CIA Landlord Insurance Honda	108																	
SMITH Kyle	84		11	5	25	6	11	10		7	9							
BERGMAN Christoffer	15									8								
OKUBO Hikari	7						1	1	5									
STAPLEFORD Luke	2		2															
5 Gemar Balloons - Team Lorini	94																	
BADOVINI Ayrton	68				9	8	25	7		3	16							
WAHR Kevin	17		4	7		5			1									
SCOTT Glenn	7	4	3															
PINSACH Xavier	2										2							
6 GRT Racing Team	90																	
REA Gino	81	9	7		20		16	13	16									
WAGNER Aiden	9	6	1						2									
7 Bardahl Evan Bros. Honda Racing	75																	
CARICASULO Federico	75	20		9	5	9	6	5		11	10							
8 Race Department ATK#25	74																	
BALDOLINI Alex	74	10	10		11	13	7	9	10	4								
9 San Carlo Team Italia	70																	
BASSANI Axel	44			10	8	3			9	1	13							
ZACCONE Alessandro	26			11		11		4										
10 Team GoEleven	69																	
JEZEK Ondrej	36	8	6	2	7	10					3							
GAMARINO Christian	30	13		6	6		5											
MORCIANO Luigi	3								3									
11 Orelac Racing VerdNatura	47																	
KHAIRUDDIN Zulfahmi	46	3	9	8			20				6							
CALERO Nacho	1			1														
12 Kallio Racing	44																	
TUULI Niki	40									20	20							
SOOMER Hannes	4										4							
13 Schmidt Racing	36																	
TEROL Nicolas	31	5		16	3	7												
RYDE Kyle	5										5							
14 Profile Racing	31																	
STAPLEFORD Luke	31				4		2	11	8	5	1							
15 DS Junior Team	30																	
MYKHALCHYK Illia	30			3	10	4		3		2	8							
16 Tribeca Racing	16																	
WEST Anthony	16	16																
17 Team Factory Vamag	15																	
ROLFO Roberto	15	7			2	4	2											
18 Ranieri Med - SC Racing	7																	
RYDE Kyle	7			4	2	1												
19 Scuderia Maranga Racing	6																	
STIRPE Davide	6								6									

These data/results cannot be reproduced, stored and/or transmitted in whole or in part by any manner of electronic, mechanical, photocopying, recording, broadcasting or otherwise now known or herein after developed without the previous express consent by the copyright owner, except for reproduction in daily press and regular printed publications on sale to the public within 60 days of the event related to those data/results and always provided that copyright symbol appears together as follows below.

© DORNA WSBK ORGANIZATION Srl 2016

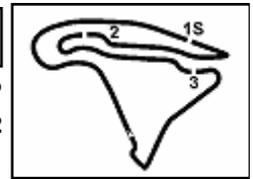
FICR PERUGIA TIMING



Official Tyre Supplier



Official Timekeeper



French Round, 30 September 1-2 October 2016

World Supersport - Team Standings

20 Yamaha Thailand Racing Team		5									
KRAISART Decha	5		5								
21 Phoenix Racing Suzuki		4									
MANFREDI Kevin	4							4			
22 AARK Racing		2									
PHILLIS Alex	2	2									
23 Landbridge Racing		1									
LEVY Mitch	1	1									
24 Team Yohann Moto Sport		1									
TANGRE Cédric	1				1						

These data/results cannot be reproduced, stored and/or transmitted in whole or in part by any manner of electronic, mechanical, photocopying, recording, broadcasting or otherwise now known or herein after developed without the previous express consent by the copyright owner, except for reproduction in daily press and regular printed publications on sale to the public within 60 days of the event related to those data/results and always provided that copyright symbol appears together as follows below.

© DORNA WSBK ORGANIZATION Srl 2016

FICR PERUGIA TIMING



Official Tyre Supplier



Official Timekeeper