

Lausitzring 4.265 m

1 / 2

German Round, 16-17-18 September 2016

World Supersport - Results Race

Laps 19 = 81,035 Km - Time Of Race 32'18.677 - Avg. 150,477 km/h

Pos	Race	Grid	No. Rider	Nat	Team	Bike	Class	LL	Gap	Fastest Lap	Speed	Qualifying		Ranking		
												Time	Speed	R	Tot	Pos
1	1	1	K. SOFUOGLU	TUR	Kawasaki Puccetti Racing	Kawasaki ZX-6R		19		1'41.162	250,5	1'40.778	246,5	25	171	1
2	2	66	N. TUULI	FIN	Kallio Racing	Yamaha YZF R6		19	1.757	1'41.035	251,7	1'41.337	246,5	20	20	19
3	6	16	J. CLUZEL	FRA	MV Agusta Reparto Corse	MV Agusta F3 675		19	4.712	1'41.472	254,0	1'41.647	245,9	16	91	4
4	9	2	P. JACOBSEN	USA	Honda World Supersport Team	Honda CBR600RR		19	12.174	1'41.866	255,2	1'41.954	249,9	13	109	3
5	11	64	F. CARICASULO	ITA	Bardahl Evan Bros. Honda Racing	Honda CBR600RR		19	13.195	1'41.444	249,3	1'42.071	246,5	11	65	8
6	5	21	R. KRUMMENACHER	SUI	Kawasaki Puccetti Racing	Kawasaki ZX-6R		19	13.820	1'41.493	254,6	1'41.609	245,9	10	118	2
7	7	87	L. ZANETTI	ITA	MV Agusta Reparto Corse	MV Agusta F3 675		19	14.653	1'41.802	253,4	1'41.673	251,1	9	37	11
8	4	71	C. BERGMAN	SWE	CIA Landlord Insurance Honda	Honda CBR600RR		19	18.096	1'41.828	249,9	1'41.605	244,8	8	15	22
9	12	111	K. SMITH	GBR	CIA Landlord Insurance Honda	Honda CBR600RR		19	22.721	1'41.880	254,0	1'42.444	245,9	7	75	6
10	20	78	H. OKUBO	JPN	CIA Landlord Insurance Honda	Honda CBR600RR		19	24.609	1'42.351	255,9	1'43.012	243,1	6	13	24
11	10	81	L. STAPLEFORD	GBR	Profile Racing	Triumph Daytona 675		19	24.914	1'42.307	251,7	1'42.023	247,6	5	32	13
12	16	25	A. BALDOLINI	ITA	Race Department ATK#25	MV Agusta F3 675		19	24.968	1'42.289	253,4	1'42.823	247,6	4	74	7
13	8	86	A. BADOVINI	ITA	Gemar Balloons - Team Lorini	Honda CBR600RR		19	25.049	1'42.365	254,0	1'41.870	249,3	3	52	9
14	14	55	I. MIKHALCHIK	UKR	DS Junior Team	Kawasaki ZX-6R	ESS	19	26.475	1'42.040	251,1	1'42.565	244,2	2	22	18
15	18	47	A. BASSANI	ITA	San Carlo Team Italia	Kawasaki ZX-6R	ESS	19	27.255	1'42.232	253,4	1'42.891	253,4	1	31	15
16	13	19	K. WAHR	GER	Gemar Balloons - Team Lorini	Honda CBR600RR		19	32.781	1'42.620	251,1	1'42.563	243,1		17	20
17	17	77	K. RYDE	GBR	Schmidt Racing	Kawasaki ZX-6R		19	32.860	1'42.715	252,8	1'42.839	249,9		7	27
18	19	44	R. ROLFO	ITA	Team Factory Vamag	MV Agusta F3 675		19	36.220	1'42.914	247,6	1'42.957	248,2		15	23
19	25	11	C. GAMARINO	ITA	Team GoEleven	Kawasaki ZX-6R		19	39.736	1'42.619	251,7	1'43.721	242,6		30	16
20	21	22	E. LAHTI	FIN	Team Suzuki Stoneline-Mayer	Suzuki GSX-R600		19	41.318	1'42.825	249,9	1'43.050	248,8			
21	23	38	H. SOOMER	EST	Kallio Racing	Yamaha YZF R6		19	45.273	1'43.322	249,9	1'43.307	244,2			
22	24	63	Z. KHAIRUDDIN	MAS	Orelac Racing VerdNatura	Kawasaki ZX-6R		19	45.407	1'42.887	254,0	1'43.339	246,5		40	10
23	22	65	M. CANDUCCI	ITA	GRT Racing Team	MV Agusta F3 675		19	49.586	1'42.249	254,0	1'43.058	251,7			
24	27	10	N. CALERO	ESP	Orelac Racing VerdNatura	Kawasaki ZX-6R		19	1'00.841	1'43.720	252,3	1'44.338	245,3		1	34
25	28	23	C. TANGRE	FRA	Team Yohann Moto Sport	Suzuki GSX-R600	ESS	19	1'02.586	1'44.202	244,8	1'44.518	239,9		1	33
26	32	6	D. STIRPE	ITA	Scuderia Maranga Racing	Kawasaki ZX-6R	ESS	19	1'03.171	1'44.115	251,7	1'45.348	249,3		6	28
27	31	12	C. GOBBI	ITA	VFT Racing	Yamaha YZF R6	ESS	19	1'12.385	1'44.402	252,3	1'45.234	244,2			
28	33	50	B. ORTT	CAN	WILSport Racedays Honda	Honda CBR600RR	ESS	19	1'31.475	1'45.843	243,7	1'46.133	240,4			
-----Not Classified-----																
RET	26	69	O. JEZEK	CZE	Team GoEleven	Kawasaki ZX-6R		15	4 Laps	1'43.908	248,2	1'44.045	248,2		33	12
RET	29	83	L. EPIS	AUS	Response RE Racing	Kawasaki ZX-6R		9	10 Laps	1'43.867	254,0	1'44.706	247,6			
RET	3	4	G. REA	GBR	GRT Racing Team	MV Agusta F3 675		8	11 Laps	1'41.358	251,1	1'41.470	247,6		81	5
RET	30	35	S. HILL	GBR	CIA Landlord Insurance Honda	Honda CBR600RR		4	15 Laps	1'49.566	247,0	1'45.012	242,6			
RET	15	61	A. ZACCONE	ITA	San Carlo Team Italia	Kawasaki ZX-6R	ESS	0				1'42.687	250,5		26	17

AIR	Humidity:	72%	Temp:	14°C
TRACK	Condition:	Dry	Temp:	20°C

Fastest Lap	8° Niki Tuuli	1'41.035	151,967	Km/h
Lap Record:	2007 K.Sofuoglu	1'41.946	150,610	Km/h
Best Lap	2016 K.Sofuoglu	1'40.778	152,350	Km/h

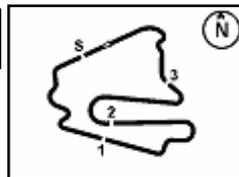
LAP LEADERS				
No. Rider	From	To	Laps	Total
66 N. TUULI	1	2	2	2
1 K. SOFUOGLU	3	19	17	17

TOTAL LEADER LAPS			
No. Rider	Laps	No. Rider	Laps
1 K. SOFUOGLU	74	86 A. BADOVINI	4
2 P. JACOBSEN	29	66 N. TUULI	2
63 Z. KHAIRUDDIN	9	4 G. REA	1
21 R. KRUMMENACHER	6	111 K. SMITH	1
64 F. CARICASULO	6		
13 A. WEST	4		
16 J. CLUZEL	4		

Start 18/09/2016 11:21 End 11:54 The results are provisional until the end of the time limit for protests and appeals and the completion of the technical checks.

These data/results cannot be reproduced, stored and/or transmitted in whole or in part by any manner of electronic, mechanical, photocopying, recording, broadcasting or otherwise now known or herein after developed without the previous express consent by the copyright owner, except for reproduction in daily press and regular printed publications on sale to the public within 60 days of the event related to those data/results and always provided that copyright symbol appears together as follows below.

© DORNA WSBK ORGANIZATION Srl 2016



German Round, 16-17-18 September 2016

World Supersport - Results Race

RACE HIGHLIGHTS

11.18.04		Warm-up Lap Start
11.21.13		Start
11.22.06	61 Zaccone	Crashed - Rider OK - Turn 8
11.23.10	61 Zaccone	Out
11.23.29		No Jump Start
11.24.17	35 Hill	Crashed - Turn 9
11.24.33	35 Hill	Re-joined
11.25.08		New Lap Record
11.28.35	65 Canducci	On the Gravel - Re-Joined - Turn 1
11.29.25	35 Hill	Entered Pits
11.30.21	35 Hill	Out
11.33.56	4 Rea	Technical Problem
11.35.16	4 Rea	Entered Pits
11.35.47	4 Rea	Out
11.37.10	83 Epis	Crashed - Rider OK - Turn 3
11.37.47	83 Epis	Out
11.47.26	69 Jezek	Entered Pits
11.48.00	69 Jezek	Out
11.54.56		End Of Session

18/09/2016 Start End The results are provisional until the end of the time limit for protests and appeals
11:21 11:54 and the completion of the technical checks.

These data/results cannot be reproduced, stored and/or transmitted in whole or in part by any manner of electronic, mechanical, photocopying, recording, broadcasting or otherwise now known or herein after developed without the previous express consent by the copyright owner, except for reproduction in daily press and regular printed publications on sale to the public within 60 days of the event related to those data/results and always provided that copyright symbol appears together as follows below.

© DORNA WSBK ORGANIZATION Srl 2016

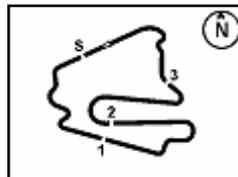
FKR PERUGIA TIMING



Official Tyre Supplier



Official Timekeeper



Lausitzring 4.265 m

1 / 3

German Round, 16-17-18 September 2016

World Supersport - Lap Chart Race

Pos	Lap																		
	1	2	3	4	5	6	7	8	9	10	11	12	13	14	15	16	17	18	19
1	66	66	1	1	1	1	1	1	1	1	1	1	1	1	1	1	1	1	1
2	1	1	66	66	66	66	66	66	66	66	66	66	66	66	66	66	66	66	66
3	16	16	16	16	16	16	16	16	16	16	16	16	16	16	16	16	16	16	16
4	71	71	71	71	71	21	21	21	21	21	21	21	21	21	21	21	21	2	2
5	4	4	4	21	21	71	71	71	71	71	71	64	64	64	64	64	64	64	64
6	21	21	21	4	4	4	4	64	64	64	64	71	71	71	2	2	2	21	21
7	64	64	64	64	64	64	64	2	2	2	2	2	2	2	71	87	87	87	87
8	2	87	2	2	2	2	2	87	87	87	87	87	87	87	87	71	71	71	71
9	87	2	87	87	87	87	87	86	86	81	111	111	111	111	81	111	111	111	111
10	86	19	19	19	86	86	86	81	111	111	81	81	81	81	111	81	86	81	78
11	19	86	86	86	19	19	81	78	81	78	25	25	25	25	86	81	86	81	81
12	111	111	111	111	81	81	78	25	25	25	78	78	78	78	86	25	25	78	25
13	81	81	81	81	111	78	19	111	78	86	86	86	86	86	78	78	78	25	86
14	78	78	78	78	78	111	25	19	19	19	19	19	19	19	19	55	55	55	55
15	77	77	25	25	25	25	111	47	47	55	47	47	47	47	55	19	47	47	47
16	25	25	77	77	77	47	47	11	11	47	55	55	55	55	47	47	19	19	19
17	47	47	47	47	47	77	77	77	55	11	11	11	11	77	77	77	77	77	77
18	55	22	65	65	11	11	11	55	77	77	77	77	77	11	11	44	44	44	44
19	22	65	11	11	44	44	55	44	22	22	22	22	22	44	44	11	11	11	11
20	65	11	44	44	22	55	44	22	44	44	44	44	44	22	22	22	22	22	22
21	11	44	22	22	55	22	22	63	63	63	63	63	63	63	63	63	63	63	38
22	44	63	63	63	63	63	63	38	38	38	38	38	38	38	38	38	38	38	63
23	38	55	55	55	38	38	38	69	65	65	65	65	65	65	65	65	65	65	65
24	63	38	38	38	69	69	69	65	83	10	10	10	10	10	10	10	10	10	10
25	69	69	69	69	83	83	83	83	69	69	69	69	23	23	23	23	23	23	23
26	83	83	83	83	6	10	65	10	10	23	23	23	69	6	6	6	6	6	6
27	23	23	23	6	10	65	10	6	6	6	6	6	6	12	12	12	12	12	12
28	6	6	6	23	23	6	6	23	12	12	12	12	12	69	69	50	50	50	50
29	12	12	10	10	65	23	23	12	23	50	50	50	50	50	50				
30	10	10	12	12	12	12	12	50	50										
31	35	50	50	50	50	50	50	4											
32	50	35	35	35															

Final Result		
1	1 K. SOFUOGLU	Laps 19
2	66 N. TUULI	1.757
3	16 J. CLUZEL	4.712
4	2 P. JACOBSEN	12.174
5	64 F. CARICASULO	13.195
6	21 R. KRUMMENACHER	13.820
7	87 L. ZANETTI	14.653
8	71 C. BERGMAN	18.096
9	111 K. SMITH	22.721
10	78 H. OKUBO	24.609
11	81 L. STAPLEFORD	24.914
12	25 A. BALDOLINI	24.968
13	86 A. BADOVINI	25.049
14	55 I. MIKHALCHIK	26.475
15	47 A. BASSANI	27.255
16	19 K. WAHR	32.781
17	77 K. RYDE	32.860
18	44 R. ROLFO	36.220
19	11 C. GAMARINO	39.736
20	22 E. LAHTI	41.318
21	38 H. SOOMER	45.273
22	63 Z. KHAIRUDDIN	45.407
23	65 M. CANDUCCI	49.586
24	10 N. CALERO	1'00.841
25	23 C. TANGRE	1'02.586
26	6 D. STIRPE	1'03.171
27	12 C. GOBBI	1'12.385
28	50 B. ORTT	1'31.475
RET	69 O. JEZEK	4 Laps
RET	83 L. EPIS	10 Laps
RET	4 G. REA	11 Laps
RET	35 S. HILL	15 Laps
RET	61 A. ZACCONE	

These data/results cannot be reproduced, stored and/or transmitted in whole or in part by any manner of electronic, mechanical, photocopying, recording, broadcasting or otherwise now known or herein after developed without the previous express consent by the copyright owner, except for reproduction in daily press and regular printed publications on sale to the public within 60 days of the event related to those data/results and always provided that copyright symbol appears together as follows below.

© DORNA WSBK ORGANIZATION Srl 2016

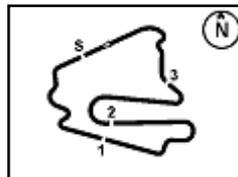
FICR PERUGIA TIMING



Official Tyre Supplier



Official Timekeeper



German Round, 16-17-18 September 2016

World Supersport - Lap Chart Race

Lausitzring 4.265 m

2 / 3

Lap 1

1	66 N. Tuuli (FIN)	
2	1 K. Sofuoglu (TUR)	0.326
3	16 J. Cluzel (FRA)	0.493
4	71 C. Bergman (SWE)	0.791
5	4 G. Rea (GBR)	1.701
6	21 R. Krummenacher (SU)	1.873
7	64 F. Caricasulo (ITA)	2.002
8	2 P. Jacobsen (USA)	2.327
9	87 L. Zanetti (ITA)	2.340
10	86 A. Badovini (ITA)	2.662
11	19 K. Wahr (GER)	2.916
12	111 K. Smith (GBR)	3.972
13	81 L. Stapleford (GBR)	4.118
14	78 H. Okubo (JPN)	4.360
15	77 K. Ryde (GBR)	4.684
16	25 A. Baldolini (ITA)	4.781
17	47 A. Bassani (ITA)	5.407
18	55 I. Mikhailchik (UKR)	5.530
19	22 E. Lahti (FIN)	5.622
20	65 M. Canducci (ITA)	5.780
21	11 C. Gamarino (ITA)	5.864
22	44 R. Rolfo (ITA)	6.225
23	38 H. Soomer (EST)	6.439
24	63 Z. Khairuddin (MAS)	6.605
25	69 O. Jezek (CZE)	7.041
26	83 L. Epis (AUS)	7.147
27	23 C. Tangre (FRA)	7.565
28	6 D. Stirpe (ITA)	7.768
29	12 C. Gobbi (ITA)	8.040
30	10 N. Calero (ESP)	8.833
31	35 S. Hill (GBR)	9.429
32	50 B. Ortt (CAN)	9.853

Lap 2

1	66 N. Tuuli (FIN)	
2	1 K. Sofuoglu (TUR)	0.265
3	16 J. Cluzel (FRA)	0.832
4	71 C. Bergman (SWE)	1.075
5	4 G. Rea (GBR)	2.241
6	21 R. Krummenacher (SU)	2.517
7	64 F. Caricasulo (ITA)	2.647
8	87 L. Zanetti (ITA)	3.152
9	2 P. Jacobsen (USA)	3.207
10	19 K. Wahr (GER)	3.934
11	86 A. Badovini (ITA)	4.155
12	111 K. Smith (GBR)	4.972
13	81 L. Stapleford (GBR)	5.131
14	78 H. Okubo (JPN)	5.487
15	77 K. Ryde (GBR)	6.410
16	25 A. Baldolini (ITA)	6.659
17	47 A. Bassani (ITA)	6.808
18	22 E. Lahti (FIN)	7.263
19	65 M. Canducci (ITA)	7.912
20	11 C. Gamarino (ITA)	8.370
21	44 R. Rolfo (ITA)	8.836
22	63 Z. Khairuddin (MAS)	9.179
23	55 I. Mikhailchik (UKR)	9.682
24	38 H. Soomer (EST)	9.718
25	69 O. Jezek (CZE)	10.399
26	83 L. Epis (AUS)	10.434
27	23 C. Tangre (FRA)	11.013
28	6 D. Stirpe (ITA)	11.249
29	12 C. Gobbi (ITA)	11.501
30	10 N. Calero (ESP)	11.785
31	50 B. Ortt (CAN)	15.026
32	35 S. Hill (GBR)	59.200

Lap 3

1	1 K. Sofuoglu (TUR)	
2	66 N. Tuuli (FIN)	0.298
3	16 J. Cluzel (FRA)	0.667
4	71 C. Bergman (SWE)	1.281
5	4 G. Rea (GBR)	2.484
6	21 R. Krummenacher (SU)	2.664
7	64 F. Caricasulo (ITA)	3.292

8	2 P. Jacobsen (USA)	4.127
9	87 L. Zanetti (ITA)	4.504
10	19 K. Wahr (GER)	4.784
11	86 A. Badovini (ITA)	4.868
12	111 K. Smith (GBR)	5.706
13	81 L. Stapleford (GBR)	5.860
14	78 H. Okubo (JPN)	6.196
15	25 A. Baldolini (ITA)	7.604
16	77 K. Ryde (GBR)	8.046
17	47 A. Bassani (ITA)	8.197
18	65 M. Canducci (ITA)	9.403
19	11 C. Gamarino (ITA)	9.514
20	44 R. Rolfo (ITA)	10.157
21	22 E. Lahti (FIN)	10.510
22	63 Z. Khairuddin (MAS)	10.542
23	55 I. Mikhailchik (UKR)	10.762
24	38 H. Soomer (EST)	11.270
25	69 O. Jezek (CZE)	12.872
26	83 L. Epis (AUS)	13.222
27	23 C. Tangre (FRA)	13.445
28	6 D. Stirpe (ITA)	13.594
29	10 N. Calero (ESP)	13.970
30	12 C. Gobbi (ITA)	14.133
31	50 B. Ortt (CAN)	20.117
32	35 S. Hill (GBR)	106.996

Lap 4

1	1 K. Sofuoglu (TUR)	
2	66 N. Tuuli (FIN)	0.221
3	16 J. Cluzel (FRA)	1.048
4	71 C. Bergman (SWE)	1.831
5	21 R. Krummenacher (SU)	3.267
6	4 G. Rea (GBR)	3.656
7	64 F. Caricasulo (ITA)	3.956
8	2 P. Jacobsen (USA)	4.901
9	87 L. Zanetti (ITA)	5.584
10	19 K. Wahr (GER)	6.177
11	86 A. Badovini (ITA)	6.229
12	111 K. Smith (GBR)	7.526
13	81 L. Stapleford (GBR)	7.723
14	78 H. Okubo (JPN)	7.991
15	25 A. Baldolini (ITA)	8.713
16	77 K. Ryde (GBR)	9.676
17	47 A. Bassani (ITA)	9.843
18	65 M. Canducci (ITA)	10.374
19	11 C. Gamarino (ITA)	10.855
20	44 R. Rolfo (ITA)	12.005
21	22 E. Lahti (FIN)	12.903
22	63 Z. Khairuddin (MAS)	13.022
23	55 I. Mikhailchik (UKR)	13.331
24	38 H. Soomer (EST)	13.581
25	69 O. Jezek (CZE)	15.551
26	83 L. Epis (AUS)	15.899
27	6 D. Stirpe (ITA)	17.076
28	23 C. Tangre (FRA)	17.370
29	10 N. Calero (ESP)	17.504
30	12 C. Gobbi (ITA)	17.694
31	50 B. Ortt (CAN)	25.373
32	35 S. Hill (GBR)	

Lap 5

1	1 K. Sofuoglu (TUR)	
2	66 N. Tuuli (FIN)	0.216
3	16 J. Cluzel (FRA)	1.441
4	71 C. Bergman (SWE)	2.957
5	21 R. Krummenacher (SU)	3.598
6	4 G. Rea (GBR)	4.308
7	64 F. Caricasulo (ITA)	4.737
8	2 P. Jacobsen (USA)	5.605
9	87 L. Zanetti (ITA)	6.224
10	86 A. Badovini (ITA)	7.738
11	19 K. Wahr (GER)	8.100
12	81 L. Stapleford (GBR)	9.035
13	111 K. Smith (GBR)	9.316
14	78 H. Okubo (JPN)	9.399
15	25 A. Baldolini (ITA)	9.902

16	77 K. Ryde (GBR)	12.076
17	47 A. Bassani (ITA)	12.289
18	11 C. Gamarino (ITA)	12.528
19	44 R. Rolfo (ITA)	14.373
20	22 E. Lahti (FIN)	15.589
21	55 I. Mikhailchik (UKR)	15.647
22	63 Z. Khairuddin (MAS)	15.840
23	38 H. Soomer (EST)	16.088
24	69 O. Jezek (CZE)	18.564
25	83 L. Epis (AUS)	18.604
26	6 D. Stirpe (ITA)	20.301
27	10 N. Calero (ESP)	20.382
28	23 C. Tangre (FRA)	20.834
29	65 M. Canducci (ITA)	20.958
30	12 C. Gobbi (ITA)	21.194
31	50 B. Ortt (CAN)	30.553

Lap 6

1	1 K. Sofuoglu (TUR)	
2	66 N. Tuuli (FIN)	0.503
3	16 J. Cluzel (FRA)	1.541
4	21 R. Krummenacher (SU)	3.727
5	71 C. Bergman (SWE)	3.919
6	4 G. Rea (GBR)	4.294
7	64 F. Caricasulo (ITA)	4.809
8	2 P. Jacobsen (USA)	6.255
9	87 L. Zanetti (ITA)	6.677
10	86 A. Badovini (ITA)	8.881
11	19 K. Wahr (GER)	9.611
12	81 L. Stapleford (GBR)	10.153
13	78 H. Okubo (JPN)	10.475
14	111 K. Smith (GBR)	10.713
15	25 A. Baldolini (ITA)	10.965
16	47 A. Bassani (ITA)	13.724
17	77 K. Ryde (GBR)	13.911
18	11 C. Gamarino (ITA)	14.334
19	44 R. Rolfo (ITA)	16.048
20	55 I. Mikhailchik (UKR)	16.315
21	22 E. Lahti (FIN)	17.348
22	63 Z. Khairuddin (MAS)	17.602
23	38 H. Soomer (EST)	18.048
24	69 O. Jezek (CZE)	21.100
25	83 L. Epis (AUS)	21.182
26	10 N. Calero (ESP)	23.464
27	65 M. Canducci (ITA)	23.471
28	6 D. Stirpe (ITA)	23.976
29	23 C. Tangre (FRA)	24.346
30	12 C. Gobbi (ITA)	24.477
31	50 B. Ortt (CAN)	35.408

Lap 7

1	1 K. Sofuoglu (TUR)	
2	66 N. Tuuli (FIN)	0.898
3	16 J. Cluzel (FRA)	1.762
4	21 R. Krummenacher (SU)	4.125
5	71 C. Bergman (SWE)	4.555
6	4 G. Rea (GBR)	4.809
7	64 F. Caricasulo (ITA)	5.363
8	2 P. Jacobsen (USA)	6.999
9	87 L. Zanetti (ITA)	7.447
10	86 A. Badovini (ITA)	10.038
11	81 L. Stapleford (GBR)	11.164
12	78 H. Okubo (JPN)	11.530
13	19 K. Wahr (GER)	11.918
14	25 A. Baldolini (ITA)	12.044
15	111 K. Smith (GBR)	12.168
16	47 A. Bassani (ITA)	15.649
17	77 K. Ryde (GBR)	15.736
18	11 C. Gamarino (ITA)	16.041
19	55 I. Mikhailchik (UKR)	17.374
20	44 R. Rolfo (ITA)	18.731
21	22 E. Lahti (FIN)	19.554
22	63 Z. Khairuddin (MAS)	19.656
23	38 H. Soomer (EST)	20.301
24	69 O. Jezek (CZE)	23.740
25	83 L. Epis (AUS)	23.873

Lap 8

1	1 K. Sofuoglu (TUR)	
2	66 N. Tuuli (FIN)	0.544
3	16 J. Cluzel (FRA)	2.147
4	21 R. Krummenacher (SU)	4.750
5	71 C. Bergman (SWE)	5.383
6	64 F. Caricasulo (ITA)	6.002
7	2 P. Jacobsen (USA)	8.225
8	87 L. Zanetti (ITA)	8.539
9	86 A. Badovini (ITA)	11.325
10	81 L. Stapleford (GBR)	12.365
11	78 H. Okubo (JPN)	12.676
12	25 A. Baldolini (ITA)	12.944
13	111 K. Smith (GBR)	13.205
14	19 K. Wahr (GER)	13.692
15	47 A. Bassani (ITA)	17.626
16	11 C. Gamarino (ITA)	18.048
17	77 K. Ryde (GBR)	18.238
18	55 I. Mikhailchik (UKR)	18.383
19	44 R. Rolfo (ITA)	20.700
20	22 E. Lahti (FIN)	21.189
21	63 Z. Khairuddin (MAS)	21.714
22	38 H. Soomer (EST)	22.781
23	69 O. Jezek (CZE)	26.968
24	65 M. Canducci (ITA)	27.160
25	83 L. Epis (AUS)	27.168
26	10 N. Calero (ESP)	28.443
27	6 D. Stirpe (ITA)	31.045
28	23 C. Tangre (FRA)	31.302
29	12 C. Gobbi (ITA)	31.431
30	50 B. Ortt (CAN)	45.172
31	4 G. Rea (GBR)	54.051

Lap 9

1	1 K. Sofuoglu (TUR)	
2	66 N. Tuuli (FIN)	0.111
3	16 J. Cluzel (FRA)	2.407
4	21 R. Krummenacher (SU)	5.245
5	71 C. Bergman (SWE)	5.825
6	64 F. Caricasulo (ITA)	6.297
7	2 P. Jacobsen (USA)	8.932
8	87 L. Zanetti (ITA)	9.346
9	86 A. Badovini (ITA)	13.162
10	111 K. Smith (GBR)	13.614
11	81 L. Stapleford (GBR)	14.077
12	25 A. Baldolini (ITA)	14.342
13	78 H. Okubo (JPN)	14.510
14	19 K. Wahr (GER)	14.970
15	47 A. Bassani (ITA)	19.605
16	11 C. Gamarino (ITA)	19.818
17	55 I. Mikhailchik (UKR)	20.139
18	77 K. Ryde (GBR)	20.383
19	22 E. Lahti (FIN)	22.543
20	44 R. Rolfo (ITA)	22.873
21	63 Z. Khairuddin (MAS)	23.130
22	38 H. Soomer (EST)	24.800
23	65 M. Canducci (ITA)	29.980
24	83 L. Epis (AUS)	30.695
25	69 O. Jezek (CZE)	31.306
26	10 N. Calero (ESP)	31.554
27	6 D. Stirpe (ITA)	35.011
28	12 C. Gobbi (ITA)	35.193
29	23 C. Tangre (FRA)	35.634
30	50 B. Ortt (CAN)	49.597

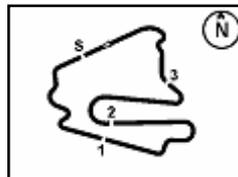
Lap 10

1	1 K. Sofuoglu (TUR)	
2	66 N. Tuuli (FIN)	0.346
3	16 J. Cluzel (FRA)	2.930

These data/results cannot be reproduced, stored and/or transmitted in whole or in part by any manner of electronic, mechanical, photocopying, recording, broadcasting or otherwise now known or herein after developed without the previous express consent by the copyright owner, except for reproduction in daily press and regular printed publications on sale to the public within 60 days of the event related to those data/results and always provided that copyright symbol appears together as follows below.

© DORNA WSBK ORGANIZATION Srl 2016





German Round, 16-17-18 September 2016

World Supersport - Lap Chart Race

Lausitzring 4.265 m

3 / 3

4	21 R. Krummenacher (SU)	5.734	18	77 K. Ryde (GBR)	25.341
5	71 C. Bergman (SWE)	6.800	19	22 E. Lahti (FIN)	27.234
6	64 F. Caricasulo (ITA)	7.070	20	44 R. Rolfo (ITA)	27.664
7	2 P. Jacobsen (USA)	9.979	21	63 Z. Khairuddin (MAS)	29.022
8	87 L. Zanetti (ITA)	10.390	22	38 H. Soomer (EST)	31.886
9	81 L. Stapleford (GBR)	15.417	23	65 M. Canducci (ITA)	36.529
10	111 K. Smith (GBR)	15.637	24	10 N. Calero (ESP)	42.139
11	78 H. Okubo (JPN)	16.169	25	69 O. Jezek (CZE)	44.247
12	25 A. Baldolini (ITA)	16.211	26	23 C. Tangre (FRA)	45.951
13	86 A. Badovini (ITA)	16.364	27	6 D. Stirpe (ITA)	46.507
14	19 K. Wahr (GER)	16.758	28	12 C. Gobbi (ITA)	46.749
15	55 I. Mikhailchik (UKR)	21.237	29	50 B. Ort (CAN)	1'04.156
16	47 A. Bassani (ITA)	21.513			
17	11 C. Gamarino (ITA)	22.015			
18	77 K. Ryde (GBR)	22.197			
19	22 E. Lahti (FIN)	24.417			
20	44 R. Rolfo (ITA)	24.942			
21	63 Z. Khairuddin (MAS)	25.315			
22	38 H. Soomer (EST)	27.143			
23	65 M. Canducci (ITA)	31.895			
24	10 N. Calero (ESP)	35.495			
25	69 O. Jezek (CZE)	36.055			
26	23 C. Tangre (FRA)	39.761			
27	6 D. Stirpe (ITA)	39.964			
28	12 C. Gobbi (ITA)	40.034			
29	50 B. Ort (CAN)	55.157			

1	1 K. Sofuoglu (TUR)		16	19 K. Wahr (GER)	28.521
2	66 N. Tuuli (FIN)	0.311	17	77 K. Ryde (GBR)	29.745
3	16 J. Cluzel (FRA)	3.983	18	44 R. Rolfo (ITA)	34.201
4	21 R. Krummenacher (SU)	9.542	19	11 C. Gamarino (ITA)	35.184
5	64 F. Caricasulo (ITA)	10.331	20	22 E. Lahti (FIN)	36.531
6	2 P. Jacobsen (USA)	11.927	21	63 Z. Khairuddin (MAS)	40.474
7	71 C. Bergman (SWE)	11.959	22	38 H. Soomer (EST)	41.674
8	87 L. Zanetti (ITA)	12.422	23	65 M. Canducci (ITA)	45.337
9	81 L. Stapleford (GBR)	19.420	24	10 N. Calero (ESP)	56.122
10	111 K. Smith (GBR)	19.701	25	23 C. Tangre (FRA)	58.312
11	25 A. Baldolini (ITA)	20.116	26	6 D. Stirpe (ITA)	58.988
12	86 A. Badovini (ITA)	20.234	27	12 C. Gobbi (ITA)	1'02.192
13	78 H. Okubo (JPN)	20.717	28	50 B. Ort (CAN)	1'23.976
14	19 K. Wahr (GER)	23.654			
15	55 I. Mikhailchik (UKR)	25.568			
16	47 A. Bassani (ITA)	25.894			

Lap 13

1	1 K. Sofuoglu (TUR)		16	55 I. Mikhailchik (UKR)	24.044
2	66 N. Tuuli (FIN)	0.588	17	11 C. Gamarino (ITA)	26.522
3	16 J. Cluzel (FRA)	3.407	18	77 K. Ryde (GBR)	26.550
4	21 R. Krummenacher (SU)	7.743	19	22 E. Lahti (FIN)	28.925
5	64 F. Caricasulo (ITA)	9.706	20	44 R. Rolfo (ITA)	29.120
6	71 C. Bergman (SWE)	10.059	21	63 Z. Khairuddin (MAS)	30.972
7	2 P. Jacobsen (USA)	11.398	22	38 H. Soomer (EST)	33.770
8	87 L. Zanetti (ITA)	11.870	23	65 M. Canducci (ITA)	38.206
9	111 K. Smith (GBR)	17.797	24	10 N. Calero (ESP)	45.471
10	81 L. Stapleford (GBR)	18.098	25	23 C. Tangre (FRA)	48.435
11	25 A. Baldolini (ITA)	18.620	26	69 O. Jezek (CZE)	48.820
12	78 H. Okubo (JPN)	18.787	27	6 D. Stirpe (ITA)	49.132
13	86 A. Badovini (ITA)	18.933	28	12 C. Gobbi (ITA)	49.447
14	19 K. Wahr (GER)	20.392	29	50 B. Ort (CAN)	1'08.008
15	47 A. Bassani (ITA)	23.905			

Lap 18

1	1 K. Sofuoglu (TUR)		15	47 A. Bassani (ITA)	27.024
2	66 N. Tuuli (FIN)	1.192	16	19 K. Wahr (GER)	30.803
3	16 J. Cluzel (FRA)	4.854	17	77 K. Ryde (GBR)	31.520
4	2 P. Jacobsen (USA)	12.855	18	44 R. Rolfo (ITA)	35.372
5	64 F. Caricasulo (ITA)	13.122	19	11 C. Gamarino (ITA)	37.235
6	21 R. Krummenacher (SU)	13.422	20	22 E. Lahti (FIN)	38.935
7	87 L. Zanetti (ITA)	13.645	21	63 Z. Khairuddin (MAS)	43.127
8	71 C. Bergman (SWE)	16.608	22	38 H. Soomer (EST)	43.699
9	111 K. Smith (GBR)	22.088	23	65 M. Canducci (ITA)	46.956
10	81 L. Stapleford (GBR)	23.800	24	10 N. Calero (ESP)	58.531
11	86 A. Badovini (ITA)	24.008	25	23 C. Tangre (FRA)	1'00.683
12	78 H. Okubo (JPN)	24.095	26	6 D. Stirpe (ITA)	1'00.923
13	25 A. Baldolini (ITA)	24.389	27	12 C. Gobbi (ITA)	1'06.792
14	55 I. Mikhailchik (UKR)	26.537	28	50 B. Ort (CAN)	1'27.596
15	47 A. Bassani (ITA)	27.024			

Lap 11

1	1 K. Sofuoglu (TUR)		17	11 C. Gamarino (ITA)	23.361
2	66 N. Tuuli (FIN)	0.253	18	77 K. Ryde (GBR)	23.720
3	16 J. Cluzel (FRA)	3.228	19	22 E. Lahti (FIN)	25.690
4	21 R. Krummenacher (SU)	6.253	20	44 R. Rolfo (ITA)	26.254
5	71 C. Bergman (SWE)	7.562	21	63 Z. Khairuddin (MAS)	27.323
6	64 F. Caricasulo (ITA)	7.753	22	38 H. Soomer (EST)	29.634
7	2 P. Jacobsen (USA)	10.542	23	65 M. Canducci (ITA)	34.083
8	87 L. Zanetti (ITA)	10.921	24	10 N. Calero (ESP)	38.941
9	111 K. Smith (GBR)	16.361	25	69 O. Jezek (CZE)	40.362
10	81 L. Stapleford (GBR)	16.760	26	23 C. Tangre (FRA)	43.085
11	25 A. Baldolini (ITA)	17.064	27	6 D. Stirpe (ITA)	43.275
12	78 H. Okubo (JPN)	17.528	28	12 C. Gobbi (ITA)	43.444
13	86 A. Badovini (ITA)	17.738	29	50 B. Ort (CAN)	59.798
14	19 K. Wahr (GER)	18.136			
15	47 A. Bassani (ITA)	22.143			
16	55 I. Mikhailchik (UKR)	22.425			

Lap 16

1	1 K. Sofuoglu (TUR)		14	55 I. Mikhailchik (UKR)	25.907
2	66 N. Tuuli (FIN)	0.330	15	19 K. Wahr (GER)	25.960
3	16 J. Cluzel (FRA)	4.456	16	47 A. Bassani (ITA)	26.170
4	21 R. Krummenacher (SU)	10.627	17	77 K. Ryde (GBR)	28.652
5	64 F. Caricasulo (ITA)	11.189	18	44 R. Rolfo (ITA)	32.597
6	2 P. Jacobsen (USA)	11.863	19	11 C. Gamarino (ITA)	32.891
7	87 L. Zanetti (ITA)	12.946	20	22 E. Lahti (FIN)	34.291
8	71 C. Bergman (SWE)	13.247	21	63 Z. Khairuddin (MAS)	37.962
9	111 K. Smith (GBR)	20.507	22	38 H. Soomer (EST)	39.719
10	81 L. Stapleford (GBR)	20.824	23	65 M. Canducci (ITA)	43.713
11	86 A. Badovini (ITA)	21.158	24	10 N. Calero (ESP)	53.479
12	25 A. Baldolini (ITA)	21.592	25	23 C. Tangre (FRA)	56.166
13	78 H. Okubo (JPN)	21.800	26	6 D. Stirpe (ITA)	56.770
14	55 I. Mikhailchik (UKR)	25.907	27	12 C. Gobbi (ITA)	58.141
15	19 K. Wahr (GER)	25.960	28	50 B. Ort (CAN)	1'19.808

Lap 14

1	1 K. Sofuoglu (TUR)		16	55 I. Mikhailchik (UKR)	25.020
2	66 N. Tuuli (FIN)	0.583	17	77 K. Ryde (GBR)	27.268
3	16 J. Cluzel (FRA)	3.729	18	11 C. Gamarino (ITA)	29.141
4	21 R. Krummenacher (SU)	8.639	19	44 R. Rolfo (ITA)	30.328
5	64 F. Caricasulo (ITA)	10.064	20	22 E. Lahti (FIN)	30.585
6	71 C. Bergman (SWE)	11.001	21	63 Z. Khairuddin (MAS)	33.678
7	2 P. Jacobsen (USA)	11.749	22	38 H. Soomer (EST)	35.862
8	87 L. Zanetti (ITA)	12.256	23	65 M. Canducci (ITA)	40.492
9	111 K. Smith (GBR)	18.682	24	10 N. Calero (ESP)	48.278
10	81 L. Stapleford (GBR)	18.964	25	23 C. Tangre (FRA)	51.222
11	25 A. Baldolini (ITA)	19.347	26	6 D. Stirpe (ITA)	51.886
12	78 H. Okubo (JPN)	19.527	27	12 C. Gobbi (ITA)	52.206
13	86 A. Badovini (ITA)	19.660	28	69 O. Jezek (CZE)	54.804
14	19 K. Wahr (GER)	22.063	29	50 B. Ort (CAN)	1'11.887
15	47 A. Bassani (ITA)	24.863			

Lap 17

1	1 K. Sofuoglu (TUR)		14	55 I. Mikhailchik (UKR)	26.468
2	66 N. Tuuli (FIN)	0.725	15	47 A. Bassani (ITA)	26.755
3	16 J. Cluzel (FRA)	4.788			
4	21 R. Krummenacher (SU)	11.846			
5	64 F. Caricasulo (ITA)	11.987			
6	2 P. Jacobsen (USA)	12.113			
7	87 L. Zanetti (ITA)	13.056			
8	71 C. Bergman (SWE)	14.911			
9	111 K. Smith (GBR)	21.444			
10	86 A. Badovini (ITA)	22.494			
11	81 L. Stapleford (GBR)	22.549			
12	25 A. Baldolini (ITA)	22.775			
13	78 H. Okubo (JPN)	22.854			

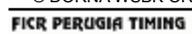
Lap 15

Lap 12

1	1 K. Sofuoglu (TUR)		16	55 I. Mikhailchik (UKR)	23.168
2	66 N. Tuuli (FIN)	0.272	17	11 C. Gamarino (ITA)	25.019
3	16 J. Cluzel (FRA)	3.506			
4	21 R. Krummenacher (SU)	7.047			
5	64 F. Caricasulo (ITA)	8.572			
6	71 C. Bergman (SWE)	8.583			
7	2 P. Jacobsen (USA)	11.131			
8	87 L. Zanetti (ITA)	11.450			
9	111 K. Smith (GBR)	17.099			
10	81 L. Stapleford (GBR)	17.442			
11	25 A. Baldolini (ITA)	17.791			
12	78 H. Okubo (JPN)	18.180			
13	86 A. Badovini (ITA)	18.369			
14	19 K. Wahr (GER)	19.140			
15	47 A. Bassani (ITA)	23.008			

These data/results cannot be reproduced, stored and/or transmitted in whole or in part by any manner of electronic, mechanical, photocopying, recording, broadcasting or otherwise now known or herein after developed without the previous express consent by the copyright owner, except for reproduction in daily press and regular printed publications on sale to the public within 60 days of the event related to those data/results and always provided that copyright symbol appears together as follows below.

© DORNA WSBK ORGANIZATION Srl 2016



German Round, 16-17-18 September 2016

World Supersport - Best Sector & Speed Race

Lausitzring 4.265 m

Results

Pos	Driver	Team	Laps
1	1 K. SOFUOGLU	Kawasaki ZX-6R	19
2	66 N. TUULI	Yamaha YZF R6	1.757
3	16 J. CLUZEL	MV Austa F3 675	4.712
4	2 P. JACOBSEN	Honda CBR600RR	12.174
5	64 F. CARICASULO	Honda CBR600RR	13.195
6	21 R. KRUMMENACHER	Kawasaki ZX-6R	13.820
7	87 L. ZANETTI	MV Austa F3 675	14.653
8	71 C. BERGMAN	Honda CBR600RR	18.096
9	111 K. SMITH	Honda CBR600RR	22.721
10	78 H. OKUBO	Honda CBR600RR	24.609
11	81 L. STAPLEFORD	Triumph Daytona 675	24.914
12	25 A. BALDOLINI	MV Austa F3 675	24.968
13	86 A. BADOVINI	Honda CBR600RR	25.049
14	55 I. MIKHALCHIK	Kawasaki ZX-6R	26.475
15	47 A. BASSANI	Kawasaki ZX-6R	27.255
16	19 K. WAHR	Honda CBR600RR	32.781
17	77 K. RYDE	Kawasaki ZX-6R	32.860
18	44 R. ROLFO	MV Austa F3 675	36.220
19	11 C. GAMARINO	Kawasaki ZX-6R	39.736
20	22 E. LAHTI	Suzuki GSX-R600	41.318
21	38 H. SOOMER	Yamaha YZF R6	45.273
22	63 Z. KHAIRUDDIN	Kawasaki ZX-6R	45.407
23	65 M. CANDUCCI	MV Austa F3 675	49.586
24	10 N. CALERO	Kawasaki ZX-6R	1'00.841
25	23 C. TANGRE	Suzuki GSX-R600	1'02.586
26	6 D. STIRPE	Kawasaki ZX-6R	1'03.171
27	12 C. GOBBI	Yamaha YZF R6	1'12.385
28	50 B. ORTT	Honda CBR600RR	1'31.475
RET	69 O. JEZEK	Kawasaki ZX-6R	4 Laps
RET	83 L. EPIS	Kawasaki ZX-6R	10 Laps
RET	4 G. REA	MV Austa F3 675	11 Laps
RET	35 S. HILL	Honda CBR600RR	15 Laps
RET	61 A. ZACCONE	Kawasaki ZX-6R	

Best Sector & Speed

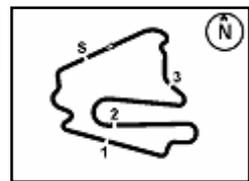
Pos	Driver	Team	Time
1	78 H. OKUBO	Honda CBR600RR	255.9
2	2 P. JACOBSEN	Honda CBR600RR	255.2
3	21 R. KRUMMENACHER	Kawasaki ZX-6R	254.6
4	65 M. CANDUCCI	MV Austa F3 675	254.0
5	111 K. SMITH	Honda CBR600RR	254.0
6	83 L. EPIS	Kawasaki ZX-6R	254.0
7	63 Z. KHAIRUDDIN	Kawasaki ZX-6R	254.0
8	86 A. BADOVINI	Honda CBR600RR	254.0
9	16 J. CLUZEL	MV Austa F3 675	254.0
10	47 A. BASSANI	Kawasaki ZX-6R	253.4
11	25 A. BALDOLINI	MV Austa F3 675	253.4
12	87 L. ZANETTI	MV Austa F3 675	253.4
13	77 K. RYDE	Kawasaki ZX-6R	252.8
14	12 C. GOBBI	Yamaha YZF R6	252.3
15	10 N. CALERO	Kawasaki ZX-6R	252.3
16	81 L. STAPLEFORD	Triumph Daytona 675	251.7
17	11 C. GAMARINO	Kawasaki ZX-6R	251.7
18	66 N. TUULI	Yamaha YZF R6	251.7
19	6 D. STIRPE	Kawasaki ZX-6R	251.7
20	19 K. WAHR	Honda CBR600RR	251.1
21	4 G. REA	MV Austa F3 675	251.1
22	55 I. MIKHALCHIK	Kawasaki ZX-6R	251.1
23	1 K. SOFUOGLU	Kawasaki ZX-6R	250.5
24	71 C. BERGMAN	Honda CBR600RR	249.9
25	22 E. LAHTI	Suzuki GSX-R600	249.9
26	38 H. SOOMER	Yamaha YZF R6	249.9
27	64 F. CARICASULO	Honda CBR600RR	249.3
28	69 O. JEZEK	Kawasaki ZX-6R	248.2
29	44 R. ROLFO	MV Austa F3 675	247.6
30	35 S. HILL	Honda CBR600RR	247.0
31	23 C. TANGRE	Suzuki GSX-R600	244.8
32	50 B. ORTT	Honda CBR600RR	243.7

Seg. 1			Seg. 2			Seg. 3			Seg. 4			Seg. 5		
1	2 P. JACOBSEN	1.665	1	16 J. CLUZEL	25.123	1	66 N. TUULI	31.545	1	1 K. SOFUOGLU	22.664	1	66 N. TUULI	19.719
2	78 H. OKUBO	1.680	2	1 K. SOFUOGLU	25.147	2	16 J. CLUZEL	31.608	2	66 N. TUULI	22.684	2	2 P. JACOBSEN	19.786
3	47 A. BASSANI	1.686	3	66 N. TUULI	25.152	3	21 R. KRUMMENAC	31.624	3	21 R. KRUMMENAC	22.719	3	1 K. SOFUOGLU	19.795
4	86 A. BADOVINI	1.690	4	55 I. MIKHALCHIK	25.194	4	64 F. CARICASULO	31.635	4	55 I. MIKHALCHIK	22.860	4	4 G. REA	19.822
5	21 R. KRUMMENAC	1.690	5	4 G. REA	25.199	5	1 K. SOFUOGLU	31.640	5	64 F. CARICASULO	22.897	5	71 C. BERGMAN	19.843
6	63 Z. KHAIRUDDIN	1.690	6	87 L. ZANETTI	25.204	6	87 L. ZANETTI	31.657	6	4 G. REA	22.909	6	111 K. SMITH	19.845
7	111 K. SMITH	1.690	7	71 C. BERGMAN	25.208	7	4 G. REA	31.688	7	81 L. STAPLEFORD	22.925	7	21 R. KRUMMENAC	19.879
8	16 J. CLUZEL	1.693	8	21 R. KRUMMENAC	25.229	8	65 M. CANDUCCI	31.692	8	71 C. BERGMAN	22.929	8	64 F. CARICASULO	19.927
9	83 L. EPIS	1.693	9	64 F. CARICASULO	25.234	9	25 A. BALDOLINI	31.782	9	78 H. OKUBO	22.931	9	78 H. OKUBO	19.934
10	65 M. CANDUCCI	1.693	10	2 P. JACOBSEN	25.298	10	2 P. JACOBSEN	31.815	10	16 J. CLUZEL	22.941	10	55 I. MIKHALCHIK	19.935
11	77 K. RYDE	1.694	11	111 K. SMITH	25.385	11	71 C. BERGMAN	31.853	11	22 E. LAHTI	22.941	11	81 L. STAPLEFORD	19.940
12	25 A. BALDOLINI	1.695	12	65 M. CANDUCCI	25.414	12	11 C. GAMARINO	31.892	12	25 A. BALDOLINI	22.967	12	86 A. BADOVINI	19.945
13	81 L. STAPLEFORD	1.697	13	25 A. BALDOLINI	25.417	13	111 K. SMITH	31.896	13	111 K. SMITH	22.972	13	87 L. ZANETTI	19.954
14	87 L. ZANETTI	1.698	14	86 A. BADOVINI	25.469	14	47 A. BASSANI	31.900	14	47 A. BASSANI	22.978	14	16 J. CLUZEL	19.977
15	12 C. GOBBI	1.704	15	81 L. STAPLEFORD	25.473	15	81 L. STAPLEFORD	31.927	15	19 K. WAHR	22.980	15	77 K. RYDE	19.989
16	55 I. MIKHALCHIK	1.704	16	78 H. OKUBO	25.506	16	19 K. WAHR	31.951	16	44 R. ROLFO	23.004	16	65 M. CANDUCCI	20.002
17	11 C. GAMARINO	1.705	17	47 A. BASSANI	25.516	17	86 A. BADOVINI	31.977	17	2 P. JACOBSEN	23.024	17	47 A. BASSANI	20.005
18	66 N. TUULI	1.705	18	11 C. GAMARINO	25.543	18	78 H. OKUBO	31.977	18	86 A. BADOVINI	23.035	18	25 A. BALDOLINI	20.066
19	6 D. STIRPE	1.706	19	19 K. WAHR	25.543	19	77 K. RYDE	31.987	19	87 L. ZANETTI	23.094	19	19 K. WAHR	20.095
20	10 N. CALERO	1.707	20	44 R. ROLFO	25.583	20	55 I. MIKHALCHIK	32.010	20	63 Z. KHAIRUDDIN	23.114	20	11 C. GAMARINO	20.101
21	4 G. REA	1.707	21	63 Z. KHAIRUDDIN	25.583	21	63 Z. KHAIRUDDIN	32.011	21	11 C. GAMARINO	23.151	21	38 H. SOOMER	20.110
22	19 K. WAHR	1.711	22	22 E. LAHTI	25.601	22	38 H. SOOMER	32.066	22	65 M. CANDUCCI	23.212	22	83 L. EPIS	20.135
23	1 K. SOFUOGLU	1.712	23	38 H. SOOMER	25.620	23	22 E. LAHTI	32.082	23	38 H. SOOMER	23.241	23	63 Z. KHAIRUDDIN	20.142
24	64 F. CARICASULO	1.712	24	77 K. RYDE	25.688	24	44 R. ROLFO	32.123	24	77 K. RYDE	23.254	24	22 E. LAHTI	20.168
25	71 C. BERGMAN	1.716	25	69 O. JEZEK	25.753	25	10 N. CALERO	32.350	25	69 O. JEZEK	23.346	25	12 C. GOBBI	20.177
26	22 E. LAHTI	1.722	26	83 L. EPIS	25.758	26	83 L. EPIS	32.401	26	83 L. EPIS	23.348	26	10 N. CALERO	20.186
27	38 H. SOOMER	1.723	27	23 C. TANGRE	25.901	27	69 O. JEZEK	32.410	27	10 N. CALERO	23.367	27	44 R. ROLFO	20.207
28	69 O. JEZEK	1.729	28	10 N. CALERO	25.950	28	23 C. TANGRE	32.419	28	23 C. TANGRE	23.414	28	6 D. STIRPE	20.354
29	44 R. ROLFO	1.732	29	12 C. GOBBI	25.977	29	6 D. STIRPE	32.420	29	6 D. STIRPE	23.429	29	69 O. JEZEK	20.386
30	35 S. HILL	1.744	30	6 D. STIRPE	26.011	30	12 C. GOBBI	32.517	30	12 C. GOBBI	23.441	30	23 C. TANGRE	20.442
31	23 C. TANGRE	1.746	31	50 B. ORTT	26.174	31	35 S. HILL	32.966	31	50 B. ORTT	24.022	31	50 B. ORTT	20.633
32	50 B. ORTT	1.763	32	35 S. HILL	26.524	32	50 B. ORTT	32.969	32	35 S. HILL	24.110	32	35 S. HILL	20.647

18/09/2016

These data/results cannot be reproduced, stored and/or transmitted in whole or in part by any manner of electronic, mechanical, photocopying, recording, broadcasting or otherwise now known or herein after developed without the previous express consent by the copyright owner, except for reproduction in daily press and regular printed publications on sale to the public within 60 days of the event related to those data/results and always provided that copyright symbol appears together as follows below.

© DORNA WSBK ORGANIZATION Srl 2016



Lausitzring 4.265 m

German Round, 16-17-18 September 2016

World Supersport - Chronological Analysis Race

Start at 11:20:48.983

1 / 5

1 K. SOFUOGLU (1'41.162)

Lap	Seg. 1	Seg. 2	Seg. 3	Seg. 4	Seg. 5	Lap Time	km/h	Local Time
1			31.982	23.341	20.194	1'47.107		11:22:36.090
2	1.734	25.452	31.872	22.840	19.896	1'41.794	247.6	11:24:17.884
3	1.712	25.340	31.753	22.818	19.882	1'41.505	250.5	11:25:59.389
4	1.733	25.264	31.691	22.664	19.926	1'41.278	247.6	11:27:40.667
5	1.735	25.147	31.701	22.784	19.795	1'41.162	247.0	11:29:21.829
6	1.725	25.261	31.640	22.835	19.911	1'41.372	248.8	11:31:03.201
7	1.729	25.185	31.718	22.823	19.841	1'41.296	248.2	11:32:44.497
8	1.726	25.259	31.772	22.747	19.885	1'41.389	248.8	11:34:25.886
9	1.727	25.353	31.688	22.811	19.892	1'41.471	248.8	11:36:07.357
10	1.725	25.213	31.681	22.837	19.858	1'41.314	248.8	11:37:48.671
11	1.727	25.421	31.765	22.836	19.853	1'41.602	248.8	11:39:30.273
12	1.726	25.457	31.853	22.777	19.921	1'41.734	247.6	11:41:12.007
13	1.722	25.564	31.929	22.766	20.010	1'41.991	249.3	11:42:53.998
14	1.730	25.490	31.906	22.954	19.917	1'41.997	247.6	11:44:35.995
15	1.723	25.637	31.985	22.934	20.000	1'42.279	249.3	11:46:18.274
16	1.723	25.606	31.943	22.813	19.997	1'42.082	248.8	11:48:00.356
17	1.726	25.586	32.003	22.871	19.917	1'42.103	248.8	11:49:42.459
18	1.722	25.584	32.083	22.987	19.989	1'42.365	249.9	11:51:24.824
19	1.726	25.778	32.156	23.171	20.005	1'42.836	248.8	11:53:07.660

66 N. TUULI (1'41.035)

Lap	Seg. 1	Seg. 2	Seg. 3	Seg. 4	Seg. 5	Lap Time	km/h	Local Time
1			32.096	23.000	20.029	1'46.781		11:22:35.764
2	1.735	25.427	31.763	22.930	20.000	1'41.855	247.0	11:24:17.619
3	1.731	25.389	32.177	22.828	19.943	1'42.068	247.0	11:25:59.687
4	1.715	25.330	31.753	22.684	19.719	1'41.201	251.1	11:27:40.888
5	1.705	25.289	31.619	22.794	19.750	1'41.157	251.7	11:29:22.045
6	1.708	25.360	31.701	22.866	20.024	1'41.659	251.7	11:31:03.704
7	1.734	25.404	31.698	22.820	20.035	1'41.691	243.7	11:32:45.395
8	1.715	25.152	31.628	22.711	19.829	1'41.035	250.5	11:34:26.430
9	1.709	25.221	31.545	22.806	19.757	1'41.038	251.1	11:36:07.468
10	1.709	25.396	31.636	22.879	19.929	1'41.549	249.9	11:37:49.017
11	1.736	25.386	31.775	22.773	19.839	1'41.509	248.2	11:39:30.526
12	1.706	25.460	31.880	22.789	19.918	1'41.753	251.7	11:41:12.279
13	1.707	25.685	31.904	22.975	20.036	1'42.307	251.1	11:42:54.586
14	1.719	25.491	31.868	22.916	19.998	1'41.992	248.8	11:44:36.578
15	1.717	25.510	31.827	22.942	20.011	1'42.007	249.3	11:46:18.585
16	1.715	25.552	31.979	22.957	19.898	1'42.101	249.9	11:48:00.686
17	1.714	25.649	32.016	23.118	20.001	1'42.498	250.5	11:49:43.184
18	1.717	25.754	32.069	23.136	20.156	1'42.832	249.9	11:51:26.016
19	1.716	25.841	32.220	23.330	20.294	1'43.401	249.3	11:53:09.417

16 J. CLUZEL (1'41.472)

Lap	Seg. 1	Seg. 2	Seg. 3	Seg. 4	Seg. 5	Lap Time	km/h	Local Time
1			31.824	23.047	20.113	1'47.274		11:22:36.257
2	1.693	25.399	31.900	23.199	20.003	1'42.194	254.0	11:24:18.451
3	1.724	25.166	31.700	23.038	19.977	1'41.605	249.3	11:26:00.056
4	1.718	25.180	31.718	23.010	20.033	1'41.659	251.1	11:27:41.715
5	1.731	25.158	31.648	22.993	20.025	1'41.555	248.8	11:29:23.270
6	1.724	25.123	31.639	22.941	20.045	1'41.472	249.3	11:31:04.742
7	1.727	25.156	31.608	23.003	20.023	1'41.517	248.8	11:32:46.259
8	1.721	25.193	31.626	23.048	20.186	1'41.774	249.9	11:34:28.033
9	1.731	25.177	31.629	23.071	20.123	1'41.731	248.2	11:36:09.764
10	1.731	25.163	31.689	23.228	20.026	1'41.837	248.8	11:37:51.601
11	1.734	25.264	31.728	23.028	20.146	1'41.900	247.6	11:39:33.501
12	1.728	25.263	31.747	23.209	20.065	1'42.012	248.8	11:41:15.513
13	1.726	25.273	31.660	23.114	20.119	1'41.892	248.8	11:42:57.405
14	1.729	25.326	31.813	23.245	20.206	1'42.319	248.8	11:44:39.724
15	1.732	25.347	31.990	23.219	20.245	1'42.533	247.6	11:46:22.257
16	1.740	25.468	31.952	23.219	20.176	1'42.555	247.0	11:48:04.812
17	1.729	25.432	31.889	23.150	20.235	1'42.435	248.8	11:49:47.247
18	1.729	25.400	31.930	23.158	20.214	1'42.431	248.8	11:51:29.678
19	1.734	25.517	31.988	23.236	20.219	1'42.694	247.6	11:53:12.372

2 P. JACOBSEN (1'41.866)

Lap	Seg. 1	Seg. 2	Seg. 3	Seg. 4	Seg. 5	Lap Time	km/h	Local Time
1			32.491	23.181	20.093	1'49.108		11:22:38.091
2	1.695	26.216	31.967	23.058	19.799	1'42.735	252.8	11:24:20.826
3	1.665	25.864	32.001	23.286	19.874	1'42.690	254.6	11:26:03.516
4	1.694	25.374	32.107	23.024	19.853	1'42.052	253.4	11:27:45.568
5	1.692	25.298	31.815	23.154	19.907	1'41.866	253.4	11:29:27.434
6	1.685	25.363	31.970	23.172	19.832	1'42.022	254.6	11:31:09.456
7	1.699	25.381	31.898	23.236	19.826	1'42.040	252.8	11:32:51.496
8	1.694	25.508	32.177	23.333	19.903	1'42.615	253.4	11:34:34.111
9	1.698	25.348	32.063	23.225	19.844	1'42.178	252.8	11:36:16.289

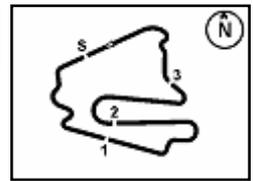
10	1.696	25.389	32.046	23.278	19.952	1'42.361	252.8	11:37:58.650
11	1.700	25.452	32.026	23.148	19.839	1'42.165	252.3	11:39:40.815
12	1.694	25.455	31.969	23.215	19.990	1'42.323	253.4	11:41:23.138
13	1.697	25.444	32.039	23.215	19.863	1'42.258	252.8	11:43:05.396
14	1.694	25.465	32.027	23.259	19.903	1'42.348	253.4	11:44:47.744
15	1.698	25.490	32.070	23.164	20.035	1'42.457	252.8	11:46:30.201
16	1.689	25.534	31.870	23.139	19.786	1'42.018	254.0	11:48:12.219
17	1.694	25.531	31.962	23.182	19.984	1'42.353	253.4	11:49:54.572
18	1.671	26.116	32.158	23.179	19.983	1'43.107	255.2	11:51:37.679
19	1.707	25.486	31.986	23.097	19.879	1'42.155	251.7	11:53:19.834

64 F. CARICASULO (1'41.444)

Lap	Seg. 1	Seg. 2	Seg. 3	Seg. 4	Seg. 5	Lap Time	km/h	Local Time
1				32.317	23.399	20.224	1'48.783	11:22:37.766
2	1.718	25.660	32.094	22.952	20.076	1'42.500	247.6	11:24:20.266
3	1.730	25.859	31.847	23.019	19.960	1'42.415	246.5	11:26:02.681
4	1.734	25.478	31.762	22.969	19.999	1'41.942	246.5	11:27:44.623
5	1.727	25.421	31.811	23.057	19.927	1'41.943	247.0	11:29:26.566
6	1.729	25.234	31.635	22.897	19.949	1'41.444	247.6	11:31:08.010
7	1.734	25.360	31.796	22.973	19.987	1'41.850	246.5	11:32:49.860
8	1.729	25.297	31.897	22.939	20.166	1'42.028	247.0	11:34:31.888
9	1.737	25.235	31.783	22.992	20.019	1'41.766	247.0	11:36:13.654
10	1.730	25.376	31.822	23.070	20.089	1'42.087	248.2	11:37:55.741
11	1.730	25.469	31.976	23.132	19.978	1'42.285	247.0	11:39:38.026
12	1.712	25.664	31.848	23.141	20.188	1'42.553	249.3	11:41:20.579
13	1.775	25.896	32.138	23.203	20.113	1'43.125	240.9	11:43:03.704
14	1.738	25.525	31.960	23.061	20.071	1'42.355	247.0	11:44:46.059
15	1.742	25.591	32.047	23.058	20.108	1'42.546	245.9	11:46:28.606
16	1.733	25.622	32.007	23.496	20.082	1'42.940	246.5	11:48:11.545
17	1.735	25.642	32.203	23.166	20.155	1'42.901	245.3	11:49:54.446
18	1.729	25.799	32.256	23.636	20.080	1'43.500	245.9	11:51:37.996
19	1.732	25.512	32.167	23.216	20.282	1'42.909	247.6	11:53:20.855

21 R. KRUMMENACHER (1'41.493)

Lap	Seg. 1	Seg. 2	Seg. 3	Seg. 4	Seg. 5	Lap Time	km/h	Local Time
1				32.145	23.511	20.215	1'48.654	11:22:37.637
2	1.705	25.704	31.914	23.047	20.129	1'42.499	251.7	11:24:20.136
3	1.720	25.417	31.624	23.225	19.931	1'41.917	249.3	11:26:02.053
4	1.690	25.572	31.734	22.943	19.942	1'41.881	254.6	11:27:43.934
5	1.725	25.423	31.747	22.719	19.879	1'41.493	248.8	11:29:25.427
6	1.707	25.229	31.725	22.908	19.932	1'41.501	251.7	11:31:06.928
7	1.719							



German Round, 16-17-18 September 2016

World Supersport - Chronological Analysis Race

Start at 11:20'48.983

2 / 5

71 C. BERGMAN (1'41.828)								
Lap	Seg. 1	Seg. 2	Seg. 3	Seg. 4	Seg. 5	Lap Time	km/h	Local Time
1			32.115	23.429	20.118	1'47.572		11:22'36.555
2	1.720	25.338	32.210	23.028	19.843	1'42.139	249.9	11:24'18.694
3	1.716	25.231	32.042	22.930	20.057	1'41.976	249.9	11:26'00.670
4	1.727	25.312	31.900	22.989	19.900	1'41.828	248.8	11:27'42.498
5	1.739	25.294	32.172	23.033	20.050	1'42.288	247.0	11:29'24.786
6	1.733	25.334	32.096	23.232	19.939	1'42.334	247.6	11:31'07.120
7	1.722	25.509	31.853	22.971	19.877	1'41.932	248.8	11:32'49.052
8	1.727	25.435	32.059	22.929	20.067	1'42.217	248.2	11:34'31.269
9	1.732	25.208	31.911	23.019	20.043	1'41.913	247.6	11:36'13.182
10	1.733	25.489	31.940	23.107	20.020	1'42.289	247.6	11:37'55.471
11	1.735	25.474	32.107	23.015	20.033	1'42.364	247.0	11:39'37.835
12	1.732	25.523	32.025	23.050	20.425	1'42.755	248.2	11:41'20.590
13	1.772	25.779	32.158	23.544	20.214	1'43.467	240.9	11:43'04.057
14	1.727	25.734	32.192	23.228	20.058	1'42.939	248.8	11:44'46.996
15	1.739	25.797	32.284	23.177	20.240	1'43.237	247.0	11:46'30.233
16	1.741	25.907	32.569	23.085	20.068	1'43.370	247.0	11:48'13.603
17	1.720	26.076	32.365	23.290	20.316	1'43.767	249.0	11:49'57.370
18	1.736	25.968	32.434	23.523	20.401	1'44.062	247.6	11:51'41.432
19	1.735	25.869	32.616	23.441	20.663	1'44.324	248.2	11:53'25.756

111 K. SMITH (1'41.880)								
Lap	Seg. 1	Seg. 2	Seg. 3	Seg. 4	Seg. 5	Lap Time	km/h	Local Time
1			32.771	23.402	20.183	1'50.753		11:22'39.736
2	1.726	25.558	32.261	23.288	20.022	1'42.855	248.8	11:24'22.591
3	1.724	25.526	31.926	23.154	20.174	1'42.504	249.3	11:26'05.095
4	1.721	26.052	32.203	23.174	19.948	1'43.098	249.3	11:27'48.193
5	1.726	25.657	32.205	23.273	20.091	1'42.952	248.8	11:29'31.145
6	1.705	25.932	32.061	23.054	20.017	1'42.769	251.7	11:31'13.914
7	1.708	25.659	31.896	23.360	20.128	1'42.751	251.1	11:32'56.665
8	1.690	25.763	31.944	23.002	20.027	1'42.426	254.0	11:34'39.091
9	1.698	25.385	31.980	22.972	19.845	1'41.880	252.8	11:36'20.971
10	1.722	25.574	32.602	23.306	20.133	1'43.337	249.3	11:38'04.308
11	1.719	25.572	32.051	23.063	19.921	1'42.326	249.3	11:39'46.634
12	1.733	25.398	32.078	23.238	20.025	1'42.472	247.0	11:41'29.106
13	1.737	25.568	32.155	23.217	20.012	1'42.689	247.0	11:43'11.795
14	1.740	25.612	32.181	23.192	20.157	1'42.882	246.5	11:44'54.677
15	1.745	25.667	32.601	23.118	20.167	1'43.298	245.9	11:46'37.975
16	1.736	25.715	32.213	23.158	20.066	1'42.888	247.0	11:48'20.863
17	1.742	25.746	32.252	23.238	20.062	1'43.040	245.9	11:50'03.903
18	1.738	25.670	32.168	23.418	20.015	1'43.009	247.0	11:51'46.912
19	1.740	25.776	32.251	23.536	20.166	1'43.469	246.5	11:53'30.381

78 H. OKUBO (1'42.351)								
Lap	Seg. 1	Seg. 2	Seg. 3	Seg. 4	Seg. 5	Lap Time	km/h	Local Time
1			32.822	23.426	20.095	1'51.141		11:22'40.124
2	1.719	25.926	32.255	23.148	19.934	1'42.982	248.2	11:24'23.106
3	1.713	25.546	32.139	22.997	20.084	1'42.479	250.5	11:26'05.585
4	1.719	26.048	32.150	23.090	20.066	1'43.073	249.3	11:27'48.658
5	1.721	25.676	32.131	23.002	20.040	1'42.570	249.3	11:29'31.228
6	1.695	25.608	32.057	23.026	20.062	1'42.448	252.8	11:31'13.676
7	1.724	25.506	32.023	22.990	20.108	1'42.351	249.3	11:32'56.027
8	1.721	25.578	32.074	23.057	20.105	1'42.535	248.8	11:34'38.562
9	1.714	25.587	32.338	23.505	20.161	1'43.305	249.9	11:36'21.867
10	1.708	25.651	32.084	23.335	20.195	1'42.973	251.1	11:38'04.840
11	1.720	25.935	32.086	23.172	20.048	1'42.961	249.9	11:39'47.801
12	1.723	25.663	32.038	22.931	20.031	1'42.386	248.8	11:41'30.187
13	1.714	25.744	31.977	23.104	20.059	1'42.598	250.5	11:43'12.785
14	1.707	25.785	32.092	23.110	20.043	1'42.737	251.7	11:44'55.522
15	1.709	25.865	32.586	23.157	20.152	1'43.469	250.5	11:46'38.991
16	1.720	25.880	32.266	23.180	20.119	1'43.165	249.3	11:48'22.156
17	1.722	25.916	32.282	23.120	20.117	1'43.157	248.8	11:50'05.313
18	1.680	26.121	32.157	23.389	20.259	1'43.606	255.9	11:51'48.919
19	1.700	25.852	32.172	23.310	20.316	1'43.350	253.4	11:53'32.269

81 L. STAPLEFORD (1'42.307)								
Lap	Seg. 1	Seg. 2	Seg. 3	Seg. 4	Seg. 5	Lap Time	km/h	Local Time
1			33.159	23.424	20.092	1'50.899		11:22'39.882
2	1.697	25.733	32.225	23.191	20.022	1'42.868	251.1	11:24'22.750
3	1.701	25.660	31.927	23.150	20.061	1'42.499	251.7	11:26'05.249
4	1.702	26.139	32.151	23.194	19.955	1'43.141	249.9	11:27'48.390
5	1.709	25.642	32.193	22.925	20.005	1'42.474	250.5	11:29'30.864
6	1.712	25.507	32.139	23.192	19.940	1'42.490	250.5	11:31'13.354
7	1.713	25.473	32.006	23.158	19.957	1'42.307	250.5	11:32'55.661
8	1.719	25.501	32.012	23.244	20.114	1'42.590	249.3	11:34'38.251
9	1.719	25.658	32.221	23.524	20.061	1'43.183	249.3	11:36'21.434
10	1.710	25.547	32.109	23.210	20.078	1'42.654	251.1	11:38'04.088

11	1.729	25.553	32.149	23.422	20.092	1'42.945	248.2	11:39'47.033
12	1.714	25.624	31.994	23.140	19.944	1'42.416	249.9	11:41'29.449
13	1.714	25.507	32.123	23.268	20.035	1'42.647	249.9	11:43'12.096
14	1.714	25.605	32.137	23.269	20.138	1'42.863	250.5	11:44'54.959
15	1.719	25.543	32.217	23.093	20.163	1'42.735	249.3	11:46'37.694
16	1.732	25.694	32.298	23.581	20.181	1'43.486	248.2	11:48'21.180
17	1.718	25.754	32.135	23.818	20.403	1'43.828	249.3	11:50'05.008
18	1.699	25.898	32.305	23.494	20.220	1'43.616	251.7	11:51'48.624
19	1.725	25.760	32.302	23.841	20.322	1'43.950	248.2	11:53'32.574

25 A. BALDOLINI (1'42.289)								
Lap	Seg. 1	Seg. 2	Seg. 3	Seg. 4	Seg. 5	Lap Time	km/h	Local Time
1			32.712	23.848	20.066	1'51.562		11:22'40.545
2	1.695	25.956	32.121	23.152	20.809	1'43.733	252.3	11:24'24.278
3	1.732	25.687	32.196	23.013	20.087	1'42.715	248.8	11:26'06.993
4	1.720	25.417	31.920	23.116	20.214	1'42.387	249.9	11:27'49.380
5	1.716	25.461	31.938	23.048	20.188	1'42.351	251.1	11:29'31.731
6	1.705	25.512	32.030	23.074	20.114	1'42.435	252.3	11:31'14.166
7	1.700	25.754	31.782	22.999	20.140	1'42.375	252.8	11:32'56.541
8	1.695	25.469	31.955	22.967	20.203	1'42.289	252.8	11:34'38.830
9	1.703	25.508	32.278	23.230	20.150	1'42.869	252.8	11:36'21.699
10	1.702	25.467	32.166	23.310	20.538	1'43.183	252.8	11:38'04.882
11	1.707	25.417	31.967	23.161	20.203	1'42.455	252.8	11:39'47.337
12	1.700	25.684	31.959	23.027	20.091	1'42.461	253.4	11:41'29.798
13	1.702	25.553	32.071	23.195	20.299	1'42.820	252.8	11:43'12.618
14	1.714	25.663	31.973	23.154	20.220	1'42.724	251.1	11:44'55.342
15	1.709	25.604	32.374	23.114	20.247	1'43.048	251.7	11:46'38.390
16	1.710	25.969	32.375	23.262	20.242	1'43.558	251.7	11:48'21.948
17	1.711	25.711	32.282	23.245	20.337	1'43.286	251.1	11:50'05.234
18	1.695	26.371	32.296	23.225	20.392	1'43.979	252.8	11:51'49.213
19	1.700	26.058	32.213	23.158	20.286	1'43.415	253.4	11:53'32.628

86 A. BADOVINI (1'42.365)								
Lap	Seg. 1	Seg. 2	Seg. 3	Seg. 4	Seg. 5	Lap Time	km/h	Local Time
1			32.465	23.101	20.058	1'49.443		11:22'38.426
2	1.690	25.917	32.211	23.344	20.186	1'43.348	254.0	11:24'21.774
3	1.705	25.628	31.977	23.158	20.015	1'42.483	251.7	11:26'04.257
4	1.690	25.684	32.161	23.035	20.069	1'42.639	253.4	11:27'46.896
5	1.700	25.697	32.081	23.235	19.958	1'42.671	252.3	11:29'29.569
6	1.722	25.579	32.116	23.110	19.988	1'42.515	249.9	11:31'12.082
7	1.729	25.469	32.143	23.140	19.972	1'42.453	248.8	11:32'54.535
8	1.742	25.565	32.133	23.167	20.069	1'42.676	246.5	11:34'37.211</



German Round, 16-17-18 September 2016

World Supersport - Chronological Analysis Race

Lausitzring 4.265 m

Start at 11:20'48.983

3 / 5

Lap	Seg. 1	Seg. 2	Seg. 3	Seg. 4	Seg. 5	Lap Time	km/h	Local Time
2	1.703	26.152	32.083	23.164	20.154	1'43.256	252.3	11:24'24.427
3	1.688	25.928	32.154	23.240	20.149	1'43.159	253.4	11:26'07.586
4	1.686	25.738	32.041	23.357	20.102	1'42.924	252.8	11:27'50.510
5	1.701	25.691	32.145	23.299	20.772	1'43.608	252.3	11:29'34.118
6	1.703	25.711	32.216	22.992	20.185	1'42.807	252.3	11:31'16.925
7	1.724	25.793	32.150	23.159	20.395	1'43.221	249.3	11:33'00.146
8	1.730	25.981	32.176	23.257	20.222	1'43.366	248.2	11:34'43.512
9	1.724	25.840	32.220	23.350	20.316	1'43.450	249.3	11:36'26.962
10	1.725	25.801	32.308	23.376	20.012	1'43.222	249.3	11:38'10.184
11	1.702	25.516	31.900	23.040	20.074	1'42.232	252.3	11:39'52.416
12	1.721	25.596	32.034	23.174	20.074	1'42.599	249.9	11:41'35.015
13	1.724	25.811	32.019	23.153	20.181	1'42.888	248.8	11:43'17.903
14	1.721	25.773	32.166	23.079	20.216	1'42.955	249.3	11:45'00.858
15	1.720	25.758	32.355	23.369	20.108	1'43.310	249.3	11:46'44.168
16	1.706	25.598	31.944	23.042	20.068	1'42.358	251.7	11:48'26.526
17	1.699	26.069	31.937	22.978	20.005	1'42.688	253.4	11:50'09.214
18	1.704	25.717	32.066	23.099	20.048	1'42.634	251.7	11:51'51.848
19	1.709	25.904	32.167	23.146	20.141	1'43.067	251.1	11:53'34.915

Lap	Seg. 1	Seg. 2	Seg. 3	Seg. 4	Seg. 5	Lap Time	km/h	Local Time
15	1.747	25.605	32.172	23.224	20.282	1'43.030	244.2	11:46'49.353
16	1.740	25.817	32.413	23.303	20.327	1'43.600	245.9	11:48'32.953
17	1.763	25.888	32.398	23.259	20.399	1'43.707	243.7	11:50'16.660
18	1.751	25.837	32.204	23.378	20.366	1'43.536	243.1	11:52'00.196
19	1.754	25.839	32.402	23.279	20.410	1'43.684	243.7	11:53'43.880

11 C. GAMARINO (1'42.619)

Lap	Seg. 1	Seg. 2	Seg. 3	Seg. 4	Seg. 5	Lap Time	km/h	Local Time	
1						1'52.645		11:22'41.628	
2	1.705	26.291		33.020	23.155	20.190	1'44.361	249.3	11:24'25.989
3	1.736	25.619	32.203	23.255	20.101	1'42.914	247.6	11:26'08.903	
4	1.705	25.594	31.892	23.151	20.277	1'42.619	251.7	11:27'51.522	
5	1.736	25.543	32.087	23.324	20.145	1'42.835	247.6	11:29'34.357	
6	1.720	25.699	32.339	23.256	20.164	1'43.178	249.3	11:31'17.535	
7	1.737	25.700	32.138	23.285	20.143	1'43.003	247.0	11:33'00.538	
8	1.725	25.835	32.256	23.306	20.274	1'43.396	248.2	11:34'43.934	
9	1.743	25.594	32.222	23.318	20.364	1'43.241	246.5	11:36'27.175	
10	1.732	25.796	32.474	23.296	20.213	1'43.511	247.6	11:38'10.686	
11	1.733	25.737	32.114	23.256	20.108	1'42.948	248.2	11:39'53.634	
12	1.742	25.758	32.307	23.390	20.195	1'43.392	246.5	11:41'37.026	
13	1.747	25.680	32.431	23.384	20.252	1'43.494	245.3	11:43'20.520	
14	1.753	26.401	32.600	23.609	20.253	1'44.616	244.8	11:45'05.136	
15	1.755	25.804	32.392	23.508	20.275	1'43.734	244.8	11:46'48.870	
16	1.751	26.058	32.467	23.644	20.457	1'44.377	244.8	11:48'33.247	
17	1.744	26.041	32.666	23.597	20.348	1'44.396	246.5	11:50'17.643	
18	1.752	26.081	32.554	23.587	20.442	1'44.416	245.3	11:52'02.059	
19	1.756	26.184	32.670	24.168	20.559	1'45.337	243.7	11:53'47.396	

22 E. LAHTI (1'42.825)

Lap	Seg. 1	Seg. 2	Seg. 3	Seg. 4	Seg. 5	Lap Time	km/h	Local Time
1						1'52.403		11:22'41.386
2	1.722	26.104	32.236	23.266	20.168	1'43.496	249.9	11:24'24.882
3	1.733	25.686	32.208	23.181	22.209	1'45.017	245.3	11:26'09.899
4	1.782	25.999	32.214	23.228	20.448	1'43.671	241.5	11:27'53.570
5	1.739	26.029	32.314	23.180	20.586	1'43.848	244.2	11:29'37.418
6	1.738	25.671	32.353	23.084	20.285	1'43.131	243.7	11:31'20.549
7	1.749	25.773	32.483	23.128	20.369	1'43.502	243.7	11:33'04.051
8	1.752	25.733	32.241	23.065	20.233	1'43.024	242.0	11:34'47.075
9	1.740	25.626	32.082	22.941	20.436	1'42.825	245.9	11:36'29.900
10	1.755	25.696	32.257	23.184	20.296	1'43.188	242.6	11:38'13.088
11	1.752	25.601	32.270	23.067	20.185	1'42.875	240.9	11:39'55.963
12	1.748	25.755	32.268	23.282	20.225	1'43.278	244.8	11:41'39.241
13	1.753	25.987	32.389	23.256	20.297	1'43.682	240.9	11:43'22.923
14	1.758	25.892	32.384	23.282	20.341	1'43.657	240.4	11:45'06.580
15	1.726	25.860	32.453	23.453	20.388	1'43.880	247.6	11:46'50.640
16	1.742	26.104	32.409	23.317	20.615	1'44.187	242.6	11:48'34.667
17	1.751	26.151	32.492	23.478	20.471	1'44.343	243.7	11:50'18.990
18	1.752	26.245	32.601	23.618	20.553	1'44.769	241.5	11:52'03.759
19	1.752	26.287	32.789	23.504	20.887	1'45.219	243.1	11:53'48.978

38 H. SOOMER (1'43.322)

Lap	Seg. 1	Seg. 2	Seg. 3	Seg. 4	Seg. 5	Lap Time	km/h	Local Time
1						1'53.220		11:22'42.203
2	1.725	26.707	32.589	23.329	20.784	1'45.134	248.8	11:24'27.337
3	1.749	25.875	32.235	23.258	20.205	1'43.322	247.0	11:26'10.659
4	1.728	25.882	32.066	23.241	20.672	1'43.589	248.8	11:27'54.248
5	1.726	26.063	32.193	23.548	20.139	1'43.669	249.3	11:29'37.917
6	1.723	25.809	32.275	23.323	20.202	1'43.332	249.9	11:31'21.249
7	1.737	25.620	32.264	23.340	20.588	1'43.549	247.6	11:33'04.798
8	1.747	25.822	32.237	23.616	20.447	1'43.869	246.5	11:34'48.667
9	1.749	25.682	32.264	23.469	20.326	1'43.490	245.9	11:36'32.157
10	1.748	25.748	32.338	23.438	20.385	1'43.657	246.5	11:38'15.814
11	1.748	25.920	32.455	23.655	20.315	1'44.093	245.3	11:39'59.907
12	1.750	25.954	32.591	23.434	20.257	1'43.986	245.9	11:41'43.893
13	1.755	25.956	32.578	23.476	20.110	1'43.875	244.2	11:43'27.768
14	1.752	25.748	32.607	23.542	20.440	1'44.089	245.3	11:45'11.857
15	1.753	25.941	32.390	23.642	20.176	1'43.902	244.8	11:46'55.759
16	1.749	25.817	32.679	23.771	20.300	1'44.316	246.5	11:48'40.075
17	1.755	25.819	32.611	23.560	20.313	1'44.058	244.8	11:50'24.133
18	1.754	25.940	32.727	23.710	20.259	1'44.390	244.8	11:52'08.523
19	1.747	25.909	32.550	23.747	20.457	1'44.410	245.9	11:53'52.933

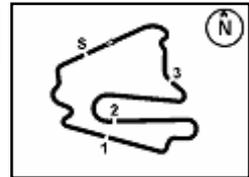
63 Z. KHAIRUDDIN (1'42.887)

Lap	Seg. 1	Seg. 2	Seg. 3	Seg. 4	Seg. 5	Lap Time	km/h	Local Time
1						1'53.386		11:22'42.369
2	1.691	26.378	32.427	23.596	20.353	1'44.429	254.0	11:24'26.798
3	1.709	25.837	32.068	23.114	20.405	1'43.133	251.7	11:26'09.931
4	1.699	25.943	32.130	23.425	20.561	1'43.758	251.7	11:27'53.689
5	1.693	26.338	32.189	23.520	20.240	1'43.980	252.8	11:29'37.669

P = Pits In/Out - C = Lap-Time Cancelled

These data/results cannot be reproduced, stored and/or transmitted in whole or in part by any manner of electronic, mechanical, photocopying, recording, broadcasting or otherwise now known or herein after developed without the previous express consent by the copyright owner, except for reproduction in daily press and regular printed publications on sale to the public within 60 days of the event related to those data/results and always provided that copyright symbol appears together as follows below.

© DORNA WSBK ORGANIZATION Srl 2016



German Round, 16-17-18 September 2016

World Supersport - Chronological Analysis Race

Lausitzring 4.265 m

Start at 11:20'48.983

4 / 5

Lap	Seg. 1	Seg. 2	Seg. 3	Seg. 4	Seg. 5	Lap Time	km/h	Local Time
6	1.690	25.861	32.170	23.219	20.194	1'43.134	254.0	11:31'20.803
7	1.700	25.756	32.138	23.125	20.631	1'43.350	252.8	11:33'04.153
8	1.710	26.065	32.149	23.212	20.311	1'43.447	251.1	11:34'47.600
9	1.700	25.583	32.011	23.284	20.309	1'42.887	252.8	11:36'30.487
10	1.694	25.856	32.279	23.528	20.142	1'43.499	253.4	11:38'13.986
11	1.697	25.927	32.310	23.267	20.409	1'43.610	253.4	11:39'57.596
12	1.709	25.842	32.159	23.339	20.384	1'43.433	251.7	11:41'41.029
13	1.713	26.085	32.224	23.513	20.406	1'43.941	251.1	11:43'24.970
14	1.710	26.642	32.480	23.523	20.348	1'44.703	251.1	11:45'09.673
15	1.719	26.001	32.448	23.455	20.340	1'43.963	249.3	11:46'53.636
16	1.717	26.023	32.419	23.924	20.599	1'44.682	249.9	11:48'38.318
17	1.720	26.130	32.688	23.584	20.493	1'44.615	249.9	11:50'22.933
18	1.719	26.310	32.552	23.903	20.534	1'45.018	249.9	11:52'07.951
19	1.724	26.308	32.519	23.809	20.756	1'45.116	249.3	11:53'53.067

65 M. CANDUCCI (1'42.249)								
Lap	Seg. 1	Seg. 2	Seg. 3	Seg. 4	Seg. 5	Lap Time	km/h	Local Time
1			33.144	23.496	20.676	1'52.561		11:22'41.544
2	1.698	26.208	32.377	23.436	20.268	1'43.987	252.8	11:24'25.531
3	1.721	25.717	32.223	23.290	20.310	1'43.261	249.9	11:26'08.792
4	1.727	25.496	31.692	23.332	20.002	1'42.249	248.8	11:27'51.041
5	1.716	33.973	32.578	23.212	20.267	1'51.746	250.5	11:29'42.787
6	1.693	26.158	32.392	23.415	20.227	1'43.885	254.0	11:31'26.672
7	1.734	25.414	32.096	23.662	20.241	1'42.947	247.0	11:33'09.619
8	1.721	25.766	32.138	23.412	20.190	1'43.427	249.9	11:34'53.046
9	1.723	26.065	32.533	23.401	20.569	1'44.291	249.3	11:36'37.337
10	1.738	25.561	32.181	23.636	20.113	1'43.229	247.0	11:38'20.566
11	1.736	25.721	32.330	23.464	20.539	1'43.790	247.6	11:40'04.356
12	1.739	26.052	32.264	23.651	20.474	1'44.180	247.0	11:41'48.536
13	1.736	25.852	32.258	23.526	20.296	1'43.668	247.0	11:43'32.204
14	1.733	26.001	32.285	23.809	20.455	1'44.283	247.6	11:45'16.487
15	1.741	26.013	32.046	23.402	20.348	1'43.550	247.0	11:47'00.037
16	1.737	26.000	32.262	23.530	20.503	1'44.032	247.6	11:48'44.069
17	1.738	25.864	32.123	23.635	20.367	1'43.727	247.0	11:50'27.796
18	1.740	26.026	32.300	23.551	20.367	1'43.984	247.0	11:52'11.780
19	1.732	26.882	32.354	23.757	20.741	1'45.466	248.2	11:53'57.246

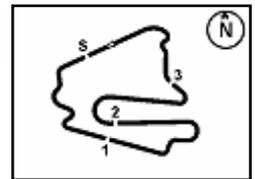
10 N. CALERO (1'43.720)								
Lap	Seg. 1	Seg. 2	Seg. 3	Seg. 4	Seg. 5	Lap Time	km/h	Local Time
1			33.930	23.897	20.512	1'55.614		11:22'44.597
2	1.724	26.160	32.878	23.538	20.507	1'44.807	249.9	11:24'29.404
3	1.707	26.092	32.506	23.464	20.186	1'43.955	252.3	11:26'13.359
4	1.713	26.159	32.704	23.480	20.756	1'44.812	249.9	11:27'58.171
5	1.707	25.962	32.399	23.565	20.407	1'44.040	252.3	11:29'42.211
6	1.711	26.230	32.494	23.445	20.574	1'44.454	250.5	11:31'26.665
7	1.757	25.959	32.480	23.372	20.376	1'43.944	245.3	11:33'10.609
8	1.732	25.950	32.359	23.367	20.312	1'43.720	248.2	11:34'54.329
9	1.733	25.979	32.350	23.613	20.907	1'44.582	248.8	11:36'38.911
10	1.729	26.730	32.713	23.450	20.633	1'45.255	249.3	11:38'24.166
11	1.746	26.162	32.814	23.729	20.597	1'45.048	246.5	11:40'09.214
12	1.749	25.989	32.774	23.772	20.648	1'44.932	245.9	11:41'54.146
13	1.750	26.171	33.020	23.811	20.571	1'45.323	245.9	11:43'39.469
14	1.758	26.005	32.753	23.737	20.551	1'44.804	244.2	11:45'24.273
15	1.758	26.121	32.627	23.637	20.401	1'44.544	244.8	11:47'08.817
16	1.751	26.278	32.638	23.661	20.690	1'45.018	245.9	11:48'53.835
17	1.757	26.063	32.765	23.724	20.437	1'44.746	244.8	11:50'38.581
18	1.760	26.095	32.708	23.698	20.513	1'44.774	244.2	11:52'23.355
19	1.756	26.249	32.772	23.739	20.630	1'45.146	244.8	11:54'08.501

23 C. TANGRE (1'44.202)								
Lap	Seg. 1	Seg. 2	Seg. 3	Seg. 4	Seg. 5	Lap Time	km/h	Local Time
1			33.715	23.678	20.620	1'54.346		11:22'43.329
2	1.746	26.432	32.998	23.539	20.588	1'45.303	244.8	11:24'28.632
3	1.761	25.901	32.572	23.511	20.457	1'44.202	243.7	11:26'12.834
4	1.746	26.239	32.658	23.739	20.821	1'45.203	244.8	11:27'58.037
5	1.764	26.341	32.544	23.535	20.442	1'44.626	243.7	11:29'42.663
6	1.751	26.157	32.762	23.590	20.624	1'44.884	244.8	11:31'27.547
7	1.752	26.123	32.453	23.585	20.789	1'44.702	244.8	11:33'12.249
8	1.754	26.167	32.629	23.598	20.791	1'44.939	243.7	11:34'57.188
9	1.757	26.158	32.816	24.226	20.846	1'45.803	243.7	11:36'42.991
10	1.767	26.642	32.701	23.633	20.698	1'45.441	242.6	11:38'28.432
11	1.777	26.072	32.664	23.713	20.700	1'44.926	241.5	11:40'13.358
12	1.784	26.003	32.630	23.565	20.618	1'44.600	240.4	11:41'57.958
13	1.775	26.141	32.419	23.482	20.658	1'44.475	241.5	11:43'42.433
14	1.784	25.985	32.690	23.694	20.631	1'44.784	239.9	11:45'27.217
15	1.786	26.039	32.763	23.558	20.584	1'44.730	240.4	11:47'11.947
16	1.778	26.062	32.596	23.576	20.563	1'44.575	240.9	11:48'56.522
17	1.783	25.907	32.622	23.414	20.523	1'44.249	240.9	11:50'40.771
18	1.782	25.917	32.813	23.570	20.654	1'44.736	240.4	11:52'25.507

19	1.781	25.974	32.656	23.583	20.745	1'44.739	240.9	11:54'10.246
----	-------	--------	--------	--------	--------	----------	-------	--------------

6 D. STIRPE (1'44.115)								
Lap	Seg. 1	Seg. 2	Seg. 3	Seg. 4	Seg. 5	Lap Time	km/h	Local Time
1			33.553	23.863	20.566	1'54.549		11:22'43.532
2	1.706	26.467	33.130	23.618	20.415	1'45.336	251.7	11:24'28.868
3	1.710	26.011	32.608	23.432	20.354	1'44.115	250.5	11:26'12.983
4	1.707	26.349	32.591	23.429	20.684	1'44.760	249.3	11:27'57.743
5	1.722	26.065	32.440	23.546	20.614	1'44.387	249.3	11:29'42.130
6	1.721	26.497	32.754	23.543	20.532	1'45.047	249.3	11:31'27.177
7	1.725	26.242	32.569	23.550	20.672	1'44.758	248.2	11:33'11.935
8	1.725	26.268	32.706	23.589	20.708	1'44.996	248.2	11:34'56.931
9	1.729	26.568	32.691	23.907	20.542	1'45.437	248.2	11:36'42.368
10	1.731	26.565	33.235	24.072	20.664	1'46.267	248.2	11:38'28.635
11	1.713	26.203	32.748	23.696	20.553	1'44.913	249.9	11:40'13.548
12	1.717	26.522	32.712	23.513	20.502	1'44.966	249.3	11:41'58.514
13	1.722	26.236	32.549	23.655	20.454	1'44.616	248.8	11:43'43.130
14	1.720	26.270	32.738	23.676	20.547	1'44.751	248.8	11:45'27.743
15	1.726	26.079	32.750	23.443	20.552	1'44.550	248.8	11:47'12.431
16	1.721	26.213	32.647	23.569	20.545	1'44.695	249.3	11:48'57.126
17	1.727	26.132	32.483	23.438	20.541	1'44.321	247.6	11:50'41.447
18	1.723	26.088	32.420	23.532	20.537	1'44.300	248.8	11:52'25.747
19	1.729	26.306	32.654	23.678	20.717	1'45.084	247.0	11:54'10.831

12 C. GOBBI (1'44.402)								
Lap	Seg. 1	Seg. 2	Seg. 3	Seg. 4	Seg. 5	Lap Time	km/h	Local Time
1			33.550	23.702	20.666	1'54.821		11:22'43.804
2	1.720	26.409	33.130	23.532	20.525	1'45.316	250.5	11:24'29.120
3	1.714	25.977	32.555	23.979	20.177	1'44.402	249.9	11:26'13.522
4	1.706	26.385	32.712	23.441	20.595	1'44.839	250.5	11:27'58.361
5	1.704	26.252	32.674	23.637	20.395	1'44.662	252.3	11:29'43.023
6	1.713	26.228	32.708	23.540	20.466	1'44.655	251.1	11:31'27.678
7	1.707	26.288	32.517	23.529	20.565	1'44.606	251.7	11:33'12.284
8	1.718	26.333	32.702	23.642	20.638	1'45.033	248.2	11:34'57.317
9	1.728	26.443	32.725	23.732	20.605	1'45.233	249.3	11:36'42.550
10	1.732	26.594	33.162	24.051	20.616	1'46.155	248.2	11:38'28.705
11	1.707	26.350	32.763	23.606	20.586	1'45.012	249.9	11:40'13.717
12	1.719	26.498	32.771	23.494	20.557	1'45.039	249.3	11:41'58.756
13	1.730	26.106	32.664	23.636	20.			



Start at 11:20'48.983

10	1.750	26.786	32.978	23.765	20.784	1'46.063	245.3	11:38'24.726
11	1.759	26.464	32.998	23.794	20.894	1'45.909	243.1	11:40'10.635
12	1.754	26.227	32.899	23.804	20.935	1'45.619	244.2	11:41'56.254
13	1.768	26.787	33.124	24.263	20.622	1'46.564	242.0	11:43'42.818
14	1.754	26.423	34.772	23.899	21.133	1'47.981	244.2	11:45'30.799
15	1.758	26.135	32.973	23.755	35.193	1'59.814 P	243.7	11:47'30.613

83 L. EPIS (1'43.867)

Lap	Seg. 1	Seg. 2	Seg. 3	Seg. 4	Seg. 5	Lap Time	km/h	Local Time
1			33.630	23.701	20.486	1'53.928 P		11:22'42.911
2	1.693	26.634	32.994	23.617	20.204	1'45.142	254.0	11:24'28.053
3	1.713	26.140	32.625	23.714	20.366	1'44.558	250.5	11:26'12.611
4	1.763	25.847	32.590	23.427	20.328	1'43.955	244.2	11:27'56.566
5	1.726	25.758	32.698	23.348	20.337	1'43.867	249.3	11:29'40.433
6	1.718	25.932	32.542	23.623	20.135	1'43.950	248.8	11:31'24.383
7	1.732	25.974	32.401	23.485	20.395	1'43.987	247.0	11:33'08.370
8	1.718	26.123	32.858	23.638	20.347	1'44.684	249.9	11:34'53.054
9	1.782	26.068	32.785	23.765	20.598	1'44.998	242.0	11:36'38.052

4 G. REA (1'41.358)

Lap	Seg. 1	Seg. 2	Seg. 3	Seg. 4	Seg. 5	Lap Time	km/h	Local Time
1			32.261	23.543	20.119	1'48.482		11:22'37.465
2	1.736	25.589	32.029	23.081	19.960	1'42.395	247.6	11:24'19.860
3	1.727	25.277	31.789	23.198	20.022	1'42.013	248.8	11:26'01.873
4	1.722	25.394	31.726	23.507	20.101	1'42.450	249.3	11:27'44.323
5	1.740	25.302	31.867	23.020	19.885	1'41.814	246.5	11:29'26.137
6	1.712	25.199	31.688	22.909	19.850	1'41.358	251.1	11:31'07.495
7	1.715	25.302	31.928	23.044	19.822	1'41.811	250.5	11:32'49.306
8	1.707	25.329	48.696	36.476	38.423	2'30.631 P	250.5	11:35'19.937

35 S. HILL (1'49.566)

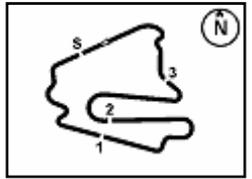
Lap	Seg. 1	Seg. 2	Seg. 3	Seg. 4	Seg. 5	Lap Time	km/h	Local Time
1			34.716	24.110	20.647	1'56.210 P		11:22'45.193
2	1.744	26.524	32.966	1'08.681	21.711	2'31.626	247.0	11:25'16.819
3	1.797	27.233	34.337	24.916	21.283	1'49.566	239.3	11:27'06.385
4	1.798	27.908	38.226	25.670	57.328	2'30.930 P	238.3	11:29'37.315

P = Pits In/Out - C = Lap-Time Cancelled

These data/results cannot be reproduced, stored and/or transmitted in whole or in part by any manner of electronic, mechanical, photocopying, recording, broadcasting or otherwise now known or herein after developed without the previous express consent by the copyright owner, except for reproduction in daily press and regular printed publications on sale to the public within 60 days of the event related to those data/results and always provided that copyright symbol appears together as follows below.

© DORNA WSBK ORGANIZATION Srl 2016



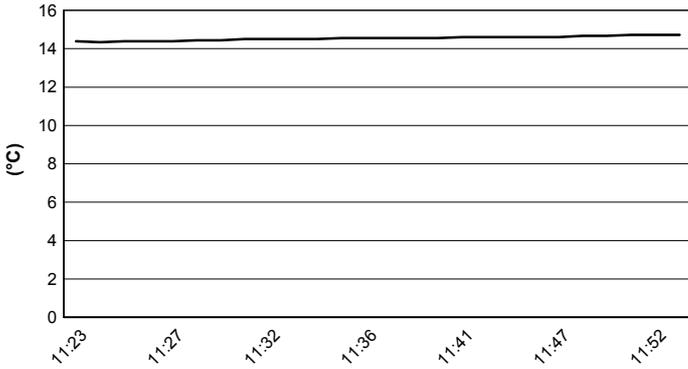


Lausitzring 4.265 m

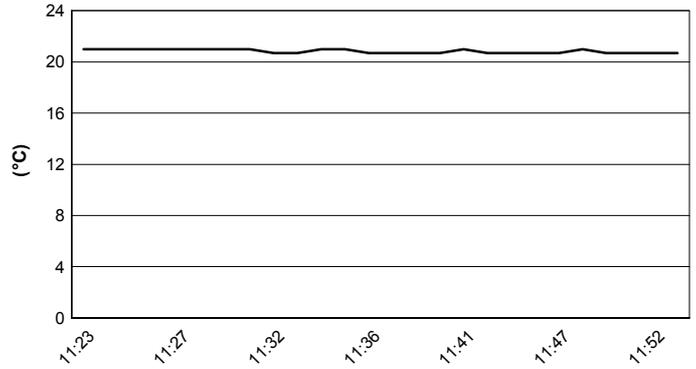
German Round, 16-17-18 September 2016
World Supersport - Weather Report Race

Session started 11:21 Session ended 11:54

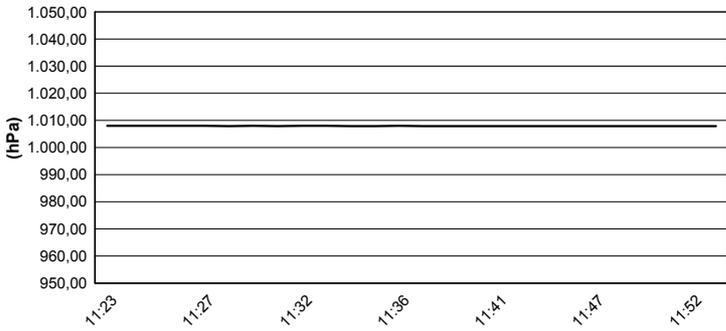
Air Temperature



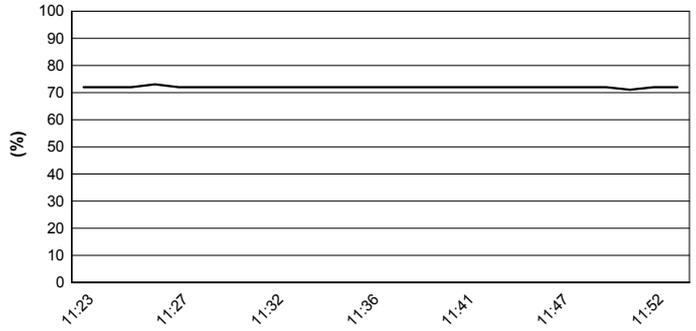
Track Temperature



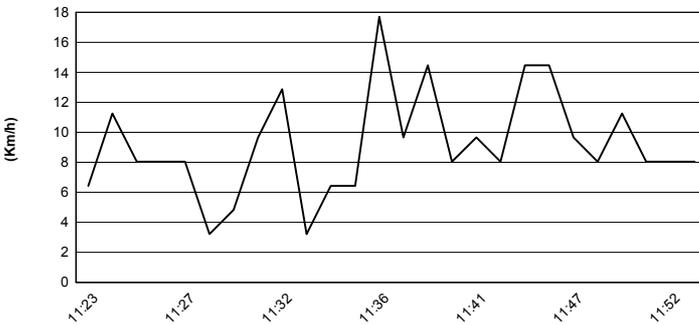
Air Pressure



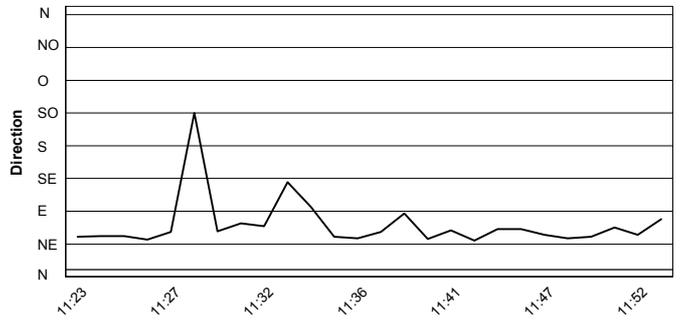
Humidity



Wind Speed

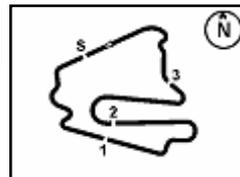


Wind Direction



These data/results cannot be reproduced, stored and/or transmitted in whole or in part by any manner of electronic, mechanical, photocopying, recording, broadcasting or otherwise now known or herein after developed without the previous express consent by the copyright owner, except for reproduction in daily press and regular printed publications on sale to the public within 60 days of the event related to those data/results and always provided that copyright symbol appears together as follows below.
© DORNA WSBK ORGANIZATION Srl 2016





German Round, 16-17-18 September 2016

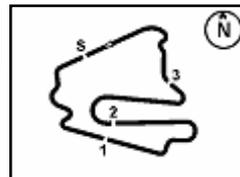
World Supersport - Championship Standings

Points	Points From First	Points From Previous	Rounds														
			February 28 PHILLIP ISLAND	March 13 BURIRAM	April 3 ARAGON	April 17 ASSEN	May 1 IMOLA	May 15 SEPANG	May 29 DONINGTON PARK	June 19 MISANO	September 18 LAUSITZRING	October 2 MAGNY-COURS	October 16 JEREZ	October 28 LOSAIL			
1	171			20 4	25 2	16 2	25 1	10 1	25 1	25 1	25 1						
2	118	53	25 1	13 1	20 1	13 1	2	8 2	16 2	13 2	10 2						
3	109	62	9	11 5	16 2	5	8	16 6	13 5	20 3	20 3	13 3					
4	91	80	18		25 3	13 3	4	20 3	9 3	8 4	5	16 4					
5	81	90	10	9 7	7 7	10	20 5	8	16 6	13 6	16 4	5					
6	75	96	6		11 12	5 10	25 3	6 4	11 4	10 5	7	7 6					
7	74	97	1	10 6	10 4	7	11 7	13 5	7 7	9 7	10 6	4 7					
8	65	106	9	20 2	4	9 4	5 6	9 6	6 8	5 8	8	11 8					
9	52	119	13				9 18	8 15	25 9	7 9	9	3 9					
10	40	131	12	3 13	9 11	8 7	12	14	20 10	10	10	10					
11	37	134	3		8 13	17	19	20	3 20	6 18	11 15	9 11					
12	33	138	4	8 8	6 9	2 10	7 11	10 9	11	11	11	12					
13	32	139	1		2 20	24	4 23	24	2 21	11 17	8 16	5 13					
14	31	140	1	5 11	17	16 6	3 10	7 10	12	12	12	14					
15	31	140	0			10 16	8 13	3 13	15	15	9 13	1 14					
16	30	141	1	13 4	10	6 9	6 9	11	5 13	13	13	16					
17	26	145	4			11 14	16	11 12	14	4 14	17	17					
18	22	149	4			3 23	10 15	4 15	16	3 16	18	2 18					
19	20	151	2									20 19					
20	17	154	3		4 19	7 14	16	5 17	17	19	1	19	20				
21	16	155	1	16 3	7	10	14	17	17	19	20	21					
22	15	156	1								7 23	8 22					
23	15	156	0	7 9	14	18	20	2 19	4 19	2 21	21	22					
24	13	158	2						1 27	1 26	5 23	6 24					
25	9	162	4	6 10	1 14	18	20	21	22	22	2 22	25					

First Line: Championship Standings - Second Line: Ranking Progression

These data/results cannot be reproduced, stored and/or transmitted in whole or in part by any manner of electronic, mechanical, photocopying, recording, broadcasting or otherwise now known or herein after developed without the previous express consent by the copyright owner, except for reproduction in daily press and regular printed publications on sale to the public within 60 days of the event related to those data/results and always provided that copyright symbol appears together as follows below.

© DORNA WSBK ORGANIZATION Srl 2016



Lausitzring 4.265 m

German Round, 16-17-18 September 2016

World Supersport - Championship Standings

2 / 3

	Points	Points From First	Points From Previous	February 28 PHILLIP ISLAND	March 13 BURIRAM	April 3 ARAGON	April 17 ASSEN	May 1 IMOLA	May 15 SEPANG	May 29 DONINGTON PARK	June 19 MISANO	September 18 LAUSITZRING	October 2 MAGNY-COURS	October 16 JEREZ	October 28 LOSAIL				
26 SCOTT Glenn (AUS)	7	164	2	4 12	3 14	18	20	21	22	22	23	26							
27 RYDE Kyle (GBR)	7	164	0			4 22	2 23	1 21	22	22	23	26							
28 STIRPE Davide (ITA)	6	165	1								6 27	28							
29 KRAISART Decha (THA)	5	166	1		5 17	21	25	25	25	25	28	29							
30 MANFREDI Kevin (ITA)	4	167	1								4 29	30							
31 MORCIANO Luigi (ITA)	3	168	1								3 30	31							
32 PHILLIS Alex (AUS)	2	169	1	2 14	20	24	26	26	26	26	31	32							
33 TANGRE Cédric (FRA)	1	170	1				1 27	27	27	28	32	33							
34 CALERO Nacho (ESP)	1	170	0			1 26	27	27	27	28	32	33							
35 LEVY Mitch (AUS)	1	170	0	1 15	22	26	27	27	27	28	32	33							

First Line: Championship Standings - Second Line: Ranking Progression

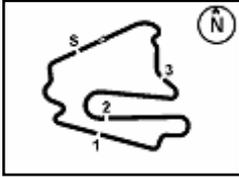
These data/results cannot be reproduced, stored and/or transmitted in whole or in part by any manner of electronic, mechanical, photocopying, recording, broadcasting or otherwise now known or herein after developed without the previous express consent by the copyright owner, except for reproduction in daily press and regular printed publications on sale to the public within 60 days of the event related to those data/results and always provided that copyright symbol appears together as follows below.

© DORNA WSBK ORGANIZATION Srl 2016



FIM Europe Supersport Cup

48



Lausitzring 4.265 m

3 / 3

German Round, 16-17-18 September 2016 Championship Standings

Points	Points From First	Points From Previous	European Supersport													
			February 28 PHILLIP ISLAND	March 13 BURIRAM	April 3 ARAGON	April 17 ASSEN	May 1 IMOLA	May 15 SEPANG	May 29 DONINGTON PARK	June 19 MISANO	September 18 LAUSITZRING	October 2 MAGNY-COURS	October 16 JEREZ	October 28 LOSAIL		
1 BASSANI Axel (ITA)	31				10 2	8 1	3 2	2	2	9 1	1 1					
2 ZACCONE Alessandro (ITA)	26 5			11 1	3	11 1	1	4 1	2	2						
3 MIKHALCHIK Illia (UKR)	22 9 4			3 3	10 2	4 3	3	3 3	3	2 3						
4 STIRPE Davide (ITA)	6 25 16								6 4	4						
5 TANGRE Cédric (FRA)	1 30 5				1 4	4	4	4	4	5	5					

First Line: Championship Standings - Second Line: Ranking Progression

These data/results cannot be reproduced, stored and/or transmitted in whole or in part by any manner of electronic, mechanical, photocopying, recording, broadcasting or otherwise now known or herein after developed without the previous express consent by the copyright owner, except for reproduction in daily press and regular printed publications on sale to the public within 60 days of the event related to those data/results and always provided that copyright symbol appears together as follows below.

© DORNA WSBK ORGANIZATION Srl 2016

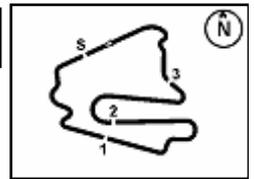
FICR PERUGIA TIMING



Official Tyre Supplier



Official Timekeeper



Lausitzring 4.265 m

German Round, 16-17-18 September 2016

World Supersport - Manufacturers Standings

Points	Points From First	Points From Previous	Rounds														
			February 28 PHILLIP ISLAND	March 13 BURIRAM	April 3 ARAGON	April 17 ASSEN	May 1 IMOLA	May 15 SEPANG	May 29 DONINGTON PARK	June 19 MISANO	September 18 LAUSITZRING	October 2 MAGNY-COURS	October 16 JEREZ	October 28 LOSAIL			
1	KAWASAKI	206	25 1	20 1	25 1	16 1	25 1	20 1	25 1	25 1	25 1						
2	HONDA	164	42	20 2	16 2	9 3	25 3	16 3	25 2	20 2	20 2	13 2					
3	MV AGUSTA	152	54	12	10 4	25 3	16 2	20 2	20 2	16 3	13 3	16 3					
4	YAMAHA	48	158	104	16 3	5 4	4 4	2 4	1 4		4 4	20 4					
5	TRIUMPH	30	176	18			4 5	5 5	2 5	11 5	8 5	5 5					
6	SUZUKI	5	201	25			1 6	6 6		6 6	4 6	6 6					

First Line: Championship Standings - Second Line: Ranking Progression

These data/results cannot be reproduced, stored and/or transmitted in whole or in part by any manner of electronic, mechanical, photocopying, recording, broadcasting or otherwise now known or herein after developed without the previous express consent by the copyright owner, except for reproduction in daily press and regular printed publications on sale to the public within 60 days of the event related to those data/results and always provided that copyright symbol appears together as follows below.

© DORNA WSBK ORGANIZATION Srl 2016

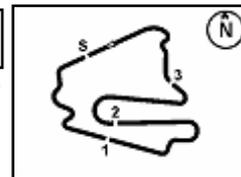
FIK R PERUGIA TIMING



Official Tyre Supplier



Official Timekeeper



Lausitzring 4.265 m

German Round, 16-17-18 September 2016

World Supersport - Pirelli Best Lap Award

Points	Points From First	Points From Previous	February 28	March 13	April 3	April 17	May 1	May 15	May 29	June 19	September 18	October 2	October 16	October 28	
			PHILLIP ISLAND	BURIRAM	ARAGON	ASSEN	IMOLA	SEPANG	DONINGTON PARK	MISANO	LAUSITZRING	MAGNY-COURS	JEREZ	LOSAIL	
Fastest Laps															
1 SMITH Kyle (GBR)	3			1		1			1						
2 SOFUOGLU Kenan (TUR)	2 1				1					1					
3 JACOBSEN Patrick (USA)	1 2 1							1							
4 CLUZEL Jules (FRA)	1 2 0						1								
5 ZANETTI Lorenzo (ITA)	1 2 0		1												
6 TUULI Niki (FIN)	1 2 0										1				

These data/results cannot be reproduced, stored and/or transmitted in whole or in part by any manner of electronic, mechanical, photocopying, recording, broadcasting or otherwise now known or herein after developed without the previous express consent by the copyright owner, except for reproduction in daily press and regular printed publications on sale to the public within 60 days of the event related to those data/results and always provided that copyright symbol appears together as follows below.

© DORNA WSBK ORGANIZATION Srl 2016

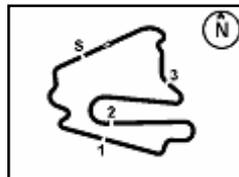
FKR PERUGIA TIMING



Official Tyre Supplier



Official Timekeeper



Lausitzring 4.265 m

German Round, 16-17-18 September 2016

World Supersport - Rider's Performance

1 / 2

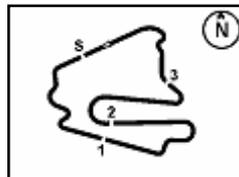
	Points	Points From First	Points From Previous	February 28 PHILLIP ISLAND		March 13 BURIRAM		April 3 ARAGON		April 17 ASSEN		May 1 IMOLA		May 15 SEPANG		May 29 DONINGTON PARK		June 19 MISANO		September 18 LAUSITZRING		October 2 MAGNY-COURS		October 16 JEREZ		October 28 LOSAIL							
				G	R	G	R	G	R	G	R	G	R	G	R	G	R	G	R	G	R	G	R	G	R	G	R	G	R	G	R	G	R
1 SOFUOGLU	171			1	Rt	3	2	1	1	3	3	2	1	1	6	1	1	2	1	1	1												
2 KRUMMENACHER	118	53		3	1	2	4	2	2	1	4	4		2	8	5	3	4	4	5	6												
3 JACOBSEN	109	62	9	2	5	4	3	4	Rt	4	Rt	3	3	4	4	2	2	3	2	9	4												
4 CLUZEL	91	80	18	8	17	1	1	3	4	13	18	1	2	7	7	13	8	8	Rt	6	3												
5 REA	81	90	10	18	7	9	9	9	Rt	8	2	9	Rt	3	3	7	4	11	3	3	Rt												
6 SMITH	75	96	6	10	Rt	6	5	18	11	6	1	14	10	15	5	8	6	20	Rt	12	9												
7 BALDOLINI	74	97	1	6	6	5	6	7	Rt	5	5	8	4	14	9	4	7	13	6	16	12												
8 CARICASULO	65	106	9	4	2	15	17	16	7	20	11	7	7	11	10	15	11	1	Ex	11	5												
9 BADOVINI	52	119	13							15	7	6	8	6	1	6	9	6	Rt	8	13												
10 KHAIRUDDIN	40	131	12	17	13	13	7	17	8	22	20	11	25	5	2	22	20	29	Rt	24	22												
11 ZANETTI	37	134	3	5	Rt	16	8	6	Rt	9	29	5	Ex	12	13	9	10	15	5	7	7												
12 JEZEK	33	138	4	14	8	17	10	20	14	7	9	10	6	9	17	12	Rt			26	Rt												
13 STAPLEFORD	32	139	1							2	12	37	18	17	14	3	5	10	8	10	11												
14 TEROL	31	140	1	11	11	8	Rt	8	3	14	13	13	9	10	Rt	18	Rt	24	18														
15 BASSANI	31	140	0					12	6	24	8	17	13			19	17	19	7	18	15												
16 GAMARINO	30	141	1	7	4	20	16	5	10	18	10	18	16	13	11	14	Rt	5	Rt	25	19												
17 ZACCONE	26	145	4					10	5	16	19	12	5			11	12	7	Rt	15	Rt												
18 MIKHALCHIK	22	149	4					15	13	11	6	20	12			10	13	9	16	14	14												
19 TUULI	20	151	2																	2	2												
20 WAHR	17	154	3	12		11	12	14	9	10	16	16	11	18	Rt			28	15	13	16												
21 WEST	16	155	1	13	3					12																							
22 BERGMAN	15	156	1	15	16	10	14			25	25	30	24	20	18	21	16	14	9	4	8												
23 ROLFO	15	156	0	22	9	23	18	11	Rt	17	22	15	14	8	12	20	14	12	Rt	19	18												
24 OKUBO	13	158	2	19	Rt	12	20	27	16	27	24	26	19	16	15	16	15	16	11	20	10												
25 WAGNER	9	162	4	16	10	21	15	22	Rt			21	17	21	16	29	19	27	14														
26 SCOTT	7	164	2	20	12	18	13	35								34																	
27 RYDE	7	164	0	9	19	19	Rt	13	12	21	14	22	15			26	21	33	22	17	17												
28 STIRPE	6	165	1					19	19	19	23	24	21			30	27	17	10	32	26												
29 KRAISART	5	166	1			14	11																										
30 MANFREDI	4	167	1															36	12														
31 MORCIANO	3	168	1															18	13														
32 PHILLIS	2	169	1	23	14																												
33 TANGRE	1	170	1					29	Rt		15	31	26			25	26	31	21	28	25												

G = Grid - 1 = Race 1 - 2 = Race 2

Ns = Did Not Start - Rt = Retired - Ex = Excluded

These data/results cannot be reproduced, stored and/or transmitted in whole or in part by any manner of electronic, mechanical, photocopying, recording, broadcasting or otherwise now known or herein after developed without the previous express consent by the copyright owner, except for reproduction in daily press and regular printed publications on sale to the public within 60 days of the event related to those data/results and always provided that copyright symbol appears together as follows below.

© DORNA WSBK ORGANIZATION Srl 2016



Lausitzring 4.265 m

German Round, 16-17-18 September 2016

World Supersport - Rider's Performance

2 / 2

	Points	Points From First	Points From Previous	February 28 PHILLIP ISLAND		March 13 BURIRAM		April 3 ARAGON		April 17 ASSEN		May 1 IMOLA		May 15 SEPANG		May 29 DONINGTON PARK		June 19 MISANO		September 18 LAUSITZRING		October 2 MAGNY-COURS		October 16 JEREZ		October 28 LOSAIL								
				G	R	G	R	G	R	G	R	G	R	G	R	G	R	G	R	G	R	G	R	G	R	G	R	G	R	G	R	G	R	G
34 CALERO	1	170	0	21	18	22	19	21	15		26	27	22	19	21	24	24	26	Rt	27	24													
35 LEVY	1	170	0	24	15																													

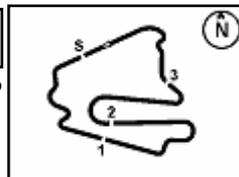
G = Grid - 1 = Race 1 - 2 = Race 2

Ns = Did Not Start - Rt = Retired - Ex = Excluded

These data/results cannot be reproduced, stored and/or transmitted in whole or in part by any manner of electronic, mechanical, photocopying, recording, broadcasting or otherwise now known or herein after developed without the previous express consent by the copyright owner, except for reproduction in daily press and regular printed publications on sale to the public within 60 days of the event related to those data/results and always provided that copyright symbol appears together as follows below.

© DORNA WSBK ORGANIZATION Srl 2016





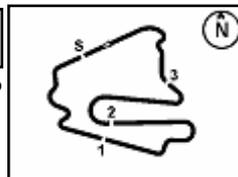
German Round, 16-17-18 September 2016

World Supersport - Best Laps & Speeds

No.	Rider	Best Lap	FP1	FP2	FP3	SP1	SP2	WU	RC
	Nat Bike	laps speed	laps speed	laps speed	laps speed	laps speed	laps speed	laps speed	laps speed
1	1 K. SOFUOGLU TUR Kawasaki ZX-6R	1'40.778 70 251	1'41.760 13 250	1'40.901 19 248	1'56.994 6 240		1'40.778 5 246	1'41.328 8 251	1'41.162 19 250
2	66 N. TUULI FIN Yamaha YZF R6	1'41.035 64 252	1'42.981 9 245	1'41.633 15 246	1'58.554 6 234		1'41.337 7 246	1'41.811 8 252	1'41.035 19 252
3	4 G. REA GBR MV Agusta F3 675	1'41.358 67 251	1'42.734 22 249	1'41.374 21 246	1'58.166 6 240		1'41.470 7 248	1'44.737 3 246	1'41.358 8 251
4	64 F. CARICASULO ITA Honda CBR600RR	1'41.444 86 249	1'42.921 24 246	1'41.872 23 245	1'58.434 6 239		1'42.071 6 246	1'42.673 8 249	1'41.444 19 249
5	16 J. CLUZEL FRA MV Agusta F3 675	1'41.472 70 254	1'42.324 20 246	1'41.818 11 245	1'59.210 6 239		1'41.647 6 246	1'42.296 8 249	1'41.472 19 254
6	21 R. KRUMMENACHER SUI Kawasaki ZX-6R	1'41.493 82 255	1'42.903 20 246	1'42.213 23 246	1'58.798 7 238		1'41.609 7 246	1'42.411 6 248	1'41.493 19 255
7	71 C. BERGMAN SWE Honda CBR600RR	1'41.605 83 250	1'42.405 22 245	1'41.943 21 246	2'01.230 6 240		1'41.605 7 245	1'42.107 8 250	1'41.828 19 250
8	87 L. ZANETTI ITA MV Agusta F3 675	1'41.673 82 253	1'43.275 18 250	1'42.531 19 246	2'00.682 6 240	1'42.369 6 251	1'41.673 6 249	1'43.241 8 250	1'41.802 19 253
9	2 P. JACOBSEN USA Honda CBR600RR	1'41.866 85 256	1'42.184 23 254	1'42.228 23 252	2'00.408 6 225		1'41.954 6 250	1'42.118 8 256	1'41.866 19 255
10	86 A. BADOVINI ITA Honda CBR600RR	1'41.870 68 254	1'43.580 19 249	1'42.116 18 248	1'56.411 6 240		1'41.870 6 249		1'42.365 19 254
11	111 K. SMITH GBR Honda CBR600RR	1'41.880 92 254	1'42.934 22 246	1'42.329 23 248	1'56.397 7 239	1'42.358 7 246	1'42.444 7 244	1'44.283 7 249	1'41.880 19 254
12	81 L. STAPLEFORD GBR Triumph Daytona 675	1'42.023 80 252	1'42.212 18 245	1'42.561 22 246	2'01.373 6 226		1'42.023 7 248	1'42.520 8 251	1'42.307 19 252
13	55 I. MIKHALCHIK UKR Kawasaki ZX-6R	1'42.040 76 251	1'43.666 22 244	1'43.134 19 244	2'01.885 5 236	1'42.565 3 244		1'43.255 8 248	1'42.040 19 251
14	47 A. BASSANI ITA Kawasaki ZX-6R	1'42.232 83 255	1'44.776 21 248	1'42.915 22 252	2'01.868 6 237	1'42.891 7 253		1'43.389 8 255	1'42.232 19 253
15	65 M. CANDUCCI ITA MV Agusta F3 675	1'42.249 81 254	1'45.462 20 245	1'43.747 22 249	2'08.580 4 237	1'43.058 8 252		1'43.591 8 245	1'42.249 19 254
16	63 Z. KHAIRUDDIN MAS Kawasaki ZX-6R	1'42.286 77 254	1'43.883 19 249	1'42.286 21 249	2'01.109 6 237	1'43.339 5 246		1'43.289 7 252	1'42.887 19 254
17	25 A. BALDOLINI ITA MV Agusta F3 675	1'42.289 79 253	1'43.054 20 248	1'42.775 19 249	1'58.515 7 243	1'42.823 6 248		1'42.364 8 253	1'42.289 19 253
18	78 H. OKUBO JPN Honda CBR600RR	1'42.351 82 256	1'42.846 19 247	1'42.634 22 249	1'59.153 7 235	1'43.012 7 243		1'43.259 8 248	1'42.351 19 256
19	19 K. WAHR GER Honda CBR600RR	1'42.535 82 251	1'43.741 24 245	1'42.535 19 246	2'02.055 6 230	1'42.563 6 243		1'43.321 8 249	1'42.620 19 251
20	11 C. GAMARINO ITA Kawasaki ZX-6R	1'42.619 73 252	1'44.461 19 246	1'43.596 19 246	2'05.467 3 220	1'43.721 5 243		1'43.494 8 247	1'42.619 19 252

These data/results cannot be reproduced, stored and/or transmitted in whole or in part by any manner of electronic, mechanical, photocopying, recording, broadcasting or otherwise now known or herein after developed without the previous express consent by the copyright owner, except for reproduction in daily press and regular printed publications on sale to the public within 60 days of the event related to those data/results and always provided that copyright symbol appears together as follows below.

© DORNA WSBK ORGANIZATION Srl 2016



German Round, 16-17-18 September 2016

World Supersport - Best Laps & Speeds

No.	Rider		Best Lap		FP1		FP2		FP3		SP1		SP2		WU		RC	
	Nat	Bike	laps	speed	laps	speed	laps	speed	laps	speed	laps	speed	laps	speed	laps	speed	laps	speed
21	61 A. ZACCONE		1'42.687		1'44.281		1'43.568		2'03.600		1'42.687				1'43.002			
	ITA	Kawasaki ZX-6R	70	250	25	246	24	248	6	232	7	250	8	250				
22	77 K. RYDE		1'42.715		1'44.783		1'43.422		2'08.985		1'42.839				1'43.009		1'42.715	
	GBR	Kawasaki ZX-6R	81	253	22	248	21	249	5	229	6	250	8	252	19	253		
23	22 E. LAHTI		1'42.825		1'43.746		1'43.180		2'03.165		1'43.050				1'43.561		1'42.825	
	FIN	Suzuki GSX-R600	86	250	22	239	24	239	6	236	7	249	8	244	19	250		
24	44 R. ROLFO		1'42.851		1'43.188		1'42.851		2'04.518		1'42.957				1'43.294		1'42.914	
	ITA	MV Agusta F3 675	80	248	23	241	17	241	6	234	7	248	8	248	19	248		
25	38 H. SOOMER		1'43.307		1'44.149		1'43.703		2'02.604		1'43.307				1'44.059		1'43.322	
	EST	Yamaha YZF R6	78	250	20	244	19	244	6	235	6	244	8	248	19	250		
26	10 N. CALERO		1'43.720		1'44.718		1'43.905		2'04.325		1'44.338				1'44.516		1'43.720	
	ESP	Kawasaki ZX-6R	80	252	20	246	23	248	6	238	5	245	7	251	19	252		
27	69 O. JEZEK		1'43.799		1'44.556		1'43.799		2'01.953		1'44.045				1'43.838		1'43.908	
	CZE	Kawasaki ZX-6R	79	248	21	245	23	244	6	236	6	248	8	248	15	248		
28	83 L. EPIS		1'43.867		1'45.241		1'44.595		2'05.831		1'44.706				1'44.675		1'43.867	
	AUS	Kawasaki ZX-6R	71	254	19	248	21	249	6	241	8	248	8	248	9	254		
29	23 C. TANGRE		1'44.017		1'45.586		1'44.017		2'03.175		1'44.518				1'45.569		1'44.202	
	FRA	Suzuki GSX-R600	83	245	21	241	24	244	6	225	5	240	8	245	19	245		
30	6 D. STIRPE		1'44.115		1'45.485		1'44.291		2'12.633		1'45.348				1'44.182		1'44.115	
	ITA	Kawasaki ZX-6R	74	252	16	248	21	249	4	217	6	249	8	250	19	252		
31	12 C. GOBBI		1'44.402		1'45.617		1'45.073		2'05.369		1'45.234				1'45.085		1'44.402	
	ITA	Yamaha YZF R6	71	252	17	246	16	245	6	233	6	244	7	249	19	252		
32	35 S. HILL		1'45.012		1'48.109		1'46.402		2'04.549		1'45.012				1'45.875		1'49.566	
	GBR	Honda CBR600RR	68	247	23	241	21	240	6	234	7	243	7	245	4	247		
33	50 B. ORTT		1'45.843		1'46.878		1'46.535		2'13.068		1'46.133				1'46.137		1'45.843	
	CAN	Honda CBR600RR	90	245	24	239	26	240	6	227	8	240	7	245	19	244		
34	49 C. TOBOLEWSKI		1'51.207		1'52.829		1'51.207		2'09.688						1'52.811			
	USA	Kawasaki ZX-6R	56	244	20	239	23	240	6	214			7	244				
35	7 A. LICCIARDI		1'57.099		1'57.099													
	BEL	Kawasaki ZX-6R	2	231	2	231												

18/09/2016

These data/results cannot be reproduced, stored and/or transmitted in whole or in part by any manner of electronic, mechanical, photocopying, recording, broadcasting or otherwise now known or herein after developed without the previous express consent by the copyright owner, except for reproduction in daily press and regular printed publications on sale to the public within 60 days of the event related to those data/results and always provided that copyright symbol appears together as follows below.

© DORNA WSBK ORGANIZATION Srl 2016

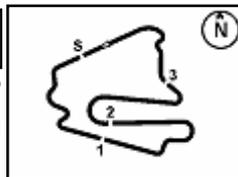
FICR PERUGIA TIMING



Official Tyre Supplier



Official Timekeeper



Lausitzring 4.265 m

German Round, 16-17-18 September 2016

World Supersport - Race Winners

	2013	2014	2015	2016
01 Phillip Island GP Circuit	Sofuoglu K. (Tur) Kaw	Cluzel J. (Fra) Mva	Cluzel J. (Fra) Mva	Krummenacher R. (Sui) Kaw
02 Chang International			Wilairot R. (Tha) Hon	Cluzel J. (Fra) Mva
03 MotorLand Aragon	Foret F. (Fra) Kaw	Sofuoglu K. (Tur) Kaw	Sofuoglu K. (Tur) Kaw	Sofuoglu K. (Tur) Kaw
04 TT Circuit Assen	Lowes S. (Gbr) Yam	van der Mark M. (Ned) Hon	Sofuoglu K. (Tur) Kaw	Smith K. (Gbr) Hon
05 Imola Circuit	Sofuoglu K. (Tur) Kaw	Zanetti L. (Ita) Hon	Sofuoglu K. (Tur) Kaw	Sofuoglu K. (Tur) Kaw
06 Sepang International		van der Mark M. (Ned) Hon	Jacobsen P. (Usa) Hon	Badovini A. (Ita) Hon
07 Donington Park	Lowes S. (Gbr) Yam	van der Mark M. (Ned) Hon	Sofuoglu K. (Tur) Kaw	Sofuoglu K. (Tur) Kaw
08 Misano World Circuit		Cluzel J. (Fra) Mva	Cluzel J. (Fra) Mva	Sofuoglu K. (Tur) Kaw
09 Lausitzring				Sofuoglu K. (Tur) Kaw
10 Circuit de Nevers	Sofuoglu K. (Tur) Kaw	Cluzel J. (Fra) Mva	Jacobsen P. (Usa) Hon	
11 Circuito de Jerez	Lowes S. (Gbr) Yam	van der Mark M. (Ned) Hon	Sofuoglu K. (Tur) Kaw	
12 Losail International		van der Mark M. (Ned) Hon	Smith K. (Gbr) Hon	

2016

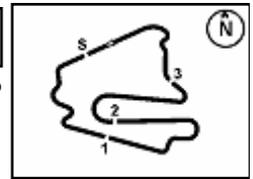
- 5 K. Sofuoglu
- 1 A. Badovini
- 1 J. Cluzel
- 1 R. Krummenacher
- 1 K. Smith

ALL TIMES

- | | | |
|-------------------|-----------------|-------------------|
| 37 K. Sofuoglu | 5 C. Crutchlow | 1 P. Riba |
| 16 F. Foret | 4 J. Whitham | 1 W. Zeelenberg |
| 12 S. Charpentier | 4 K. Curtain | 1 G. Nannelli |
| 12 E. Laverty | 4 C. Vermeulen | 1 J. Vd Goorbergh |
| 11 K. Muggeridge | 3 I. MacPherson | 1 L. Lanzi |
| 11 J. Cluzel | 3 C. Kellner | 1 A. Badovini |
| 8 S. Lowes | 3 L. Scassa | 1 Y. Tiberio |
| 7 A. Pitt | 3 J. Lascorz | 1 M. Roccoli |
| 6 P. Casoli | 3 J. Rea | 1 M. Pirro |
| 6 K. Fujiwara | 2 R. Xaus | 1 G. Rea |
| 6 S. Chambon | 2 J. Brookes | 1 L. Zanetti |
| 6 J. Teuchert | 2 A. West | 1 R. Wilairot |
| 6 B. Parkes | 2 K. Smith | 1 R. |
| 6 C. Davies | 2 P. Jacobsen | Krummenacher |
| 6 M. van der Mark | 1 P. Bontempi | |

These data/results cannot be reproduced, stored and/or transmitted in whole or in part by any manner of electronic, mechanical, photocopying, recording, broadcasting or otherwise now known or herein after developed without the previous express consent by the copyright owner, except for reproduction in daily press and regular printed publications on sale to the public within 60 days of the event related to those data/results and always provided that copyright symbol appears together as follows below.

© DORNA WSBK ORGANIZATION Srl 2016



German Round, 16-17-18 September 2016

World Supersport - Team Standings

	February 28 PHILLIP ISLAND	March 13 BURIRAM	April 3 ARAGON	April 17 ASSEN	May 1 IMOLA	May 15 SEPANG	May 29 DONINGTON PARK	June 19 MISANO	September 18 LAUSITZRING	October 2 MAGNY-COURS	October 16 JEREZ	October 28 LOSAIL	
1 Kawasaki Puccetti Racing	289												
SOFUOGLU Kenan	171	20	25	16	25	10	25	25	25				
KRUMMENACHER Randy	118	25	13	20	13	8	16	13	10				
2 MV Agusta Reparto Corse	128												
CLUZEL Jules	91	25	13		20	9	8		16				
ZANETTI Lorenzo	37	8				3	6	11	9				
3 Honda World Supersport Team	109												
JACOBSEN Patrick	109	11	16		16	13	20	20	13				
4 CIA Landlord Insurance Honda	99												
SMITH Kyle	75		11	5	25	6	11	10		7			
BERGMAN Christoffer	15								8				
OKUBO Hikari	7					1	1	5					
STAPLEFORD Luke	2		2										
5 GRT Racing Team	90												
REA Gino	81	9	7		20		16	13	16				
WAGNER Aiden	9	6	1						2				
6 Gemar Balloons - Team Lorini	76												
BADOVINI Ayrton	52				9	8	25	7		3			
WAHR Kevin	17		4	7		5			1				
SCOTT Glenn	7	4	3										
7 Race Department ATK#25	74												
BALDOLINI Alex	74	10	10		11	13	7	9	10	4			
8 Team GoEleven	66												
JEZEK Ondrej	33	8	6	2	7	10							
GAMARINO Christian	30	13		6	6		5						
MORCIANO Luigi	3							3					
9 Bardahl Evan Bros. Honda Racing	65												
CARICASULO Federico	65	20		9	5	9	6	5		11			
10 San Carlo Team Italia	57												
BASSANI Axel	31			10	8	3			9	1			
ZACCONE Alessandro	26			11		11		4					
11 Orelec Racing VerdNatura	41												
KHAIRUDDIN Zulfahmi	40	3	9	8			20						
CALERO Nacho	1			1									
12 Schmidt Racing	31												
TEROL Nicolas	31	5		16	3	7							
13 Profile Racing	30												
STAPLEFORD Luke	30				4		2	11	8	5			
14 DS Junior Team	22												
MIKHALCHIK Illia	22			3	10	4		3		2			
15 Kallio Racing	20												
TUULI Niki	20									20			
16 Tribeca Racing	16												
WEST Anthony	16	16											
17 Team Factory Vamag	15												
ROLFO Roberto	15	7				2	4	2					
18 Ranieri Med - SC Racing	7												
RYDE Kyle	7			4	2	1							
19 Scuderia Maranga Racing	6												
STIRPE Davide	6								6				
20 Yamaha Thailand Racing Team	5												
KRAISART Decha	5		5										

These data/results cannot be reproduced, stored and/or transmitted in whole or in part by any manner of electronic, mechanical, photocopying, recording, broadcasting or otherwise now known or herein after developed without the previous express consent by the copyright owner, except for reproduction in daily press and regular printed publications on sale to the public within 60 days of the event related to those data/results and always provided that copyright symbol appears together as follows below.

© DORNA WSBK ORGANIZATION Srl 2016

FICR PERUGIA TIMING



Official Tyre Supplier



Official Timekeeper

