

Riviera di Rimini Round, 17-18-19 June 2016

Superstock 1000 - Results Qualifying

Misano World Circuit 4.226 m

1 / 2

No.	Rider	Nat	Team	Bike	Time	Gap	Rel.	Laps	Speed	
									Avg	Max
1	5 M. FACCANI	ITA	Triple-M Racing	Ducati Panigale R	1'37.321			11	156,324	255,9
2	35 R. DE ROSA	ITA	Althea BMW Racing Team	BMW S 1000 RR	1'37.464	0.143	0.143	10	156,095	260,9
3	36 L. MERCADO	ARG	Aruba.it Racing - Junior Team	Ducati Panigale R	1'37.573	0.252	0.109	13	155,920	257,8
4	74 K. CALIA	ITA	Nuova M2 Racing	Aprilia RSV4 RF	1'37.650	0.329	0.077	15	155,797	259,0
5	2 R. TAMBURINI	ITA	Nuova M2 Racing	Aprilia RSV4 RF	1'37.732	0.411	0.082	4	155,667	260,2
6	54 T. RAZGATLIOGLU	TUR	Kawasaki Puccetti Racing	Kawasaki ZX-10R	1'37.786	0.465	0.054	14	155,581	259,0
7	59 A. MANTOVANI	ITA	Guandalini Racing Yamaha	Yamaha YZF R1	1'38.105	0.784	0.319	11	155,075	256,5
8	144 L. MAHIAS	FRA	PATA Yamaha Official Stock Team	Yamaha YZF R1	1'38.307	0.986	0.202	11	154,756	256,5
9	11 J. GUARNONI	FRA	Pedercini Racing Kawasaki	Kawasaki ZX-10R	1'38.360	1.039	0.053	12	154,673	254,1
10	43 F. MASSEI	ITA	Team Trasimeno	Yamaha YZF R1	1'38.400	1.079	0.040	13	154,610	255,9
11	70 L. VITALI	ITA	Team 2R Racing	BMW S 1000 RR	1'38.401	1.080	0.001	12	154,608	257,1
12	31 M. FERRARI	ITA	DMR Racing Team	BMW S 1000 RR	1'38.433	1.112	0.032	13	154,558	257,8
13	53 N. MORRENTINO	ITA	PATA Yamaha Official Stock Team	Yamaha YZF R1	1'38.502	1.181	0.069	12	154,450	256,5
14	44 A. TUCCI	ITA	Berclaz Racing by MotoXracing	Yamaha YZF R1	1'38.581	1.260	0.079	12	154,326	257,8
15	77 W. TESSELS	NED	MTM / HS Kawasaki	Kawasaki ZX-10R	1'38.695	1.374	0.114	14	154,148	254,7
16	19 J. PUFFE	GER	Agro On-Benjan-Kawasaki	Kawasaki ZX-10R	1'38.731	1.410	0.036	8	154,091	252,3
17	3 S. SUCHET	SUI	Berclaz Racing by MotoXracing	Yamaha YZF R1	1'38.813	1.492	0.082	14	153,964	259,0
18	55 F. MARCHIONNI	ITA	Speed Action	Yamaha YZF R1	1'38.989	1.668	0.176	13	153,690	254,1
19	87 L. MARCONI	ITA	Team Trasimeno	Yamaha YZF R1	1'39.022	1.701	0.033	12	153,639	256,5
20	16 G. BLACK	GBR	MTM / HS Kawasaki	Kawasaki ZX-10R	1'39.052	1.731	0.030	14	153,592	251,7
21	47 R. HARTOG	NED	Team Hartog - Jenik - Against Cancer	Kawasaki ZX-10R	1'39.104	1.783	0.052	13	153,511	251,2
22	15 F. SANDI	ITA	Berclaz Racing by MotoXracing	Yamaha YZF R1	1'39.112	1.791	0.008	12	153,499	253,5
23	9 T. FINSTERBUSCH	GER	BCC-Racing Team	Kawasaki ZX-10R	1'39.171	1.850	0.059	12	153,408	255,9
24	8 A. NOCCO	ITA	Team Pedercini	Kawasaki ZX-10R	1'39.326	2.005	0.155	13	153,168	250,0
25	58 E. PUSCEDDU	ITA	SK-Racing Team by Barni	Ducati Panigale R	1'39.370	2.049	0.044	12	153,101	254,1
26	69 D. MCFADDEN	RSA	Agro On-Benjan-Kawasaki	Kawasaki ZX-10R	1'39.389	2.068	0.019	12	153,071	251,2
27	23 C. PONSSON	FRA	Pedercini Racing Kawasaki	Kawasaki ZX-10R	1'39.400	2.079	0.011	14	153,054	254,7
28	52 G. DUWELZ	BEL	D.K. Racing	BMW S 1000 RR	1'39.460	2.139	0.060	13	152,962	251,7
29	66 D. SCHIAVONI	ITA	Team Pedercini	Kawasaki ZX-10R	1'39.488	2.167	0.028	14	152,919	250,0
30	91 L. OPPEDISANO	ITA	Saviofficina Racingteam	Kawasaki ZX-10R	1'39.531	2.210	0.043	13	152,853	252,9
31	81 A. BERNARDI	ITA	FDA Racing Team	BMW S 1000 RR	1'39.556	2.235	0.025	13	152,814	254,1
32	51 E. VIONNET	SUI	Motos Vionnet	BMW S 1000 RR	1'39.721	2.400	0.165	13	152,562	255,3
33	99 F. CAVALLI	ITA	PUNTO MOTO Corse by Clasitaly	Kawasaki ZX-10R	1'39.992	2.671	0.271	13	152,148	255,3
34	13 F. SANCHIONI	ITA	PUNTO MOTO Corse by Clasitaly	Kawasaki ZX-10R	1'40.119	2.798	0.127	11	151,955	252,3
35	82 L. JONES	GBR	Agro On-Benjan-Kawasaki	Kawasaki ZX-10R	1'40.346	3.025	0.227	14	151,611	252,3
36	26 M. SBAIZ	ITA	BWG Racing	Kawasaki ZX-10R	1'42.336	5.015	1.990	12	148,663	252,9
37	32 M. MOSER	GER	Triple-M Racing	Ducati Panigale R	2'03.552	26.231	21.216	6	123,135	221,3
38	12 M. RINALDI	ITA	Aruba.it Racing - Junior Team	Ducati Panigale R				0		

AIR	Humidity:	49%	Temp:	26°C
TRACK	Condition:	Dry	Temp:	45°C

Lap Record:	2015 L.Savadori	1'36.384	157,840	Km/h
Best Lap:	2015 R.De Rosa	1'36.832	157,110	Km/h

These data/results cannot be reproduced, stored and/or transmitted in whole or in part by any manner of electronic, mechanical, photocopying, recording, broadcasting or otherwise now known or herein after developed without the previous express consent by the copyright owner, except for reproduction in daily press and regular printed publications on sale to the public within 60 days of the event related to those data/results and always provided that copyright symbol appears together as follows below.

© DORNA WSBK ORGANIZATION Srl 2016

Start	End	The results are provisional until the end of the time limit for protests and appeals
18/06/2016	14:15	and the completion of the technical checks.
	14:47	

FICR PERUGIA TIMING



Official Tyre Supplier



Official Timekeeper

Riviera di Rimini Round, 17-18-19 June 2016

Superstock 1000 - Results Qualifying

Misano World Circuit 4.226 m

2 / 2

Session Highlights

14.15.02		Start
14.18.25	Rinaldi	On the Gravel - Turn 2
14.18.44	Tamburini	Crashed - Rider OK - Turn 14
14.19.59	Rinaldi	Re-joined
14.20.30	De Rosa	Crashed - Turn 4
14.21.08	Vitali	Time Deleted - Exit Track Limits Turn 11
14.21.15	De Rosa	Re-joined
14.22.28	Guarnoni	Time Deleted - Exit Track Limits Turn 6
14.22.40	Tucci	On the Gravel - Turn 4
14.22.52	Tucci	Re-joined
14.23.26	Mantovani	Crashed - Turn 4
14.23.40	Mantovani	Re-joined
14.24.17	Faccani	Time Deleted - Exit Track Limits Turn 11
14.24.35	Mahias	On the Gravel - Re-Joined - Turn 4
14.24.57	Vionnet	Time Deleted - Exit Track Limits Turn 6
14.25.24	Calia	Time Deleted - Exit Track Limits Turn 6
14.25.49	Vionnet	Time Deleted - Exit Track Limits Turn 11
14.27.08	Calia	Time Deleted - Exit Track Limits Turn 6
14.27.44	Rinaldi	Technical Problem - Turn 4
14.34.27	Mahias	Crashed Rider OK - Re Joined - Turn 4
14.35.11	Guarnoni	Time Deleted - Exit Track Limits Turn 6
14.36.08	Puffe	Crashed - Turn 3
14.36.43	Finsterbusch	Time Deleted (1'40.624) - Exit Track Limits Turn
14.39.09	Ponsson	Time Deleted - Exit Track Limits Turn 6
14.39.13	Mantovani	Time Deleted - Exit Track Limits 11
14.39.40	Morrentino	Time Deleted - Exit Track Limits 11
14.40.47	Duwelz	Time Deleted - Exit Track Limits Turn 6
14.42.37	Ponsson	Time Deleted - Exit Track Limits Turn 6
14.44.55	Suchet	Crashed - Turn 4
14.45.31	Suchet	Re-joined
14.45.39	Ferrari	Crashed - Turn 4
14.46.00	Ponsson	Time Deleted - Exit Track Limits Turn 6
14.46.14	Marconi	Time Deleted - Exit Track Limits Turn 11
14.47.09		End Of Session

Fastest Laps Sequence

No.	Rider	Nat	Team	Bike	Local Time	Time	Gap	Avg
51	E. VIONNET	SUI	Motos Vionnet	BMW S 1000 RR	14:17'21.208	2'12.432		114,879
52	G. DUWELZ	BEL	D.K. Racing	BMW S 1000 RR	14:17'25.027	2'10.185	-2.247	116,861
31	M. FERRARI	ITA	DMR Racing Team	BMW S 1000 RR	14:17'45.927	2'07.527	-2.658	119,297
5	M. FACCANI	ITA	Triple-M Racing	Ducati Panigale R	14:17'50.614	2'06.941	-0.586	119,848
19	J. PUFFE	GER	Agro On-Benjan-Kawasaki	Kawasaki ZX-10R	14:17'52.884	2'06.817	-0.124	119,965
3	S. SUCHET	SUI	Berclaz Racing by MotoXracing	Yamaha YZF R1	14:18'33.989	1'41.178	-25.639	150,365
77	W. TESSELS	NED	MTM / HS Kawasaki	Kawasaki ZX-10R	14:18'43.615	1'40.494	-0.684	151,388
59	A. MANTOVANI	ITA	Guandalini Racing Yamaha	Yamaha YZF R1	14:19'21.277	1'39.737	-0.757	152,537
31	M. FERRARI	ITA	DMR Racing Team	BMW S 1000 RR	14:19'25.456	1'39.529	-0.208	152,856
5	M. FACCANI	ITA	Triple-M Racing	Ducati Panigale R	14:19'29.253	1'38.639	-0.890	154,235
35	R. DE ROSA	ITA	Althea BMW Racing Team	BMW S 1000 RR	14:19'52.546	1'38.087	-0.552	155,103
35	R. DE ROSA	ITA	Althea BMW Racing Team	BMW S 1000 RR	14:36'24.916	1'37.803	-0.284	155,554
54	T. RAZGATLIOGLU	TUR	Kawasaki Puccetti Racing	Kawasaki ZX-10R	14:38'25.135	1'37.786	-0.017	155,581
36	L. MERCADO	ARG	Aruba.it Racing - Junior Team	Ducati Panigale R	14:39'08.543	1'37.573	-0.213	155,920
5	M. FACCANI	ITA	Triple-M Racing	Ducati Panigale R	14:42'48.194	1'37.321	-0.252	156,324

These data/results cannot be reproduced, stored and/or transmitted in whole or in part by any manner of electronic, mechanical, photocopying, recording, broadcasting or otherwise now known or herein after developed without the previous express consent by the copyright owner, except for reproduction in daily press and regular printed publications on sale to the public within 60 days of the event related to those data/results and always provided that copyright symbol appears together as follows below.

© DORNA WSBK ORGANIZATION Srl 2016

Start	End	The results are provisional until the end of the time limit for protests and appeals
18/06/2016 14:15	14:47	and the completion of the technical checks.

FIQR PERUGIA TIMING



Official Tyre Supplier



Official Timekeeper

Riviera di Rimini Round, 17-18-19 June 2016

Superstock 1000 - Best Sector & Speed Qualifying

Misano World Circuit 4.226 m

Best Lap

1	5 M. FACCANI	Ducati Panigale R	1'37.321
2	35 R. DE ROSA	BMW S 1000 RR	1'37.464
3	36 L. MERCADO	Ducati Panigale R	1'37.573
4	74 K. CALIA	Aorilia RSV4 RF	1'37.650
5	2 R. TAMBURINI	Aorilia RSV4 RF	1'37.732
6	54 T. RAZGATLIOGLU	Kawasaki ZX-10R	1'37.786
7	59 A. MANTOVANI	Yamaha YZF R1	1'38.105
8	144 L. MAHIAS	Yamaha YZF R1	1'38.307
9	11 J. GUARNONI	Kawasaki ZX-10R	1'38.360
10	43 F. MASSEI	Yamaha YZF R1	1'38.400
11	70 L. VITALI	BMW S 1000 RR	1'38.401
12	31 M. FERRARI	BMW S 1000 RR	1'38.433
13	53 N. MORRENTINO	Yamaha YZF R1	1'38.502
14	44 A. TUCCI	Yamaha YZF R1	1'38.581
15	77 W. TESSELS	Kawasaki ZX-10R	1'38.695
16	19 J. PUFFE	Kawasaki ZX-10R	1'38.731
17	3 S. SUCHET	Yamaha YZF R1	1'38.813
18	55 F. MARCHIONNI	Yamaha YZF R1	1'38.989
19	87 L. MARCONI	Yamaha YZF R1	1'39.022
20	16 G. BLACK	Kawasaki ZX-10R	1'39.052
21	47 R. HARTOG	Kawasaki ZX-10R	1'39.104
22	15 F. SANDI	Yamaha YZF R1	1'39.112
23	9 T. FINSTERBUSCH	Kawasaki ZX-10R	1'39.171
24	8 A. NOCCO	Kawasaki ZX-10R	1'39.326
25	58 E. PUSCEDDU	Ducati Panigale R	1'39.370
26	69 D. MCFADDEN	Kawasaki ZX-10R	1'39.389
27	23 C. PONSSON	Kawasaki ZX-10R	1'39.400
28	52 G. DUWELZ	BMW S 1000 RR	1'39.460
29	66 D. SCHIAVONI	Kawasaki ZX-10R	1'39.488
30	91 L. OPPEDISANO	Kawasaki ZX-10R	1'39.531
31	81 A. BERNARDI	BMW S 1000 RR	1'39.556
32	51 E. VIONNET	BMW S 1000 RR	1'39.721
33	99 F. CAVALLI	Kawasaki ZX-10R	1'39.992
34	13 F. SANCHIONI	Kawasaki ZX-10R	1'40.119
35	82 L. JONES	Kawasaki ZX-10R	1'40.346
36	26 M. SBAIZ	Kawasaki ZX-10R	1'42.336
37	32 M. MOSER	Ducati Panigale R	2'03.552
38	12 M. RINALDI	Ducati Panigale R	

Best Sector & Speed

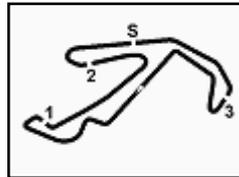
1	35 R. DE ROSA	BMW S 1000 RR	260.9
2	2 R. TAMBURINI	Aorilia RSV4 RF	260.2
3	74 K. CALIA	Aorilia RSV4 RF	259.0
4	54 T. RAZGATLIOGLU	Kawasaki ZX-10R	259.0
5	3 S. SUCHET	Yamaha YZF R1	259.0
6	36 L. MERCADO	Ducati Panigale R	257.8
7	31 M. FERRARI	BMW S 1000 RR	257.8
8	44 A. TUCCI	Yamaha YZF R1	257.8
9	70 L. VITALI	BMW S 1000 RR	257.1
10	144 L. MAHIAS	Yamaha YZF R1	256.5
11	53 N. MORRENTINO	Yamaha YZF R1	256.5
12	87 L. MARCONI	Yamaha YZF R1	256.5
13	59 A. MANTOVANI	Yamaha YZF R1	256.5
14	9 T. FINSTERBUSCH	Kawasaki ZX-10R	255.9
15	5 M. FACCANI	Ducati Panigale R	255.9
16	43 F. MASSEI	Yamaha YZF R1	255.9
17	99 F. CAVALLI	Kawasaki ZX-10R	255.3
18	51 E. VIONNET	BMW S 1000 RR	255.3
19	23 C. PONSSON	Kawasaki ZX-10R	254.7
20	77 W. TESSELS	Kawasaki ZX-10R	254.7
21	58 E. PUSCEDDU	Ducati Panigale R	254.1
22	55 F. MARCHIONNI	Yamaha YZF R1	254.1
23	81 A. BERNARDI	BMW S 1000 RR	254.1
24	11 J. GUARNONI	Kawasaki ZX-10R	254.1
25	15 F. SANDI	Yamaha YZF R1	253.5
26	91 L. OPPEDISANO	Kawasaki ZX-10R	252.9
27	26 M. SBAIZ	Kawasaki ZX-10R	252.9
28	13 F. SANCHIONI	Kawasaki ZX-10R	252.3
29	82 L. JONES	Kawasaki ZX-10R	252.3
30	19 J. PUFFE	Kawasaki ZX-10R	252.3
31	16 G. BLACK	Kawasaki ZX-10R	251.7
32	52 G. DUWELZ	BMW S 1000 RR	251.7
33	47 R. HARTOG	Kawasaki ZX-10R	251.2
34	69 D. MCFADDEN	Kawasaki ZX-10R	251.0
35	8 A. NOCCO	Kawasaki ZX-10R	250.0
36	66 D. SCHIAVONI	Kawasaki ZX-10R	250.0
37	32 M. MOSER	Ducati Panigale R	221.3

Seg. 1			Seg. 2			Seg. 3			Seg. 4			Seg. 5		
1	5 M. FACCANI	26.790	1	35 R. DE ROSA	21.867	1	35 R. DE ROSA	13.397	1	31 M. FERRARI	12.991	1	36 L. MERCADO	21.733
2	59 A. MANTOVANI	26.860	2	74 K. CALIA	21.938	2	44 A. TUCCI	13.466	2	53 N. MORRENTINO	13.051	2	2 R. TAMBURINI	21.794
3	144 L. MAHIAS	26.890	3	5 M. FACCANI	21.983	3	5 M. FACCANI	13.474	3	36 L. MERCADO	13.127	3	35 R. DE ROSA	21.821
4	35 R. DE ROSA	26.909	4	36 L. MERCADO	22.077	4	2 R. TAMBURINI	13.489	4	23 C. PONSSON	13.139	4	5 M. FACCANI	21.860
5	36 L. MERCADO	26.918	5	2 R. TAMBURINI	22.085	5	3 S. SUCHET	13.506	5	35 R. DE ROSA	13.139	5	74 K. CALIA	21.869
6	54 T. RAZGATLIOGLU	26.925	6	54 T. RAZGATLIOGLU	22.122	6	43 F. MASSEI	13.529	6	43 F. MASSEI	13.157	6	59 A. MANTOVANI	21.951
7	74 K. CALIA	26.948	7	70 L. VITALI	22.169	7	59 A. MANTOVANI	13.538	7	54 T. RAZGATLIOGLU	13.175	7	54 T. RAZGATLIOGLU	21.990
8	11 J. GUARNONI	26.975	8	31 M. FERRARI	22.185	8	74 K. CALIA	13.556	8	144 L. MAHIAS	13.179	8	11 J. GUARNONI	22.000
9	77 W. TESSELS	26.982	9	144 L. MAHIAS	22.212	9	144 L. MAHIAS	13.557	9	74 K. CALIA	13.184	9	15 F. SANDI	22.060
10	8 A. NOCCO	27.016	10	44 A. TUCCI	22.232	10	36 L. MERCADO	13.563	10	19 J. PUFFE	13.190	10	70 L. VITALI	22.066
11	2 R. TAMBURINI	27.041	11	3 S. SUCHET	22.252	11	11 J. GUARNONI	13.563	11	55 F. MARCHIONNI	13.207	11	16 G. BLACK	22.068
12	44 A. TUCCI	27.044	12	59 A. MANTOVANI	22.255	12	54 T. RAZGATLIOGLU	13.566	12	5 M. FACCANI	13.214	12	3 S. SUCHET	22.102
13	70 L. VITALI	27.048	13	16 G. BLACK	22.263	13	81 A. BERNARDI	13.585	13	59 A. MANTOVANI	13.270	13	31 M. FERRARI	22.105
14	87 L. MARCONI	27.136	14	43 F. MASSEI	22.282	14	53 N. MORRENTINO	13.588	14	69 D. MCFADDEN	13.270	14	43 F. MASSEI	22.113
15	31 M. FERRARI	27.139	15	58 E. PUSCEDDU	22.283	15	47 R. HARTOG	13.590	15	77 W. TESSELS	13.278	15	44 A. TUCCI	22.116
16	53 N. MORRENTINO	27.158	16	53 N. MORRENTINO	22.351	16	70 L. VITALI	13.590	16	3 S. SUCHET	13.306	16	47 R. HARTOG	22.119
17	15 F. SANDI	27.202	17	91 L. OPPEDISANO	22.362	17	69 D. MCFADDEN	13.591	17	13 F. SANCHIONI	13.307	17	77 W. TESSELS	22.119
18	43 F. MASSEI	27.203	18	11 J. GUARNONI	22.385	18	55 F. MARCHIONNI	13.598	18	70 L. VITALI	13.306	18	8 A. NOCCO	22.120
19	52 G. DUWELZ	27.235	19	77 W. TESSELS	22.397	19	19 J. PUFFE	13.599	19	44 A. TUCCI	13.316	19	53 N. MORRENTINO	22.138
20	66 D. SCHIAVONI	27.235	20	51 E. VIONNET	22.414	20	77 W. TESSELS	13.608	20	2 R. TAMBURINI	13.323	20	9 T. FINSTERBUSCH	22.141
21	3 S. SUCHET	27.239	21	47 R. HARTOG	22.415	21	82 L. JONES	13.621	21	15 F. SANDI	13.328	21	19 J. PUFFE	22.151
22	47 R. HARTOG	27.243	22	9 T. FINSTERBUSCH	22.428	22	31 M. FERRARI	13.622	22	87 L. MARCONI	13.330	22	58 E. PUSCEDDU	22.161
23	19 J. PUFFE	27.322	23	87 L. MARCONI	22.449	23	15 F. SANDI	13.628	23	11 J. GUARNONI	13.343	23	66 D. SCHIAVONI	22.162
24	55 F. MARCHIONNI	27.336	24	19 J. PUFFE	22.469	24	51 E. VIONNET	13.632	24	47 R. HARTOG	13.349	24	81 A. BERNARDI	22.167
25	69 D. MCFADDEN	27.342	25	15 F. SANDI	22.469	25	16 G. BLACK	13.642	25	52 G. DUWELZ	13.365	25	144 L. MAHIAS	22.177
26	82 L. JONES	27.367	26	69 D. MCFADDEN	22.521	26	87 L. MARCONI	13.654	26	99 F. CAVALLI	13.388	26	55 F. MARCHIONNI	22.188
27	9 T. FINSTERBUSCH	27.375	27	55 F. MARCHIONNI	22.532	27	91 L. OPPEDISANO	13.669	27	8 A. NOCCO	13.393	27	87 L. MARCONI	22.211
28	16 G. BLACK	27.380	28	81 A. BERNARDI	22.540	28	52 G. DUWELZ	13.673	28	16 G. BLACK	13.406	28	51 E. VIONNET	22.266
29	58 E. PUSCEDDU	27.399	29	66 D. SCHIAVONI	22.571	29	23 C. PONSSON	13.677	29	66 D. SCHIAVONI	13.412	29	52 G. DUWELZ	22.285
30	91 L. OPPEDISANO	27.401	30	23 C. PONSSON	22.582	30	9 T. FINSTERBUSCH	13.708	30	9 T. FINSTERBUSCH	13.412	30	23 C. PONSSON	22.376
31	81 A. BERNARDI	27.419	31	13 F. SANCHIONI	22.601	31	8 A. NOCCO	13.749	31	91 L. OPPEDISANO	13.461	31	91 L. OPPEDISANO	22.423
32	51 E. VIONNET	27.432	32	99 F. CAVALLI	22.621	32	99 F. CAVALLI	13.781	32	82 L. JONES	13.495	32	69 D. MCFADDEN	22.442
33	99 F. CAVALLI	27.476	33	52 G. DUWELZ	22.646	33	66 D. SCHIAVONI	13.790	33	81 A. BERNARDI	13.594	33	32 M. MOSER	22.442
34	13 F. SANCHIONI	27.571	34	8 A. NOCCO	22.729	34	13 F. SANCHIONI	13.814	34	51 E. VIONNET	13.624	34	99 F. CAVALLI	22.445
35	23 C. PONSSON	27.626	35	82 L. JONES	22.893	35	58 E. PUSCEDDU	13.816	35	58 E. PUSCEDDU	13.669	35	13 F. SANCHIONI	22.524
36	26 M. SBAIZ	28.183	36	26 M. SBAIZ	23.348	36	12 M. RINALDI	13.919	36	26 M. SBAIZ	13.897	36	82 L. JONES	22.575
37	32 M. MOSER	29.873	37	32 M. MOSER	23.825	37	26 M. SBAIZ	14.022	37	12 M. RINALDI	13.927	37	26 M. SBAIZ	22.600
			38	12 M. RINALDI	24.159	38	32 M. MOSER	15.831	38	32 M. MOSER	14.040	38	12 M. RINALDI	22.925

18/06/2016

These data/results cannot be reproduced, stored and/or transmitted in whole or in part by any manner of electronic, mechanical, photocopying, recording, broadcasting or otherwise now known or herein after developed without the previous express consent by the copyright owner, except for reproduction in daily press and regular printed publications on sale to the public within 60 days of the event related to those data/results and always provided that copyright symbol appears together as follows below.

© DORNA WSBK ORGANIZATION Srl 2016



Riviera di Rimini Round, 17-18-19 June 2016

Superstock 1000 - Ideal Times Qualifying

Misano World Circuit 4.226 m

1 / 2

No. Rider	Nat	Bike	Seg. 1 Diff. 1	Seg. 2 Diff. 2	Seg. 3 Diff. 3	Seg. 4 Diff. 4	Seg. 5 Diff. 5	Ideal Time Best Lap	Pos.	Diff.
1 35 R. DE ROSA	ITA	BMW S 1000 RR	26.909 0.115	21.867	13.397 0.096	13.139	21.821 0.120	1'37.133 1'37.464	3	0.331
2 5 M. FACCANI	ITA	Ducati Panigale R	26.790	21.983	13.474	13.214	21.860	1'37.321 1'37.321	2	0.000
3 36 L. MERCADO	ARG	Ducati Panigale R	26.918	22.077 0.077	13.563	13.127 0.078	21.733	1'37.418 1'37.573	4	0.155
4 74 K. CALIA	ITA	Aprilia RSV4 RF	26.948	21.938 0.139	13.556	13.184	21.869 0.016	1'37.495 1'37.650	5	0.155
5 2 R. TAMBURINI	ITA	Aprilia RSV4 RF	27.041	22.085	13.489	13.323	21.794	1'37.732 1'37.732	6	0.000
6 54 T. RAZGATLIOGLU	TUR	Kawasaki ZX-10R	26.925	22.122	13.566 0.008	13.175	21.990	1'37.778 1'37.786	7	0.008
7 59 A. MANTOVANI	ITA	Yamaha YZF R1	26.860	22.255 0.033	13.538 0.094	13.270	21.951 0.104	1'37.874 1'38.105	8	0.231
8 144 L. MAHIAS	FRA	Yamaha YZF R1	26.890	22.212	13.557	13.179	22.177 0.292	1'38.015 1'38.307	9	0.292
9 31 M. FERRARI	ITA	BMW S 1000 RR	27.139 0.197	22.185 0.009	13.622 0.048	12.991 0.027	22.105 0.110	1'38.042 1'38.433	13	0.391
10 44 A. TUCCI	ITA	Yamaha YZF R1	27.044 0.213	22.232	13.466	13.316 0.149	22.116 0.045	1'38.174 1'38.581	15	0.407
11 70 L. VITALI	ITA	BMW S 1000 RR	27.048	22.169	13.590 0.056	13.306 0.056	22.066 0.110	1'38.179 1'38.401	12	0.222
12 11 J. GUARNONI	FRA	Kawasaki ZX-10R	26.975 0.022	22.385	13.563	13.343 0.072	22.000	1'38.266 1'38.360	10	0.094
13 43 F. MASSEI	ITA	Yamaha YZF R1	27.203	22.282	13.529	13.157 0.116	22.113	1'38.284 1'38.400	11	0.116
14 53 N. MORRENTINO	ITA	Yamaha YZF R1	27.158 0.106	22.351 0.091	13.588 0.007	13.051 0.012	22.138	1'38.286 1'38.502	14	0.216
15 77 W. TESSELS	NED	Kawasaki ZX-10R	26.982 0.210	22.397	13.608 0.073	13.278	22.119 0.028	1'38.384 1'38.695	16	0.311
16 3 S. SUCHET	SUI	Yamaha YZF R1	27.239	22.252	13.506 0.156	13.306 0.128	22.102 0.124	1'38.405 1'38.813	18	0.408
17 15 F. SANDI	ITA	Yamaha YZF R1	27.202	22.469 0.025	13.628	13.328 0.364	22.060 0.036	1'38.687 1'39.112	23	0.425
18 47 R. HARTOG	NED	Kawasaki ZX-10R	27.243 0.035	22.415 0.121	13.590	13.349	22.119 0.232	1'38.716 1'39.104	22	0.388
19 19 J. PUFFE	GER	Kawasaki ZX-10R	27.322	22.469	13.599	13.190	22.151	1'38.731 1'38.731	17	0.000
20 16 G. BLACK	GBR	Kawasaki ZX-10R	27.380 0.017	22.263 0.143	13.642	13.406 0.037	22.068 0.096	1'38.759 1'39.052	21	0.293
21 87 L. MARCONI	ITA	Yamaha YZF R1	27.136	22.449 0.191	13.654	13.330 0.051	22.211	1'38.780 1'39.022	20	0.242
22 55 F. MARCHIONNI	ITA	Yamaha YZF R1	27.336 0.128	22.532	13.598	13.207	22.188	1'38.861 1'38.989	19	0.128
23 8 A. NOCCO	ITA	Kawasaki ZX-10R	27.016 0.106	22.729	13.749 0.078	13.393 0.009	22.120 0.126	1'39.007 1'39.326	25	0.319
24 9 T. FINSTERBUSCH	GER	Kawasaki ZX-10R	27.375 0.036	22.428	13.708 0.003	13.412 0.010	22.141 0.058	1'39.064 1'39.171	24	0.107
25 69 D. MCFADDEN	RSA	Kawasaki ZX-10R	27.342	22.521 0.137	13.591	13.270 0.079	22.442 0.007	1'39.166 1'39.389	27	0.223
26 66 D. SCHIAVONI	ITA	Kawasaki ZX-10R	27.235	22.571 0.040	13.790 0.057	13.412 0.137	22.162 0.084	1'39.170 1'39.488	30	0.318
27 52 G. DUWELZ	BEL	BMW S 1000 RR	27.235 0.120	22.646 0.136	13.673	13.365	22.285	1'39.204 1'39.460	29	0.256
28 81 A. BERNARDI	ITA	BMW S 1000 RR	27.419 0.148	22.540 0.103	13.585	13.594	22.167	1'39.305 1'39.556	32	0.251
29 91 L. OPPEDISANO	ITA	Kawasaki ZX-10R	27.401	22.362 0.048	13.669 0.090	13.461 0.044	22.423 0.033	1'39.316 1'39.531	31	0.215
30 58 E. PUSCEDDU	ITA	Ducati Panigale R	27.399	22.283	13.816	13.669 0.042	22.161	1'39.328 1'39.370	26	0.042
31 51 E. VIONNET	SUI	BMW S 1000 RR	27.432	22.414	13.632 0.118	13.624 0.235	22.266	1'39.368 1'39.721	33	0.353

18/06/2016

These data/results cannot be reproduced, stored and/or transmitted in whole or in part by any manner of electronic, mechanical, photocopying, recording, broadcasting or otherwise now known or herein after developed without the previous express consent by the copyright owner, except for reproduction in daily press and regular printed publications on sale to the public within 60 days of the event related to those data/results and always provided that copyright symbol appears together as follows below.

© DORNA WSBK ORGANIZATION Srl 2016

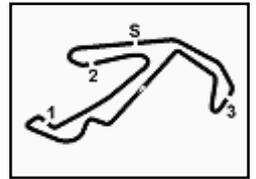
FICR PERUGIA TIMING



Official Tyre Supplier



Official Timekeeper



Misano World Circuit 4.226 m

2 / 2

Riviera di Rimini Round, 17-18-19 June 2016

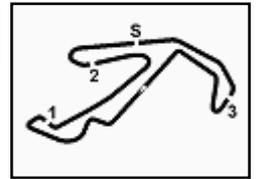
Superstock 1000 - Ideal Times Qualifying

No. Rider	Nat	Bike	Seg. 1 Diff. 1	Seg. 2 Diff. 2	Seg. 3 Diff. 3	Seg. 4 Diff. 4	Seg. 5 Diff. 5	Ideal Time			
								Best Lap	Pos.	Diff.	
32	23 C. PONSSON	FRA	Kawasaki ZX-10R	27.626	22.582	13.677	13.139	22.376	1'39.400	28	0.000
33	99 F. CAVALLI	ITA	Kawasaki ZX-10R	27.476 0.150	22.621 0.102	13.781	13.388 0.029	22.445	1'39.711	34	0.281
34	13 F. SANCHIONI	ITA	Kawasaki ZX-10R	27.571 0.030	22.601 0.097	13.814 0.176	13.306	22.524	1'39.816	35	0.303
35	82 L. JONES	GBR	Kawasaki ZX-10R	27.367	22.893 0.263	13.621 0.058	13.495 0.051	22.575 0.023	1'39.951	36	0.395
36	26 M. SBAIZ	ITA	Kawasaki ZX-10R	28.183 0.028	23.348	14.022	13.897 0.197	22.600 0.061	1'42.050	37	0.286
37	32 M. MOSER	GER	Ducati Panigale R	29.873 2.890	23.825 7.430	15.831 1.173	14.040 2.808	22.442 3.240	1'46.011	38	17.541
Overall Ideal Time				26.790	21.867	13.397	12.991	21.733	1'36.778		

18/06/2016

These data/results cannot be reproduced, stored and/or transmitted in whole or in part by any manner of electronic, mechanical, photocopying, recording, broadcasting or otherwise now known or herein after developed without the previous express consent by the copyright owner, except for reproduction in daily press and regular printed publications on sale to the public within 60 days of the event related to those data/results and always provided that copyright symbol appears together as follows below.
© DORNA WSBK ORGANIZATION Srl 2016





Riviera di Rimini Round, 17-18-19 June 2016

Superstock 1000 - Chronological Analysis Qualifying

Misano World Circuit 4.226 m

1 / 4

1° 5 M. FACCANI (1'37.321)								
Lap	Seg. 1	Seg. 2	Seg. 3	Seg. 4	Seg. 5	Lap Time	km/h	Local Time
1	51.828	24.102	14.031	14.126	22.854	2'06.941 P	252.9	14:15'43.673
2	27.455	22.394	13.483	13.345	21.962	1'38.639	255.9	14:17'50.614
3	27.105	22.453	13.687	13.346	22.024	1'38.615	255.3	14:19'29.253
4	27.245	22.214	13.828	13.245	22.048	1'38.580	253.5	14:21'07.868
5	27.132	22.245	13.778	13.265	22.126	1'38.546 C	254.1	14:22'46.448
6	33.124	23.766	15.838	14.548	37.222	2'04.498 P	224.1	14:24'24.994
7	11'24.349	30.168	19.085	14.257	32.647	12'50.506 P	244.3	14:26'29.492
8	27.615	22.309	13.661	13.248	34.042	1'50.875	249.4	14:28'19.998
9	26.790	21.983	13.474	13.214	21.860	1'37.321	255.3	14:30'03.220
10	27.205	27.195	21.732	14.816	22.313	1'53.261		14:31'59.998
11	27.175	22.186	13.603	13.264	22.002	1'38.230	254.7	14:33'18.069

2° 35 R. DE ROSA (1'37.464)								
Lap	Seg. 1	Seg. 2	Seg. 3	Seg. 4	Seg. 5	Lap Time	km/h	Local Time
1	27.032	30.151	14.652	14.236	22.443		238.9	14:18'14.459
2	1'20.758	28.333	16.457	16.061	29.635	2'51.244 P	203.8	14:19'52.546
3	10'38.681	30.413	16.309	14.983	22.937	12'03.323 P	220.9	14:22'43.790
4	26.909	22.194	13.397	13.374	21.929	1'37.803	259.0	14:24'47.113
5	27.082	22.179	13.457	13.342	21.868	1'37.928	257.1	14:26'27.231
6	26.998	22.000	13.463	13.336	22.259	1'38.056	260.9	14:28'16.836
7	37.883	32.630	13.601	13.397	22.115	1'59.426	256.5	14:30'02.844
8	26.910	22.067	13.462	13.392	21.912	1'37.743	258.4	14:31'59.998
9	27.024	21.867	13.493	13.139	21.941	1'37.464	257.1	14:33'18.069
10	26.973	22.051	13.517	13.413	21.821	1'37.775	257.8	14:34'55.533

3° 36 L. MERCADO (1'37.573)								
Lap	Seg. 1	Seg. 2	Seg. 3	Seg. 4	Seg. 5	Lap Time	km/h	Local Time
1	27.884	22.638	13.775	13.264	22.621	1'40.182	257.1	14:18'08.764
2	27.398	22.415	13.674	13.233	22.308	1'39.028	257.8	14:19'48.946
3	27.697	25.091	13.776	13.326	22.104	1'41.994	256.5	14:21'27.974
4	27.382	22.382	13.686	13.221	22.046	1'38.717	256.5	14:23'09.968
5	27.318	22.307	13.723	13.134	22.064	1'38.546	257.1	14:24'48.685
6	30.441	22.971	13.786	13.894	28.513	1'49.605 P	253.5	14:26'27.231
7	6'15.817	29.732	14.822	13.715	22.188	7'36.274 P	250.6	14:28'16.836
8	27.082	22.200	13.579	13.127	21.872	1'37.860	257.8	14:30'02.844
9	26.918	22.154	13.563	13.205	21.733	1'37.573	257.1	14:31'59.998
10	27.002	22.078	13.596	13.249	21.858	1'37.783	256.5	14:33'18.069
11	27.043	22.201	13.617	13.376	21.869	1'38.106	255.9	14:34'55.533
12	27.019	22.077	13.666	13.298	21.836	1'37.896	255.3	14:36'33.308
13	27.020	22.157	13.628	13.275	21.900	1'37.980	254.1	14:38'16.836

4° 74 K. CALIA (1'37.650)								
Lap	Seg. 1	Seg. 2	Seg. 3	Seg. 4	Seg. 5	Lap Time	km/h	Local Time
1	1'07.814	28.678	14.686	17.265	41.245	2'49.688 P	250.0	14:15'04.442
2	27.631	22.595	13.770	13.439	22.150	1'39.585	257.1	14:17'54.130
3	27.519	22.448	13.675	13.539	21.948	1'39.129	258.4	14:19'33.715
4	27.260	22.281	13.759	13.389	22.068	1'38.757	256.5	14:21'12.844
5	27.298	22.363	13.673	13.450	22.026	1'38.810	258.4	14:22'51.601
6	27.282	22.387	13.636	13.416	21.994	1'38.715 C	259.0	14:24'30.411
7	27.365	22.279	13.682	13.425	22.109	1'38.860 C	257.8	14:26'09.126
8	32.418	25.698	14.599	14.547	32.505	1'59.767 P	251.2	14:27'47.986
9	5'39.893	25.452	14.235	13.827	22.272	6'55.679 P	254.7	14:29'47.753
10	27.238	22.082	13.588	13.373	21.869	1'38.150	258.4	14:30'03.220
11	26.948	22.077	13.556	13.184	21.885	1'37.650	258.4	14:31'59.998
12	27.029	21.938	13.730	13.308	22.028	1'38.033	258.4	14:33'18.069
13	27.129	22.032	13.613	13.321	21.944	1'38.039	259.0	14:34'55.533
14	27.163	22.101	13.660	13.333	22.074	1'38.331	257.8	14:36'33.308
15	27.491	22.136	13.687	13.661	22.289	1'39.264	258.4	14:38'16.836

5° 2 R. TAMBURINI (1'37.732)								
Lap	Seg. 1	Seg. 2	Seg. 3	Seg. 4	Seg. 5	Lap Time	km/h	Local Time
1	27.648	24.315	14.182	13.969	22.567		252.9	14:16'52.065
2	14'54.926	22.969	13.911	13.756	23.079	16'08.641 P	257.8	14:18'42.823
3	27.194	22.371	13.561	13.335	21.898	1'38.359	258.4	14:20'30.411
4	27.041	22.085	13.489	13.323	21.794	1'37.732	260.2	14:22'18.974

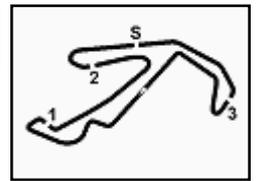
6° 54 T. RAZGATLIOGLU (1'37.786)								
Lap	Seg. 1	Seg. 2	Seg. 3	Seg. 4	Seg. 5	Lap Time	km/h	Local Time
1	27.253	22.338	13.676	13.157	22.137	1'38.561	252.9	14:17'23.757

1	51.355	26.401	16.172	15.132	24.297	2'13.357 P	243.2	14:17'22.667
2	30.984	23.665	14.114	13.853	22.891	1'45.507	254.7	14:19'08.174
3	27.588	22.497	13.655	13.671	22.211	1'39.622	254.7	14:20'47.796
4	27.446	22.572	13.737	13.539	22.301	1'39.595	256.5	14:22'27.391
5	27.268	22.513	13.625	13.799	22.441	1'39.646	257.8	14:24'07.037
6	27.372	22.492	13.658	13.507	22.280	1'39.309	254.7	14:25'46.346
7	27.363	22.460	13.826	13.588	22.202	1'45.439 P	253.5	14:27'31.785
8	6'20.595	23.268	15.856	14.228	22.839	7'36.786 P	249.4	14:30'03.220
9	27.386	22.359	13.761	13.245	22.027	1'38.778	252.3	14:31'59.998
10	26.925	22.122	13.574	13.175	21.990	1'37.786	259.0	14:33'18.069
11	27.027	22.189	13.567	13.241	22.061	1'38.085	257.1	14:34'55.533
12	30.811	26.386	15.957	14.676	28.621	1'56.451 P	217.7	14:36'33.308
13	1'25.034	22.463	13.687	13.203	22.100	2'36.487 P	253.5	14:38'16.836
14	27.126	22.305	13.566	13.258	22.056	1'38.311	255.9	14:39'58.271

7° 59 A. MANTOVANI (1'38.105)								
Lap	Seg. 1	Seg. 2	Seg. 3	Seg. 4	Seg. 5	Lap Time	km/h	Local Time
1	27.351	22.698	13.841	13.448	22.399	1'39.737	254.1	14:17'41.540
2	33.351	23.500	16.416	16.555	22.697	1'52.519	207.3	14:19'21.277
3	27.029	22.392	13.818	13.298	22.347	1'38.884	253.5	14:21'13.796
4	46.820	24.967	13.899	13.988	32.724	2'12.398 P	254.1	14:22'51.601
5	9'27.903	30.013	15.136	13.619	22.274	10'48.945 P	246.0	14:24'30.411
6	26.860	22.288	13.632	13.270	22.055	1'38.105	254.7	14:26'09.126
7	27.200	22.255	13.631	13.186	22.061	1'38.333 C	256.5	14:27'47.986
8	28.172	22.924	16.037	18.686	28.055	1'53.874		14:29'26.922
9	32.655	23.161	13.538	13.314	21.951	1'44.619	255.3	14:31'04.442
10	27.071	22.487	13.684	13.342	22.187	1'38.771	254.7	14:32'46.954
11	27.267	22.371	13.566	13.363	22.281	1'38.848	255.9	14:34'26.330

8° 144 L. MAHIAS (1'38.307)								
Lap	Seg. 1	Seg. 2	Seg. 3	Seg. 4	Seg. 5	Lap Time	km/h	Local Time
1	1'01.525	23.168	13.908	13.624	22.278	2'14.503 P	251.7	14:18'21.960
2	29.386	22.919	13.716	13.513	22.348	1'41.882	255.3	14:20'36.463
3	26.890	22.212	13.557	13.179	22.469	1'38.307	255.9	14:22'18.974
4	33.573	23.575	14.112	14.017	26.857	1'52.134 P	250.6	14:24'07.037
5	6'47.165	22.872	14.087	13.947	22.725	8'00.796 P	252.9	14:25'85.822
6	50.580	45.387	14.019	13.802	22.453	2'26.241	252.9	14:27'31.785
7	26.968	22.392	14.204	13.620	22.177	1'39.361	254.1	14:29'08.174
8	27.280	22.330	13.583	13.505	22.220	1'38.918	255.9	14:30'86.486
9	35.328	23.497	13.904	13.772	27.860	1'54.361 P	253.5	14:32'46.954
10	1'45.042	22.479	13.983	13.510	22.240	2'57.254 P	253.5	14:34'26.330
11	27.007	22.352	13.563	13.254	22.192	1'38.368	256.5	14:36'06.573

9° 11 J. GUARNONI (1'38.360)								
Lap	Seg. 1	Seg. 2	Seg. 3	Seg. 4	Seg. 5	Lap Time	km/h	Local Time
1	27.479	22.859	13.719	13.996	22.333	1'39.986	250.0	14:19'55.218
2	27.378	22.779	13.715	13.568	22.327	1'39.767	251.2	14:21'34.985
3	27.277	22.658	13.747	13.536	22.229	1'39.447 C	246.6	14:23'14.432
4	27.204	22.596	13.725	13.566	22.238	1'39.329	251.2	14:24'53.761
5	31.242	27.075	15.713	15.053	32.867	2'01.950 P	200.0	14:26'55.711



Riviera di Rimini Round, 17-18-19 June 2016

Superstock 1000 - Chronological Analysis Qualifying

Misano World Circuit 4.226 m

2 / 4

11° 70 L. VITALI (1'38.401)								
Lap	Seg. 1	Seg. 2	Seg. 3	Seg. 4	Seg. 5	Lap Time	km/h	Local Time
1	28.411	29.637	14.515	17.639	41.729	247.1	14:17'55.385	
2	27.340	22.792	13.655	13.502	22.331	1'40.691	257.1	14:19'36.076
3	27.242	22.429	13.760	13.407	22.320	1'39.447 C	254.1	14:21'15.523
4	28.089	23.084	13.909	13.939	28.180	1'47.201 P	251.7	14:22'54.681
5	5'25.658	22.853	13.740	13.561	22.317	6'38.129 P	251.2	14:31'20.011
6	27.297	22.419	13.810	13.497	27.008	1'44.031 P	251.7	14:33'04.042
7	3'36.589	24.298	14.892	13.698	22.539	4'52.016 P	250.6	14:37'56.058
8	27.078	22.249	13.590	13.370	22.180	1'38.467	255.3	14:39'34.525
9	27.105	22.273	13.623	13.462	22.159	1'38.622	254.1	14:41'13.147
10	29.783	22.885	13.690	13.876	22.522	1'42.756	253.5	14:42'55.903
11	27.048	22.169	13.646	13.362	22.176	1'38.401	253.5	14:44'34.304
12	27.136	22.294	13.677	13.306	22.066	1'38.479	255.3	14:46'12.783

12° 31 M. FERRARI (1'38.433)								
Lap	Seg. 1	Seg. 2	Seg. 3	Seg. 4	Seg. 5	Lap Time	km/h	Local Time
1	53.174	23.958	13.989	13.446	22.960	2'07.527 P	252.9	14:15'38.400
2	27.621	22.624	13.842	13.049	22.393	1'39.529	253.5	14:19'25.456
3	27.533	22.524	13.685	13.083	22.148	1'38.973	255.3	14:21'04.429
4	27.529	22.496	13.791	13.075	22.224	1'39.115	251.7	14:22'43.544
5	28.661	23.914	13.818	13.174	22.290	1'41.857	255.9	14:24'25.401
6	27.318	22.525	13.725	13.055	22.164	1'38.787	255.3	14:26'04.188
7	30.211	26.541	14.609	13.621	6'25.379	7'50.361 P	247.1	14:33'54.549
8	1'00.286	25.806	18.846	15.294	25.053	2'25.285 P	247.1	14:36'19.834
9	27.343	22.451	13.683	12.991	22.105	1'38.573	255.3	14:37'58.407
10	27.189	22.562	13.622	13.269	26.628	1'43.270	257.8	14:39'41.677
11	35.881	34.489	13.994	13.427	22.336	2'00.127	255.3	14:41'41.804
12	27.336	22.194	13.670	13.018	22.215	1'38.433	257.1	14:43'20.237
13	27.139	22.185	13.630	13.397	22.279	1'38.630	255.9	14:44'58.867

13° 53 N. MORRENTINO (1'38.502)								
Lap	Seg. 1	Seg. 2	Seg. 3	Seg. 4	Seg. 5	Lap Time	km/h	Local Time
1	1'04.640	28.852	17.697	17.934	30.121	2'39.244 P	198.9	14:16'07.170
2	27.892	22.607	13.769	13.076	22.436	1'39.780	252.9	14:18'46.414
3	27.242	22.533	13.654	13.093	22.471	1'38.993	255.9	14:20'05.187
4	37.572	24.914	13.733	13.051	22.764	1'52.034	255.9	14:23'57.221
5	27.258	22.351	13.903	13.120	22.363	1'38.995	253.5	14:25'36.216
6	43.003	27.308	16.014	14.321	35.160	2'15.806 P	230.8	14:27'52.022
7	7'57.153	33.540	26.547	19.200	24.697	9'41.137 P	247.1	14:37'33.159
8	34.444	34.121	17.192	13.662	22.352	2'01.771 C	227.8	14:39'34.930
9	27.158	22.425	13.631	13.065	22.233	1'38.512	254.1	14:41'13.442
10	27.229	22.404	13.588	13.075	22.339	1'38.635	256.5	14:42'52.077
11	27.264	22.442	13.595	13.063	22.138	1'38.502	256.5	14:44'30.579
12	44.359	25.614	19.833	14.195	22.679	2'06.680	201.9	14:46'37.259

14° 44 A. TUCCI (1'38.581)								
Lap	Seg. 1	Seg. 2	Seg. 3	Seg. 4	Seg. 5	Lap Time	km/h	Local Time
1	27.968	22.973	13.916	13.644	22.681	1'41.182	253.5	14:18'45.585
2	27.529	22.571	13.583	13.356	22.457	1'39.496	254.7	14:20'25.081
3	30.564	22.813	13.628	13.468	22.519	1'42.992	256.5	14:22'08.073
4	43.120	28.423	16.339	16.191	25.382	2'09.455	254.1	14:24'17.528
5	27.439	22.629	13.573	14.255	29.798	1'47.694 P	254.1	14:26'05.222
6	9'22.720	25.327	14.213	13.977	22.534	10'38.771 P	254.7	14:36'43.993
7	27.237	22.349	13.579	13.451	22.218	1'38.834	255.9	14:38'22.827
8	27.221	22.476	13.534	13.438	22.184	1'38.853	256.5	14:40'01.680
9	27.109	22.771	13.836	13.982	22.327	1'40.025	248.3	14:41'41.705
10	27.044	22.412	13.479	13.341	22.689	1'38.635	255.3	14:43'20.670
11	27.257	22.232	13.466	13.465	22.161	1'38.581	257.8	14:44'59.251
12	27.536	22.320	13.590	13.316	22.116	1'38.878	255.3	14:46'38.129

15° 77 W. TESSELS (1'38.695)								
Lap	Seg. 1	Seg. 2	Seg. 3	Seg. 4	Seg. 5	Lap Time	km/h	Local Time
1	27.592	23.167	13.659	13.606	22.470	1'40.494	253.5	14:18'43.615
2	27.706	22.844	13.799	13.791	22.598	1'40.738	254.7	14:20'24.353
3	35.701	28.454	14.286	13.725	22.437	1'54.603	253.5	14:22'18.956
4	27.307	22.738	13.727	13.326	22.298	1'39.396	252.3	14:23'58.352
5	27.416	22.640	13.785	13.346	22.486	1'39.673	251.2	14:25'38.025
6	29.255	23.414	13.852	13.789	34.302	1'54.612 P	252.3	14:27'32.637
7	5'38.535	23.169	13.967	13.544	22.119	6'51.334 P	246.0	14:34'23.971
8	26.982	22.623	13.608	13.286	22.214	1'38.713	250.6	14:36'02.684
9	31.378	30.552	15.059	13.648	22.358	1'52.995	250.6	14:37'55.679

P = Pits In/Out - C = Lap-Time Cancelled

These data/results cannot be reproduced, stored and/or transmitted in whole or in part by any manner of electronic, mechanical, photocopying, recording, broadcasting or otherwise now known or herein after developed without the previous express consent by the copyright owner, except for reproduction in daily press and regular printed publications on sale to the public within 60 days of the event related to those data/results and always provided that copyright symbol appears together as follows below.

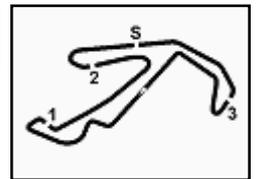
© DORNA WSBK ORGANIZATION Srl 2016

10	27.299	22.779	13.717	13.530	22.300	1'39.625	252.9	14:39'35.304
11	27.192	22.397	13.681	13.278	22.147	1'38.695	253.5	14:41'13.999
12	30.213	30.899	18.555	14.097	23.022	1'56.786	233.3	14:43'10.785
13	27.395	22.431	17.492	14.857	23.075	1'45.250	254.7	14:44'56.035
14	27.675	22.508	13.663	13.376	22.293	1'39.515	252.3	14:46'35.550

16° 19 J. PUFFE (1'38.731)								
Lap	Seg. 1	Seg. 2	Seg. 3	Seg. 4	Seg. 5	Lap Time	km/h	Local Time
1	52.391	23.667	14.065	13.602	23.092	2'06.817 P	247.7	14:15'46.067
2	28.153	22.822	13.695	13.424	22.577	1'40.671	250.6	14:19'33.555
3	27.537	22.982	13.667	13.543	22.668	1'40.397	252.3	14:21'13.952
4	27.617	22.610	13.765	13.466	22.472	1'39.810	252.3	14:22'53.762
5	27.588	22.806	13.758	13.517	22.555	1'40.224	251.2	14:24'33.986
6	27.840	24.484	13.937	13.807	29.409	1'49.477 P	247.1	14:26'23.463
7	6'17.710	23.139	13.719	13.292	22.233	7'30.093 P	248.8	14:33'53.556
8	27.322	22.469	13.599	13.190	22.151	1'38.731	252.3	14:35'32.287

17° 3 S. SUCHET (1'38.813)								
Lap	Seg. 1	Seg. 2	Seg. 3	Seg. 4	Seg. 5	Lap Time	km/h	Local Time
1	27.698	22.864	13.681	13.777	23.158	1'41.178	256.5	14:16'52.811
2	27.746	22.611	13.668	13.849	22.542	1'40.416	252.3	14:20'14.405
3	28.769	23.218	17.105	16.322	23.257	1'48.671	247.1	14:22'03.076
4	27.489	22.591	13.726	13.593	22.330	1'39.729	252.9	14:23'42.805
5	27.615	22.603	13.739	13.501	22.469	1'39.927	253.5	14:25'22.732
6	28.685	23.007	13.835	13.906	28.284	1'47.717 P	251.2	14:27'10.449
7	5'33.942	23.968	13.758	14.161	23.419	6'49.248 P	255.3	14:33'59.697
8	27.239	22.252	13.662	13.434	22.226	1'38.813	254.7	14:35'38.510
9	28.665	29.304	16.050	14.878	24.422	1'53.319	241.6	14:37'31.863
10	27.874	22.321	13.506	13.306	22.462	1'39.469	259.0	14:39'11.298
11	27.660	22.771	15.316	18.631	24.756	1'49.134	202.6	14:41'00.432
12	27.284	22.279	13.624	13.391	22.363	1'38.941	254.7	14:42'39.373
13	27.299	22.260	13.904	13.337	22.102	1'38.902	253.5	14:44'18.275
14	58.576	29.163	16.540	15.657	23.404	2'23.340	247.1	14:46'41.615

18° 55 F. MARCHIONNI (1'38.989)								
Lap	Seg. 1	Seg. 2	Seg. 3	Seg. 4	Seg. 5	Lap Time	km/h	Local Time
1	55.217	24.322	14.238	13.905	22.974	2'10.656 P	244.9	14:15'29.755
2	27.719	22.903	13.819	13.549	22.586	1'40.576	250.0	14:19'20.987
3	33.974	25.237	14.503	14.105	2'22.043	3'49.862 P	242.7	14:23'10.849
4	1'05.315	30.021	16.401	13.808	22.636	2'28.181 P	236.8	14:25'39.030
5	27.535	22.900	13.794	13.415	22.509	1'40.153	249.4	14:27'19.183
6	27.600	22.827	13.803	13.464	22.505	1'40.199	249.4	14:28'59.382
7	29.856	25.234	14.309	14.182	3'50.942	5'14.523 P	241.6	14:34'13.905
8	53.862	24.647	14.805	18.216	22.837	2'14.367 P	200.0	14:36'28.272
9	27.464	22.532	13.598	13.207	22.188	1'38.989	254.1	14:38'07.261
10	27.336	22.612	13.664	13.372	22.253	1'39.237	251.7	14:39'46.498
11	28.541	24.809	15.719	15.633	23.050	1'47.752	215.6	14:41'34.250
12	27.571	22.610	13.655	13.417	22.273	1'39.526		



Riviera di Rimini Round, 17-18-19 June 2016

Superstock 1000 - Chronological Analysis Qualifying

Misano World Circuit 4.226 m

3 / 4

7	27.709	22.726	13.855	13.657	22.429	1'40.376	246.6	14:32'17.092
8	27.717	23.010	13.808	14.004	29.183	1'47.722 P	249.4	14:34'04.814
9	2'24.723	35.900	14.419	14.333	22.575	3'51.950 P	246.6	14:37'56.764
10	27.397	22.406	13.642	13.443	22.164	1'39.052	251.7	14:39'35.816
11	27.380	22.476	13.732	13.406	22.068	1'39.062	251.7	14:41'14.878
12	27.500	22.263	13.741	13.501	22.129	1'39.134	250.6	14:42'54.012
13	30.264	22.373	14.951	13.549	22.233	1'43.370	240.5	14:44'37.382
14	27.447	22.344	13.784	13.435	22.176	1'39.186	251.2	14:46'16.568

21° 47 R. HARTOG (1'39.104)

Lap	Seg. 1	Seg. 2	Seg. 3	Seg. 4	Seg. 5	Lap Time	km/h	Local Time
1	27.913	23.959	14.094	13.913	23.088	248.3	14:16'56.213	
2	27.661	23.130	13.769	13.854	22.643	1'41.309	251.2	14:18'37.522
3	27.683	22.788	13.871	13.615	22.360	1'40.295	251.2	14:20'17.817
4	27.683	22.931	14.333	13.605	22.972	1'41.524	248.8	14:21'59.341
5	27.776	22.630	13.791	13.747	31.089	1'49.033 P	247.7	14:23'48.374
6	4'02.479	23.184	13.885	13.535	22.434	5'15.517 P	250.6	14:29'03.891
7	27.278	22.536	13.590	13.349	22.351	1'39.104	250.0	14:30'42.995
8	27.479	22.438	13.741	13.508	22.119	1'39.285	248.3	14:32'22.280
9	28.203	24.493	14.570	14.614	32.375	1'54.255 P	237.9	14:34'16.535
10	3'52.718	23.921	13.761	13.475	22.313	5'06.188 P	248.3	14:39'22.723
11	27.977	22.672	13.686	13.369	22.922	1'40.626	248.3	14:41'03.349
12	27.243	22.631	13.678	13.797	23.554	1'40.903	250.6	14:42'44.252
13	27.456	22.449	13.739	13.567	22.129	1'39.340	248.3	14:44'23.592
14	27.488	22.415	13.748	13.487	22.219	1'39.357	250.0	14:46'02.949

22° 15 F. SANDI (1'39.112)

Lap	Seg. 1	Seg. 2	Seg. 3	Seg. 4	Seg. 5	Lap Time	km/h	Local Time
1	27.913	23.846	14.144	14.052	22.805	249.4	14:16'54.912	
2	27.646	23.115	13.854	14.305	22.592	1'41.779	253.5	14:18'36.914
3	27.626	22.864	13.788	14.292	30.504	1'49.094	249.4	14:20'25.785
4	30.600	25.411	14.181	13.782	22.412	1'46.386	250.0	14:22'12.171
5	27.752	22.771	13.789	13.557	22.265	1'40.134	250.0	14:23'52.305
6	27.605	22.708	13.856	13.726	22.507	1'40.402	250.6	14:25'32.707
7	30.732	29.281	19.700	15.718	33.556	2'08.987 P	194.9	14:27'41.694
8	8'06.091	25.308	20.301	23.771	23.340	9'38.811 P	248.8	14:37'20.505
9	27.678	22.571	13.655	13.328	22.060	1'39.292	251.2	14:38'59.797
10	27.202	22.494	13.628	13.692	22.096	1'39.112	251.7	14:40'38.909
11	27.339	22.575	13.703	13.554	22.269	1'40.440	250.0	14:42'18.349
12	27.628	28.535	13.948	13.610	22.330	1'46.051	249.4	14:44'04.400
13	27.301	22.469	13.738	13.527	22.210	1'39.245	250.0	14:45'43.645

23° 9 T. FINSTERBUSCH (1'39.171)

Lap	Seg. 1	Seg. 2	Seg. 3	Seg. 4	Seg. 5	Lap Time	km/h	Local Time
1	28.204	25.000	14.337	14.217	23.012	251.2	14:17'00.842	
2	28.133	23.133	13.880	13.746	22.764	1'41.727	255.9	14:18'42.569
3	28.218	23.104	13.945	13.721	22.598	1'41.586	252.9	14:20'24.155
4	27.890	22.821	14.135	13.667	22.820	1'41.333	250.6	14:22'05.488
5	32.200	23.780	17.326	14.432	38.212	2'05.950 P	211.4	14:24'11.438
6	8'33.703	24.339	14.069	14.040	23.027	9'49.178 P	248.8	14:34'00.616
7	27.783	22.844	13.896	13.532	22.569	1'40.624 C	248.3	14:35'41.240
8	27.680	27.392	16.661	14.569	25.271	1'51.573	238.9	14:37'32.813
9	27.411	22.428	13.711	13.422	22.199	1'39.171	254.1	14:39'11.984
10	27.445	22.946	15.266	18.545	25.359	1'49.561	191.8	14:41'01.545
11	27.375	22.537	13.746	13.546	22.284	1'39.488	250.6	14:42'41.033
12	31.646	24.371	14.035	13.941	22.492	1'46.485	252.3	14:44'27.518
13	27.731	22.564	13.708	13.412	22.141	1'39.556	253.5	14:46'07.074

24° 8 A. NOCCO (1'39.326)

Lap	Seg. 1	Seg. 2	Seg. 3	Seg. 4	Seg. 5	Lap Time	km/h	Local Time
1	28.148	24.288	14.262	13.908	23.144	245.5	14:16'59.603	
2	27.600	23.088	13.890	13.806	22.616	1'41.548	250.0	14:18'41.151
3	27.600	23.147	13.906	13.767	22.492	1'40.912	246.6	14:20'22.063
4	27.361	22.851	13.921	13.903	22.680	1'40.716	244.9	14:22'02.779
5	35.481	25.061	13.861	13.615	29.987	1'58.005 P	245.5	14:24'00.784
6	6'16.774	23.144	13.880	13.677	22.120	7'29.595 P	243.8	14:31'30.379
7	27.121	22.839	13.960	13.393	22.189	1'39.502	242.7	14:33'09.881
8	33.156	22.918	13.915	13.476	22.317	1'45.782	243.2	14:34'55.663
9	28.048	23.656	14.013	13.629	22.446	1'41.792	244.9	14:36'37.455
10	27.122	22.729	13.827	13.402	22.246	1'39.326	247.7	14:38'16.781
11	27.016	22.768	13.856	13.482	22.378	1'39.500	247.1	14:39'56.281
12	39.750	22.914	14.134	13.792	31.804	2'02.394 P	244.9	14:41'58.675
13	1'15.152	22.810	13.878	13.469	22.302	2'27.611 P	248.3	14:44'26.286
14	27.800	22.773	13.749	13.394	22.149	1'39.865	246.6	14:46'06.151

25° 58 E. PUSCEDDU (1'39.370)

Lap	Seg. 1	Seg. 2	Seg. 3	Seg. 4	Seg. 5	Lap Time	km/h	Local Time
1	28.421	23.421	14.193	14.186	22.792	254.1	14:17'41.624	

P = Pits In/Out - C = Lap-Time Cancelled

These data/results cannot be reproduced, stored and/or transmitted in whole or in part by any manner of electronic, mechanical, photocopying, recording, broadcasting or otherwise now known or herein after developed without the previous express consent by the copyright owner, except for reproduction in daily press and regular printed publications on sale to the public within 60 days of the event related to those data/results and always provided that copyright symbol appears together as follows below.

© DORNA WSBK ORGANIZATION Srl 2016

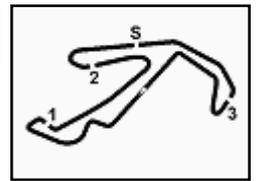
FICR PERUGIA TIMING



Official Tyre Supplier



Official Timekeeper



Riviera di Rimini Round, 17-18-19 June 2016

Superstock 1000 - Chronological Analysis Qualifying

Misano World Circuit 4.226 m

4 / 4

13	27.622	22.764	13.910	13.753	22.606	1'40.655	248.3	14:44'08.086
14	27.963	22.782	13.879	13.898	22.647	1'41.169	250.0	14:45'49.255

30° 91 L. OPPEDESANO (1'39.531)								
Lap	Seg. 1	Seg. 2	Seg. 3	Seg. 4	Seg. 5	Lap Time	km/h	Local Time
		23.626	14.272	14.842	24.084		246.6	14:16'59.308
1	28.328	22.692	13.766	14.066	22.828	1'41.680	248.8	14:18'40.988
2	28.473	22.890	13.926	13.862	23.006	1'42.157	250.6	14:20'23.145
3	27.950	23.557	15.178	13.921	1'33.365	2'53.971 P	242.7	14:23'17.116
4	54.231	23.585	14.046	14.067	25.215	2'11.144 P	245.5	14:25'28.260
5	27.925	22.871	14.011	13.775	22.767	1'41.349	248.8	14:27'09.609
6	27.773	22.833	13.897	13.698	22.935	1'41.136	248.3	14:28'50.745
7	28.863	23.690	14.501	14.655	3'58.892	5'20.601 P	236.3	14:34'11.346
8	53.427	23.934	14.568	14.139	23.707	2'09.775 P	246.6	14:36'21.121
9	27.736	22.644	13.750	13.461	22.546	1'40.137	250.0	14:38'01.258
10	27.487	22.513	13.669	13.489	22.423	1'39.581	252.9	14:39'40.839
11	32.719	34.618	18.267	13.873	22.645	2'02.122	241.1	14:41'42.961
12	27.401	22.410	13.759	13.505	22.456	1'39.531	250.0	14:43'22.492
13	27.484	22.362	13.807	13.542	22.583	1'39.778	248.8	14:45'02.270

31° 81 A. BERNARDI (1'39.556)								
Lap	Seg. 1	Seg. 2	Seg. 3	Seg. 4	Seg. 5	Lap Time	km/h	Local Time
		27.024	18.361	17.093	27.533			14:17'23.722
1	28.854	23.746	14.035	14.422	25.682	1'46.739	247.1	14:19'10.461
2	28.096	23.171	13.854	14.074	22.425	1'41.620	249.4	14:20'52.081
3	27.662	22.864	13.779	13.617	22.388	1'40.310	251.2	14:22'32.391
4	27.724	22.980	13.722	13.720	22.459	1'40.605	247.7	14:24'12.996
5	27.571	22.885	13.768	13.829	22.505	1'40.558	250.0	14:25'53.554
6	34.752	26.216	15.094	14.556	6'38.283	8'08.901 P	242.2	14:34'02.455
7	1'02.867	24.319	17.724	14.339	27.850	2'27.099 P	224.5	14:36'29.554
8	27.772	22.722	13.652	13.703	22.419	1'40.268	252.3	14:38'09.822
9	27.567	22.643	13.585	13.594	22.167	1'39.556	254.1	14:39'49.378
10	27.419	23.009	13.712	14.186	30.651	1'48.977	252.3	14:41'38.355
11	27.583	22.839	13.662	13.650	22.727	1'40.461	252.3	14:43'18.816
12	27.612	22.540	13.652	13.817	22.387	1'40.008	251.2	14:44'58.824
13	33.663	24.573	14.682	15.354	24.165	1'52.437	235.3	14:46'51.261

32° 51 E. VIONNET (1'39.721)								
Lap	Seg. 1	Seg. 2	Seg. 3	Seg. 4	Seg. 5	Lap Time	km/h	Local Time
								14:15'08.776
1	53.754	25.102	14.653	14.950	23.973	2'12.432 P	250.0	14:17'21.208
2	28.387	23.010	13.872	13.902	22.953	1'42.124	255.3	14:19'03.332
3	27.904	22.652	13.869	13.991	22.486	1'40.902	255.3	14:20'44.234
4	27.908	22.871	13.822	14.048	22.589	1'41.238	254.7	14:22'25.472
5	27.993	22.955	13.886	14.032	22.641	1'41.507	252.3	14:24'06.979
6	28.031	22.808	13.846	14.008	22.554	1'41.247	252.9	14:25'48.226
7	31.280	24.383	14.486	15.135	32.980	1'58.264 P	246.0	14:27'46.490
8	8'07.190	24.537	17.180	14.786	22.766	9'26.459 P	194.6	14:37'12.949
9	27.618	22.869	13.681	13.624	22.453	1'40.245	254.1	14:38'53.194
10	27.793	22.438	13.632	13.776	22.480	1'40.119	253.5	14:40'33.313
11	27.432	22.414	13.750	13.859	22.266	1'39.721	252.9	14:42'13.034
12	27.522	22.527	13.869	13.968	22.593	1'40.479	250.6	14:43'53.513
13	29.069	24.746	20.727	19.599	23.870	1'58.011		14:45'51.524

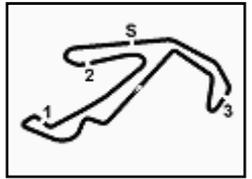
33° 99 F. CAVALLI (1'39.992)								
Lap	Seg. 1	Seg. 2	Seg. 3	Seg. 4	Seg. 5	Lap Time	km/h	Local Time
		23.964	14.172	13.937	23.019		252.3	14:16'56.455
1	28.022	23.058	13.902	13.833	22.866	1'41.681	254.1	14:18'38.136
2	27.708	23.035	14.065	13.634	22.702	1'41.144	251.2	14:20'19.280
3	27.476	23.025	14.197	13.666	22.741	1'41.105	250.0	14:22'00.385
4	28.298	22.821	14.047	13.518	22.901	1'41.585	250.6	14:23'41.970
5	28.162	23.266	13.969	13.426	23.968	1'42.791	251.7	14:25'24.761
6	29.527	24.016	14.876	13.826	22.732	9'00.269	243.8	14:34'25.030
7	27.859	23.004	13.949	13.388	33.066	1'51.266	250.6	14:36'16.296
8	27.897	22.868	13.808	13.596	22.570	1'40.739	255.3	14:37'57.035
9	27.626	22.723	13.781	13.417	22.445	1'39.992	252.9	14:39'37.027
10	27.655	22.675	13.803	13.509	22.662	1'40.304	251.2	14:41'17.331
11	27.806	22.621	13.909	13.526	22.566	1'40.428	248.3	14:42'57.759
12	30.644	24.867	14.532	13.791	22.623	1'46.457	247.7	14:44'44.216
13	28.549	25.150	16.175	14.138	25.462	1'49.474	219.5	14:46'33.690

34° 13 F. SANCHIONI (1'40.119)								
Lap	Seg. 1	Seg. 2	Seg. 3	Seg. 4	Seg. 5	Lap Time	km/h	Local Time
		23.814	14.078	13.987	22.838		250.0	14:16'53.423
1	28.066	23.176	14.114	13.621	22.887	1'41.864	248.3	14:18'35.287
2	27.694	23.416	14.137	13.697	22.793	1'41.737	243.8	14:20'17.024
3	28.002	23.094	14.022	13.747	23.105	1'41.970	248.3	14:21'58.994
4	30.636	24.871	16.400	18.245	25.279	1'55.431	242.2	14:23'54.425

P = Pits In/Out - C = Lap-Time Cancelled

These data/results cannot be reproduced, stored and/or transmitted in whole or in part by any manner of electronic, mechanical, photocopying, recording, broadcasting or otherwise now known or herein after developed without the previous express consent by the copyright owner, except for reproduction in daily press and regular printed publications on sale to the public within 60 days of the event related to those data/results and always provided that copyright symbol appears together as follows below.

© DORNA WSBK ORGANIZATION Srl 2016

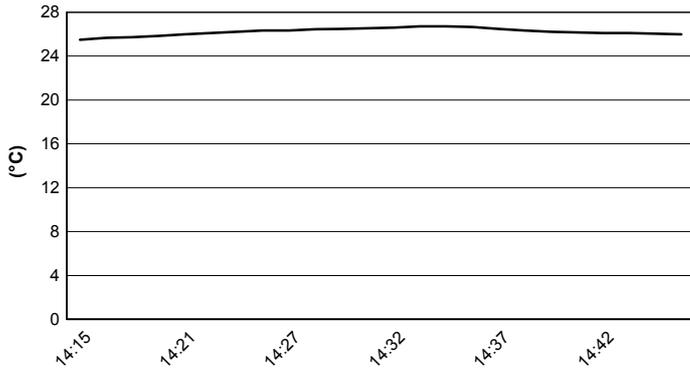


Riviera di Rimini Round, 17-18-19 June 2016

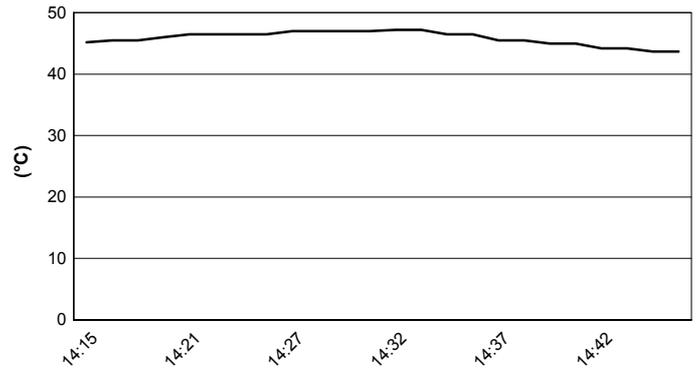
Superstock 1000 - Weather Report Qualifying

Session started 14:15 Session ended 14:47


Air Temperature



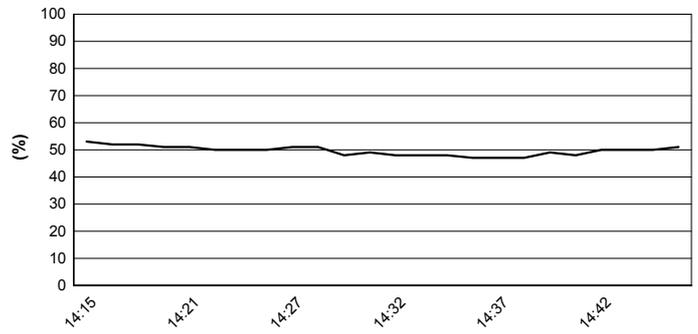
Track Temperature



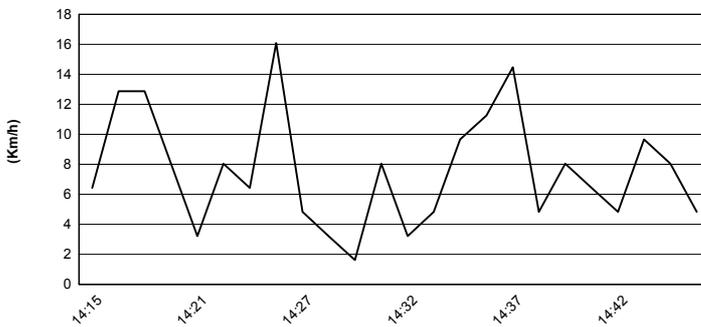
Air Pressure



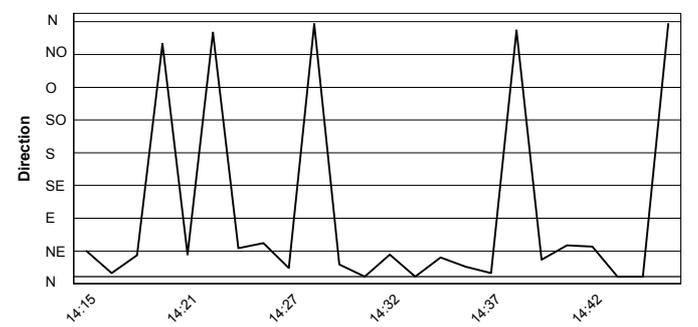
Humidity



Wind Speed

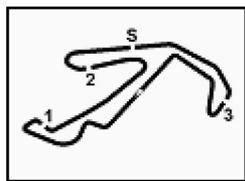


Wind Direction



These data/results cannot be reproduced, stored and/or transmitted in whole or in part by any manner of electronic, mechanical, photocopying, recording, broadcasting or otherwise now known or herein after developed without the previous express consent by the copyright owner, except for reproduction in daily press and regular printed publications on sale to the public within 60 days of the event related to those data/results and always provided that copyright symbol appears together as follows below.
© DORNA WSBK ORGANIZATION Srl 2016





Riviera di Rimini Round, 17-18-19 June 2016

Superstock 1000 - Provisional Starting Grid

Misano World Circuit 4.226 m

15 Laps x 4,226 km = 63,390 km



1	5 FACCANI M. Ducati 1'37.321	2	35 DE ROSA R. BMW 1'37.464	3	36 MERCADO L. Ducati 1'37.573
2	74 CALIA K. Aprilia 1'37.650	5	2 TAMBURINI R. Aprilia 1'37.732	6	54 RAZGATLIOGLU T. Kawasaki 1'37.786
3	59 MANTOVANI A. Yamaha 1'38.105	8	144 MAHIAS L. Yamaha 1'38.307	9	11 GUARNONI J. Kawasaki 1'38.360
4	43 MASSEI F. Yamaha 1'38.400	11	70 VITALI L. BMW 1'38.401	12	31 FERRARI M. BMW 1'38.433
5	53 MORRENTINO N. Yamaha 1'38.502	14	44 TUCCI A. Yamaha 1'38.581	15	77 TESSELS W. Kawasaki 1'38.695
6	19 PUFFE J. Kawasaki 1'38.731	17	3 SUCHET S. Yamaha 1'38.813	18	55 MARCHIONNI F. Yamaha 1'38.989
7	87 MARCONI L. Yamaha 1'39.022	20	16 BLACK G. Kawasaki 1'39.052	21	47 HARTOG R. Kawasaki 1'39.104
8	15 SANDI F. Yamaha 1'39.112	23	9 FINSTERBUSCH T. Kawasaki 1'39.171	24	8 NOCCO A. Kawasaki 1'39.326
9	58 PUSCEDDU E. Ducati 1'39.370	26	69 MCFADDEN D. Kawasaki 1'39.389	27	23 PONSSON C. Kawasaki 1'39.400
10	52 DUWELZ G. BMW 1'39.460	29	66 SCHIAVONI D. Kawasaki 1'39.488	30	91 OPPEDISANO L. Kawasaki 1'39.531
11	81 BERNARDI A. BMW 1'39.556	32	51 VIONNET E. BMW 1'39.721	33	99 CAVALLI F. Kawasaki 1'39.992
12	13 SANCHIONI F. Kawasaki 1'40.119	35	82 JONES L. Kawasaki 1'40.346	36	26 SBAIZ M. Kawasaki 1'42.336
13	32 MOSEMER M. Ducati 2'03.552	38	12 RINALDI M. Ducati		
14					

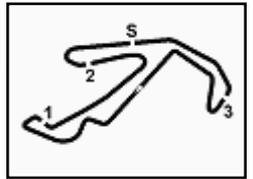
Jury President

..... Race Director

These data/results cannot be reproduced, stored and/or transmitted in whole or in part by any manner of electronic, mechanical, photocopying, recording, broadcasting or otherwise now known or herein after developed without the previous express consent by the copyright owner, except for reproduction in daily press and regular printed publications on sale to the public within 60 days of the event related to those data/results and always provided that copyright symbol appears together as follows below.

© DORNA WSBK ORGANIZATION Srl 2016





Riviera di Rimini Round, 17-18-19 June 2016

Superstock 1000 - Pole Ranking

Misano World Circuit 4.226 m

	2013	2014	2015	2016
01 Aragon	Barrier (Fra) Bmw 2'01.347 (158,5 Km/h)	Mercado (Arg) Duc 2'01.610 (158,2 Km/h)	Savadori (Ita) Apr 1'52.577 (162,4 Km/h)	Marino (Fra) Yam 1'52.773 (162,1 Km/h)
02 Assen	La Marra (Ita) Duc 1'38.571 (165,9 Km/h)	Savadori (Ita) Kaw 1'38.252 (166,4 Km/h)	Savadori (Ita) Apr 1'36.998 (168,6 Km/h)	Russo (Ita) Yam 1'38.248 (166,4 Km/h)
03 Imola	Barrier (Fra) Bmw 1'49.900 (161,7 Km/h)	Massei (Ita) Duc 1'50.351 (161,0 Km/h)	Jezek (Cze) Duc 1'49.071 (162,9 Km/h)	Tamburini (Ita) Apr 1'49.672 (162,0 Km/h)
04 Donington			Tamburini (Ita) Bmw 1'29.449 (161,9 Km/h)	De Rosa (Ita) Bmw 1'29.515 (161,8 Km/h)
05 Misano Adriatico		Savadori (Ita) Kaw 1'38.974 (153,7 Km/h)	Savadori (Ita) Apr 1'36.384 (157,8 Km/h)	Faccani (Ita) Duc 1'37.321 (156,3 Km/h)
07 Magny-Cours	Guarnoni (Fra) Kaw 1'41.523 (156,4 Km/h)	Savadori (Ita) Kaw 1'40.781 (157,6 Km/h)	Guarnoni (Fra) Yam 1'57.937 (134,6 Km/h)	
08 Jerez	Guarnoni (Fra) Kaw 1'45.062 (151,6 Km/h)	Mercado (Arg) Duc 1'45.018 (151,6 Km/h)	Tamburini (Ita) Bmw 1'44.188 (152,8 Km/h)	

2016

1	M. Faccani
1	R. De Rosa
1	R. Russo
1	F. Marino
1	R. Tamburini

ALL TIMES

14	S. Barrier	4	M. Pirro	2	L. Mercado
13	A. Badovini	4	R. Tamburini	1	D. Jefferies
7	W. Tortoroglio	3	C. Burns	1	F. Foret
7	V. Iannuzzo	3	M. Fabrizio	1	J. Morley
7	C. Corti	3	E. La Marra	1	G. Mason
7	L. Savadori	3	J. Guarnoni	1	C. Vermeulen
6	X. Simeon	2	S. Nebel	1	M. Nutt
6	D. Petrucci	2	J. Ellison	1	R. Chiarello
5	G. Vizziello	2	F. Capriotti	1	I. Sala
5	M. Berger	2	L. Alfonsi	1	M. Bauer
4	K. Harris	2	D. Oliver	1	B. Veneman
4	D. Van Keymeulen	2	A. Polita	1	M. Smrz
4	K. Sofuoglu	2	I. Dionisi	1	M. Baiocco
4	N. Canepa	2	L. Lanzi	1	I. Silva
4	D. Giugliano	2	L. Scassa	1	O. Jezek
4	B. Roberts	2	M. Roccoli	1	L. Baz

These data/results cannot be reproduced, stored and/or transmitted in whole or in part by any manner of electronic, mechanical, photocopying, recording, broadcasting or otherwise now known or herein after developed without the previous express consent by the copyright owner, except for reproduction in daily press and regular printed publications on sale to the public within 60 days of the event related to those data/results and always provided that copyright symbol appears together as follows below.

© DORNA WSBK ORGANIZATION Srl 2016