

## Riviera di Rimini Round, 17-18-19 June 2016

### Superstock 1000 - Results Warm Up

Misano World Circuit 4.226 m

1 / 2

No.	Rider	Nat	Team	Bike	Time	Gap	Rel.	Laps	Speed	
									Avg	Max
1	12 M. RINALDI	ITA	Aruba.it Racing - Junior Team	Ducati Panigale R	<b>1'37.424</b>			8	156,159	<b>262,8</b>
2	2 R. TAMBURINI	ITA	Nuova M2 Racing	Aprilia RSV4 RF	<b>1'37.473</b>	0.049	0.049	9	156,080	<b>264,7</b>
3	35 R. DE ROSA	ITA	Althea BMW Racing Team	BMW S 1000 RR	<b>1'37.600</b>	0.176	0.127	7	155,877	<b>264,1</b>
4	144 L. MAHIAS	FRA	PATA Yamaha Official Stock Team	Yamaha YZF R1	<b>1'37.773</b>	0.349	0.173	8	155,601	<b>262,1</b>
5	59 A. MANTOVANI	ITA	Guandalini Racing Yamaha	Yamaha YZF R1	<b>1'37.898</b>	0.474	0.125	8	155,403	<b>259,0</b>
6	74 K. CALIA	ITA	Nuova M2 Racing	Aprilia RSV4 RF	<b>1'38.107</b>	0.683	0.209	9	155,072	<b>265,4</b>
7	5 M. FACCANI	ITA	Triple-M Racing	Ducati Panigale R	<b>1'38.169</b>	0.745	0.062	9	154,974	<b>262,8</b>
8	54 T. RAZGATLIOGLU	TUR	Kawasaki Puccetti Racing	Kawasaki ZX-10R	<b>1'38.291</b>	0.867	0.122	8	154,781	<b>262,8</b>
9	31 M. FERRARI	ITA	DMR Racing Team	BMW S 1000 RR	<b>1'38.569</b>	1.145	0.278	8	154,345	<b>261,5</b>
10	70 L. VITALI	ITA	Team 2R Racing	BMW S 1000 RR	<b>1'38.594</b>	1.170	0.025	8	154,306	<b>261,5</b>
11	77 W. TESSELS	NED	MTM / HS Kawasaki	Kawasaki ZX-10R	<b>1'38.659</b>	1.235	0.065	8	154,204	<b>259,6</b>
12	11 J. GUARNONI	FRA	Pedercini Racing Kawasaki	Kawasaki ZX-10R	<b>1'38.662</b>	1.238	0.003	8	154,199	<b>257,1</b>
13	44 A. TUCCI	ITA	Berclaz Racing by MotoXracing	Yamaha YZF R1	<b>1'38.757</b>	1.333	0.095	8	154,051	<b>260,2</b>
14	53 N. MORRENTINO	ITA	PATA Yamaha Official Stock Team	Yamaha YZF R1	<b>1'38.816</b>	1.392	0.059	7	153,959	<b>264,7</b>
15	43 F. MASSEI	ITA	Team Trasimeno	Yamaha YZF R1	<b>1'38.837</b>	1.413	0.021	9	153,926	<b>258,4</b>
16	32 M. MOSER	GER	Triple-M Racing	Ducati Panigale R	<b>1'38.985</b>	1.561	0.148	6	153,696	<b>252,9</b>
17	52 G. DUWELZ	BEL	D.K. Racing	BMW S 1000 RR	<b>1'38.989</b>	1.565	0.004	9	153,690	<b>253,5</b>
18	87 L. MARCONI	ITA	Team Trasimeno	Yamaha YZF R1	<b>1'39.072</b>	1.648	0.083	9	153,561	<b>263,4</b>
19	15 F. SANDI	ITA	Berclaz Racing by MotoXracing	Yamaha YZF R1	<b>1'39.083</b>	1.659	0.011	8	153,544	<b>260,2</b>
20	8 A. NOCCO	ITA	Team Pedercini	Kawasaki ZX-10R	<b>1'39.107</b>	1.683	0.024	9	153,507	<b>254,7</b>
21	9 T. FINSTERBUSCH	GER	BCC-Racing Team	Kawasaki ZX-10R	<b>1'39.121</b>	1.697	0.014	8	153,485	<b>264,1</b>
22	47 R. HARTOG	NED	Team Hartog - Jenik - Against Cancer	Kawasaki ZX-10R	<b>1'39.168</b>	1.744	0.047	9	153,412	<b>259,0</b>
23	3 S. SUCHET	SUI	Berclaz Racing by MotoXracing	Yamaha YZF R1	<b>1'39.205</b>	1.781	0.037	8	153,355	<b>264,7</b>
24	69 D. MCFADDEN	RSA	Agro On-Benjan-Kawasaki	Kawasaki ZX-10R	<b>1'39.237</b>	1.813	0.032	8	153,306	<b>258,4</b>
25	16 G. BLACK	GBR	MTM / HS Kawasaki	Kawasaki ZX-10R	<b>1'39.249</b>	1.825	0.012	8	153,287	<b>258,4</b>
26	51 E. VIONNET	SUI	Motos Vionnet	BMW S 1000 RR	<b>1'39.307</b>	1.883	0.058	8	153,198	<b>261,5</b>
27	55 F. MARCHIONNI	ITA	Speed Action	Yamaha YZF R1	<b>1'39.327</b>	1.903	0.020	8	153,167	<b>257,8</b>
28	58 E. PUSCEDDU	ITA	SK-Racing Team by Barni	Ducati Panigale R	<b>1'39.615</b>	2.191	0.288	8	152,724	<b>260,9</b>
29	19 J. PUFFE	GER	Agro On-Benjan-Kawasaki	Kawasaki ZX-10R	<b>1'39.656</b>	2.232	0.041	9	152,661	<b>259,6</b>
30	66 D. SCHIAVONI	ITA	Team Pedercini	Kawasaki ZX-10R	<b>1'39.716</b>	2.292	0.060	9	152,569	<b>254,7</b>
31	23 C. PONSSON	FRA	Pedercini Racing Kawasaki	Kawasaki ZX-10R	<b>1'39.736</b>	2.312	0.020	8	152,539	<b>258,4</b>
32	82 L. JONES	GBR	Agro On-Benjan-Kawasaki	Kawasaki ZX-10R	<b>1'39.791</b>	2.367	0.055	9	152,455	<b>262,1</b>
33	99 F. CAVALLI	ITA	PUNTO MOTO Corse by Clasitaly	Kawasaki ZX-10R	<b>1'40.009</b>	2.585	0.218	8	152,122	<b>257,1</b>
34	91 L. OPPEDISANO	ITA	Saviofficina Racingteam	Kawasaki ZX-10R	<b>1'40.104</b>	2.680	0.095	8	151,978	<b>258,4</b>
35	13 F. SANCHIONI	ITA	PUNTO MOTO Corse by Clasitaly	Kawasaki ZX-10R	<b>1'40.336</b>	2.912	0.232	8	151,627	<b>259,0</b>
36	81 A. BERNARDI	ITA	FDA Racing Team	BMW S 1000 RR	<b>1'40.701</b>	3.277	0.365	8	151,077	<b>254,7</b>
37	26 M. SBAIZ	ITA	BWG Racing	Kawasaki ZX-10R	<b>1'41.148</b>	3.724	0.447	8	150,409	<b>258,4</b>
38	36 L. MERCADO	ARG	Aruba.it Racing - Junior Team	Ducati Panigale R				1		<b>263,4</b>

AIR	Humidity:	64%	Temp:	20°C
TRACK	Condition:	Dry	Temp:	25°C

Lap Record:	2015 L.Savadori	1'36.384	157,840	Km/h
Best Lap:	2015 R.De Rosa	1'36.832	157,110	Km/h

These data/results cannot be reproduced, stored and/or transmitted in whole or in part by any manner of electronic, mechanical, photocopying, recording, broadcasting or otherwise now known or herein after developed without the previous express consent by the copyright owner, except for reproduction in daily press and regular printed publications on sale to the public within 60 days of the event related to those data/results and always provided that copyright symbol appears together as follows below.

© DORNA WSBK ORGANIZATION Srl 2016

Start	End	The results are provisional until the end of the time limit for protests and appeals
19/06/2016 09:50	10:06	and the completion of the technical checks.

FICR PERUGIA TIMING



Official Tyre Supplier



Official Timekeeper

## Riviera di Rimini Round, 17-18-19 June 2016

### Superstock 1000 - Results Warm Up

Misano World Circuit 4.226 m

2 / 2

#### Session Highlights

09.50.00		White Flag - Drops of Rain in Turns 11-12-13-14
09.50.02		Start
09.54.24	Mercado	Crashed - Turn 13
09.58.37		N. 144-51-31-11 Time Deleted - Exit Track Limits
09.58.44	Tucci	Time Deleted - Exit Track Limits Turn 6
09.58.47	Faccani	Time Deleted - Exit Track Limits Turn 6
09.58.51	Cavalli	Time Deleted - Exit Track Limits Turn 6
09.59.06	Ferrari	Time Deleted - Exit Track Limits Turn 11
09.59.51	Morrentino	Time Deleted - Exit Track Limits Turn 6
09.59.54	Puffe	Time Deleted - Exit Track Limits Turn 6
09.59.59	Mantovani	Time Deleted - Exit Track Limits Turn 6
10.00.37	Faccani	Time Deleted - Exit Track Limits Turn 11
10.03.31	Oppedisano	Time Deleted - Exit Track Limits Turn 11
10.04.17	Morrentino	Time Deleted - Exit Track Limits Turn 11
10.06.58		End Of Session

#### Fastest Laps Sequence

No.	Rider	Nat	Team	Bike	Local Time	Time	Gap	Avg
87	L. MARCONI	ITA	Team Trasimeno	Yamaha YZF R1	09:52'04.124	<b>2'15.953</b>		111,903
8	A. NOCCO	ITA	Team Pedercini	Kawasaki ZX-10R	09:52'05.365	<b>2'07.031</b>	-8.922	119,763
144	L. MAHIAS	FRA	PATA Yamaha Official Stock Team	Yamaha YZF R1	09:53'33.969	<b>1'39.013</b>	-28.018	153,653
144	L. MAHIAS	FRA	PATA Yamaha Official Stock Team	Yamaha YZF R1	09:55'12.847	<b>1'38.878</b>	-0.135	153,862
35	R. DE ROSA	ITA	Althea BMW Racing Team	BMW S 1000 RR	09:55'37.394	<b>1'37.982</b>	-0.896	155,269
2	R. TAMBURINI	ITA	Nuova M2 Racing	Aprilia RSV4 RF	09:57'39.211	<b>1'37.592</b>	-0.390	155,890
2	R. TAMBURINI	ITA	Nuova M2 Racing	Aprilia RSV4 RF	09:59'16.684	<b>1'37.473</b>	-0.119	156,080
12	M. RINALDI	ITA	Aruba.it Racing - Junior Team	Ducati Panigale R	10:01'07.570	<b>1'37.424</b>	-0.049	156,159

These data/results cannot be reproduced, stored and/or transmitted in whole or in part by any manner of electronic, mechanical, photocopying, recording, broadcasting or otherwise now known or herein after developed without the previous express consent by the copyright owner, except for reproduction in daily press and regular printed publications on sale to the public within 60 days of the event related to those data/results and always provided that copyright symbol appears together as follows below.

© DORNA WSBK ORGANIZATION Srl 2016

19/06/2016 09:50

End 10:06

The results are provisional until the end of the time limit for protests and appeals and the completion of the technical checks.

## Riviera di Rimini Round, 17-18-19 June 2016

### Superstock 1000 - Best Sector & Speed Warm Up

Misano World Circuit 4.226 m

#### Best Lap

1	12 M. RINALDI	Ducati Panigale R	1'37.424
2	2 R. TAMBURINI	Aorilia RSV4 RF	1'37.473
3	35 R. DE ROSA	BMW S 1000 RR	1'37.600
4	144 L. MAHIAS	Yamaha YZF R1	1'37.773
5	59 A. MANTOVANI	Yamaha YZF R1	1'37.898
6	74 K. CALIA	Aorilia RSV4 RF	1'38.107
7	5 M. FACCANI	Ducati Panigale R	1'38.169
8	54 T. RAZGATLIOGLU	Kawasaki ZX-10R	1'38.291
9	31 M. FERRARI	BMW S 1000 RR	1'38.569
10	70 L. VITALI	BMW S 1000 RR	1'38.594
11	77 W. TESSELS	Kawasaki ZX-10R	1'38.659
12	11 J. GUARNONI	Kawasaki ZX-10R	1'38.662
13	44 A. TUCCI	Yamaha YZF R1	1'38.757
14	53 N. MORRENTINO	Yamaha YZF R1	1'38.816
15	43 F. MASSEI	Yamaha YZF R1	1'38.837
16	32 M. MOSER	Ducati Panigale R	1'38.985
17	52 G. DUWELZ	BMW S 1000 RR	1'38.989
18	87 L. MARCONI	Yamaha YZF R1	1'39.072
19	15 F. SANDI	Yamaha YZF R1	1'39.083
20	8 A. NOCCO	Kawasaki ZX-10R	1'39.107
21	9 T. FINSTERBUSCH	Kawasaki ZX-10R	1'39.121
22	47 R. HARTOG	Kawasaki ZX-10R	1'39.168
23	3 S. SUCHET	Yamaha YZF R1	1'39.205
24	69 D. MCFADDEN	Kawasaki ZX-10R	1'39.237
25	16 G. BLACK	Kawasaki ZX-10R	1'39.249
26	51 E. VIONNET	BMW S 1000 RR	1'39.307
27	55 F. MARCHIONNI	Yamaha YZF R1	1'39.327
28	58 E. PUSCEDDU	Ducati Panigale R	1'39.615
29	19 J. PUFFE	Kawasaki ZX-10R	1'39.656
30	66 D. SCHIAVONI	Kawasaki ZX-10R	1'39.716
31	23 C. PONSSON	Kawasaki ZX-10R	1'39.736
32	82 L. JONES	Kawasaki ZX-10R	1'39.791
33	99 F. CAVALLI	Kawasaki ZX-10R	1'40.009
34	91 L. OPPEDISANO	Kawasaki ZX-10R	1'40.104
35	13 F. SANCHIONI	Kawasaki ZX-10R	1'40.336
36	81 A. BERNARDI	BMW S 1000 RR	1'40.701
37	26 M. SBAIZ	Kawasaki ZX-10R	1'41.148
38	36 L. MERCADO	Ducati Panigale R	

#### Best Sector & Speed

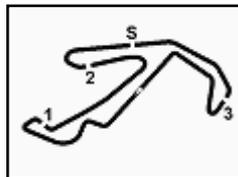
1	74 K. CALIA	Aorilia RSV4 RF	265.4
2	3 S. SUCHET	Yamaha YZF R1	264.7
3	53 N. MORRENTINO	Yamaha YZF R1	264.7
4	2 R. TAMBURINI	Aorilia RSV4 RF	264.7
5	9 T. FINSTERBUSCH	Kawasaki ZX-10R	264.1
6	35 R. DE ROSA	BMW S 1000 RR	264.1
7	36 L. MERCADO	Ducati Panigale R	263.4
8	87 L. MARCONI	Yamaha YZF R1	263.4
9	12 M. RINALDI	Ducati Panigale R	262.8
10	5 M. FACCANI	Ducati Panigale R	262.8
11	54 T. RAZGATLIOGLU	Kawasaki ZX-10R	262.8
12	82 L. JONES	Kawasaki ZX-10R	262.1
13	144 L. MAHIAS	Yamaha YZF R1	262.1
14	51 E. VIONNET	BMW S 1000 RR	261.5
15	31 M. FERRARI	BMW S 1000 RR	261.5
16	70 L. VITALI	BMW S 1000 RR	261.5
17	58 E. PUSCEDDU	Ducati Panigale R	260.9
18	15 F. SANDI	Yamaha YZF R1	260.2
19	44 A. TUCCI	Yamaha YZF R1	260.2
20	77 W. TESSELS	Kawasaki ZX-10R	259.6
21	19 J. PUFFE	Kawasaki ZX-10R	259.6
22	47 R. HARTOG	Kawasaki ZX-10R	259.6
23	59 A. MANTOVANI	Yamaha YZF R1	259.0
24	13 F. SANCHIONI	Kawasaki ZX-10R	259.0
25	16 G. BLACK	Kawasaki ZX-10R	258.4
26	26 M. SBAIZ	Kawasaki ZX-10R	258.4
27	69 D. MCFADDEN	Kawasaki ZX-10R	258.4
28	91 L. OPPEDISANO	Kawasaki ZX-10R	258.4
29	43 F. MASSEI	Yamaha YZF R1	258.4
30	23 C. PONSSON	Kawasaki ZX-10R	258.4
31	55 F. MARCHIONNI	Yamaha YZF R1	257.8
32	11 J. GUARNONI	Kawasaki ZX-10R	257.1
33	99 F. CAVALLI	Kawasaki ZX-10R	257.1
34	8 A. NOCCO	Kawasaki ZX-10R	254.7
35	81 A. BERNARDI	BMW S 1000 RR	254.7
36	66 D. SCHIAVONI	Kawasaki ZX-10R	254.7
37	52 G. DUWELZ	BMW S 1000 RR	253.5
38	32 M. MOSER	Ducati Panigale R	252.9

Seg. 1		Seg. 2		Seg. 3		Seg. 4		Seg. 5						
1	12 M. RINALDI	26.826	1	2 R. TAMBURINI	21.926	1	35 R. DE ROSA	13.313	1	43 F. MASSEI	13.065	1	2 R. TAMBURINI	21.760
2	35 R. DE ROSA	26.884	2	35 R. DE ROSA	21.946	2	144 L. MAHIAS	13.314	2	53 N. MORRENTINO	13.083	2	12 M. RINALDI	21.776
3	144 L. MAHIAS	26.974	3	5 M. FACCANI	22.094	3	2 R. TAMBURINI	13.339	3	12 M. RINALDI	13.091	3	5 M. FACCANI	21.802
4	2 R. TAMBURINI	27.000	4	2 R. RINALDI	22.097	4	59 A. MANTOVANI	13.401	4	31 M. FERRARI	13.102	4	35 R. DE ROSA	21.899
5	59 A. MANTOVANI	27.020	5	74 K. CALIA	22.129	5	70 L. VITALI	13.422	5	19 J. PUFFE	13.131	5	144 L. MAHIAS	21.909
6	70 L. VITALI	27.028	6	59 A. MANTOVANI	22.172	6	54 T. RAZGATLIOGLU	13.456	6	59 A. MANTOVANI	13.134	6	59 A. MANTOVANI	21.961
7	5 M. FACCANI	27.080	7	54 T. RAZGATLIOGLU	22.178	7	44 A. TUCCI	13.461	7	35 R. DE ROSA	13.175	7	74 K. CALIA	21.964
8	54 T. RAZGATLIOGLU	27.152	8	144 L. MAHIAS	22.237	8	36 L. MERCADO	13.464	8	52 G. DUWELZ	13.182	8	54 T. RAZGATLIOGLU	21.987
9	11 J. GUARNONI	27.187	9	43 F. MASSEI	22.255	9	12 M. RINALDI	13.481	9	54 T. RAZGATLIOGLU	13.204	9	70 L. VITALI	22.037
10	74 K. CALIA	27.212	10	36 L. MERCADO	22.280	10	11 J. GUARNONI	13.486	10	144 L. MAHIAS	13.205	10	32 M. MOSER	22.095
11	52 G. DUWELZ	27.264	11	31 M. FERRARI	22.291	11	74 K. CALIA	13.487	11	5 M. FACCANI	13.210	11	16 G. BLACK	22.099
12	44 A. TUCCI	27.318	12	58 E. PUSCEDDU	22.296	12	5 M. FACCANI	13.489	12	77 W. TESSELS	13.211	12	15 F. SANDI	22.103
13	77 W. TESSELS	27.323	13	3 S. SUCHET	22.301	13	87 L. MARCONI	13.504	13	74 K. CALIA	13.218	13	47 R. HARTOG	22.103
14	53 N. MORRENTINO	27.344	14	70 L. VITALI	22.327	14	53 N. MORRENTINO	13.514	14	44 A. TUCCI	13.219	14	77 W. TESSELS	22.114
15	8 A. NOCCO	27.344	15	47 R. HARTOG	22.345	15	69 D. MCFADDEN	13.515	15	69 D. MCFADDEN	13.252	15	31 M. FERRARI	22.117
16	87 L. MARCONI	27.345	16	11 J. GUARNONI	22.349	16	3 S. SUCHET	13.522	16	15 F. SANDI	13.259	16	44 A. TUCCI	22.119
17	32 M. MOSER	27.376	17	9 T. FINSTERBUSCH	22.356	17	52 G. DUWELZ	13.524	17	8 A. NOCCO	13.272	17	58 E. PUSCEDDU	22.128
18	31 M. FERRARI	27.402	18	87 L. MARCONI	22.361	18	43 F. MASSEI	13.525	18	55 F. MARCHIONNI	13.275	18	11 J. GUARNONI	22.138
19	55 F. MARCHIONNI	27.413	19	53 N. MORRENTINO	22.381	19	82 L. JONES	13.534	19	32 M. MOSER	13.277	19	51 E. VIONNET	22.172
20	15 F. SANDI	27.423	20	44 A. TUCCI	22.414	20	9 T. FINSTERBUSCH	13.550	20	2 R. TAMBURINI	13.282	20	43 F. MASSEI	22.177
21	16 G. BLACK	27.428	21	51 E. VIONNET	22.425	21	19 J. PUFFE	13.556	21	9 T. FINSTERBUSCH	13.283	21	69 D. MCFADDEN	22.184
22	69 D. MCFADDEN	27.467	22	16 G. BLACK	22.426	22	55 F. MARCHIONNI	13.562	22	13 F. SANCHIONI	13.299	22	87 L. MARCONI	22.200
23	47 R. HARTOG	27.474	23	77 W. TESSELS	22.426	23	91 L. OPPEDISANO	13.567	23	99 F. CAVALLI	13.305	23	9 T. FINSTERBUSCH	22.218
24	43 F. MASSEI	27.475	24	8 A. NOCCO	22.494	24	16 G. BLACK	13.567	24	70 L. VITALI	13.307	24	3 S. SUCHET	22.224
25	51 E. VIONNET	27.476	25	13 F. SANCHIONI	22.499	25	31 M. FERRARI	13.569	25	23 C. PONSSON	13.311	25	8 A. NOCCO	22.230
26	19 J. PUFFE	27.477	26	23 C. PONSSON	22.515	26	77 W. TESSELS	13.581	26	16 G. BLACK	13.331	26	82 L. JONES	22.232
27	9 T. FINSTERBUSCH	27.496	27	91 L. OPPEDISANO	22.521	27	51 E. VIONNET	13.589	27	87 L. MARCONI	13.335	27	53 N. MORRENTINO	22.241
28	36 L. MERCADO	27.531	28	66 D. SCHIAVONI	22.532	28	15 F. SANDI	13.624	28	11 J. GUARNONI	13.338	28	66 D. SCHIAVONI	22.250
29	66 D. SCHIAVONI	27.564	29	55 F. MARCHIONNI	22.552	29	47 R. HARTOG	13.639	29	3 S. SUCHET	13.347	29	55 F. MARCHIONNI	22.263
30	3 S. SUCHET	27.571	30	32 M. MOSER	22.553	30	66 D. SCHIAVONI	13.639	30	82 L. JONES	13.350	30	52 G. DUWELZ	22.306
31	82 L. JONES	27.575	31	15 F. SANDI	22.575	31	23 C. PONSSON	13.649	31	66 D. SCHIAVONI	13.385	31	23 C. PONSSON	22.311
32	58 E. PUSCEDDU	27.615	32	52 G. DUWELZ	22.602	32	8 A. NOCCO	13.660	32	47 R. HARTOG	13.441	32	13 F. SANCHIONI	22.399
33	91 L. OPPEDISANO	27.696	33	69 D. MCFADDEN	22.649	33	81 A. BERNARDI	13.665	33	91 L. OPPEDISANO	13.489	33	81 A. BERNARDI	22.422
34	13 F. SANCHIONI	27.705	34	99 F. CAVALLI	22.698	34	99 F. CAVALLI	13.668	34	51 E. VIONNET	13.539	34	26 M. SBAIZ	22.457
35	23 C. PONSSON	27.776	35	19 J. PUFFE	22.707	35	32 M. MOSER	13.684	35	26 M. SBAIZ	13.647	35	91 L. OPPEDISANO	22.479
36	99 F. CAVALLI	27.810	36	82 L. JONES	22.727	36	58 E. PUSCEDDU	13.697	36	58 E. PUSCEDDU	13.676	36	99 F. CAVALLI	22.488
37	81 A. BERNARDI	27.831	37	26 M. SBAIZ	22.894	37	13 F. SANCHIONI	13.954	37	81 A. BERNARDI	13.695	37	19 J. PUFFE	22.495
38	26 M. SBAIZ	28.083	38	81 A. BERNARDI	22.915	38	26 M. SBAIZ	13.996	38	36 L. MERCADO	17.256	38	36 L. MERCADO	23.160

19/06/2016

These data/results cannot be reproduced, stored and/or transmitted in whole or in part by any manner of electronic, mechanical, photocopying, recording, broadcasting or otherwise now known or herein after developed without the previous express consent by the copyright owner, except for reproduction in daily press and regular printed publications on sale to the public within 60 days of the event related to those data/results and always provided that copyright symbol appears together as follows below.

© DORNA WSBK ORGANIZATION Srl 2016



## Riviera di Rimini Round, 17-18-19 June 2016

### Superstock 1000 - Ideal Times Warm Up

Misano World Circuit 4.226 m

1 / 2

No. Rider	Nat	Bike	Seg. 1 Diff. 1	Seg. 2 Diff. 2	Seg. 3 Diff. 3	Seg. 4 Diff. 4	Seg. 5 Diff. 5	Ideal Time Best Lap	Pos.	Diff.
1 35 R. DE ROSA	ITA	BMW S 1000 RR	26.884	21.946	13.313 0.002	13.175 0.133	21.899 0.248	1'37.217 1'37.600	4	0.383
2 12 M. RINALDI	ITA	Ducati Panigale R	26.826	22.097	13.481	13.091 0.083	21.776 0.070	1'37.271 1'37.424	2	0.153
3 2 R. TAMBURINI	ITA	Aprilia RSV4 RF	27.000	21.926	13.339 0.066	13.282 0.040	21.760 0.060	1'37.307 1'37.473	3	0.166
4 144 L. MAHIAS	FRA	Yamaha YZF R1	26.974	22.237	13.314 0.099	13.205 0.035	21.909	1'37.639 1'37.773	5	0.134
5 5 M. FACCANI	ITA	Ducati Panigale R	27.080 0.248	22.094 0.159	13.489	13.210 0.087	21.802	1'37.675 1'38.169	8	0.494
6 59 A. MANTOVANI	ITA	Yamaha YZF R1	27.020 0.096	22.172	13.401	13.134 0.114	21.961	1'37.688 1'37.898	6	0.210
7 54 T. RAZGATLIOGLU	TUR	Kawasaki ZX-10R	27.152 0.163	22.178	13.456 0.037	13.204 0.114	21.987	1'37.977 1'38.291	9	0.314
8 74 K. CALIA	ITA	Aprilia RSV4 RF	27.212 0.023	22.129 0.043	13.487	13.218	21.964 0.031	1'38.010 1'38.107	7	0.097
9 70 L. VITALI	ITA	BMW S 1000 RR	27.028 0.268	22.327	13.422 0.186	13.307 0.019	22.037	1'38.121 1'38.594	11	0.473
10 31 M. FERRARI	ITA	BMW S 1000 RR	27.402 0.040	22.291	13.569 0.041	13.102	22.117 0.007	1'38.481 1'38.569	10	0.088
11 43 F. MASSEI	ITA	Yamaha YZF R1	27.475	22.255 0.137	13.525 0.014	13.065 0.121	22.177 0.068	1'38.497 1'38.837	16	0.340
12 11 J. GUARNONI	FRA	Kawasaki ZX-10R	27.187 0.158	22.349	13.486	13.338	22.138 0.006	1'38.498 1'38.662	13	0.164
13 44 A. TUCCI	ITA	Yamaha YZF R1	27.318 0.226	22.414	13.461	13.219	22.119	1'38.531 1'38.757	14	0.226
14 53 N. MORRENTINO	ITA	Yamaha YZF R1	27.344 0.162	22.381 0.077	13.514 0.014	13.083	22.241	1'38.563 1'38.816	15	0.253
15 77 W. TESSELS	NED	Kawasaki ZX-10R	27.323	22.426	13.581	13.211	22.114 0.004	1'38.655 1'38.659	12	0.004
16 87 L. MARCONI	ITA	Yamaha YZF R1	27.345	22.361 0.189	13.504 0.070	13.335 0.050	22.200 0.018	1'38.745 1'39.072	19	0.327
17 16 G. BLACK	GBR	Kawasaki ZX-10R	27.428	22.426 0.247	13.567	13.331	22.099 0.151	1'38.851 1'39.249	26	0.398
18 52 G. DUWELZ	BEL	BMW S 1000 RR	27.264 0.009	22.602	13.524 0.077	13.182 0.025	22.306	1'38.878 1'38.989	18	0.111
19 9 T. FINSTERBUSCH	GER	Kawasaki ZX-10R	27.496	22.356	13.550 0.129	13.283 0.089	22.218	1'38.903 1'39.121	22	0.218
20 3 S. SUCHET	SUI	Yamaha YZF R1	27.571	22.301	13.522	13.347 0.087	22.224 0.153	1'38.965 1'39.205	24	0.240
21 15 F. SANDI	ITA	Yamaha YZF R1	27.423	22.575	13.624 0.020	13.259 0.079	22.103	1'38.984 1'39.083	20	0.099
22 32 M. MOSER	GER	Ducati Panigale R	27.376	22.553	13.684	13.277	22.095	1'38.985 1'38.985	17	0.000
23 8 A. NOCCO	ITA	Kawasaki ZX-10R	27.344 0.018	22.494 0.052	13.660	13.272 0.037	22.230	1'39.000 1'39.107	21	0.107
24 47 R. HARTOG	NED	Kawasaki ZX-10R	27.474 0.141	22.345	13.639	13.441 0.025	22.103	1'39.002 1'39.168	23	0.166
25 55 F. MARCHIONNI	ITA	Yamaha YZF R1	27.413 0.107	22.552 0.130	13.562	13.275	22.263 0.025	1'39.065 1'39.327	28	0.262
26 69 D. MCFADDEN	RSA	Kawasaki ZX-10R	27.467 0.033	22.649	13.515	13.252 0.137	22.184	1'39.067 1'39.237	25	0.170
27 51 E. VIONNET	SUI	BMW S 1000 RR	27.476	22.425 0.029	13.589 0.020	13.539 0.057	22.172	1'39.201 1'39.307	27	0.106
28 19 J. PUFFE	GER	Kawasaki ZX-10R	27.477 0.079	22.707	13.556 0.044	13.131 0.167	22.495	1'39.366 1'39.656	30	0.290
29 66 D. SCHIAVONI	ITA	Kawasaki ZX-10R	27.564 0.132	22.532 0.105	13.639	13.385	22.250 0.109	1'39.370 1'39.716	31	0.346
30 58 E. PUSCEDDU	ITA	Ducati Panigale R	27.615	22.296 0.033	13.697 0.090	13.676 0.080	22.128	1'39.412 1'39.615	29	0.203
31 82 L. JONES	GBR	Kawasaki ZX-10R	27.575 0.151	22.727 0.122	13.534 0.011	13.350 0.089	22.232	1'39.418 1'39.791	33	0.373

19/06/2016

These data/results cannot be reproduced, stored and/or transmitted in whole or in part by any manner of electronic, mechanical, photocopying, recording, broadcasting or otherwise now known or herein after developed without the previous express consent by the copyright owner, except for reproduction in daily press and regular printed publications on sale to the public within 60 days of the event related to those data/results and always provided that copyright symbol appears together as follows below.

© DORNA WSBK ORGANIZATION Srl 2016

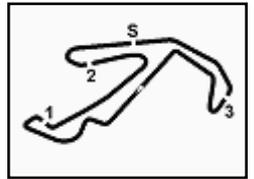
FICR PERUGIA TIMING



Official Tyre Supplier



Official Timekeeper



## Riviera di Rimini Round, 17-18-19 June 2016

### Superstock 1000 - Ideal Times Warm Up

Misano World Circuit 4.226 m

2 / 2

No. Rider	Nat	Bike	Seg. 1 Diff. 1	Seg. 2 Diff. 2	Seg. 3 Diff. 3	Seg. 4 Diff. 4	Seg. 5 Diff. 5	Ideal Time Best Lap	Pos.	Diff.
32 <b>23 C. PONSSON</b>	FRA	Kawasaki ZX-10R	27.776 0.024	22.515	13.649 0.088	13.311 0.061	22.311 0.001	<b>1'39.562</b> 1'39.736	32	0.174
33 <b>91 L. OPPEDISANO</b>	ITA	Kawasaki ZX-10R	27.696	22.521	13.567	13.489 0.177	22.479 0.175	<b>1'39.752</b> 1'40.104	35	0.352
34 <b>13 F. SANCHIONI</b>	ITA	Kawasaki ZX-10R	27.705	22.499 0.016	13.954 0.117	13.299 0.170	22.399 0.177	<b>1'39.856</b> 1'40.336	36	0.480
35 <b>99 F. CAVALLI</b>	ITA	Kawasaki ZX-10R	27.810 0.040	22.698	13.668	13.305	22.488	<b>1'39.969</b> 1'40.009	34	0.040
36 <b>81 A. BERNARDI</b>	ITA	BMW S 1000 RR	27.831 0.116	22.915 0.018	13.665	13.695 0.039	22.422	<b>1'40.528</b> 1'40.701	37	0.173
37 <b>26 M. SBAIZ</b>	ITA	Kawasaki ZX-10R	28.083	22.894 0.031	13.996 0.040	13.647	22.457	<b>1'41.077</b> 1'41.148	38	0.071
<b>Overall Ideal Time</b>			26.826	21.926	13.313	13.065	21.760	<b>1'36.890</b>		

19/06/2016

These data/results cannot be reproduced, stored and/or transmitted in whole or in part by any manner of electronic, mechanical, photocopying, recording, broadcasting or otherwise now known or herein after developed without the previous express consent by the copyright owner, except for reproduction in daily press and regular printed publications on sale to the public within 60 days of the event related to those data/results and always provided that copyright symbol appears together as follows below.  
© DORNA WSBK ORGANIZATION Srl 2016

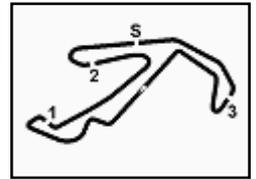
FICR PERUGIA TIMING



Official Tyre Supplier



Official Timekeeper



## Riviera di Rimini Round, 17-18-19 June 2016

### Superstock 1000 - Chronological Analysis Warm Up

Misano World Circuit 4.226 m

1 / 3

1° 12 M. RINALDI (1'37.424)								
Lap	Seg. 1	Seg. 2	Seg. 3	Seg. 4	Seg. 5	Lap Time	km/h	Local Time
1	27.906	25.335	14.607	15.462	23.568	1'40.453	255.9	9:52'55.379
2	27.411	22.877	13.673	13.636	22.361	1'38.679	261.5	9:54'35.832
3	26.929	22.285	13.535	13.329	21.910	1'37.988	262.8	9:57'52.499
4	27.134	22.112	13.492	13.133	21.776	1'37.647	261.5	9:59'30.146
5	26.826	22.097	13.481	13.174	21.846	1'37.424	259.6	10:01'07.570
6	26.997	22.128	13.496	13.091	21.863	1'37.575	260.9	10:02'45.145
7	26.860	22.156	13.594	13.208	22.052	1'37.870	259.6	10:04'23.015
8	33.826	25.866	14.048	13.849	23.104	1'50.693	260.9	10:06'13.708

2° 2 R. TAMBURINI (1'37.473)								
Lap	Seg. 1	Seg. 2	Seg. 3	Seg. 4	Seg. 5	Lap Time	km/h	Local Time
1	57.175	30.641	15.262	14.362	23.549	2'20.989 P	250.6	9:50'14.702
2	28.560	25.932	17.053	13.832	22.222	1'47.599	252.9	9:52'35.691
3	27.293	22.235	13.501	13.403	21.897	1'38.329	259.0	9:54'23.290
4	27.051	22.010	13.401	13.304	21.826	1'37.592	260.9	9:56'01.619
5	27.000	21.926	13.405	13.322	21.820	1'37.473	261.5	9:57'39.211
6	27.057	22.002	13.339	13.332	21.760	1'37.490	264.1	9:59'16.684
7	27.100	22.158	13.376	13.282	21.918	1'37.834	264.1	10:00'54.174
8	38.701	30.316	14.575	14.029	23.148	2'00.769	259.0	10:02'32.008
9	27.156	22.175	13.363	13.422	21.915	1'38.031	264.7	10:04'32.777

3° 35 R. DE ROSA (1'37.600)								
Lap	Seg. 1	Seg. 2	Seg. 3	Seg. 4	Seg. 5	Lap Time	km/h	Local Time
1	27.279	28.700	15.444	14.271	22.776	1'37.982	247.7	9:53'59.412
2	27.150	22.288	13.341	13.175	21.899	1'37.982	261.5	9:55'37.394
3	26.884	22.611	13.362	13.832	22.051	1'39.006	261.5	9:57'16.400
4	27.048	22.143	13.706	14.417	22.336	1'39.920	257.8	9:58'54.000
5	27.163	21.999	13.357	13.334	22.087	1'37.940	264.1	10:00'11.860
6	26.903	21.971	13.375	13.351	22.030	1'37.630	264.1	10:02'11.860
7	27.917	22.033	13.313	13.189	21.951	1'38.403	262.1	10:03'49.490

4° 144 L. MAHIAS (1'37.773)								
Lap	Seg. 1	Seg. 2	Seg. 3	Seg. 4	Seg. 5	Lap Time	km/h	Local Time
1	27.609	23.278	13.591	13.886	22.554	1'39.013	257.1	9:51'54.956
2	27.150	22.441	13.431	13.398	22.134	1'38.878	260.2	9:53'33.969
3	27.093	22.243	13.410	13.211	21.928	1'37.885 C	258.4	9:55'12.847
4	26.974	22.237	13.413	13.240	21.909	1'37.773	259.6	9:56'50.732
5	27.095	22.545	13.419	13.223	22.094	1'38.376	260.2	9:58'28.505
6	27.066	22.248	13.513	13.283	22.000	1'38.110	259.6	10:00'06.881
7	33.767	22.982	14.248	14.024	22.702	1'47.723	234.8	10:01'44.991
8	27.405	22.344	13.314	13.205	22.193	1'38.461	262.1	10:03'32.714

5° 59 A. MANTOVANI (1'37.898)								
Lap	Seg. 1	Seg. 2	Seg. 3	Seg. 4	Seg. 5	Lap Time	km/h	Local Time
1	27.839	26.974	18.095	15.268	23.192	1'41.658	208.1	9:52'37.156
2	32.081	23.242	14.400	13.561	22.616	1'43.181	252.9	9:54'18.814
3	27.116	22.409	13.416	13.265	22.010	1'38.878	258.4	9:56'01.995
4	27.020	22.172	13.401	13.248	21.961	1'37.898	258.4	9:57'39.893
5	26.962	22.238	13.559	13.134	22.072	1'38.023	257.1	9:59'17.916
6	27.225	22.387	13.546	13.388	22.156	1'38.439 C	258.4	10:00'56.355
7	27.353	22.600	13.594	13.282	22.106	1'38.807	259.0	10:02'35.162
8	31.866	22.425	13.541	13.388	22.134	1'38.841	258.4	10:03'32.714

6° 74 K. CALIA (1'38.107)								
Lap	Seg. 1	Seg. 2	Seg. 3	Seg. 4	Seg. 5	Lap Time	km/h	Local Time
1	59.221	25.164	16.176	17.547	24.636	2'22.744 P	208.1	9:50'05.496
2	27.729	22.368	13.513	13.454	22.193	1'39.257	263.4	9:52'28.240
3	27.568	22.228	13.547	13.281	22.069	1'38.693	262.1	9:54'07.497
4	27.491	22.296	13.573	13.498	22.046	1'38.904	262.8	9:55'46.190
5	27.321	22.129	13.569	13.465	21.964	1'38.448	264.1	9:57'25.094
6	27.212	22.261	13.522	13.399	22.235	1'38.629	259.6	9:59'03.542
7	27.404	22.372	13.540	13.435	21.991	1'38.742	262.1	10:00'42.171
8	27.309	22.653	13.504	13.332	22.034	1'38.832	262.8	10:02'20.913
9	27.235	22.172	13.487	13.218	21.995	1'38.107	265.4	10:03'59.745

7° 5 M. FACCANI (1'38.169)								
Lap	Seg. 1	Seg. 2	Seg. 3	Seg. 4	Seg. 5	Lap Time	km/h	Local Time
1	59.221	25.164	16.176	17.547	24.636	2'22.744 P	208.1	9:50'05.496
2	27.729	22.368	13.513	13.454	22.193	1'39.257	263.4	9:52'28.240
3	27.568	22.228	13.547	13.281	22.069	1'38.693	262.1	9:54'07.497
4	27.491	22.296	13.573	13.498	22.046	1'38.904	262.8	9:55'46.190
5	27.321	22.129	13.569	13.465	21.964	1'38.448	264.1	9:57'25.094
6	27.212	22.261	13.522	13.399	22.235	1'38.629	259.6	9:59'03.542
7	27.404	22.372	13.540	13.435	21.991	1'38.742	262.1	10:00'42.171
8	27.309	22.653	13.504	13.332	22.034	1'38.832	262.8	10:02'20.913
9	27.235	22.172	13.487	13.218	21.995	1'38.107	265.4	10:03'59.745

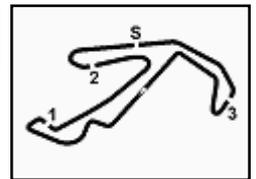
1	57.563	25.413	14.548	14.849	23.669	2'16.042 P	254.1	9:52'24.478
2	27.912	22.569	13.611	13.340	22.068	1'39.500	258.4	9:54'03.978
3	27.214	22.199	13.593	13.210	22.135	1'38.351	260.9	9:55'42.329
4	27.325	22.094	13.795	13.559	21.971	1'38.744	254.1	9:57'21.073
5	27.305	22.200	13.569	13.284	21.899	1'38.257 C	260.2	9:58'59.330
6	27.391	22.347	13.668	13.331	21.941	1'38.678 C	259.6	10:00'38.008
7	27.080	22.628	14.179	13.561	21.988	1'44.436	260.2	10:02'22.444
8	27.328	22.253	13.489	13.297	21.802	1'38.169	260.2	10:04'00.613
9	27.139	22.173	13.510	13.419	22.223	1'38.464	262.8	10:05'39.077

8° 54 T. RAZGATLIOGLU (1'38.291)								
Lap	Seg. 1	Seg. 2	Seg. 3	Seg. 4	Seg. 5	Lap Time	km/h	Local Time
1	27.677	26.789	17.734	16.856	22.929	1'39.228	257.8	9:52'12.284
2	27.616	22.492	13.580	13.204	22.275	1'39.228	257.8	9:53'51.512
3	27.406	22.536	13.575	13.554	22.149	1'39.430	259.6	9:55'30.942
4	27.327	22.563	13.636	13.571	22.076	1'39.252	261.5	9:57'10.194
5	27.152	22.825	13.510	13.204	22.427	1'38.922	260.9	9:59'07.204
6	27.315	22.644	13.510	13.321	22.295	1'38.922	260.9	10:00'46.126
7	27.297	22.416	13.493	13.318	21.987	1'38.291	260.9	10:02'24.417
8	27.385	22.382	13.456	13.269	22.276	1'38.480	261.5	10:04'02.897

9° 31 M. FERRARI (1'38.569)								
Lap	Seg. 1	Seg. 2	Seg. 3	Seg. 4	Seg. 5	Lap Time	km/h	Local Time
1	28.353	28.500	15.062	16.728	24.179	1'40.677	226.9	9:52'19.386
2	27.681	22.709	13.885	13.250	22.480	1'39.357	258.4	9:54'00.063
3	27.496	22.526	13.646	13.197	22.307	1'39.357	259.6	9:55'39.420
4	27.540	22.548	13.832	13.275	22.261	1'43.158 C	260.2	9:57'22.578
5	27.442	22.548	13.615	13.522	22.305	1'39.530 C	261.5	9:59'02.108
6	27.442	22.291	13.610	13.102	22.124	1'38.569	259.0	10:00'40.677
7	35.669	27.937	13.643	13.209	22.330	1'52.788	261.5	10:02'33.465
8	27.601	22.511	13.569	13.172	22.117	1'38.970	259.6	10:04'12.435

10° 70 L. VITALI (1'38.594)								
Lap	Seg. 1	Seg. 2	Seg. 3	Seg. 4	Seg. 5	Lap Time	km/h	Local Time
1	28.221	23.861	13.827	14.041	23.134	1'40.427	262.1	9:51'57.341
2	27.693	22.697	13.559	13.496	22.454	1'41.185	259.0	9:53'37.768
3	27.210	22.779	13.547	14.554	22.612	1'41.185	259.0	9:55'18.953
4	27.210	22.367	13.559	13.507	22.216	1'38.859	257.8	9:56'57.812
5	27.028	22.317	13.422	13.382	22.231	1'37.301	260.2	9:58'55.113
6	27.296	23.017	13.422	13.617	22.321	1'39.405	260.2	10:00'34.518
7	27.296	22.327	13.608	13.326	22.037	1'38.594	261.5	10:02'33.112
8	27.457	22.886	13.753	13.473	22.260	1'39.829	260.9	10:03'52.941

11° 77 W. TESSELS (1'38.659)								
Lap	Seg. 1	Seg. 2	Seg. 3	Seg. 4	Seg. 5	Lap Time	km/h	Local Time
1	27.974	23.861	13.827	14.041	23.134	1'40.427	262.1	9:51'57.341
2	27.693	22.697	13.559	13.496	22.454	1'41.185	259.0	9:53'37.768
3	27.210	22.779	13.547	14.554	22.612	1'41.185	259.0	9:55'18.953
4	27.210	22.367	13.559	13.507	22.216	1'38.859	257.8	9:56'57.812



## Riviera di Rimini Round, 17-18-19 June 2016

### Superstock 1000 - Chronological Analysis Warm Up

Misano World Circuit 4.226 m

2 / 3

5	27.318	22.538	13.568	13.526	22.258	1'39.208	259.0	10:00'25.341
6	27.738	22.713	13.541	13.518	22.436	1'39.946	255.3	10:02'05.287
7	27.368	22.589	13.475	13.270	22.233	1'38.935	257.8	10:03'44.222
8	27.334	22.512	13.581	13.437	22.425	1'39.289	255.9	10:05'23.511

14° 53 N. MORRENTINO (1'38.816)								
Lap	Seg. 1	Seg. 2	Seg. 3	Seg. 4	Seg. 5	Lap Time	km/h	Local Time
		23.717	13.919	13.592	22.856		260.9	9:51'58.901
1	27.796	23.485	13.763	13.596	22.380	1'41.020	262.1	9:53'39.921
2	27.590	<b>22.381</b>	<b>13.514</b>	13.607	32.415	1'49.507	<b>264.7</b>	9:55'29.428
3	27.556	22.422	13.544	13.123	23.007	1'39.652	259.6	9:57'09.080
4	27.506	22.458	13.528	<b>13.083</b>	<b>22.241</b>	<b>1'38.816</b>	260.2	9:58'47.896
5	27.268	22.367	13.601	13.442	22.197	1'38.875 C	257.1	10:00'26.771
6	<b>27.344</b>	26.005	19.874	24.224	23.563	2'01.010		10:02'27.781
7	37.569	26.362	17.016	13.478	34.511	2'08.936 C	248.3	10:04'36.717

15° 43 F. MASSEI (1'38.837)								
Lap	Seg. 1	Seg. 2	Seg. 3	Seg. 4	Seg. 5	Lap Time	km/h	Local Time
								9:49'48.613
1	1'15.253	26.694	15.505	16.093	27.412	2'40.957 P		9:52'29.570
2	28.047	22.403	<b>13.525</b>	13.220	22.216	1'39.411	257.8	9:54'08.981
3	27.638	<b>22.255</b>	13.535	13.210	22.262	1'38.900	<b>258.4</b>	9:55'47.881
4	27.595	22.283	13.558	13.276	<b>22.177</b>	1'38.889	256.5	9:57'26.770
5	<b>27.475</b>	22.392	13.539	13.186	22.245	<b>1'38.837</b>	256.5	9:59'05.607
6	27.536	22.360	13.562	13.206	22.334	1'38.998	257.8	10:00'44.605
7	29.716	22.521	13.697	13.331	22.362	1'41.627	257.8	10:02'26.232
8	28.145	23.316	16.071	15.755	33.760	1'57.047	201.5	10:04'23.279
9	27.621	22.409	13.582	<b>13.065</b>	22.301	1'38.978	257.1	10:06'02.257

16° 32 M. MOSER (1'38.985)								
Lap	Seg. 1	Seg. 2	Seg. 3	Seg. 4	Seg. 5	Lap Time	km/h	Local Time
								9:50'40.116
1	54.717	25.670	15.698	16.278	23.419	2'15.782 P		9:52'55.898
2	28.270	22.831	13.847	14.202	31.798	1'50.948 P	250.0	9:54'46.846
3	4'05.112	26.686	14.274	14.373	22.998	5'23.443 P	248.3	10:00'10.289
4	27.682	22.747	13.867	13.469	22.297	1'40.062	<b>252.9</b>	10:01'50.351
5	27.426	23.588	13.950	13.608	22.641	1'41.213	250.6	10:03'31.564
6	<b>27.376</b>	<b>22.553</b>	<b>13.684</b>	<b>13.277</b>	<b>22.095</b>	<b>1'38.985</b>	<b>252.9</b>	10:05'10.549

17° 52 G. DUWELZ (1'38.989)								
Lap	Seg. 1	Seg. 2	Seg. 3	Seg. 4	Seg. 5	Lap Time	km/h	Local Time
								9:50'16.944
1	59.670	27.947	15.870	15.471	25.203	2'24.161 P	225.9	9:52'41.105
2	30.077	24.842	15.058	15.686	23.674	1'49.337	236.3	9:54'30.442
3	28.094	23.339	13.832	13.669	22.779	1'41.713	250.0	9:56'12.155
4	27.317	22.777	13.681	13.572	22.590	1'39.937	251.7	9:57'52.092
5	27.273	22.911	13.592	13.283	22.518	1'39.577	<b>253.5</b>	9:59'31.669
6	27.273	<b>22.602</b>	13.601	13.207	<b>22.306</b>	<b>1'38.989</b>	252.9	10:01'10.658
7	28.597	25.303	15.382	14.555	23.419	1'47.256	234.8	10:02'57.914
8	<b>27.264</b>	22.728	<b>13.524</b>	13.224	22.313	1'39.053	252.9	10:04'36.967
9	27.303	22.642	13.538	<b>13.182</b>	22.331	1'38.996	252.3	10:06'15.963

18° 87 L. MARCONI (1'39.072)								
Lap	Seg. 1	Seg. 2	Seg. 3	Seg. 4	Seg. 5	Lap Time	km/h	Local Time
								9:49'48.171
1	1'01.098	23.971	14.128	14.079	22.677	2'15.953 P	257.8	9:52'04.124
2	27.762	22.626	13.668	13.656	22.525	1'40.237	259.6	9:53'44.361
3	28.931	28.323	20.676	13.910	22.345	1'54.185	214.7	9:55'38.546
4	27.396	22.388	<b>13.504</b>	13.570	22.237	1'39.095	260.9	9:57'17.641
5	27.500	<b>22.361</b>	13.559	13.669	22.379	1'39.468	262.1	9:58'57.109
6	27.354	28.877	16.388	13.689	22.263	1'48.571	226.9	10:00'45.680
7	27.432	22.740	13.557	13.401	<b>22.200</b>	1'39.330	<b>263.4</b>	10:02'25.010
8	27.522	22.460	13.654	<b>13.335</b>	22.473	1'39.444	259.6	10:04'04.544
9	<b>27.345</b>	22.550	13.574	13.385	22.218	1'39.072	261.5	10:05'43.526

19° 15 F. SANDI (1'39.083)								
Lap	Seg. 1	Seg. 2	Seg. 3	Seg. 4	Seg. 5	Lap Time	km/h	Local Time
								9:51'58.200
1	28.026	22.839	13.783	13.595	22.550	1'40.793	<b>260.2</b>	9:53'38.993
2	27.479	22.754	13.671	13.676	22.898	1'40.478	257.1	9:55'19.471
3	33.026	27.399	14.025	13.488	22.425	1'50.363	257.1	9:57'09.334
4	27.425	22.910	<b>13.624</b>	13.372	22.199	1'39.530	257.8	9:58'49.366
5	<b>27.423</b>	<b>22.575</b>	13.644	13.338	<b>22.103</b>	<b>1'39.083</b>	256.5	10:00'28.447
6	31.914	23.446	16.984	19.864	22.390	1'54.598		10:02'23.045
7	27.552	22.656	13.740	13.472	23.104	1'40.524	259.6	10:04'03.569
8	27.510	22.702	13.643	<b>13.259</b>	22.244	1'39.358	257.8	10:05'42.927

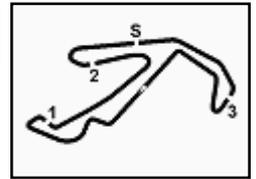
20° 8 A. NOCCO (1'39.107)								
Lap	Seg. 1	Seg. 2	Seg. 3	Seg. 4	Seg. 5	Lap Time	km/h	Local Time
								9:49'58.334
1	51.422	24.436	14.508	13.911	22.754	2'07.031 P	252.3	9:52'05.365
2	27.913	23.162	13.782	13.398	22.613	1'40.868	253.5	9:53'46.233
3	27.797	22.901	<b>13.660</b>	13.570	22.293	1'40.221	<b>254.7</b>	9:55'26.454
4	27.800	22.730	13.773	13.480	22.282	1'40.065	252.3	9:57'06.519
5	27.744	22.842	13.756	13.425	22.272	1'40.039	251.2	9:58'46.558
6	27.362	22.546	<b>13.660</b>	13.309	<b>22.230</b>	<b>1'39.107</b>	252.3	10:00'25.665
7	28.090	22.646	13.758	13.458	22.524	1'40.476	252.9	10:02'06.141
8	27.559	22.554	13.802	<b>13.272</b>	22.299	1'39.486	251.2	10:03'45.627
9	<b>27.344</b>	<b>22.494</b>	13.694	<b>13.507</b>	22.244	1'39.283	252.9	10:05'24.910

21° 9 T. FINSTERBUSCH (1'39.121)								
Lap	Seg. 1	Seg. 2	Seg. 3	Seg. 4	Seg. 5	Lap Time	km/h	Local Time
								9:51'58.158
1	28.835	24.221	14.373	14.214	23.420		259.0	9:51'58.158
2	28.109	22.545	14.054	13.796	22.641	1'42.471	<b>264.1</b>	9:53'40.629
3	27.935	22.699	13.672	13.627	22.489	1'40.442	258.4	9:55'21.071
4	27.641	22.476	<b>13.550</b>	13.370	22.299	1'39.336	259.6	9:57'01.464
5	29.679	27.653	16.924	18.057	23.010	1'55.323		10:00'36.123
6	<b>27.496</b>	<b>22.356</b>	13.679	13.372	<b>22.218</b>	<b>1'39.121</b>	259.6	10:02'15.244
7	31.832	25.853	13.801	13.327	22.428	1'47.241	259.6	10:04'02.485
8	27.570	22.855	13.555	<b>13.283</b>	22.361	1'39.624	262.1	10:05'42.109

22° 47 R. HARTOG (1'39.168)								
Lap	Seg. 1	Seg. 2	Seg. 3	Seg. 4	Seg. 5	Lap Time	km/h	Local Time
								9:49'52.484
1	57.403	24.824	14.411	14.616	23.191	2'14.445 P	244.9	9:52'06.929
2	28.563	22.880	13.727	14.060	23.146	1'42.376	<b>259.0</b>	9:53'49.305
3	27.928	22.604	13.683	13.627	22.762	1'40.604	256.5	9:55'29.909
4	28.000	22.821	13.794	13.945	22.348	1'40.908	<b>259.0</b>	9:57'10.817
5	<b>27.474</b>	22.439	13.761	13.469	22.235	1'39.378	<b>259.0</b>	9:58'50.195
6	28.009	22.468	13.803	13.892	22.362	1'40.534	254.1	10:00'30.729
7	27.687	22.539	13.640	<b>13.441</b>	22.145	1'39.452	257.1	10:02'10.181
8	27.615	<b>22.345</b>	<b>13.639</b>	13.466	<b>22.103</b>	<b>1'39.168</b>	257.8	10:03'49.349
9	29.706	22.492	13.849	13.881	23.409	1'43.337	255.9	10:05'32.686

23° 3 S. SUCHET (1'39.205)								
Lap	Seg. 1	Seg. 2	Seg. 3	Seg. 4	Seg. 5	Lap Time	km/h	Local Time
								9:51'56.764
1	28.659	23.377	14.009	14.247	23.206		259.6	9:51'56.764
2	28.393	22.718	13.582	13.795	23.014	1'41.607	264.1	9:53'38.371
3	28.123	22.647	13.611	13.597	22.267	1'40.245	260.2	9:57'00.118
4	27.615	22.514	13.614	13.386	22.473	1'39.602	259.6	9:58'39.720
5	28.078	24.443	18.432	14.103	22.434	1'47.490	202.2	10:00'27.210
6	<b>27.571</b>	<b>22.301</b>	<b>13.522</b>	13.434	22.377	<b>1'39.205</b>	263.4	10:02'06.415
7	27.603	22.464	13.674	13.970	23.264	1'40.975	264.1	10:03'47.390
8	27.636	22.426	13.581	<b>13.347</b>	<b>22.224</b>	1'39.214	261.5	10:05'26.804

24° 69 D. MCFADDEN (1'39.237)								
Lap	Seg. 1	Seg. 2	Seg. 3	Seg. 4	Seg. 5	Lap Time	km/h	Local Time
								9:52'06.656
1	28.367	23.034	13.631	13.447	22.428	1'40.907	254.7	9:53'47.563
2	27.794	22.867	13.559	13.432	22.328	1'39.980	255.9	9:55'27.543
3	37.538	23.047	13.577	13.451	22.287	1'49.900	255.3	9:57'17.443
4	27.541	22.869	13.553	13.553	22.71			



## Riviera di Rimini Round, 17-18-19 June 2016

### Superstock 1000 - Chronological Analysis Warm Up

Misano World Circuit 4.226 m

3 / 3

Lap	Seg. 1	Seg. 2	Seg. 3	Seg. 4	Seg. 5	Lap Time	km/h	Local Time
1	28.587	24.538	14.161	14.192	23.398	259.0	9:52'00.840	
2	27.942	22.865	13.753	13.728	22.794	1'41.727	260.2	9:53'42.567
3	27.806	22.599	13.741	13.581	22.722	1'40.574	<b>261.5</b>	9:55'23.141
4	27.853	22.572	13.894	13.646	22.998	1'40.943 C	259.6	9:57'04.084
5	27.709	22.628	13.775	13.706	22.922	1'40.828	244.3	9:58'44.912
6	28.415	22.605	13.646	13.721	22.547	1'40.251	257.8	10:00'25.163
7	27.559	<b>22.425</b>	<b>13.589</b>	<b>13.539</b>	22.270	1'39.382	259.0	10:03'45.310
8	<b>27.476</b>	22.454	13.609	13.596	<b>22.172</b>	<b>1'39.307</b>	259.0	10:05'24.617

27° 55 F. MARCHIONNI (1'39.327)								
Lap	Seg. 1	Seg. 2	Seg. 3	Seg. 4	Seg. 5	Lap Time	km/h	Local Time
1	28.026	26.419	14.243	14.317	22.807	255.3	9:52'05.047	
2	27.658	22.807	13.702	13.617	22.509	1'40.661	<b>257.8</b>	9:53'45.708
3	27.637	22.808	13.673	13.415	22.728	1'40.282	255.9	9:55'25.900
4	27.637	<b>22.552</b>	13.592	14.939	28.865	1'47.585	<b>257.8</b>	9:57'13.575
5	29.690	29.742	16.920	14.254	22.300	1'52.906	196.0	9:59'06.481
6	<b>27.413</b>	22.698	13.629	13.472	<b>22.263</b>	1'39.475	257.1	10:00'45.956
7	29.304	23.104	13.836	13.578	22.407	1'42.229	255.9	10:02'28.185
8	27.825	22.614	13.663	13.373	22.285	1'39.760	255.9	10:04'07.945
9	27.520	22.682	<b>13.562</b>	<b>13.275</b>	22.288	<b>1'39.327</b>	254.7	10:05'47.272

28° 58 E. PUSCEDDU (1'39.615)								
Lap	Seg. 1	Seg. 2	Seg. 3	Seg. 4	Seg. 5	Lap Time	km/h	Local Time
1	28.592	23.770	14.191	14.527	23.046	262.1	9:51'58.779	
2	28.005	22.562	13.823	13.972	22.231	1'41.180	260.2	9:53'39.959
3	28.663	23.888	18.083	14.961	22.400	1'56.995	240.5	9:57'17.078
4	27.688	22.347	<b>13.697</b>	13.789	22.152	1'39.673	260.2	9:58'56.751
5	<b>27.615</b>	22.329	13.787	13.756	<b>22.128</b>	<b>1'39.615</b>	257.8	10:00'36.366
6	34.368	26.836	13.868	14.063	22.354	1'51.489	256.9	10:02'27.855
7	31.380	29.645	16.914	15.090	22.782	1'55.811	231.3	10:04'23.666
8	27.878	22.450	13.829	<b>13.676</b>	22.152	1'39.985	256.5	10:06'03.651

29° 19 J. PUFFE (1'39.656)								
Lap	Seg. 1	Seg. 2	Seg. 3	Seg. 4	Seg. 5	Lap Time	km/h	Local Time
1	57.343	23.982	13.938	13.847	23.228	2'12.338 P	255.3	9:52'18.734
2	28.102	23.013	13.636	13.443	22.833	1'41.027	257.1	9:53'59.761
3	27.848	23.031	13.687	13.391	22.501	1'40.458	<b>259.6</b>	9:55'40.219
4	27.556	<b>22.707</b>	13.600	13.298	<b>22.495</b>	<b>1'39.656</b>	257.8	9:57'19.875
5	27.601	22.942	13.604	13.352	22.753	1'40.252	256.5	9:59'00.127
6	27.671	24.531	14.318	13.927	22.917	1'43.364 C	208.5	10:00'43.491
7	27.807	22.962	13.716	13.536	22.665	1'40.686	255.3	10:02'24.177
8	27.786	23.818	13.736	13.389	22.844	1'41.573	<b>259.6</b>	10:04'05.750
9	<b>27.477</b>	22.968	<b>13.556</b>	<b>13.131</b>	22.658	1'39.790	257.8	10:05'45.540

30° 66 D. SCHIAVONI (1'39.716)								
Lap	Seg. 1	Seg. 2	Seg. 3	Seg. 4	Seg. 5	Lap Time	km/h	Local Time
1	55.225	24.947	17.377	17.036	22.976	2'17.561 P		9:49'55.011
2	27.719	22.919	13.705	13.968	22.599	1'40.910	252.3	9:52'12.572
3	27.674	<b>22.532</b>	13.787	13.765	22.295	1'40.053	248.3	9:53'53.482
4	<b>27.564</b>	22.810	13.720	13.870	22.536	1'40.500	252.9	9:55'33.535
5	27.725	22.575	13.758	13.493	22.350	1'39.901	251.7	9:57'14.035
6	27.723	22.640	13.694	14.017	22.766	1'40.350	253.5	9:58'53.936
7	28.018	22.581	13.685	13.489	<b>22.250</b>	1'40.023	<b>254.7</b>	10:00'34.286
8	27.696	22.637	<b>13.639</b>	<b>13.385</b>	22.359	1'39.716	254.1	10:02'14.309
9	28.734	26.493	13.921	13.517	22.351	1'45.016	252.9	10:03'54.025
								10:05'39.041

31° 23 C. PONSSON (1'39.736)								
Lap	Seg. 1	Seg. 2	Seg. 3	Seg. 4	Seg. 5	Lap Time	km/h	Local Time
1	28.385	25.461	14.980	14.247	22.986	248.3	9:51'55.867	
2	28.213	22.825	13.841	13.598	22.767	1'41.416	255.9	9:53'37.283
3	27.998	22.951	13.761	14.285	23.265	1'42.475	256.5	9:55'19.758
4	27.800	22.795	13.725	13.746	22.554	1'40.818	255.3	9:57'00.576
5	27.800	<b>22.515</b>	13.737	13.372	22.312	<b>1'39.736</b>	255.3	9:58'40.312
6	28.302	27.457	18.568	18.381	25.730	1'58.438		10:00'38.750
7	30.017	23.321	13.833	13.501	<b>22.311</b>	1'42.983	257.1	10:02'21.733
8	<b>27.776</b>	22.780	<b>13.649</b>	<b>13.311</b>	22.380	1'39.896	<b>258.4</b>	10:04'01.629
9	27.780	22.698	13.822	13.343	22.656	1'40.299	255.9	10:05'41.928

32° 82 L. JONES (1'39.791)								
Lap	Seg. 1	Seg. 2	Seg. 3	Seg. 4	Seg. 5	Lap Time	km/h	Local Time
1	56.184	24.589	14.028	14.556	23.213	2'12.570 P	254.1	9:49'56.094
2	28.299	23.085	13.568	14.368	24.398	1'43.718	256.5	9:52'08.664
								9:53'52.382

P = Pits In/Out - C = Lap-Time Cancelled

These data/results cannot be reproduced, stored and/or transmitted in whole or in part by any manner of electronic, mechanical, photocopying, recording, broadcasting or otherwise now known or herein after developed without the previous express consent by the copyright owner, except for reproduction in daily press and regular printed publications on sale to the public within 60 days of the event related to those data/results and always provided that copyright symbol appears together as follows below.

© DORNA WSBK ORGANIZATION Srl 2016

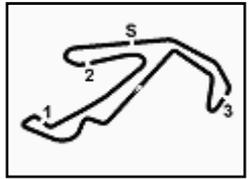
3	27.717	22.811	13.594	13.482	22.499	1'40.103	257.1	9:55'32.485
4	<b>27.575</b>	22.895	13.611	13.421	22.422	1'39.924	256.5	9:57'12.409
5	27.581	22.881	<b>13.534</b>	<b>13.350</b>	22.505	1'39.851	257.1	9:58'52.260
6	28.123	22.761	13.814	13.958	22.952	1'41.608	255.9	10:00'33.868
7	27.726	22.849	13.545	13.439	<b>22.232</b>	<b>1'39.791</b>	<b>262.1</b>	10:02'13.659
8	27.582	22.782	13.667	13.506	22.736	1'40.273	260.2	10:03'53.932
9	27.588	<b>22.727</b>	13.593	13.500	22.715	1'40.213	257.1	10:05'34.145

33° 99 F. CAVALLI (1'40.009)								
Lap	Seg. 1	Seg. 2	Seg. 3	Seg. 4	Seg. 5	Lap Time	km/h	Local Time
1	28.419	25.458	16.215	24.396	23.534			9:52'13.697
2	27.962	23.000	13.782	13.537	22.907	1'41.645	253.5	9:53'55.342
3	<b>27.810</b>	22.998	13.874	13.604	22.680	1'40.966	254.7	9:57'21.758
4	27.798	22.856	13.769	13.999	22.594	1'40.416 C	253.5	9:59'02.174
5	27.850	<b>22.698</b>	<b>13.668</b>	<b>13.305</b>	<b>22.488</b>	<b>1'40.009</b>	256.5	10:00'42.183
6	29.914	26.505	14.646	14.582	26.122	1'51.769	242.2	10:02'33.952
7	28.053	22.835	13.940	13.401	22.618	1'40.847	<b>257.1</b>	10:04'14.799
8	<b>27.810</b>	22.867	13.820	13.349	22.632	1'40.478	251.7	10:05'55.277

34° 91 L. OPPEDISANO (1'40.104)								
Lap	Seg. 1	Seg. 2	Seg. 3	Seg. 4	Seg. 5	Lap Time	km/h	Local Time
1	52.125	24.549	14.291	16.368	23.580	2'10.913 P	238.4	9:50'02.141
2	27.843	22.979	13.604	13.580	22.930	1'40.936	256.5	9:53'53.990
3	<b>27.696</b>	<b>22.521</b>	<b>13.567</b>	13.666	22.654	<b>1'40.104</b>	257.1	9:55'34.094
4	30.174	24.401	13.743	13.583	1'13.866	2'35.767 P	<b>258.4</b>	9:58'09.861
5	52.210	29.567	19.139	14.839	22.755	2'18.510 P		10:00'28.371
6	27.761	22.694	13.648	13.524	22.530	1'40.157	257.1	10:02'08.828
7	27.678	22.941	13.737	13.602	22.822	1'40.780 C	255.3	10:03'49.308
8	27.895	22.710	13.648	<b>13.489</b>	<b>22.479</b>	1'40.221	252.9	10:05'29.529

35° 13 F. SANCHIONI (1'40.336)								
Lap	Seg. 1	Seg. 2	Seg. 3	Seg. 4	Seg. 5	Lap Time	km/h	Local Time
1	28.556	24.475	14.513	14.342	23.139		254.1	9:51'59.448
2	28.044	22.874	14.006	13.708	22.860	1'42.004	254.7	9:53'41.452
3	28.262	<b>22.499</b>	14.150	13.421	22.727	1'40.841	253.5	9:55'22.293
4	28.262	22.731	14.076	<b>13.299</b>	22.890	1'41.258	254.1	9:57'03.551
5	27.999	22.514	14.177	13.524	23.061	1'41.275	251.7	9:58'44.826
6	34.068	22.753	14.015	13.710	22.537	1'47.083	253.5	10:00'31.909
7								



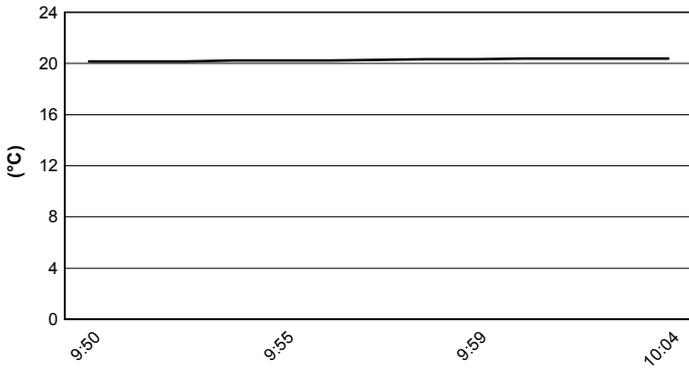


## Riviera di Rimini Round, 17-18-19 June 2016

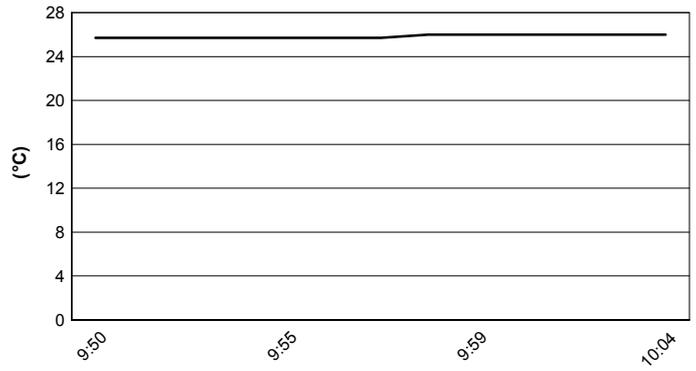
### Superstock 1000 - Weather Report Warm Up

Session started 9:50      Session ended 10:06

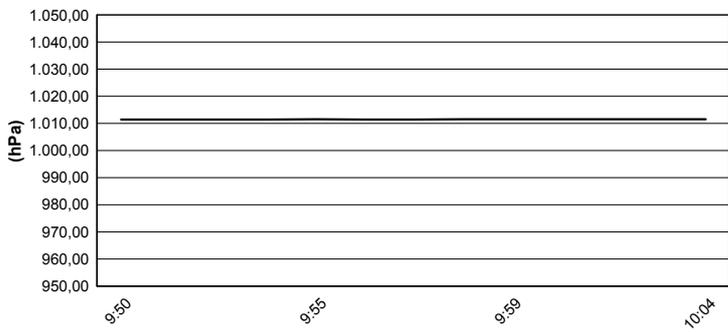
### Air Temperature



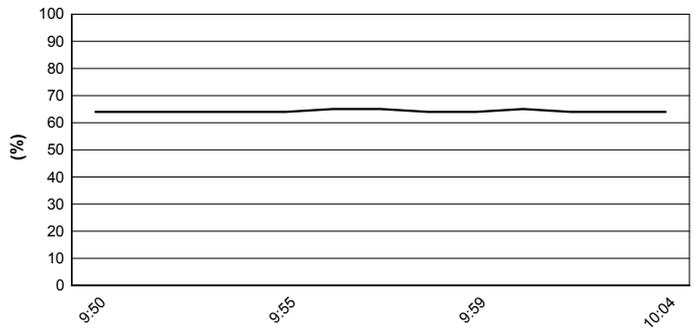
### Track Temperature



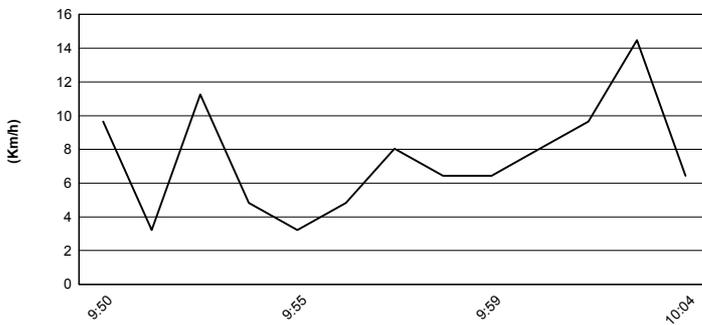
### Air Pressure



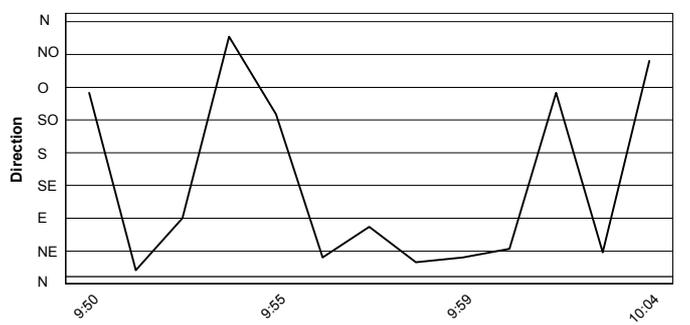
### Humidity



### Wind Speed



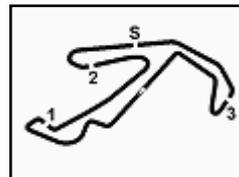
### Wind Direction



These data/results cannot be reproduced, stored and/or transmitted in whole or in part by any manner of electronic, mechanical, photocopying, recording, broadcasting or otherwise now known or herein after developed without the previous express consent by the copyright owner, except for reproduction in daily press and regular printed publications on sale to the public within 60 days of the event related to those data/results and always provided that copyright symbol appears together as follows below.

© DORNA WSBK ORGANIZATION Srl 2016





Misano World Circuit 4.226 m

## Riviera di Rimini Round, 17-18-19 June 2016

Superstock 1000 - Starting Grid

15 Laps x 4,226 km = 63,390 km

1	5 <b>FACCANI M.</b> Ducati 1'37.321	2	35 <b>DE ROSA R.</b> BMW 1'37.464	3	36 <b>MERCADO L.</b> Ducati 1'37.573
2	74 <b>CALIA K.</b> Aprilia 1'37.650	5	2 <b>TAMBURINI R.</b> Aprilia 1'37.732	6	54 <b>RAZGATLIOGLU T.</b> Kawasaki 1'37.786
3	59 <b>MANTOVANI A.</b> Yamaha 1'38.105	8	144 <b>MAHIAS L.</b> Yamaha 1'38.307	9	11 <b>GUARNONI J.</b> Kawasaki 1'38.360
4	43 <b>MASSEI F.</b> Yamaha 1'38.400	11	70 <b>VITALI L.</b> BMW 1'38.401	12	31 <b>FERRARI M.</b> BMW 1'38.433
5	53 <b>MORRENTINO N.</b> Yamaha 1'38.502	14	44 <b>TUCCI A.</b> Yamaha 1'38.581	15	77 <b>TESSELS W.</b> Kawasaki 1'38.695
6	19 <b>PUFFE J.</b> Kawasaki 1'38.731	17	3 <b>SUCHET S.</b> Yamaha 1'38.813	18	55 <b>MARCHIONNI F.</b> Yamaha 1'38.989
7	87 <b>MARCONI L.</b> Yamaha 1'39.022	20	16 <b>BLACK G.</b> Kawasaki 1'39.052	21	47 <b>HARTOG R.</b> Kawasaki 1'39.104
8	15 <b>SANDI F.</b> Yamaha 1'39.112	23	9 <b>FINSTERBUSCH T.</b> Kawasaki 1'39.171	24	8 <b>NOCCO A.</b> Kawasaki 1'39.326
9	58 <b>PUSCEDDU E.</b> Ducati 1'39.370	26	69 <b>MCFADDEN D.</b> Kawasaki 1'39.389	27	23 <b>PONSSON C.</b> Kawasaki 1'39.400
10	52 <b>DUWELZ G.</b> BMW 1'39.460	29	66 <b>SCHIAVONI D.</b> Kawasaki 1'39.488	30	91 <b>OPPEDISANO L.</b> Kawasaki 1'39.531
11	81 <b>BERNARDI A.</b> BMW 1'39.556	32	51 <b>VIONNET E.</b> BMW 1'39.721	33	99 <b>CAVALLI F.</b> Kawasaki 1'39.992
12	13 <b>SANCHIONI F.</b> Kawasaki 1'40.119	35	82 <b>JONES L.</b> Kawasaki 1'40.346	36	26 <b>SBAIZ M.</b> Kawasaki 1'42.336
13	32 <b>MOSER M.</b> Ducati 2'03.552	38	12 <b>RINALDI M.</b> Ducati		
14					

Jury President .....

..... Race Director

These data/results cannot be reproduced, stored and/or transmitted in whole or in part by any manner of electronic, mechanical, photocopying, recording, broadcasting or otherwise now known or herein after developed without the previous express consent by the copyright owner, except for reproduction in daily press and regular printed publications on sale to the public within 60 days of the event related to those data/results and always provided that copyright symbol appears together as follows below.

© DORNA WSBK ORGANIZATION Srl 2016

