

Dutch Round, 15-16-17 April 2016

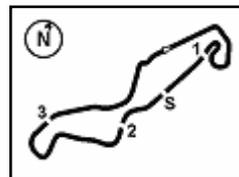
Superstock 1000 - Biographical Entry List

113/02

TT Circuit Assen 4.542 m

No.	Rider (Abbreviation)	Age	Date of Birth	Place of Birth	Nat	Bike Team	Wins	Podiums	Pole	Races	Tyres
							2016	2016	2016	2016	
1	2 TAMBURINI Roberto (Tam)	25	15/01/1991	Rimini	ITA	Aprilia RSV4 RF Nuova M2 Racing	3	6	3	9	Pirelli
2	3 SUCHET Sebastien (Suc)	25	12/11/1990	Sensales	SUI	Yamaha YZF R1 Berclaz Racing by MotoXracing				25	Pirelli
3*	4 DE BOER Danny (DeB)	26	16/01/1990	Amsterdam	NED	Yamaha YZF R1 SWPN				16	Pirelli
4	5 FACCANI Marco (Fac)	21	30/07/1994	Ravenna	ITA	Ducati Panigale R Triple-M Racing				1	Pirelli
5	6 SIMONESCHI Alessandro (Sim)	24	06/02/1992	Roma	ITA	Kawasaki ZX-10R BWG Racing				1	Pirelli
6	9 FINSTERBUSCH Toni (Fin)	22	14/06/1993	Leipzig	GER	Kawasaki ZX-10R BCC-Racing Team				1	Pirelli
7	11 GUARNONI Jeremy (Gua)	23	28/02/1993	Toulouse	FRA	Kawasaki ZX-10R Pedercini Racing Kawasaki	4	11	3	38	Pirelli
8	12 RINALDI Michael Ruben (Rin)	20	21/12/1995	Rimini	ITA	Ducati Panigale R Aruba.it Racing - Junior Team		1		1	Pirelli
9	13 SANCHIONI Federico (San)	19	11/02/1997	Senigallia	ITA	Kawasaki ZX-10R PUNTO MOTO Corse by Clasitaly				9	Pirelli
10	16 BLACK Gregg (Bla)	27	26/08/1988	Derby	GBR	Kawasaki ZX-10R MTM / HS Kawasaki				8	Pirelli
11	19 PUFFE Julian (Puf)	20	01/12/1995	Schleiz	GER	Kawasaki ZX-10R Agro On-Benjan-Kawasaki				1	Pirelli
12	21 MARINO Florian (Mar)	22	03/06/1993	Cannes	FRA	Yamaha YZF R1 PATA Yamaha Official Stock Team			1	5	Pirelli
13	23 PONSSON Christophe (Pon)	20	23/12/1995	Lyon	FRA	Kawasaki ZX-10R Pedercini Racing Kawasaki				11	Pirelli
14	26 SBAIZ Marco (Sba)	17	01/04/1999	Latisana	ITA	Yamaha YZF R1 Berclaz Racing by MotoXracing				2	Pirelli
15	32 MOSER Marc (Mos)	22	25/08/1993	Frankfurt Main	GER	Ducati Panigale R Triple-M Racing				23	Pirelli
16	34 TOFFEL Thomas (Tof)	24	03/05/1991	Fribourg	SUI	BMW S 1000 RR Motos Vionnet				2	Pirelli
17	35 DE ROSA Raffaele (DeR)	29	25/03/1987	Napoli	ITA	BMW S 1000 RR Althea BMW Racing Team		7		9	Pirelli
18	36 MERCADO Leandro (Mer)	24	15/02/1992	Cordoba	ARG	Ducati Panigale R Aruba.it Racing - Junior Team	4	9	2	31	Pirelli
19	41 D'ANNUNZIO Federico (DAn)	24	04/03/1992	Pescara	ITA	BMW S 1000 RR FDA Racing Team	1	1		13	Pirelli
20	43 MASSEI Fabio (Mas)	24	15/07/1991	Rome	ITA	Yamaha YZF R1 Team Trasimeno		2	1	49	Pirelli
21	44 TUCCI Andrea (Tuc)	20	10/05/1995	Milano	ITA	Yamaha YZF R1 Berclaz Racing by MotoXracing				1	Pirelli
22	47 HARTOG Rob (Har)	24	26/03/1992	Abbekerk	NED	Kawasaki ZX-10R Team Hartog - Jenik - Against Cance				1	Pirelli
23	51 VIONNET Eric (Vio)	21	24/06/1994	Lausanne	SUI	BMW S 1000 RR Motos Vionnet				8	Pirelli
24	52 DUWELZ Gauthier (Duw)	22	18/01/1994	Sint Lambrechts Woluwe	BEL	BMW S 1000 RR D.K. Racing				1	Pirelli
25	54 RAZGATLIOGLU Toprak (Raz)	19	16/10/1996	Sakarya	TUR	Kawasaki ZX-10R Kawasaki Puccetti Racing					Pirelli
26	58 PUSCEDDU Emanuele (Pus)	19	17/05/1996	Rome	ITA	Ducati Panigale R SK-Racing Team by Barni				1	Pirelli
27	59 MANTOVANI Andrea (Man)	21	30/09/1994	Ferrara	ITA	Yamaha YZF R1 Guandalini Racing Yamaha				1	Pirelli
28	67 STARING Bryan (Sta)	28	01/06/1987	Perth	AUS	Kawasaki ZX-10R Agro On-Benjan-Kawasaki	3	4	1	27	Pirelli
29	69 McFADDEN David (McF)	25	04/05/1990	Cape Town	RSA	Kawasaki ZX-10R Agro On-Benjan-Kawasaki				1	Pirelli
30	70 VITALI Luca (Vit)	24	30/03/1992	Rimini	ITA	BMW S 1000 RR Team 2R Racing				1	Pirelli
31	74 CALIA Kevin (Cal)	21	09/09/1994	Castel San Pietro	ITA	Aprilia RSV4 RF Nuova M2 Racing		1		13	Pirelli
32	77 TESSELS Wayne (Tes)	21	21/04/1994	Nieuwegein	NED	Kawasaki ZX-10R MTM / HS Kawasaki				9	Pirelli
33	84 RUSSO Riccardo (Rus)	23	10/10/1992	Maddaloni	ITA	Yamaha YZF R1 PATA Yamaha Official Stock Team				3	Pirelli
34	87 MARCONI Luca (Mac)	26	13/07/1989	Rimini	ITA	Yamaha YZF R1 Team Trasimeno				6	Pirelli
35	93 MERCANDELLI Roberto (Mec)	22	23/09/1993	Carate Brianza	ITA	Kawasaki ZX-10R Team Pedercini				1	Pirelli
36	95 POPOV Miroslav (Pop)	20	14/06/1995	Dvur Králové n.L.	CZE	Yamaha YZF R1 DRT Racing Team				1	Pirelli
37	99 CAVALLI Francesco (Cav)	24	27/01/1992	Rome	ITA	Kawasaki ZX-10R PUNTO MOTO Corse by Clasitaly				9	Pirelli
38*	111 WALRAVEN Nigel (Wal)	27	08/09/1988	Gorinchem	NED	Honda CBR1000RR SP Stichting Walraven Racing				3	Pirelli
39	121 ANDREOZZI Alessandro (And)	24	02/06/1991	Macerata	ITA	Kawasaki ZX-10R Team Pedercini				13	Pirelli
40	123 SALVADORI Luca (Sal)	24	02/03/1992	Milano	ITA	Aprilia RSV4 RF GP Project				6	Pirelli

* = Wild Card



Dutch Round, 15-16-17 April 2016

Superstock 1000 - Results Free Practice 1st Session

No.	Rider	Nat	Team	Bike	Time	Gap	Rel.	Laps	Speed Avg
1	84 R. RUSSO	ITA	PATA Yamaha Official Stock Team	Yamaha YZF R1	2'01.802			13	134,244
2	36 L. MERCADO	ARG	Aruba.it Racing - Junior Team	Ducati Panigale R	2'02.125	0.323	0.323	16	133,889
3	12 M. RINALDI	ITA	Aruba.it Racing - Junior Team	Ducati Panigale R	2'02.467	0.665	0.342	18	133,515
4	5 M. FACCANI	ITA	Triple-M Racing	Ducati Panigale R	2'02.666	0.864	0.199	10	133,299
5	123 L. SALVADORI	ITA	GP Project	Aprilia RSV4 RF	2'02.929	1.127	0.263	17	133,013
6	74 K. CALIA	ITA	Nuova M2 Racing	Aprilia RSV4 RF	2'03.017	1.215	0.088	11	132,918
7	16 G. BLACK	GBR	MTM / HS Kawasaki	Kawasaki ZX-10R	2'03.528	1.726	0.511	15	132,368
8	21 F. MARINO	FRA	PATA Yamaha Official Stock Team	Yamaha YZF R1	2'03.697	1.895	0.169	10	132,188
9	2 R. TAMBURINI	ITA	Nuova M2 Racing	Aprilia RSV4 RF	2'03.943	2.141	0.246	13	131,925
10	52 G. DUWELZ	BEL	D.K. Racing	BMW S 1000 RR	2'04.002	2.200	0.059	14	131,862
11	4 D. DE BOER	NED	SWPN	Yamaha YZF R1	2'04.133	2.331	0.131	12	131,723
12	69 D. MCFADDEN	RSA	Agro On-Benjan-Kawasaki	Kawasaki ZX-10R	2'04.143	2.341	0.010	15	131,713
13	111 N. WALRAVEN	NED	Stichting Walraven Racing	Honda CBR1000RR SP	2'04.552	2.750	0.409	17	131,280
14	77 W. TESSELS	NED	MTM / HS Kawasaki	Kawasaki ZX-10R	2'04.691	2.889	0.139	10	131,134
15	58 E. PUSCEDDU	ITA	SK-Racing Team by Barni	Ducati Panigale R	2'04.914	3.112	0.223	15	130,900
16	3 S. SUCHET	SUI	Berclaz Racing by MotoXracing	Yamaha YZF R1	2'05.014	3.212	0.100	13	130,795
17	67 B. STARING	AUS	Agro On-Benjan-Kawasaki	Kawasaki ZX-10R	2'05.216	3.414	0.202	16	130,584
18	47 R. HARTOG	NED	Team Hartog - Jenik - Against Cance	Kawasaki ZX-10R	2'05.831	4.029	0.615	16	129,946
19	121 A. ANDREOZZI	ITA	Team Pedercini	Kawasaki ZX-10R	2'06.562	4.760	0.731	14	129,195
20	70 L. VITALI	ITA	Team 2R Racing	BMW S 1000 RR	2'06.716	4.914	0.154	4	129,038
21	93 R. MERCANDELLI	ITA	Team Pedercini	Kawasaki ZX-10R	2'06.752	4.950	0.036	11	129,002
22	35 R. DE ROSA	ITA	Althea BMW Racing Team	BMW S 1000 RR	2'07.162	5.360	0.410	13	128,586
23	41 F. D'ANNUNZIO	ITA	FDA Racing Team	BMW S 1000 RR	2'08.379	6.577	1.217	14	127,367
24	44 A. TUCCI	ITA	Berclaz Racing by MotoXracing	Yamaha YZF R1	2'08.733	6.931	0.354	11	127,016
25	51 E. VIONNET	SUI	Motos Vionnet	BMW S 1000 RR	2'09.281	7.479	0.548	17	126,478
26	32 M. MOSER	GER	Triple-M Racing	Ducati Panigale R	2'09.336	7.534	0.055	8	126,424
27	59 A. MANTOVANI	ITA	Guandalini Racing Yamaha	Yamaha YZF R1	2'09.439	7.637	0.103	12	126,324
28	99 F. CAVALLI	ITA	PUNTO MOTO Corse by Clasitaly	Kawasaki ZX-10R	2'09.948	8.146	0.509	16	125,829
29	9 T. FINSTERBUSCH	GER	BCC-Racing Team	Kawasaki ZX-10R	2'10.130	8.328	0.182	5	125,653
30	19 J. PUFFE	GER	Agro On-Benjan-Kawasaki	Kawasaki ZX-10R	2'10.298	8.496	0.168	16	125,491
31	11 J. GUARNONI	FRA	Pedercini Racing Kawasaki	Kawasaki ZX-10R	2'10.963	9.161	0.665	9	124,854
32	13 F. SANCHIONI	ITA	PUNTO MOTO Corse by Clasitaly	Kawasaki ZX-10R	2'14.493	12.691	3.530	14	121,577
33	6 A. SIMONESCHI	ITA	BWG Racing	Kawasaki ZX-10R	2'15.515	13.713	1.022	14	120,660
34	23 C. PONSSON	FRA	Pedercini Racing Kawasaki	Kawasaki ZX-10R	2'15.612	13.810	0.097	5	120,573
35	34 T. TOFFEL	SUI	Motos Vionnet	BMW S 1000 RR	2'24.677	22.875	9.065	11	113,019

Qualifying Lap Time (107% of 2'01.802): 2'10.329

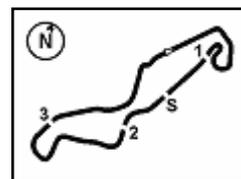
AIR	Humidity:	92%	Temp:	10°C
TRACK	Condition:	Wet	Temp:	11°C

Lap Record:	2015 L.Savadori	1'37.594	167,540	Km/h
Best Lap:	2015 L.Savadori	1'36.998	168,570	Km/h

15/04/2016 Start 09:15 End 10:02

The results are provisional until the end of the time limit for protests and appeals and the completion of the technical checks.





Dutch Round, 15-16-17 April 2016

Superstock 1000 - Results Free Practice 1st Session

Session Highlights

09.15.04		Start
09.20.14	Sbaiz	Crashed - Turn 5
09.23.35	Mercandelli	Crashed - Turn 5
09.26.33	Andreozzi	Crashed Rider OK - Re Joined - Turn 4
09.27.15	Ponsson	Crashed - Turn 5
09.27.34	Ponsson	Re-joined
09.32.10	Tucci	Crashed Rider OK - Re Joined - Turn 10
09.42.01	Finsterbusch	Check Transponder
09.50.40	Andreozzi	Crashed Rider OK - Re Joined - Turn 5
09.51.05	Ponsson	Crashed - Turn 12
09.55.07	Tessels	Crashed - Rider OK - Turn 8
09.55.59	Tucci	Crashed - Rider OK - Turn 2
09.56.41	Russo	Crashed - Rider OK - Turn 15
09.57.33	Russo	Re-joined
10.00.28	Calia	Crashed - Rider OK - Turn 14
10.02.53		End Of Session

Fastest Laps Sequence

No.	Rider	Nat	Team	Bike	Local Time	Time	Gap	Avg
12	M. RINALDI	ITA	Aruba.it Racing - Junior Team	Ducati Panigale R	09:19'36.332	2'16.088		120,152
111	N. WALRAVEN	NED	Stichting Walraven Racing	Honda CBR1000RR SP	09:20'04.579	2'15.642	-0.446	120,547
77	W. TESSELS	NED	MTM / HS Kawasaki	Kawasaki ZX-10R	09:20'11.017	2'13.792	-1.850	122,214
123	L. SALVADORI	ITA	GP Project	Aprilia RSV4 RF	09:20'15.792	2'10.303	-3.489	125,486
123	L. SALVADORI	ITA	GP Project	Aprilia RSV4 RF	09:22'24.150	2'08.358	-1.945	127,387
36	L. MERCADO	ARG	Aruba.it Racing - Junior Team	Ducati Panigale R	09:23'00.403	2'07.501	-0.857	128,244
123	L. SALVADORI	ITA	GP Project	Aprilia RSV4 RF	09:24'30.499	2'06.349	-1.152	129,413
36	L. MERCADO	ARG	Aruba.it Racing - Junior Team	Ducati Panigale R	09:25'05.276	2'04.873	-1.476	130,943
84	R. RUSSO	ITA	PATA Yamaha Official Stock Team	Yamaha YZF R1	09:26'18.586	2'03.535	-1.338	132,361
36	L. MERCADO	ARG	Aruba.it Racing - Junior Team	Ducati Panigale R	09:33'24.187	2'02.500	-1.035	133,479
84	R. RUSSO	ITA	PATA Yamaha Official Stock Team	Yamaha YZF R1	09:36'59.776	2'01.802	-0.698	134,244

15/04/2016 09:15

End
10:02

The results are provisional until the end of the time limit for protests and appeals and the completion of the technical checks.

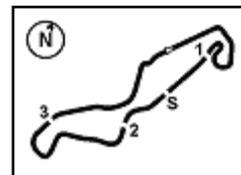
FICR PERUGIA TIMING



Official Tyre Supplier



Official Timekeeper



Dutch Round, 15-16-17 April 2016

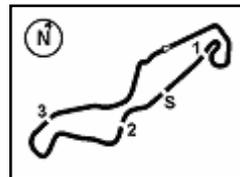
Superstock 1000 - Best Sector & Speed Free Practice 1st Session

TT Circuit Assen 4.542 m

Best Lap

1	84 R. RUSSO	Yamaha YZF R1	2'01.802
2	36 L. MERCADO	Ducati Panigale R	2'02.125
3	12 M. RINALDI	Ducati Panigale R	2'02.467
4	5 M. FACCANI	Ducati Panigale R	2'02.666
5	123 L. SALVADORI	Aprilia RSV4 RF	2'02.929
6	74 K. CALIA	Aprilia RSV4 RF	2'03.017
7	16 G. BLACK	Kawasaki ZX-10R	2'03.528
8	21 F. MARINO	Yamaha YZF R1	2'03.697
9	2 R. TAMBURINI	Aprilia RSV4 RF	2'03.943
10	52 G. DUWELZ	BMW S 1000 RR	2'04.002
11	4 D. DE BOER	Yamaha YZF R1	2'04.133
12	69 D. MCFADDEN	Kawasaki ZX-10R	2'04.143
13	111 N. WALRAVEN	Honda CBR1000RR SP	2'04.552
14	77 W. TESSELS	Kawasaki ZX-10R	2'04.691
15	58 E. PUSCEDDU	Ducati Panigale R	2'04.914
16	3 S. SUCHET	Yamaha YZF R1	2'05.014
17	67 B. STARING	Kawasaki ZX-10R	2'05.216
18	47 R. HARTOG	Kawasaki ZX-10R	2'05.831
19	121 A. ANDREOZZI	Kawasaki ZX-10R	2'06.562
20	70 L. VITALI	BMW S 1000 RR	2'06.716
21	93 R. MERCANDELLI	Kawasaki ZX-10R	2'06.752
22	35 R. DE ROSA	BMW S 1000 RR	2'07.162
23	41 F. D'ANNUNZIO	BMW S 1000 RR	2'08.379
24	44 A. TUCCI	Yamaha YZF R1	2'08.733
25	51 E. VIONNET	BMW S 1000 RR	2'09.281
26	32 M. MOSER	Ducati Panigale R	2'09.336
27	59 A. MANTOVANI	Yamaha YZF R1	2'09.439
28	99 F. CAVALLI	Kawasaki ZX-10R	2'09.948
29	9 T. FINSTERBUSCH	Kawasaki ZX-10R	2'10.130
30	19 J. PUFFE	Kawasaki ZX-10R	2'10.298
31	11 J. GUARNONI	Kawasaki ZX-10R	2'10.963
32	13 F. SANCHIONI	Kawasaki ZX-10R	2'14.493
33	6 A. SIMONESCHI	Kawasaki ZX-10R	2'15.515
34	23 C. PONSSON	Kawasaki ZX-10R	2'15.612
35	34 T. TOFFEL	BMW S 1000 RR	2'24.677

Seg. 1			Seg. 2			Seg. 3			Seg. 4			Seg. 5		
1	74 K. CALIA	39.353	1	12 M. RINALDI	5.604	1	12 M. RINALDI	12.071	1	36 L. MERCADO	35.106	1	36 L. MERCADO	28.338
2	16 G. BLACK	39.878	2	84 R. RUSSO	5.631	2	84 R. RUSSO	12.193	2	5 M. FACCANI	35.616	2	84 R. RUSSO	28.388
3	84 R. RUSSO	39.910	3	21 F. MARINO	5.631	3	5 M. FACCANI	12.425	3	123 L. SALVADORI	35.636	3	5 M. FACCANI	28.521
4	36 L. MERCADO	39.958	4	74 K. CALIA	5.634	4	21 F. MARINO	12.451	4	84 R. RUSSO	35.637	4	123 L. SALVADORI	28.726
5	12 M. RINALDI	40.105	5	36 L. MERCADO	5.665	5	36 L. MERCADO	12.465	5	16 G. BLACK	35.715	5	2 R. TAMBURINI	28.806
6	5 M. FACCANI	40.222	6	3 S. SUCHET	5.680	6	123 L. SALVADORI	12.562	6	52 G. DUWELZ	35.719	6	12 M. RINALDI	28.816
7	77 W. TESSELS	40.233	7	52 G. DUWELZ	5.687	7	47 R. HARTOG	12.568	7	111 N. WALRAVEN	35.731	7	74 K. CALIA	28.843
8	123 L. SALVADORI	40.246	8	4 D. DE BOER	5.689	8	52 G. DUWELZ	12.614	8	21 F. MARINO	35.757	8	52 G. DUWELZ	28.864
9	21 F. MARINO	40.329	9	35 R. DE ROSA	5.711	9	2 R. TAMBURINI	12.624	9	12 M. RINALDI	35.761	9	16 G. BLACK	28.915
10	4 D. DE BOER	40.339	10	67 B. STARING	5.714	10	74 K. CALIA	12.651	10	69 D. MCFADDEN	35.881	10	121 A. ANDREOZZI	28.943
11	2 R. TAMBURINI	40.525	11	69 D. MCFADDEN	5.735	11	111 N. WALRAVEN	12.692	11	74 K. CALIA	36.012	11	4 D. DE BOER	28.977
12	93 R. MERCANDELLI	40.551	12	123 L. SALVADORI	5.759	12	121 A. ANDREOZZI	12.737	12	2 R. TAMBURINI	36.043	12	69 D. MCFADDEN	29.019
13	58 E. PUSCEDDU	40.581	13	2 R. TAMBURINI	5.770	13	69 D. MCFADDEN	12.781	13	77 W. TESSELS	36.047	13	58 E. PUSCEDDU	29.116
14	3 S. SUCHET	40.585	14	111 N. WALRAVEN	5.774	14	67 B. STARING	12.784	14	67 B. STARING	36.048	14	47 R. HARTOG	29.118
15	52 G. DUWELZ	40.679	15	121 A. ANDREOZZI	5.775	15	3 S. SUCHET	12.796	15	3 S. SUCHET	36.097	15	111 N. WALRAVEN	29.155
16	69 D. MCFADDEN	40.727	16	99 F. CAVALLI	5.779	16	16 G. BLACK	12.822	16	4 D. DE BOER	36.139	16	3 S. SUCHET	29.235
17	67 B. STARING	40.828	17	16 G. BLACK	5.785	17	4 D. DE BOER	12.833	17	58 E. PUSCEDDU	36.264	17	21 F. MARINO	29.271
18	111 N. WALRAVEN	40.832	18	58 E. PUSCEDDU	5.798	18	77 W. TESSELS	12.845	18	93 R. MERCANDELLI	36.433	18	77 W. TESSELS	29.373
19	47 R. HARTOG	40.978	19	41 F. D'ANNUNZIO	5.810	19	35 R. DE ROSA	12.926	19	70 L. VITALI	36.488	19	67 B. STARING	29.401
20	44 A. TUCCI	41.094	20	19 J. PUFFE	5.850	20	9 T. FINSTERBUSCH	13.068	20	47 R. HARTOG	36.509	20	70 L. VITALI	29.431
21	121 A. ANDREOZZI	41.281	21	47 R. HARTOG	5.850	21	51 E. VIONNET	13.118	21	59 A. MANTOVANI	36.819	21	9 T. FINSTERBUSCH	30.055
22	41 F. D'ANNUNZIO	41.296	22	70 L. VITALI	5.862	22	58 E. PUSCEDDU	13.155	22	35 R. DE ROSA	36.882	22	59 A. MANTOVANI	30.112
23	35 R. DE ROSA	41.353	23	77 W. TESSELS	5.864	23	19 J. PUFFE	13.177	23	44 A. TUCCI	36.966	23	41 F. D'ANNUNZIO	30.140
24	70 L. VITALI	41.537	24	5 M. FACCANI	5.882	24	41 F. D'ANNUNZIO	13.213	24	32 M. MOSER	37.023	24	35 R. DE ROSA	30.290
25	59 A. MANTOVANI	41.999	25	13 F. SANCHIONI	5.887	25	32 M. MOSER	13.238	25	51 E. VIONNET	37.051	25	93 R. MERCANDELLI	30.307
26	51 E. VIONNET	42.063	26	51 E. VIONNET	5.891	26	93 R. MERCANDELLI	13.252	26	121 A. ANDREOZZI	37.159	26	99 F. CAVALLI	30.340
27	32 M. MOSER	42.346	27	93 R. MERCANDELLI	5.929	27	70 L. VITALI	13.398	27	11 J. GUARNONI	37.419	27	19 J. PUFFE	30.365
28	9 T. FINSTERBUSCH	42.411	28	9 T. FINSTERBUSCH	5.971	28	99 F. CAVALLI	13.423	28	41 F. D'ANNUNZIO	37.461	28	51 E. VIONNET	30.423
29	11 J. GUARNONI	42.524	29	59 A. MANTOVANI	6.006	29	44 A. TUCCI	13.461	29	99 F. CAVALLI	37.652	29	32 M. MOSER	30.619
30	19 J. PUFFE	42.532	30	44 A. TUCCI	6.009	30	11 J. GUARNONI	13.681	30	19 J. PUFFE	37.760	30	44 A. TUCCI	30.678
31	99 F. CAVALLI	42.696	31	11 J. GUARNONI	6.033	31	13 F. SANCHIONI	13.732	31	9 T. FINSTERBUSCH	37.778	31	13 F. SANCHIONI	30.807
32	6 A. SIMONESCHI	43.774	32	32 M. MOSER	6.110	32	59 A. MANTOVANI	13.760	32	6 A. SIMONESCHI	38.600	32	11 J. GUARNONI	30.858
33	13 F. SANCHIONI	44.135	33	6 A. SIMONESCHI	6.144	33	23 C. PONSSON	14.515	33	13 F. SANCHIONI	38.821	33	23 C. PONSSON	31.342
34	23 C. PONSSON	44.156	34	34 T. TOFFEL	6.304	34	6 A. SIMONESCHI	14.561	34	23 C. PONSSON	39.191	34	6 A. SIMONESCHI	31.350
35	34 T. TOFFEL	45.703	35	23 C. PONSSON	6.355	35	34 T. TOFFEL	16.150	35	34 T. TOFFEL	41.062	35	34 T. TOFFEL	34.636
			36	54 T. RAZGATLIOGL	7.900	36	26 M. SBAIZ	18.823	36	26 M. SBAIZ	44.306	36	26 M. SBAIZ	36.902
			37	26 M. SBAIZ	8.019	37	54 T. RAZGATLIOGL	19.106	37	54 T. RAZGATLIOGL	52.939			



TT Circuit Assen 4.542 m

1 / 2

Dutch Round, 15-16-17 April 2016

Superstock 1000 - Ideal Times Free Practice 1st Session

No. Rider	Nat	Bike	Seg. 1 Diff. 1	Seg. 2 Diff. 2	Seg. 3 Diff. 3	Seg. 4 Diff. 4	Seg. 5 Diff. 5	Ideal Time Best Lap	Pos.	Diff.
1 36 L. MERCADO	ARG	Ducati Panigale R	39.958	5.665 0.012	12.465	35.106 0.222	28.338 0.359	2'01.532 2'02.125	2	0.593
2 84 R. RUSSO	ITA	Yamaha YZF R1	39.910	5.631 0.002	12.193	35.637	28.388 0.041	2'01.759 2'01.802	1	0.043
3 12 M. RINALDI	ITA	Ducati Panigale R	40.105	5.604	12.071	35.761 0.080	28.816 0.030	2'02.357 2'02.467	3	0.110
4 74 K. CALIA	ITA	Aprilia RSV4 RF	39.353	5.634 0.029	12.651	36.012 0.191	28.843 0.304	2'02.493 2'03.017	6	0.524
5 5 M. FACCANI	ITA	Ducati Panigale R	40.222	5.882	12.425	35.616	28.521	2'02.666 2'02.666	4	0.000
6 123 L. SALVADORI	ITA	Aprilia RSV4 RF	40.246	5.759	12.562	35.636	28.726	2'02.929 2'02.929	5	0.000
7 16 G. BLACK	GBR	Kawasaki ZX-10R	39.878 0.154	5.785	12.822 0.140	35.715 0.119	28.915	2'03.115 2'03.528	7	0.413
8 21 F. MARINO	FRA	Yamaha YZF R1	40.329 0.201	5.631 0.057	12.451	35.757	29.271	2'03.439 2'03.697	8	0.258
9 52 G. DUWELZ	BEL	BMW S 1000 RR	40.679 0.084	5.687 0.078	12.614	35.719 0.051	28.864 0.226	2'03.563 2'04.002	10	0.439
10 2 R. TAMBURINI	ITA	Aprilia RSV4 RF	40.525 0.163	5.770	12.624 0.012	36.043	28.806	2'03.768 2'03.943	9	0.175
11 4 D. DE BOER	NED	Yamaha YZF R1	40.339	5.689 0.119	12.833 0.037	36.139	28.977	2'03.977 2'04.133	11	0.156
12 69 D. MCFADDEN	RSA	Kawasaki ZX-10R	40.727	5.735	12.781	35.881	29.019	2'04.143 2'04.143	12	0.000
13 111 N. WALRAVEN	NED	Honda CBR1000RR SP	40.832 0.256	5.774	12.692 0.112	35.731	29.155	2'04.184 2'04.552	13	0.368
14 77 W. TESSELS	NED	Kawasaki ZX-10R	40.233	5.864 0.093	12.845 0.236	36.047	29.373	2'04.362 2'04.691	14	0.329
15 3 S. SUCHET	SUI	Yamaha YZF R1	40.585 0.199	5.680 0.072	12.796 0.078	36.097 0.195	29.235 0.077	2'04.393 2'05.014	16	0.621
16 67 B. STARING	AUS	Kawasaki ZX-10R	40.828 0.090	5.714 0.056	12.784 0.022	36.048 0.060	29.401 0.213	2'04.775 2'05.216	17	0.441
17 58 E. PUSCEDDU	ITA	Ducati Panigale R	40.581	5.798	13.155	36.264	29.116	2'04.914 2'04.914	15	0.000
18 47 R. HARTOG	NED	Kawasaki ZX-10R	40.978	5.850 0.041	12.568	36.509	29.118 0.767	2'05.023 2'05.831	18	0.808
19 121 A. ANDREOZZI	ITA	Kawasaki ZX-10R	41.281 0.398	5.775 0.065	12.737 0.204	37.159	28.943	2'05.895 2'06.562	19	0.667
20 93 R. MERCANDELLI	ITA	Kawasaki ZX-10R	40.551	5.929	13.252	36.433 0.272	30.307 0.008	2'06.472 2'06.752	21	0.280
21 70 L. VITALI	ITA	BMW S 1000 RR	41.537	5.862	13.398	36.488	29.431	2'06.716 2'06.716	20	0.000
22 35 R. DE ROSA	ITA	BMW S 1000 RR	41.353	5.711	12.926	36.882	30.290	2'07.162 2'07.162	22	0.000
23 41 F. D'ANNUNZIO	ITA	BMW S 1000 RR	41.296 0.445	5.810	13.213 0.014	37.461	30.140	2'07.920 2'08.379	23	0.459
24 44 A. TUCCI	ITA	Yamaha YZF R1	41.094	6.009 0.046	13.461 0.417	36.966 0.062	30.678	2'08.208 2'08.733	24	0.525
25 51 E. VIONNET	SUI	BMW S 1000 RR	42.063	5.891	13.118	37.051 0.043	30.423 0.692	2'08.546 2'09.281	25	0.735
26 59 A. MANTOVANI	ITA	Yamaha YZF R1	41.999	6.006	13.760	36.819	30.112 0.743	2'08.696 2'09.439	27	0.743
27 9 T. FINSTERBUSCH	GER	Kawasaki ZX-10R	42.411	5.971 0.285	13.068 0.093	37.778 0.370	30.055 0.099	2'09.283 2'10.130	29	0.847
28 32 M. MOSER	GER	Ducati Panigale R	42.346	6.110	13.238	37.023	30.619	2'09.336 2'09.336	26	0.000
29 19 J. PUFFE	GER	Kawasaki ZX-10R	42.532	5.850 0.050	13.177	37.760	30.365 0.564	2'09.684 2'10.298	30	0.614
30 99 F. CAVALLI	ITA	Kawasaki ZX-10R	42.696	5.779 0.027	13.423	37.652	30.340 0.031	2'09.890 2'09.948	28	0.058
31 11 J. GUARNONI	FRA	Kawasaki ZX-10R	42.524	6.033 0.029	13.681 0.243	37.419	30.858 0.176	2'10.515 2'10.963	31	0.448
32 13 F. SANCHIONI	ITA	Kawasaki ZX-10R	44.135 0.450	5.887 0.082	13.732 0.384	38.821	30.807 0.195	2'13.382 2'14.493	32	1.111
33 6 A. SIMONESCHI	ITA	Kawasaki ZX-10R	43.774 0.762	6.144	14.561 0.288	38.600 0.036	31.350	2'14.429 2'15.515	33	1.086

15/04/2016

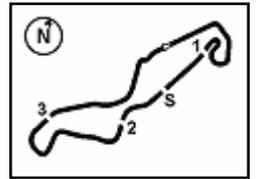
FICR PERUGIA TIMING



Official Tyre Supplier



Official Timekeeper



TT Circuit Assen 4.542 m

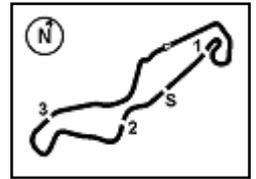
2 / 2

Dutch Round, 15-16-17 April 2016

Superstock 1000 - Ideal Times Free Practice 1st Session

No.	Rider	Nat	Bike	Seg. 1 Diff. 1	Seg. 2 Diff. 2	Seg. 3 Diff. 3	Seg. 4 Diff. 4	Seg. 5 Diff. 5	Ideal Time Best Lap	Pos.	Diff.
34	23 C. PONSSON	FRA	Kawasaki ZX-10R	44.156	6.355	14.515	39.191	31.342 0.053	2'15.559 2'15.612	34	0.053
35	34 T. TOFFEL	SUI	BMW S 1000 RR	45.703 0.471	6.304 0.245	16.150 0.013	41.062 0.093	34.636	2'23.855 2'24.677	35	0.822
Overall Ideal Time				39.353	5.604	12.071	35.106	28.338	2'00.472		





Dutch Round, 15-16-17 April 2016

Superstock 1000 - Chronological Analysis Free Practice 1st Session

1° 84 R. RUSSO (2'01.802)								
Lap	Seg. 1	Seg. 2	Seg. 3	Seg. 4	Seg. 5	Lap Time	km/h	Local Time
1	2'18.408	6.818	15.456	39.290	25.323			9:18'20.082
2	43.191	6.105	13.783	37.434	29.941	3'45.671 P		9:22'05.753
3	40.241	5.894	13.748	36.594	29.871	2'09.298		9:24'15.051
4	42.141	5.703	12.444	36.157	28.990	2'03.535		9:26'18.586
5	3'05.971	6.012	13.249	37.428	25.349	2'04.179 P		9:28'22.765
6	40.699	5.835	13.103	37.182	29.597	4'31.688 P		9:32'54.453
7	39.910	5.791	12.516	35.824	28.691	2'03.521		9:34'57.974
8	43.308	5.633	12.193	35.637	28.429	2'01.802		9:36'59.776
9	5'01.546	5.957	13.175	37.763	26.047	2'06.250 P		9:39'06.026
10	40.496	5.943	13.536	37.150	28.956	6'27.131 P		9:45'33.157
11	40.129	5.864	12.848	36.159	28.388	2'03.755		9:47'36.912
12	42.254	5.631	12.361	35.653	29.041	2'02.815		9:49'39.727
13	3'16.530	5.796	12.936	38.790	25.737	2'05.513 P		9:51'45.240
		5.831	12.497	36.803	1'31.714	5'43.375 P		9:57'28.615

2° 36 L. MERCADO (2'02.125)								
Lap	Seg. 1	Seg. 2	Seg. 3	Seg. 4	Seg. 5	Lap Time	km/h	Local Time
1	45.672	6.390	17.260	42.362	32.877			9:18'39.011
2	41.603	5.980	14.304	38.114	29.821	2'13.891		9:20'52.902
3	40.565	5.725	13.539	37.052	29.582	2'07.501		9:23'00.403
4	40.255	5.715	13.191	36.325	29.077	2'04.873		9:25'05.276
5	40.294	5.665	12.933	36.124	30.240	2'05.217		9:27'10.493
6	43.767	5.696	12.996	36.031	28.649	2'03.666		9:29'14.159
7	40.824	5.762	13.027	35.886	29.086	2'07.528		9:31'21.687
8	43.760	5.670	12.562	36.106	28.338	2'02.500		9:33'24.187
9	9'14.657	6.448	13.948	36.999	25.450	2'06.605 P		9:35'30.792
10	40.911	6.092	14.414	38.023	29.805	10'42.991 P		9:46'13.783
11	41.349	5.820	12.711	35.643	29.330	2'04.415		9:48'18.198
12	39.958	5.716	12.550	35.553	32.273	2'07.441		9:50'25.639
13	39.968	5.677	12.465	35.328	28.697	2'02.125		9:52'27.764
14	40.201	5.667	12.647	37.666	29.520	2'05.468		9:54'33.232
15	50.480	5.778	12.646	35.640	28.642	2'02.907		9:56'36.139
16	51.419	8.176	18.750	48.101	40.153	2'45.660		9:59'21.799
		6.012	13.959	43.602	32.167	2'27.159		10:01'48.958

3° 12 M. RINALDI (2'02.467)								
Lap	Seg. 1	Seg. 2	Seg. 3	Seg. 4	Seg. 5	Lap Time	km/h	Local Time
1	44.075	6.099	15.008	39.792	32.860			9:17'20.244
2	43.947	6.348	14.379	38.969	32.317	2'16.088		9:19'36.332
3	43.323	6.107	13.942	38.440	31.770	2'14.206		9:21'50.538
4	42.239	5.944	13.321	38.095	30.776	2'11.459		9:24'01.997
5	42.208	5.844	13.206	37.515	30.657	2'09.461		9:26'11.458
6	41.484	5.846	12.884	37.291	30.532	2'08.761		9:28'20.219
7	41.753	5.757	12.821	37.718	30.265	2'08.045		9:30'28.264
8	41.741	5.766	13.333	37.329	30.398	2'08.579		9:32'36.843
9	40.982	5.851	13.161	36.787	29.790	2'07.330		9:34'44.173
10	41.191	5.679	12.508	36.156	29.652	2'04.977		9:36'49.150
11	6'51.872	5.635	12.705	37.007	29.724	2'07.162		9:38'52.279
12	43.268	5.935	13.825	38.426	30.998	8'21.056 P		9:47'13.335
13	41.954	5.840	12.837	36.921	30.054	2'08.920		9:49'22.255
14	41.267	5.772	12.705	37.007	29.724	2'07.162		9:51'29.417
15	41.045	5.695	12.351	36.258	29.170	2'04.741		9:53'34.158
16	40.551	5.653	12.087	36.164	29.296	2'04.245		9:55'38.403
17	40.105	5.664	12.209	35.761	28.816	2'03.001		9:57'41.404
18	40.501	5.888	14.230	39.090	27.548	2'07.257 P		9:59'43.871
								10:01'51.128

4° 5 M. FACCANI (2'02.666)								
Lap	Seg. 1	Seg. 2	Seg. 3	Seg. 4	Seg. 5	Lap Time	km/h	Local Time
1	45.324	6.836	17.205	42.011	33.321			9:34'01.724
2	42.421	6.288	14.241	38.187	30.332	2'14.372		9:36'16.096
3	42.503	6.045	13.155	36.548	30.105	2'09.303		9:38'25.399
4	41.037	5.884	13.013	35.948	29.209	2'05.091		9:40'32.811
5	42.252	5.929	13.501	36.373	29.595	2'07.650		9:42'37.902
6	40.222	5.882	12.425	35.616	28.521	2'02.666		9:44'45.552
7	44.998	6.467	14.700	36.564	24.185	2'06.914 P		9:46'48.218
8	7'10.920	6.254	14.669	38.445	30.379	8'40.667 P		9:48'55.132
9	42.066	6.079	13.298	36.425	29.397	2'07.265		9:51'03.799
10	41.519	6.092	14.212	37.310	25.398	2'04.531 P		9:53'14.064
								10:01'47.595

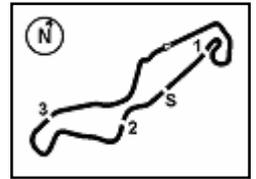
5° 123 L. SALVADORI (2'02.929)								
Lap	Seg. 1	Seg. 2	Seg. 3	Seg. 4	Seg. 5	Lap Time	km/h	Local Time
1	42.418	6.275	15.522	38.831	31.290			9:18'05.489
2	41.866	6.086	14.405	37.234	30.160	2'10.303		9:20'15.792
3	41.286	5.948	14.017	36.839	29.688	2'08.358		9:22'24.150
4	42.062	5.836	13.353	36.335	29.539	2'06.349		9:24'30.499
5	4'04.571	6.054	13.792	36.576	25.717	2'04.201 P		9:26'34.700
6	41.028	5.954	13.797	37.612	30.014	5'31.948 P		9:28'06.648
		5.896	13.325	36.864	29.339	2'06.452		9:32'06.648
								9:34'13.100

7	40.979	5.845	13.234	36.287	28.854	2'05.199		9:36'18.299
8	40.422	5.810	13.234	35.810	29.787	2'04.502		9:38'22.801
9	40.246	5.759	12.562	35.636	28.726	2'02.929		9:40'25.730
10	40.333	5.828	12.830	35.883	30.902	2'05.776		9:42'31.506
11	40.994	5.920	13.426	37.435	25.050	2'02.825 P		9:44'34.331
12	2'47.334	5.902	13.362	36.752	29.475	4'12.825 P		9:48'47.156
13	40.932	5.812	13.025	36.438	28.989	2'05.196		9:50'52.352
14	41.417	5.850	12.883	36.090	29.445	2'05.685		9:52'58.037
15	41.597	5.830	12.849	36.378	29.148	2'05.802		9:55'03.839
16	41.399	5.772	13.279	41.445	27.760	2'09.655 P		9:57'13.494
17	2'15.044	6.004	13.845	38.535	31.371	3'44.799 P		10:00'58.293

6° 74 K. CALIA (2'03.017)								
Lap	Seg. 1	Seg. 2	Seg. 3	Seg. 4	Seg. 5	Lap Time	km/h	Local Time
1	43.231	8.031	15.403	41.000	31.636			9:22'49.084
2	41.372	5.844	13.496	37.809	30.047	2'10.427		9:24'59.511
3	41.015	5.700	12.987	36.891	29.486	2'06.437		9:27'05.948
4	40.094	5.700	13.508	36.428	29.551	2'06.202		9:29'12.150
5	40.094	5.719	12.795	37.946	29.376	2'05.930		9:31'18.080
6	40.256	5.751	12.894	37.203	29.547	2'05.651		9:33'23.731
7	43.956	7.157	13.935	37.614	25.081	2'07.743 P		9:35'31.474
8	13'04.960	5.767	13.411	38.006	30.357	14'32.501 P		9:50'03.975
9	40.492	5.695	12.753	36.440	28.843	2'04.223		9:52'08.198
10	39.656	5.687	12.992	36.664	29.993	2'04.992		9:54'13.190
11	40.007	5.634	12.781	36.578	29.296	2'04.296		9:56'17.486
	39.353	5.663	12.651	36.203	29.147	2'03.017		9:58'20.503

7° 16 G. BLACK (2'03.528)								
Lap	Seg. 1	Seg. 2	Seg. 3	Seg. 4	Seg. 5	Lap Time	km/h	Local Time
1	45.680	7.116	16.703	42.427	34.020			9:18'54.106
2	43.090	6.540	14.943	38.659	32.369	2'18.191		9:21'12.297
3	43.029	6.080	14.303	37.248	30.658	2'11.379		9:23'23.676
4	41.944	6.279	14.033	37.126	30.950	2'11.417		9:25'35.093
5	41.238	6.066	13.531	36.331	30.597	2'08.469		9:27'43.562
6	41.377	5.996	13.376	36.485	30.726	2'07.821		9:29'51.383
7	40.545	5.905	13.292	36.558	30.045	2'07.177		9:31'58.560
8	40.408	5.892	13.048	35.846	29.203	2'04.534		9:34'03.094
9	3'45.703	5.916	13.748	36.903	24.986	2'01.961 P		9:36'05.055
10	40.985	5.883	13.286	36.301	29.808	5'10.981 P		9:41'16.036
11	40.196	5.802	12.889	35.886	30.193	2'05.755		9:43'21.791
12	40.032	5.846	13.067	35.715	29.281	2'04.105		9:45'25.896
13	40.032	5.785	12.962	35.834	28.915	2'03.528		9:47'29.424
14	39.878	5.786	12.822	35.715	29.703	2'03.904		9:49'33.328
15	49.330	6.658	13.562	37.782	31.530	2'18.862		9:51'52.190
	46.131	15.213	26.256	45.934	29.768	2'43.302 P		9:54'35.492

8° 21 F. MARINO (2'03.697)								
Lap	Seg. 1	Seg. 2	Seg. 3	Seg. 4	Seg. 5	Lap Time	km/h	Local Time



Dutch Round, 15-16-17 April 2016

Superstock 1000 - Chronological Analysis Free Practice 1st Session

Lap	Seg. 1	Seg. 2	Seg. 3	Seg. 4	Seg. 5	Lap Time	km/h	Local Time
4	5'20.095	6.035	13.501	37.118	29.701	6'46.450 P		9:34'06.183
5	41.111	5.725	12.712	35.876	29.375	2'04.799		9:36'10.982
6	41.903			36.284	28.864	2'05.723		9:38'16.705
7	40.721	5.768	12.669	35.834	29.268	2'04.260		9:40'20.965
8	40.739	5.745	12.840	38.419	26.468	2'04.211 P		9:42'25.176
9	5'22.096	6.113	13.961	37.933	29.400	6'49.503 P		9:49'14.679
10	40.679	5.687	12.655	36.189	31.008	2'06.218		9:51'20.897
11	40.853	5.816	13.202	36.421	27.452	2'03.744 P		9:53'24.641
12	2'17.981	5.740	12.931	36.561	34.307	3'47.520 P		9:57'12.161
13	41.045	5.745	12.874	36.262	29.392	2'05.318		9:59'17.479
14	40.763	5.765	12.614	35.770	29.090	2'04.002		10:01'21.481

11° 4 D. DE BOER (2'04.133)								
Lap	Seg. 1	Seg. 2	Seg. 3	Seg. 4	Seg. 5	Lap Time	km/h	Local Time
1	44.315	5.923	13.831	38.454	30.417	2'12.940		9:33'08.540
2	42.260	5.781	13.291	38.100	30.220	2'09.652		9:35'21.480
3	41.525	5.768	13.105	36.799	29.543	2'06.740		9:37'31.132
4	42.141	6.009	13.389	38.840	28.415	2'08.794 P		9:39'37.872
5	2'56.149	6.548	14.530	41.247	30.850	4'29.324 P		9:41'46.666
6	42.221	5.738	13.067	37.377	30.139	2'08.542		9:46'15.990
7	42.112	5.741	12.972	37.558	30.512	2'08.895		9:48'24.532
8	41.503	5.756	13.123	36.967	29.761	2'07.110		9:50'33.427
9	40.764	5.792	12.986	36.696	29.432	2'05.670		9:52'40.537
10	40.887	5.689	12.880	36.785	29.537	2'05.778		9:54'46.207
11	40.699	5.735	12.833	36.304	29.040	2'04.611		9:56'51.985
12	40.339	5.808	12.870	36.139	28.977	2'04.133		9:58'56.596
								10:01'00.729

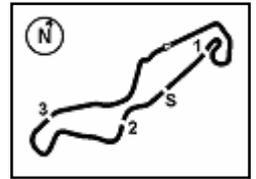
12° 69 D. MCFADDEN (2'04.143)								
Lap	Seg. 1	Seg. 2	Seg. 3	Seg. 4	Seg. 5	Lap Time	km/h	Local Time
1	44.934	6.498	15.002	38.407	31.085	2'15.926		9:21'05.468
2	43.500	6.306	14.685	38.309	31.568	2'14.368		9:23'21.394
3	43.235	6.079	14.207	37.129	30.254	2'10.904		9:25'35.762
4	42.232	6.144	14.052	37.584	28.176	2'08.188 P		9:27'46.666
5	4'48.116	6.101	13.921	37.417	30.200	6'15.755 P		9:29'54.854
6	43.997			37.697	30.885	2'13.112		9:36'10.609
7	41.698	5.843	13.197	36.375	29.600	2'06.713		9:38'23.721
8	41.655	5.888	13.361	36.287	29.942	2'07.133		9:40'30.434
9	42.104	5.912	13.449	36.423	30.209	2'08.097		9:42'37.567
10	41.454	5.788	12.945	36.228	29.337	2'05.752		9:44'45.664
11	40.926	5.780	13.150	36.821	30.874	2'07.551		9:46'51.416
12	50.704	5.883	13.364	36.532	30.670	2'17.153		9:48'58.967
13	40.727	5.735	12.781	35.881	29.019	2'04.143		9:51'16.120
14	40.759	5.900	13.328	36.289	29.500	2'05.776		9:53'20.263
15	53.470	5.922	12.951	39.832	27.673	2'19.848 P		9:55'26.039
								9:57'45.887

13° 111 N. WALRAVEN (2'04.552)								
Lap	Seg. 1	Seg. 2	Seg. 3	Seg. 4	Seg. 5	Lap Time	km/h	Local Time
1	45.317	6.269	14.378	38.000	31.678	2'15.642		9:17'48.937
2	44.947	6.502	13.958	37.821	31.487	2'14.715		9:20'04.579
3	42.688	5.961	13.845	37.221	31.210	2'10.925		9:22'19.294
4	42.477	6.034	14.675	37.232	30.614	2'11.032		9:24'30.219
5	41.633	5.821	13.491	36.612	30.003	2'07.560		9:26'41.251
6	41.207	5.873	13.050	36.579	30.211	2'06.920		9:28'48.811
7	41.761	5.835	13.025	38.382	29.686	2'08.689		9:30'55.731
8	41.113	5.803	12.977	35.791	29.400	2'05.084		9:33'04.420
9	40.832	5.817	13.210	36.240	29.438	2'05.537		9:35'09.504
10	40.881	5.843	13.210	36.240	29.922	2'05.334		9:37'15.041
11	40.927	5.903	13.238	35.950	29.223	2'05.241		9:39'20.375
12	42.292	5.820	13.375	36.997	23.992	2'02.476 P		9:41'25.616
13	8'20.830	5.964	13.946	38.281	30.871	9'49.892 P		9:43'28.092
14	42.220	5.941	13.576	37.219	29.475	2'08.431		9:45'17.984
15	41.334	5.824	13.293	36.950	29.976	2'07.377		9:55'26.415
16	41.088	5.774	12.804	35.731	29.155	2'04.552		9:57'33.792
17	42.075	5.807	12.692	35.956	29.288	2'05.818		9:59'38.344
								10:01'44.162

14° 77 W. TESSELS (2'04.691)								
Lap	Seg. 1	Seg. 2	Seg. 3	Seg. 4	Seg. 5	Lap Time	km/h	Local Time
1	43.858	6.091	14.103	38.177	31.563	2'13.792		9:17'57.225
2	45.452	6.360	15.251	39.515	28.490	2'15.068 P		9:20'11.017
3	2'44.993	6.098	13.972	36.972	31.097	4'13.132 P		9:22'26.085
4	42.008	6.099	14.297	36.766	30.234	2'09.404		9:26'39.217
5	41.889	5.909	13.286	36.178	30.172	2'07.434		9:28'48.621
6	40.596	5.957	12.845	38.316	29.973	2'07.687		9:30'56.055
7	40.233	5.957	13.041	36.047	29.373	2'04.691		9:33'03.742
8	40.793	6.044	13.432	36.549	25.750	2'02.568 P		9:35'08.433
9	8'47.984	6.025	13.476	37.209	30.035	10'14.729 P		9:37'11.001
10	41.394	5.954	13.540	37.809	26.928	2'05.625 P		9:47'25.730
								9:49'31.355

15° 58 E. PUSCEDDU (2'04.914)								
Lap	Seg. 1	Seg. 2	Seg. 3	Seg. 4	Seg. 5	Lap Time	km/h	Local Time
1	50.574	7.856	21.509	47.565	39.121			9:21'49.661
2	48.115	6.867	16.754	41.445	33.424	2'26.605		9:24'22.147
3	45.176	6.278	14.782	39.491	31.797	2'17.524		9:26'48.752
4	43.791	6.060	14.368	38.025	31.863	2'14.107		9:29'06.276
5	43.488	6.031	14.176	37.220	30.460	2'11.375		9:31'20.383
6	42.446	5.950	14.005	37.176	30.251	2'09.828		9:33'31.758
7	42.428	5.959	13.796	37.097	29.718	2'08.998		9:35'41.586
8	41.716	5.926	13.732	36.346	29.402	2'07.122		9:37'50.584
9	46.007	6.909	15.516	40.552	28.805	2'17.789 P		9:39'57.496
10	6'52.371	6.682	15.246	41.826	32.841	8'28.966 P		9:42'15.905
11	43.604	6.256	14.184	38.227	30.855	2'13.126		9:50'44.461
12	42.389	5.830	13.336	36.662	29.361	2'07.578		9:52'57.587
13	41.528	5.806	13.233	36.275	30.335	2'07.177		9:55'05.165
14	41.894	5.855	13.300	36.499	29.722	2'07.270		9:57'12.342
15	40.581	5.798	13.155	36.264	29.116	2'04.914		9:59'19.612
								10:01'24.526

16° 3 S. SUCHET (2'05.014)								
Lap	Seg. 1	Seg. 2	Seg. 3	Seg. 4	Seg. 5	Lap Time	km/h	Local Time
1	42.108	6.117	14.059	38.518	30.996			9:27'27.115
2	41.775	5.970	13.755	37.616	30.367	2'09.816		9:29'36.931
3	41.129	5.729	13.260	37.020	29.597	2'07.381		9:31'44.312
4	41.129	5.691	13.365	36.522	29.473	2'06.180		9:33'50.492
5	40.585	5.680	13.461	36.332	29.235	2'05.293		9:35'55.785
6	41.634	5.965	13.421	36.742	29.847	2'07.609		9:38'03.399
7	41.555	5.770	13.527	36.437	30.185	2'07.474		9:40'10.868
8	41.410	5.763	13.188	36.097	29.311	2'05.769		9:42'16.637
9	40.983	5.758	13.337	36.368	25.451	2'01.897 P		9:44'18.534
10	7'17.533	5.911	13.992	37.374	30.355	8'45.165 P		9:46'16.637
11	42.011	5.743	13.390	37.808	30.290	2'09.242		9:51'12.941
12	41.748	5.757	13.216	36.975	29.950	2'07.646		9:55'12.941
13	41.086	5.727	12.796	36.268	29.272	2'05.149		9:57'25.736
14	40.784	5.752	12.874	36.292				



Dutch Round, 15-16-17 April 2016

Superstock 1000 - Chronological Analysis Free Practice 1st Session

Lap	Seg. 1	Seg. 2	Seg. 3	Seg. 4	Seg. 5	Lap Time	km/h	Local Time
4	1'46.895	8.878	18.052	45.593	31.051	3'30.469 P		9:28'05.227
5	10'29.189	6.255	14.920	43.864	33.369	12'07.597 P		9:40'12.824
6	44.339	6.135	14.856	41.812	31.480	2'18.622		9:42'31.446
7	42.598	5.806	13.517	38.019	29.870	2'09.810		9:44'41.256
8	41.851	5.799	13.245	38.106	29.836	2'08.837		9:46'50.093
9	41.281	5.794	13.082	37.476	31.055	2'08.688		9:48'58.781
10	1'00.294	7.812	14.809	39.383	30.461	2'32.759		9:51'31.540
11	41.660	5.823	12.953	37.478	29.781	2'07.695		9:53'39.235
12	41.311	5.775	12.737	39.757	29.532	2'07.112		9:55'30.347
13	41.821	5.845	13.081	38.894	29.923	2'09.564		9:57'57.911
14	41.679	5.840	12.941	37.159	28.943	2'06.562		10:00'04.473

20° 70 L. VITALI (2'06.716)								
Lap	Seg. 1	Seg. 2	Seg. 3	Seg. 4	Seg. 5	Lap Time	km/h	Local Time
		6.789	16.623	42.077	33.365			9:24'38.823
1	27'57.582	6.251	15.641	40.979	32.443	29'32.896		9:54'11.719
2	43.770	6.110	13.840	37.334	30.394	2'11.448		9:56'23.167
3	41.998	5.925	13.483	36.754	29.616	2'07.772		9:58'30.943
4	41.537	5.862	13.398	36.488	29.431	2'06.716		10:00'37.659

21° 93 R. MERCANELLI (2'06.752)								
Lap	Seg. 1	Seg. 2	Seg. 3	Seg. 4	Seg. 5	Lap Time	km/h	Local Time
		7.000	19.592	48.997	38.045			9:17'49.884
1	48.822	6.462	16.246	42.305	33.760	2'27.595		9:20'17.479
2	43.480	6.382	15.463	39.994	32.569	2'17.888		9:22'35.367
3	18'14.851	6.730	17.520	45.745	36.932	20'01.778		9:42'37.145
4	47.938	6.336	15.341	41.567	33.517	2'24.699		9:45'01.844
5	44.082	6.169	14.403	39.830	31.925	2'16.409		9:47'18.253
6	42.588	6.170	13.988	38.078	32.014	2'12.838		9:49'31.091
7	41.975	6.038	14.386	39.352	31.621	2'13.372		9:51'44.643
8	42.545	6.003	14.020	38.029	30.895	2'11.492		9:53'55.955
9	41.245	5.998	14.284	37.866	30.307	2'09.700		9:56'05.655
10	41.364	6.046	13.314	36.433	30.388	2'07.545		9:58'13.200
11	40.551	5.929	13.252	36.705	30.315	2'06.752		10:00'19.952

22° 35 R. DE ROSA (2'07.162)								
Lap	Seg. 1	Seg. 2	Seg. 3	Seg. 4	Seg. 5	Lap Time	km/h	Local Time
		7.143	16.721	45.254	35.223			9:27'10.854
1	46.798	6.280	14.686	40.526	32.685	2'20.975		9:29'31.829
2	44.766	6.165	13.774	39.678	27.642	2'12.025 P		9:31'43.854
3	4'17.404	6.119	14.374	40.210	31.915	5'50.022 P		9:37'33.876
4	43.368	6.045	13.867	39.391	32.680	2'15.351		9:39'49.227
5	43.545	5.920	13.738	38.262	31.280	2'12.745		9:42'01.972
6	42.348	5.935	13.595	38.824	30.894	2'11.596		9:44'13.568
7	42.356	5.822	13.750	37.776	31.648	2'11.352		9:46'24.920
8	42.826	5.953	13.350	37.596	30.589	2'10.314		9:48'35.234
9	41.822	5.834	13.420	37.826	31.127	2'10.029		9:50'45.263
10	43.166	5.878	13.803	37.959	26.205	2'07.011 P		9:52'52.274
11	1'51.026	6.232	13.642	38.943	30.920	3'20.763 P		9:56'13.037
12	41.376	5.802	13.328	37.562	30.410	2'08.478		9:58'21.515
13	41.353	5.711	12.926	36.882	30.290	2'07.162		10:00'28.677

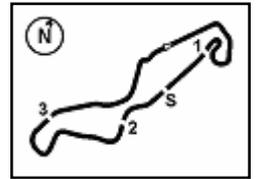
23° 41 F. D'ANNUNZIO (2'08.379)								
Lap	Seg. 1	Seg. 2	Seg. 3	Seg. 4	Seg. 5	Lap Time	km/h	Local Time
		7.597	16.855	44.002	35.321			9:25'36.086
1	47.116	6.712	15.148	40.761	32.723	2'22.460		9:27'58.546
2	44.148	6.274	15.093	40.173	32.147	2'17.835		9:30'16.381
3	43.816	6.128	14.354	40.171	31.858	2'16.327		9:32'32.708
4	46.770	6.579	14.655	43.537	29.597	2'21.138 P		9:34'53.846
5	4'37.720	6.973	15.328	40.801	32.690	6'13.512 P		9:41'07.358
6	43.749	6.096	14.032	39.268	31.937	2'15.082		9:43'22.440
7	43.884	5.994	13.858	38.910	31.107	2'13.753		9:45'36.193
8	42.488	5.875	13.536	38.594	30.828	2'11.321		9:47'47.514
9	42.224	5.818	13.268	37.539	30.264	2'09.113		9:49'56.627
10	41.741	5.810	13.227	37.461	30.140	2'08.379		9:52'05.006
11	41.296	5.842	13.213	37.531	26.186	2'04.068 P		9:54'09.074
12	1'55.139	6.339	14.013	39.423	31.272	3'26.186 P		9:57'35.260
13	42.209	5.875	13.532	38.599	30.666	2'10.881		9:59'46.141
14	41.775	5.831	13.278	38.466	30.973	2'10.323		10:01'56.464

24° 44 A. TUCCI (2'08.733)								
Lap	Seg. 1	Seg. 2	Seg. 3	Seg. 4	Seg. 5	Lap Time	km/h	Local Time
		6.771	16.114	40.678	33.104			9:27'40.645
1	43.211	6.122	14.162	37.612	31.603	2'12.710		9:29'53.355
2	41.719	6.009	13.461	1'20.172	29.809	2'51.170 P		9:32'44.525
3	3'05.673	6.584	14.919	39.227	32.182	4'38.585 P		9:37'23.110
4	42.161	6.099	14.023	37.067	31.367	2'10.717		9:39'33.827
5	41.534	6.097	14.989	37.592	31.550	2'11.762		9:41'45.589
6	41.738	6.093	13.962	37.504	31.049	2'10.346		9:43'55.935
7	43.469	7.473	14.420	37.136	31.767	2'14.265		9:46'10.200
8	41.468	6.047	13.684	37.032	31.104	2'09.335		9:48'19.535
9	41.149	6.107	13.553	37.000	33.244	2'11.053		9:50'30.588
10	41.557	6.019	13.786	36.966	30.703	2'09.031		9:52'39.619

11	41.094	6.055	13.878	37.028	30.678	2'08.733		9:54'48.352
----	---------------	-------	--------	--------	---------------	-----------------	--	-------------

25° 51 E. VIONNET (2'09.281)								
Lap	Seg. 1	Seg. 2	Seg. 3	Seg. 4	Seg. 5	Lap Time	km/h	Local Time
		7.476	16.364	42.397	33.988			9:20'41.454
1	46.000	6.877	16.183	39.994	32.516	2'21.570		9:23'03.024
2	48.422	6.442	14.844	39.507	32.751	2'21.966		9:25'24.990
3	46.016	6.214	14.446	39.257	32.616	2'18.549		9:27'43.539
4	44.427	6.151	14.110	39.099	32.360	2'16.147		9:29'59.686
5	44.183	6.329	13.936	38.339	31.441	2'14.228		9:32'13.914
6	42.868	6.081	13.877	38.059	31.297	2'12.182		9:34'26.096
7	43.235	6.435	14.030	38.302	26.038	2'08.040 P		9:36'34.136
8	3'34.951	6.293	14.226	39.134	32.114	5'06.718 P		9:41'40.854
9	43.577	6.093	13.871	38.544	31.614	2'13.699		9:43'54.553
10	43.202	6.032	13.628	37.626	30.893	2'11.381		9:46'05.934
11	42.669	6.151	13.680	37.599	30.734	2'10.833		9:48'16.767
12	43.039	6.013	13.518	37.627	32.400	2'12.597		9:50'29.364
13	42.927	6.142	13.779	37.439	31.121	2'11.408		9:52'40.772
14	42.288	6.055	13.412	37.051	30.843	2'09.649		9:54'50.421
15	42.545	6.022	13.953	37.407	31.119	2'11.046		9:57'01.467
16	42.609	5.920	13.376	37.155	30.423	2'09.483		9:59'10.950
17	42.063	5.891	13.118	37.094	31.115	2'09.281		10:01'20.231

26° 32 M. MOSER (2'09.336)								
Lap	Seg. 1	Seg. 2	Seg. 3	Seg. 4	Seg. 5	Lap Time	km/h	Local Time
		7.191	15.899	40.824	32.347			9:44'07.427
1	45.775	6.724	14.606	38.268	31.446	2'16.819		9:46'24.246
2	44.073	6.393	13.768	38.016	31.118	2'13.368		9:48'37.614
3	43.170	6.198	13.877	38.060	31.909	2'13.214		9:50'50.828
4	43.483	6.179	13.872	37.684	31.241	2'12.459		9:53'03.287
5	43.336	6.179	14.174	38.207	30.841	2'12.737		9:55'16.024
6	43.614	6.207	13.690	37.421	31.049	2'11.981		9:57'28.005
7	42.346	6.110	13.238	37.023	30.619</			



TT Circuit Assen 4.542 m

Dutch Round, 15-16-17 April 2016

Superstock 1000 - Chronological Analysis Free Practice 1st Session

4 / 4

Lap	Seg. 1	Seg. 2	Seg. 3	Seg. 4	Seg. 5	Lap Time	km/h	Local Time
1	46.838	6.483	15.120	40.468	32.397	2'21.306		9:21'16.562
2	45.604	6.623	15.093	41.698	32.197	2'21.215		9:23'37.777
3	45.698	6.208	14.388	41.068	32.169	2'19.531		9:25'57.308
4	44.915	6.263	13.941	40.415	31.831	2'17.365		9:28'14.673
5	43.827	6.170	13.771	40.005	31.641	2'15.414		9:30'30.087
6	46.371	9.124	15.182	40.974	27.536	2'19.187 P		9:32'49.274
7	6'26.885	6.272	13.902	39.888	32.043	7'58.990 P		9:40'48.264
8	43.976	6.053	13.535	39.251	31.021	2'13.836		9:43'02.100
9	42.894	6.052	13.467	38.572	31.426	2'12.411		9:45'14.511
10	43.675	6.088	13.744	39.596	31.568	2'14.671		9:47'29.182
11	43.372	5.850	13.363	38.368	31.229	2'12.182		9:49'41.364
12	43.211	6.028	13.490	38.657	32.142	2'13.528		9:51'54.892
13	43.143	6.185	13.993	39.601	30.982	2'13.904		9:54'08.796
14	42.829	5.872	13.288	39.000	31.010	2'11.999		9:56'20.795
15	43.406	5.965	13.426	38.474	30.365	2'11.636		9:58'32.431
16	42.532	5.900	13.177	37.760	30.929	2'10.298		10:00'42.729

Lap	Seg. 1	Seg. 2	Seg. 3	Seg. 4	Seg. 5	Lap Time	km/h	Local Time
6	2'46.143	7.103	18.923	44.510	36.138	4'32.817 P		9:39'25.211
7	47.929	6.698	16.537	41.444	35.224	2'27.832		9:41'53.043
8	47.318	6.650	16.312	41.062	39.432	2'30.774 P		9:44'23.817
9	11'05.253	6.915	17.352	43.220	35.599	12'48.339 P		9:57'12.156
10	45.703	6.304	16.150	41.190	35.687	2'25.034		9:59'37.190
11	46.174	6.549	16.163	41.155	34.636	2'24.677		10:02'01.867

36° 26 M. SBAIZ								
Lap	Seg. 1	Seg. 2	Seg. 3	Seg. 4	Seg. 5	Lap Time	km/h	Local Time
		8.019	18.823	44.306	36.902			10:00'19.127

37° 54 T. RAZGATLIOGLU								
Lap	Seg. 1	Seg. 2	Seg. 3	Seg. 4	Seg. 5	Lap Time	km/h	Local Time
		7.900	19.106	52.939	33.323			9:22'44.320

31° 11 J. GUARNONI (2'10.963)								
Lap	Seg. 1	Seg. 2	Seg. 3	Seg. 4	Seg. 5	Lap Time	km/h	Local Time
1	46.200	6.750	15.872	42.588	35.173			9:18'45.937
2	44.802	6.536	14.846	38.866	31.411	2'16.461		9:21'05.885
3	42.801	6.086	14.003	38.589	31.625	2'13.104		9:23'22.346
4	42.524	6.062	13.924	37.419	31.034	2'10.963		9:25'35.450
5	54.539	7.839	15.555	40.655	27.518	2'26.106 P		9:27'46.413
6	10'54.713	8.193	18.163	43.555	28.673	12'33.297 P		9:30'12.519
7	8'56.912	6.753	16.976	47.342	30.420	10'38.403 P		9:42'45.816
8	4'38.038	7.825	14.907	40.191	34.522	6'15.483 P		9:53'24.219
9	43.811	6.033	13.681	37.993	30.858	2'12.376		9:59'39.702
								10:01'52.078

32° 13 F. SANCHIONI (2'14.493)								
Lap	Seg. 1	Seg. 2	Seg. 3	Seg. 4	Seg. 5	Lap Time	km/h	Local Time
1	49.112	7.747	17.247	46.879	35.678			9:23'13.423
2	3'03.705	6.480	16.016	42.138	30.907	2'24.653 P		9:25'38.076
3	48.464	6.529	15.871	43.101	34.111	4'43.317 P		9:30'21.393
4	48.464	6.340	15.465	43.290	33.839	2'27.398		9:32'48.791
5	48.508	6.217	14.709	41.298	32.391	2'23.123		9:35'11.914
6	47.028	6.078	14.689	40.505	28.923	2'17.223 P		9:37'29.137
7	3'25.651	7.633	15.579	42.758	35.868	5'07.489 P		9:42'36.626
8	46.047	5.950	14.497	40.243	31.896	2'18.633		9:44'55.259
9	45.103	5.887	14.176	40.197	31.202	2'16.565		9:47'11.824
10	44.975	6.118	13.732	39.816	30.968	2'15.609		9:49'27.433
11	44.803	5.948	14.461	39.843	31.542	2'16.597		9:51'44.030
12	44.806	5.969	14.201	39.713	31.399	2'16.088		9:54'00.118
13	48.476	6.016	14.411	39.984	30.807	2'19.694		9:56'19.812
14	44.585	5.969	14.116	38.821	31.002	2'14.493		9:58'34.305
15	44.135	6.046	14.086	39.192	31.527	2'14.986		10:00'49.291

33° 6 A. SIMONESCHI (2'15.515)								
Lap	Seg. 1	Seg. 2	Seg. 3	Seg. 4	Seg. 5	Lap Time	km/h	Local Time
1	48.825	7.666	19.079	44.759	37.166			9:18'46.909
2	45.003	6.999	16.794	40.597	34.046	2'27.261		9:21'14.170
3	45.140	6.283	15.657	39.104	32.141	2'18.188		9:23'32.358
4	5'19.045	6.662	16.035	39.113	28.873	2'15.823 P		9:25'48.181
5	49.509	7.255	16.554	42.701	34.179	6'59.734 P		9:32'47.915
6	2'59.262	7.646	16.668	41.988	30.188	2'25.999 P		9:35'13.914
7	44.345	6.900	15.615	40.558	33.165	4'35.500 P		9:39'49.414
8	44.345	6.233	14.706	39.050	31.976	2'16.310		9:42'05.724
9	44.666	6.633	14.922	39.612	32.454	2'18.287		9:44'24.011
10	45.023	6.232	15.200	39.267	32.550	2'18.272		9:46'42.283
11	44.491	6.410	14.835	38.747	31.996	2'16.479		9:48'58.762
12	45.792	6.202	14.561	38.600	32.360	2'17.515		9:51'16.277
13	44.536	6.144	14.849	38.636	31.350	2'15.515		9:53'31.792
14	43.774	6.269	15.395	44.711	29.869	2'20.018 P		9:55'51.810
15	3'44.030	6.803	15.414	41.088	34.167	5'21.502 P		10:01'13.312

34° 23 C. PONSSON (2'15.612)								
Lap	Seg. 1	Seg. 2	Seg. 3	Seg. 4	Seg. 5	Lap Time	km/h	Local Time
1	45.737	8.290	15.982	41.720	32.940			9:19'42.508
2	44.156	6.360	14.788	39.648	31.342	2'17.875		9:22'00.383
3	3'27.311	6.355	14.515	39.191	31.395	2'15.612		9:24'15.995
4	11'49.981	16.304	22.646	52.513	32.286	5'31.060 P		9:29'47.055
5	3'13.951	6.772	16.169	43.614	27.306	13'23.842 P		9:43'10.897
6	44.768	6.935	15.435	42.133	33.538	4'51.992 P		9:48'02.889

35° 34 T. TOFFEL (2'24.677)								
Lap	Seg. 1	Seg. 2	Seg. 3	Seg. 4	Seg. 5	Lap Time	km/h	Local Time
1	50.888	8.508	20.726	47.887	39.717			9:21'53.333
2	53.279	7.404	17.896	45.811	39.057	2'41.056		9:24'34.389
3	52.083	7.439	18.069	44.600	37.419	2'40.806		9:27'15.195
4	49.377	7.363	18.496	44.045	37.213	2'39.200		9:29'54.395
5	48.768	6.690	16.762	42.826	37.084	2'32.739		9:32'27.134
6	48.768	6.949	17.079	42.344	30.120	2'25.260 P		9:34'52.394

P = Pits In/Out - C = Lap-Time Cancelled



Session started

Session ended

N
NO
O
SO
S
SE
E
NE
N