

## US Round, 8-9-10 July 2016 World Superbike - Chronological Analysis Race 1

Start at 14:30'18.397

1 / 4

1 J. REA ('123.525)								
Lap	Seg. 1	Seg. 2	Seg. 3	Seg. 4	Seg. 5	Lap Time	km/h	Local Time
1			17.511	19.359	<b>24.843</b>	1'29.556		14:31'47.953
2	<b>2.167</b>	19.884	<b>17.365</b>	19.275	24.949	1'23.640	<b>259.5</b>	14:33'11.593
3	2.170	<b>19.873</b>	17.398	19.395	24.999	1'23.835	254.0	14:34'35.428
4	2.181	19.946	17.370	<b>19.155</b>	24.873	<b>1'23.525</b>	252.2	14:35'58.953
5	2.177	19.914	17.419	19.811	25.246	1'24.567	255.2	14:37'23.520
6	2.202	19.949	17.440	19.663	25.098	1'24.352	255.2	14:38'47.872
7	2.193	19.991	17.372	19.263	25.121	1'23.940	255.2	14:40'11.812
8	2.229	20.030	17.461	19.321	25.038	1'24.079	250.4	14:41'35.891
9	2.201	20.004	17.419	19.331	25.106	1'24.061	254.6	14:42'59.952
10	2.213	19.959	17.500	19.355	25.224	1'24.251	252.2	14:44'24.203
11	2.218	20.002	17.448	19.231	25.283	1'24.182	253.4	14:45'48.385
12	2.207	20.031	17.486	19.382	25.215	1'24.321	254.0	14:47'12.706
13	2.210	20.078	17.467	19.308	25.281	1'24.344	252.2	14:48'37.050
14	2.218	20.091	17.577	19.598	25.354	1'24.838	251.0	14:50'01.888
15	2.210	20.053	17.488	19.357	25.134	1'24.242	253.4	14:51'26.130
16	2.203	20.146	17.563	19.347	25.249	1'24.508	253.4	14:52'50.638
17	2.228	20.053	17.644	19.833	25.572	1'25.330	251.0	14:54'15.968
18	2.182	20.311	17.667	19.471	25.302	1'24.933	257.6	14:55'40.901
19	2.182	20.164	17.533	19.369	25.360	1'24.608	255.8	14:57'05.509
20	2.216	20.481	17.668	19.438	25.341	1'25.144	245.8	14:58'30.653
21	2.210	20.129	17.600	19.348	25.295	1'24.582	253.4	14:59'55.235
22	2.208	20.126	17.627	19.530	25.474	1'24.965	251.0	15:01'20.200
23	2.202	20.297	17.792	19.436	25.439	1'25.166	252.2	15:02'45.366
24	2.198	20.362	17.732	19.594	25.513	1'25.399	252.8	15:04'10.765
25	2.207	20.374	17.793	19.620	25.818	1'25.812	253.4	15:05'36.577

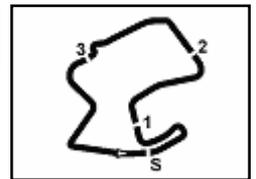
66 T. SYKES ('123.526)								
Lap	Seg. 1	Seg. 2	Seg. 3	Seg. 4	Seg. 5	Lap Time	km/h	Local Time
1			17.527	19.289	<b>24.865</b>	1'28.953		14:31'47.350
2	2.206	20.020	17.355	19.291	24.907	1'23.779	255.2	14:33'11.129
3	2.195	20.021	17.386	19.298	24.944	1'23.844	254.6	14:34'34.973
4	2.193	<b>19.859</b>	<b>17.333</b>	<b>19.158</b>	24.983	<b>1'23.526</b>	254.0	14:35'58.499
5	2.196	20.330	17.731	19.616	25.383	1'25.256	254.6	14:37'23.755
6	2.206	20.170	17.424	19.407	25.146	1'24.353	249.2	14:38'48.108
7	2.181	20.070	17.460	19.360	25.085	1'24.156	256.4	14:40'12.264
8	2.194	19.990	17.517	19.410	25.049	1'24.160	254.6	14:41'36.424
9	2.190	20.106	17.525	19.387	25.070	1'24.278	254.0	14:43'00.702
10	2.199	20.087	17.474	19.409	25.089	1'24.258	252.2	14:44'24.960
11	2.191	20.097	17.565	19.318	25.069	1'24.240	254.0	14:45'49.200
12	2.190	20.067	17.484	19.266	25.069	1'24.076	254.6	14:47'13.276
13	2.188	20.093	17.515	19.290	25.259	1'24.345	254.6	14:48'37.621
14	2.188	19.995	17.634	19.546	25.126	1'24.489	254.6	14:50'02.110
15	2.174	20.150	17.603	19.320	25.049	1'24.296	<b>257.0</b>	14:51'26.400
16	2.182	20.254	17.629	19.416	25.066	1'24.547	254.0	14:52'50.953
17	2.176	20.165	17.591	19.474	25.359	1'24.765	256.4	14:54'15.718
18	2.204	20.310	17.617	19.526	25.225	1'24.882	255.2	14:55'40.600
19	2.178	20.194	17.598	19.326	25.557	1'24.853	255.8	14:57'05.453
20	2.230	20.592	17.855	19.688	25.242	1'25.607	252.2	14:58'31.060
21	2.172	20.254	17.671	19.406	25.463	1'24.966	255.2	14:59'56.026
22	2.182	20.418	17.756	19.578	25.396	1'25.330	251.6	15:01'21.356
23	2.187	20.311	17.669	19.513	25.284	1'24.964	254.6	15:02'46.320
24	2.197	20.429	17.718	19.750	25.295	1'25.389	253.4	15:04'11.709
25	2.180	20.585	17.617	19.610	25.545	1'25.687	255.8	15:05'37.396

69 N. HAYDEN ('123.832)								
Lap	Seg. 1	Seg. 2	Seg. 3	Seg. 4	Seg. 5	Lap Time	km/h	Local Time
1			17.921	19.501	25.048	1'30.466		14:31'48.863
2	<b>2.187</b>	<b>19.792</b>	<b>17.446</b>	<b>19.314</b>	25.093	<b>1'23.832</b>	255.8	14:33'12.695
3	2.194	19.868	17.517	19.454	<b>24.978</b>	1'24.011	254.6	14:34'36.706
4	2.205	19.895	17.491	19.351	25.081	1'24.023	254.0	14:36'00.729
5	2.197	20.069	17.508	19.471	25.168	1'24.413	254.0	14:37'25.142
6	2.203	20.043	17.582	19.478	25.350	1'24.656	254.6	14:38'49.798
7	2.214	20.020	17.520	19.465	25.416	1'24.635	252.8	14:40'14.433
8	2.226	20.089	17.619	19.553	25.366	1'24.853	249.8	14:41'39.286
9	2.210	20.090	17.588	19.425	25.304	1'24.617	252.8	14:43'03.903
10	2.212	20.181	17.612	19.485	25.352	1'24.842	251.0	14:44'28.745
11	2.201	20.188	17.665	19.685	25.458	1'25.197	<b>256.4</b>	14:45'53.942
12	2.216	20.315	17.715	19.496	25.294	1'25.036	252.2	14:47'18.978
13	2.199	20.239	17.634	19.551	25.428	1'25.051	251.0	14:48'44.029
14	2.207	20.251	17.833	19.841	25.563	1'25.695	251.6	14:50'09.724
15	2.217	20.310	17.708	19.699	25.404	1'25.338	248.1	14:51'35.062
16	2.213	20.352	17.688	19.628	25.499	1'25.300	250.4	14:53'00.442
17	2.221	20.439	17.743	19.535	25.522	1'25.460	247.5	14:54'25.902
18	2.218	20.206	17.712	19.759	25.584	1'25.479	250.4	14:55'51.381
19	2.228	20.268	17.835	19.722	25.426	1'25.479	249.8	14:57'16.860
20	2.211	20.242	17.746	19.660	25.547	1'25.406	249.8	14:58'42.266

21	2.211	20.265	17.740	19.694	25.527	1'25.437	249.2	15:00'07.703
22	2.208	20.243	17.733	19.461	25.427	1'25.072	251.6	15:01'32.775
23	2.207	20.226	17.658	19.531	25.473	1'25.095	252.2	15:02'57.870
24	2.222	20.361	17.754	19.662	25.442	1'25.441	251.0	15:04'23.311
25	2.213	20.363	17.773	19.604	25.609	1'25.562	252.8	15:05'48.873

60 M. VAN DER MARK ('124.247)								
Lap	Seg. 1	Seg. 2	Seg. 3	Seg. 4	Seg. 5	Lap Time	km/h	Local Time
1				18.032	20.416	25.377	1'32.310	14:31'50.707
2	2.224	20.267	<b>17.502</b>	19.433	25.077	1'24.503	244.7	14:33'15.210
3	2.220	<b>19.980</b>	17.507	19.468	<b>25.072</b>	<b>1'24.247</b>	254.0	14:34'39.457
4	2.223	19.999	17.576	19.441	25.151	1'24.390	253.4	14:36'03.847
5	2.214	20.088	17.551	19.555	25.128	1'24.536	253.4	14:37'28.383
6	2.216	20.129	17.570	19.476	25.440	1'24.831	252.8	14:38'53.214
7	2.234	20.180	17.558	19.414	25.130	1'24.516	251.0	14:40'17.730
8	2.239	20.139	17.676	<b>19.403</b>	25.227	1'24.684	249.8	14:41'42.414
9	2.216	20.132	17.599	19.451	25.155	1'24.553	252.8	14:43'06.967
10	2.234	20.230	17.597	19.608	25.207	1'24.876	251.0	14:44'31.843
11	2.214	20.127	17.663	19.558	25.282	1'24.844	252.8	14:45'56.687
12	2.223	20.098	17.578	19.650	25.238	1'24.787	251.6	14:47'21.474
13	2.220	20.146	17.637	19.791	25.291	1'25.085	251.0	14:48'46.559
14	2.218	20.083	17.638	19.556	25.274	1'24.769	253.4	14:50'11.328
15	2.219	20.302	17.633	19.529	25.256	1'24.939	252.2	14:51'36.267
16	2.209	20.421	17.748	19.587	25.379	1'25.344	253.4	14:53'01.611
17	2.212	20.501	17.721	19.592	25.209	1'25.235	<b>254.6</b>	14:54'26.846
18	<b>2.199</b>	20.478	17.783	19.685	25.438	1'25.583	254.0	14:55'52.429
19	2.203	20.400	17.813	19.701	25.302	1'25.419	254.0	14:57'17.848
20	2.226	20.234	17.692	19.518	25.292	1'24.962	250.4	14:58'42.810
21	2.226	20.318	17.680	19.606	25.495	1'25.325	250.4	15:00'08.135
22	2.227	20.402	17.710	19.564	25.338	1'25.241	246.9	15:01'33.376
23	2.212	20.288	17.826	19.616	25.286	1'25.228	250.4	15:02'58.604
24	2.208	20.494	17.717	19.549	25.375	1'25.343	248.7	15:04'23.947
25	2.230	20.220	17.676	19.545	26.026	1'25.697	251.0	15:05'49.644

22 A. LOWES ('123.854)								
Lap	Seg. 1	Seg. 2	Seg. 3	Seg. 4	Seg. 5	Lap Time	km/h	Local Time
1				17.857	19.610	25.208	1'30.966	14:31'49.363
2	2.214	19.861	<b>17.362</b>	19.419	<b>24.998</b>	<b>1'23.854</b>	251.6	14:33'13.217
3	<b>2.199</b>	<b>19.860</b>	17.536	19.610	25.184	1'24.389	254.6	14:34'37.606
4	2.220	19.885	17.399	19.394	25.137	1'24.035	251.0	14:36'01.641
5	2.213	19.966	17.478	19.428	25.130	1'24.215	254.0	14:37'25.856
6	2.2							



## US Round, 8-9-10 July 2016 World Superbike - Chronological Analysis Race 1

Mazda Raceway 3.610 m

Start at 14:30'18.397

2 / 4

Lap	Seg. 1	Seg. 2	Seg. 3	Seg. 4	Seg. 5	Lap Time	km/h	Local Time
16	2.226	20.703	17.536	19.581	25.450	1'25.496	233.4	14:53'01.209
17	2.233	20.534	17.610	19.556	25.383	1'25.316	241.9	14:54'26.525
18	2.223	20.521	17.686	19.736	25.390	1'25.556	243.0	14:55'52.081
19	2.215	20.562	18.009	20.000	25.341	1'26.127	244.7	14:57'18.208
20	2.199	20.444	17.642	19.634	25.454	1'25.373	245.2	14:58'43.581
21	2.181	20.400	17.624	19.554	25.401	1'25.160	<b>253.4</b>	15:00'08.741
22	2.185	20.368	17.638	19.575	25.394	1'25.160	249.8	15:01'33.901
23	<b>2.176</b>	20.393	17.597	19.649	25.599	1'25.414	251.0	15:02'59.315
24	2.211	20.510	17.617	19.614	25.512	1'25.464	248.7	15:04'24.779
25	2.203	20.389	17.734	19.563	25.725	1'25.614	245.2	15:05'50.393

### 12 X. FORÉS (1'24.144)

Lap	Seg. 1	Seg. 2	Seg. 3	Seg. 4	Seg. 5	Lap Time	km/h	Local Time
1			18.173	20.488	25.246	1'31.954		14:31'50.351
2	2.242	20.006	17.301	19.494	<b>25.101</b>	<b>1'24.144</b>	244.1	14:33'14.495
3	<b>2.241</b>	<b>19.974</b>	17.394	<b>19.419</b>	25.146	1'24.174	<b>244.7</b>	14:34'38.669
4	2.247	19.996	17.455	19.521	25.391	1'24.610	243.6	14:36'03.279
5	2.249	20.180	17.481	19.522	25.366	1'24.798	243.0	14:37'28.077
6	<b>2.241</b>	20.241	17.461	19.571	25.899	1'25.413	242.4	14:38'53.490
7	2.282	20.311	17.643	19.484	25.250	1'24.970	236.0	14:40'18.460
8	2.269	20.201	17.619	19.589	25.362	1'25.040	238.7	14:41'43.500
9	2.262	20.195	17.553	19.716	25.461	1'25.187	241.4	14:43'08.687
10	2.268	20.132	17.552	19.678	25.375	1'25.005	240.3	14:44'33.692
11	2.260	20.350	17.599	19.732	25.438	1'25.379	241.4	14:45'59.071
12	2.260	20.238	17.584	19.497	25.343	1'24.922	243.0	14:47'23.993
13	2.254	20.245	17.573	19.780	25.455	1'25.307	241.9	14:48'49.300
14	2.266	20.213	17.495	19.782	25.416	1'25.172	239.2	14:50'14.472
15	2.271	20.314	17.537	19.617	25.517	1'25.256	238.7	14:51'39.728
16	2.261	20.181	17.565	19.658	25.437	1'25.102	240.3	14:53'04.830
17	2.252	20.244	17.605	19.629	25.313	1'25.043	241.9	14:54'29.873
18	2.253	20.228	17.675	19.721	25.505	1'25.382	240.3	14:55'55.255
19	2.264	20.328	17.641	19.612	25.503	1'25.348	241.4	14:57'20.603
20	2.258	20.217	17.614	19.503	25.372	1'24.964	240.8	14:58'45.567
21	2.254	20.274	17.588	19.787	25.363	1'25.266	240.3	15:00'10.833
22	2.248	20.320	17.537	19.585	25.368	1'25.058	242.4	15:01'35.891
23	2.248	20.230	17.663	19.627	25.439	1'25.207	239.7	15:03'01.098
24	2.258	20.341	17.622	19.750	25.527	1'25.498	240.8	15:04'26.596
25	2.265	20.377	17.687	19.716	25.477	1'25.522	238.1	15:05'52.118

### 81 J. TORRES (1'24.598)

Lap	Seg. 1	Seg. 2	Seg. 3	Seg. 4	Seg. 5	Lap Time	km/h	Local Time
1			17.714	20.273	25.549	1'32.829		14:31'51.226
2	<b>2.188</b>	20.241	17.547	19.720	25.472	1'25.168	<b>252.8</b>	14:33'16.394
3	2.237	20.176	17.504	19.566	25.823	1'25.306	246.4	14:34'41.700
4	2.231	20.067	17.451	19.519	25.433	1'24.701	251.6	14:36'06.401
5	2.212	<b>20.003</b>	17.539	19.657	25.206	1'24.617	252.2	14:37'31.018
6	2.222	20.101	17.478	19.617	<b>25.180</b>	<b>1'24.598</b>	248.1	14:38'55.616
7	2.215	20.204	17.563	19.494	25.239	1'24.715	249.2	14:40'20.331
8	2.244	20.137	17.537	<b>19.407</b>	25.336	1'24.661	246.9	14:41'44.992
9	2.246	20.062	17.541	19.465	25.379	1'24.693	248.1	14:43'09.685
10	2.224	20.227	17.611	19.852	25.580	1'25.494	249.8	14:44'35.179
11	2.247	20.652	17.711	19.508	25.519	1'25.637	245.2	14:46'00.816
12	2.234	20.198	17.545	19.693	25.363	1'25.033	249.2	14:47'25.849
13	2.228	20.079	17.635	19.878	25.401	1'25.221	248.7	14:48'51.070
14	2.238	20.219	17.563	19.455	25.402	1'24.877	248.1	14:50'15.947
15	2.230	20.378	17.591	19.457	25.430	1'25.086	249.2	14:51'41.033
16	2.228	20.065	17.514	19.637	25.283	1'24.727	249.8	14:53'05.760
17	2.219	20.246	17.573	19.526	25.420	1'24.984	251.6	14:54'30.744
18	2.250	20.282	17.568	19.659	25.447	1'25.206	246.4	14:55'55.950
19	2.240	20.229	17.599	19.595	25.507	1'25.170	248.7	14:57'21.120
20	2.244	20.204	17.564	19.558	25.400	1'24.970	248.7	14:58'46.090
21	2.230	20.084	17.561	19.762	25.673	1'25.310	249.2	15:00'11.400
22	2.239	20.226	17.606	19.573	25.406	1'25.050	249.2	15:01'36.450
23	2.226	20.375	17.559	19.674	25.507	1'25.341	249.8	15:03'01.791
24	2.246	20.246	17.623	19.582	25.471	1'25.168	247.5	15:04'26.959
25	2.242	20.307	17.705	19.621	25.581	1'25.456	247.5	15:05'52.415

### 15 A. DE ANGELIS (1'24.537)

Lap	Seg. 1	Seg. 2	Seg. 3	Seg. 4	Seg. 5	Lap Time	km/h	Local Time
1			17.795	20.416	25.407	1'32.526		14:31'50.923
2	2.206	20.439	17.480	19.745	25.195	1'25.065	243.0	14:33'15.988
3	2.179	20.265	17.498	19.731	25.287	1'24.960	249.2	14:34'40.948
4	2.194	20.271	17.544	19.514	25.260	1'24.783	249.8	14:36'05.731
5	2.180	<b>20.220</b>	17.499	19.542	<b>25.096</b>	<b>1'24.537</b>	253.4	14:37'30.268
6	<b>2.177</b>	20.229	<b>17.475</b>	19.663	25.207	1'24.751	<b>254.6</b>	14:38'55.019
7	2.192	20.273	17.538	19.415	25.183	1'24.601	249.8	14:40'19.620
8	2.185	20.306	17.528	<b>19.371</b>	25.268	1'24.658	249.8	14:41'44.278
9	2.188	20.281	17.534	19.508	25.315	1'24.826	250.4	14:43'09.104
10	2.191	20.356	17.643	20.149	25.697	1'26.036	247.5	14:44'35.140

P = Pits In/Out - C = Lap-Time Cancelled

These data/results cannot be reproduced, stored and/or transmitted in whole or in part by any manner of electronic, mechanical, photocopying, recording, broadcasting or otherwise now known or herein after developed without the previous express consent by the copyright owner, except for reproduction in daily press and regular printed publications on sale to the public within 60 days of the event related to those data/results and always provided that copyright symbol appears together as follows below.

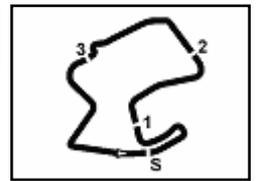
© DORNA WSBK ORGANIZATION Srl 2016

### 59 N. CANEPA (1'24.800)

Lap	Seg. 1	Seg. 2	Seg. 3	Seg. 4	Seg. 5	Lap Time	km/h	Local Time
1			18.001	20.173	25.478	1'32.269		14:31'50.666
2	2.238	20.476	<b>17.529</b>	19.583	<b>25.241</b>	1'25.067	249.2	14:33'15.733
3	2.257	20.262	17.542	19.965	25.958	1'25.984	249.2	14:34'41.717
4	2.284	20.142	17.581	19.536	25.257	<b>1'24.800</b>	244.1	14:36'06.517
5	2.236	20.207	17.544	19.580	25.261	1'24.828	247.5	14:37'31.345
6	2.252	20.179	17.687	19.701	25.289	1'25.108	246.9	14:38'56.453
7	2.239	<b>20.125</b>	17.673	19.641	25.493	1'25.171	249.8	14:40'21.624
8	2.245	20.214	17.624	19.633	25.300	1'25.016	249.2	14:41'46.640
9	2.249	20.164	17.645	<b>19.413</b>	25.329	<b>1'24.800</b>	248.1	14:43'11.440
10	2.239	20.199	17.699	19.644	25.925	1'25.076	248.1	14:44'36.516
11	<b>2.230</b>	20.296	17.723	19.590	25.442	1'25.281	249.2	14:46'01.797
12	2.240	20.194	17.640	19.647	25.406	1'24.947	249.2	14:47'26.744
13	2.240	20.279	17.711	19.683	25.463	1'25.376	<b>251.6</b>	14:48'52.120
14	2.232	20.258	17.746	19.685	25.442	1'25.363	249.8	14:50'17.483
15	2.251	20.330	17.768	19.755	25.420	1'25.524	246.4	14:51'43.007
16	2.234	20.301	17.742	19.482	25.456	1'25.215	251.0	14:53'08.222
17	2.263	20.394	17.816	19.524	25.473	1'25.470	246.4	14:54'33.692
18	2.252	20.404	17.810	19.691	25.401	1'25.558	246.9	14:55'59.250
19	2.237	20.371	17.730	19.609	25.547	1'25.494	<b>251.6</b>	14:57'24.744
20	2.235	20.445	17.679	19.680	25.476	1'25.515	246.4	14:58'50.259
21	2.234	20.270	17.736	19.555	25.378	1'25.176	249.2	15:00'15.435
22	2.251	20.358	17.770	19.758	25.526	1'25.660	247.5	15:01'41.095
23	2.239	20.449	17.806	19.672	25.674	1'25.840	249.8	15:03'06.935
24	2.275	20.575	17.829	19.813	25.758	1'26.250	241.9	15:04'33.185
25	2.259	20.510	17.940	19.809	25.706	1'26.224	247.5	15:05'59.409

### 2 L. CAMIER (1'24.873)

Lap	Seg. 1	Seg. 2	Seg. 3	Seg. 4	Seg. 5	Lap Time	km/h	Local Time
1			17.724	20.169	25.626	1'33.357		14:31'51.754
2	2.248	20.253	17.528	20.378	25.553	1'25.960	<b>250.4</b>	14:33'17.714
3	2.250	20.138	<b>17.490</b>	20.090	25.379	1'25.347	249.8	14:34'43.061
4	<b>2.240</b>	20.167	17.637	19.790	25.469	1'25.303	<b>250.4</b>	14:36'08.364
5	2.280	20.126	17.498	19.671	25.333	1'24.908	245.8	14:37'33.272
6	2.264	20.147	17.					



## US Round, 8-9-10 July 2016 World Superbike - Chronological Analysis Race 1

Mazda Raceway 3.610 m

Start at 14:30'18.397

3 / 4

6	2.233	20.148	17.618	19.761	25.378	1'25.138	246.4	14:38'57.398	1			18.082	20.331	25.921	1'34.239		14:31'52.636
7	2.251	20.228	17.564	19.652	25.394	1'25.089	243.0	14:40'22.487	2	2.280	20.509	<b>17.752</b>	<b>19.707</b>	25.776	1'26.024	237.6	14:33'18.660
8	2.246	20.145	17.752	<b>19.550</b>	25.355	1'25.048	245.2	14:41'47.535	3	2.294	20.304	17.754	19.751	<b>25.477</b>	<b>1'25.580</b>	240.8	14:34'44.240
9	2.248	20.256	17.602	19.788	25.423	1'25.317	244.7	14:43'12.852	4	2.270	20.300	17.761	19.781	25.528	1'25.640	244.7	14:36'09.880
10	2.241	20.401	17.612	19.914	25.508	1'25.676	243.6	14:44'38.528	5	2.272	20.328	17.837	19.826	25.485	1'25.748	241.9	14:37'35.628
11	2.247	20.367	17.612	19.761	25.553	1'25.540	243.0	14:46'04.068	6	2.278	<b>20.284</b>	17.792	20.073	25.584	1'26.011	243.6	14:39'01.639
12	2.245	20.200	17.561	19.834	25.476	1'25.316	245.2	14:47'29.384	7	2.266	20.550	17.797	19.830	25.667	1'26.110	<b>246.4</b>	14:40'27.749
13	2.255	20.283	17.675	19.976	25.472	1'25.661	240.3	14:48'55.045	8	2.280	20.471	17.851	19.840	25.808	1'26.250	244.1	14:41'53.999
14	2.253	20.208	17.699	19.870	25.554	1'25.584	240.8	14:50'20.629	9	2.275	20.698	18.111	20.393	26.797	1'28.274	245.8	14:43'22.273
15	2.268	20.367	17.642	19.894	25.841	1'26.012	238.7	14:51'46.641	10	2.279	20.612	17.867	19.768	25.650	1'26.176	240.8	14:44'48.449
16	2.320	20.434	17.737	19.613	25.500	1'25.604	225.6	14:53'12.245	11	<b>2.265</b>	20.942	17.818	19.951	25.777	1'26.753	243.6	14:46'15.202
17	2.243	20.254	17.655	19.650	25.428	1'25.230	243.6	14:54'37.475	12	2.280	20.528	17.820	19.915	25.695	1'26.238	242.4	14:47'41.440
18	2.234	20.296	17.695	19.907	25.543	1'25.675	245.8	14:56'03.150	13	2.272	20.625	17.944	20.112	25.835	1'26.788	241.4	14:49'08.228
19	2.252	20.819	17.700	19.747	25.627	1'26.145	243.6	14:57'29.295	14	2.293	20.451	17.909	19.930	25.871	1'26.454	240.3	14:50'34.682
20	2.242	20.252	17.694	19.725	25.515	1'25.428	243.0	14:58'54.723	15	2.298	20.561	17.877	19.881	26.187	1'26.804	241.4	14:52'01.486
21	2.242	20.257	17.715	19.872	25.594	1'25.860	244.1	15:00'20.403	16	2.317	20.586	17.930	19.951	25.806	1'26.630	232.4	14:53'28.116
22	2.254	20.379	17.739	19.953	25.581	1'25.906	243.0	15:01'46.309	17	2.289	20.651	17.966	19.811	25.801	1'26.518	241.9	14:54'54.634
23	2.259	20.437	17.822	19.895	25.669	1'26.082	241.9	15:03'12.391	18	2.285	20.572	17.983	20.274	26.018	1'27.132	240.8	14:56'21.766
24	2.251	20.426	17.761	19.928	25.673	1'26.039	241.4	15:04'38.430	19	2.280	20.554	17.910	19.828	25.804	1'26.376	240.8	14:57'48.142
25	2.277	20.594	18.032	20.163	25.983	1'27.049	238.1	15:06'05.479	20	2.294	20.524	18.004	19.813	26.129	1'26.764	238.7	14:59'14.906

### 25 J. BROOKES (1'24.819)

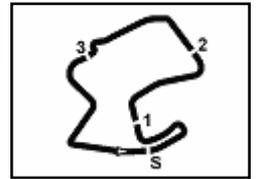
Lap	Seg. 1	Seg. 2	Seg. 3	Seg. 4	Seg. 5	Lap Time	km/h	Local Time
1			17.972	20.197	25.683	1'34.143		14:31'52.504
2	<b>2.222</b>	20.382	<b>17.483</b>	19.697	25.480	1'25.264	<b>253.4</b>	14:33'17.804
3	2.281	20.273	17.519	19.583	<b>25.346</b>	1'25.002	239.7	14:34'42.806
4	2.261	20.278	17.505	19.579	25.607	1'25.230	245.2	14:36'08.306
5	2.254	20.216	17.521	<b>19.459</b>	25.369	<b>1'24.819</b>	246.9	14:37'32.855
6	2.242	<b>20.203</b>	17.531	19.625	25.495	1'25.096	244.1	14:38'57.951
7	2.264	20.365	17.649	26.276	25.748	1'32.302	241.9	14:40'30.253
8	2.259	20.429	17.717	19.555	25.658	1'25.618	244.7	14:41'55.871
9	2.243	20.416	17.711	19.668	25.577	1'25.615	245.8	14:43'21.486
10	2.270	20.378	17.620	19.678	25.480	1'25.426	241.9	14:44'46.912
11	2.225	20.413	17.670	19.775	26.116	1'26.199	246.9	14:46'13.111
12	2.275	20.456	17.605	19.680	25.552	1'25.568	241.9	14:47'38.679
13	2.265	20.450	17.880	20.071	25.559	1'26.225	241.4	14:49'04.904
14	2.266	20.395	17.819	19.831	25.600	1'25.911	243.0	14:50'30.815
15	2.266	20.460	17.794	19.757	25.622	1'25.899	240.3	14:51'56.714
16	2.275	20.390	17.733	19.798	25.705	1'25.901	241.4	14:53'22.615
17	2.293	20.457	17.703	19.764	25.652	1'25.869	240.3	14:54'48.484
18	2.291	20.473	17.673	19.911	25.513	1'25.861	239.2	14:56'14.345
19	2.258	20.318	17.662	19.545	25.630	1'25.413	244.7	14:57'39.758
20	2.278	20.463	17.655	19.790	25.684	1'25.870	243.0	14:59'05.628
21	2.280	20.582	17.620	19.955	25.668	1'26.105	238.7	15:00'31.733
22	2.276	20.382	17.710	19.767	25.749	1'25.884	241.9	15:01'57.617
23	2.285	20.435	17.694	19.828	25.802	1'26.044	238.7	15:03'23.661
24	2.285	20.693	17.769	19.846	25.798	1'26.391	240.8	15:04'50.052
25	2.288	20.674	17.807	19.861	25.852	1'26.482	237.1	15:06'16.534

### 9 D. SCHMITTER (1'26.042)

Lap	Seg. 1	Seg. 2	Seg. 3	Seg. 4	Seg. 5	Lap Time	km/h	Local Time
1						1'35.384		14:31'53.781
2	<b>2.253</b>	20.550	18.125	20.372	25.944	1'26.948	<b>246.4</b>	14:33'20.729
3	2.272	<b>20.337</b>	17.890	20.146	25.782	1'26.427	243.6	14:34'47.156
4	2.271	20.380	<b>17.767</b>	19.906	<b>25.718</b>	<b>1'26.042</b>	244.1	14:36'13.198
5	2.261	20.565	17.957	19.959	25.809	1'26.551	245.8	14:37'39.749
6	2.277	20.430	17.992	19.960	25.804	1'26.463	243.0	14:39'06.212
7	2.255	20.536	17.894	20.269	25.844	1'26.798	244.7	14:40'33.010
8	2.280	20.593	17.932	20.057	25.752	1'26.614	240.8	14:41'59.624
9	2.282	20.474	17.887	19.949	25.861	1'26.453	240.8	14:43'26.077
10	2.293	20.395	17.930	19.979	25.838	1'26.435	238.1	14:44'52.512
11	2.280	20.460	17.951	19.968	26.032	1'26.691	241.9	14:46'19.203
12	2.297	20.391	17.814	<b>19.854</b>	25.747	1'26.103	240.3	14:47'45.306
13	2.275	20.473	18.182	20.341	25.859	1'27.130	243.6	14:49'12.436
14	2.268	20.491	17.936	19.959	25.837	1'26.491	243.0	14:50'38.927
15	2.275	20.479	17.960	20.079	25.769	1'26.562	244.1	14:52'05.489
16	2.268	20.652	18.004	20.165	25.902	1'26.991	240.8	14:53'32.030
17	2.275	20.409	18.003	20.002	25.867	1'26.556	243.6	14:54'59.086
18	2.280	20.442	18.074	20.292	25.890	1'26.978	241.9	14:56'26.014
19	2.265	20.660	18.034	20.079	26.044	1'27.082	245.8	14:57'53.996
20	2.285	20.554	17.897	20.084	26.029	1'26.849	241.4	14:59'19.945
21	2.280	20.706	17.998	20.114	26.048	1'27.146	240.3	15:00'47.091
22	2.285	20.568	18.082	20.068	25.854	1'26.857	238.7	15:02'13.948
23	2.270	20.512	17.972	20.238	26.086	1'27.078	245.2	15:03'41.026
24	2.284	20.623	18.097	20.236	25.970	1'27.210	243.0	15:05'08.236
25	2.309	20.728	18.029	20.116	26.180	1'27.362	235.0	15:06'35.598

### 56 P. SEBESTYÉN (1'26.971)

Lap	Seg. 1	Seg. 2	Seg. 3	Seg. 4	Seg. 5	Lap Time	km/h	Local Time
1						1'36.758		14:31'55.155
2	<b>2.308</b>	20.909	17.958	20.257	<b>25.841</b>	1'27.273	<b>240.8</b>	14:33'22.428
3	2.320	20.631	17.986	20.165	26.002	1'27.104	236.5	14:34'49.532
4	2.373	20.719	<b>17.891</b>	<b>20.084</b>	25.904	<b>1'26.971</b>	231.4	14:36'16.503
5	2.340	<b>20.573</b>	17.893	20.311	26.258	1'27.375	233.4	14:37'43.878
6	2.354	20.790	17.972	20.193	26.109	1'27.418	230.9	14:39'11.296
7	2.339	20.712	18.016	20.162	26.089	1'27.318	236.5	14:40'38.614
8	2.328	20.816	18.313	20.354	25.924	1'27.735	238.1	14:42'06.349
9	2.322	20.815	17.950	20.458	26.173	1'27.718	238.7	14:43'34.067
10	2.346	20.776	17.969	20.264	26.173	1'27.528	234.0	14:45'01.595
11	2.326	20.919	18.125	20.193	26.029	1'27.592	239.7	14:46'29.187
12	2.338	20.867	18.076	20.350	26.112	1'27.743	231.9	14:47'56.930
13	2.325	20.983	18.388	20.655	26.372	1'28.724	235.0	14:49'25.654
14	2.417	21.379	18.155	20.318	26.294	1'28.563	216.4	14:50'54.217
15	2.334	20.950	18.134	20.202	26.024	1'27.644	236.5	14:52'21.861
16	2.340	20.766	18.108	20.149	26.073	1'27.436	233.4	14:53'49.297
17	2.361	20.837	18.068	20.391	26.352	1'28.009	228.5	14:55'17.306
18	2.394	20.926	18.140	20.381	26.363	1'28.204	227.0	14:56'45.510
19	2.341	20						



## US Round, 8-9-10 July 2016 World Superbike - Chronological Analysis Race 1

Start at 14:30'18.397

4 / 4

119 P. SZKOPEK (1'26.524)								
Lap	Seg. 1	Seg. 2	Seg. 3	Seg. 4	Seg. 5	Lap Time	km/h	Local Time
1			18.744	20.637	25.842	1'36.154		14:31'54.551
2	2.299	20.720	17.868	20.393	25.923	1'27.203	<b>243.6</b>	14:33'21.754
3	2.298	20.687	17.985	20.266	<b>25.567</b>	1'26.803	240.8	14:34'48.557
4	2.313	<b>20.450</b>	<b>17.751</b>	<b>20.161</b>	25.849	<b>1'26.524</b>	238.1	14:36'15.081
5	2.331	20.702	17.846	21.400	26.132	1'28.411	237.1	14:37'43.492
6	2.303	20.596	17.912	20.296	26.054	1'27.161	239.7	14:39'10.653
7	2.324	20.794	18.061	20.237	25.857	1'27.273	237.6	14:40'37.926
8	<b>2.274</b>	21.348	18.157	20.240	26.015	1'28.034	<b>243.6</b>	14:42'05.960
9	2.335	20.790	17.920	20.581	26.117	1'27.743	234.5	14:43'33.703
10	2.334	20.685	17.935	20.327	26.089	1'27.370	231.4	14:45'01.073
11	2.357	20.916	17.914	20.354	26.083	1'27.624	229.0	14:46'28.697
12	2.337	20.738	17.866	20.334	26.143	1'27.418	231.4	14:47'56.115
13	2.354	21.528	18.216	20.517	26.820	1'29.435	229.9	14:49'25.550
14	2.389	21.100	18.019	20.440	26.077	1'28.025	229.0	14:50'53.575
15	2.339	20.755	17.975	20.262	25.922	1'27.253	232.4	14:52'20.828
16	2.336	20.879	18.012	20.187	26.088	1'27.502	234.0	14:53'48.330
17	2.357	20.975	17.951	20.496	26.470	1'28.249	228.5	14:55'16.579
18	2.333	20.902	18.093	20.285	26.319	1'27.932	234.5	14:56'44.511
19	2.363	20.866	17.901	20.266	25.882	1'27.278	229.9	14:58'11.789
20	2.328	21.046	18.023	20.297	26.086	1'27.780	235.5	14:59'39.569
21	2.329	21.092	17.958	20.281	26.039	1'27.699	234.5	15:01'07.268
22	2.331	20.997	17.871	20.181	25.912	1'27.292	233.4	15:02'34.560
23	2.320	20.797	17.846	27.507	26.690	1'35.160	235.5	15:04'09.720
24	2.662	22.724	18.238	20.415	26.407	1'30.446	199.5	15:05'40.166

35 R. DE ROSA (1'24.888)										
Lap	Seg. 1	Seg. 2	Seg. 3	Seg. 4	Seg. 5	Lap Time	km/h	Local Time		
1						17.950	20.047	25.554	1'33.739	14:31'52.136
2	2.208	20.212	17.510	19.977	25.442	1'25.349	246.4	14:33'17.485		
3	2.226	<b>20.239</b>	17.519	19.845	<b>25.353</b>	1'25.182	247.5	14:34'42.667		
4	2.226	<b>20.197</b>	<b>17.422</b>	19.668	<b>25.375</b>	<b>1'24.888</b>	247.5	14:36'07.555		
5	<b>2.207</b>	20.261	17.533	19.735	25.447	1'25.183	<b>250.4</b>	14:37'32.738		
6	2.230	20.212	17.557	19.996	25.478	1'25.473	247.5	14:38'58.211		
7	2.230	20.431	17.576	19.851	25.492	1'25.580	244.1	14:40'23.791		
8	2.235	20.464	17.561	19.665	25.516	1'25.441	244.1	14:41'49.232		
9	2.242	20.534	17.630	19.800	25.869	1'26.075	243.6	14:43'15.307		
10	2.374	20.547	17.590	19.649	25.638	1'25.798	226.5	14:44'41.105		
11	2.241	20.521	17.602	<b>19.636</b>	25.572	1'25.572	244.7	14:46'06.677		
12	2.255	20.531	17.638	19.661	25.696	1'25.781	243.0	14:47'32.458		

7 C. DAVIES (1'23.443)										
Lap	Seg. 1	Seg. 2	Seg. 3	Seg. 4	Seg. 5	Lap Time	km/h	Local Time		
1						17.409	19.259	<b>24.841</b>	1'29.303	14:31'47.700
2	2.194	19.815	17.354	19.390	24.969	1'23.722	<b>257.6</b>	14:33'11.422		
3	2.208	19.882	17.409	19.373	24.961	1'23.833	254.6	14:34'35.255		
4	2.213	<b>19.772</b>	<b>17.319</b>	<b>19.202</b>	24.937	<b>1'23.443</b>	254.0	14:35'58.698		

11 S. AL SULAITI (1'26.366)								
Lap	Seg. 1	Seg. 2	Seg. 3	Seg. 4	Seg. 5	Lap Time	km/h	Local Time
1			18.800	20.696	25.915	1'35.930		14:31'54.327
2	2.293	20.506	17.903	20.337	25.864	1'26.903	237.6	14:33'21.230
3	2.304	20.373	17.810	20.131	25.852	1'26.470	236.5	14:34'47.700
4	2.317	<b>20.363</b>	<b>17.794</b>	20.114	25.778	<b>1'26.366</b>	236.5	14:36'14.066
5	2.323	20.542	17.852	20.367	<b>25.704</b>	1'26.788	234.0	14:37'40.854
6	<b>2.269</b>	<b>20.363</b>	17.905	20.004	25.891	1'26.432	<b>243.6</b>	14:39'07.286
7	2.291	20.694	17.888	20.192	25.802	1'26.867	238.7	14:40'34.153
8	2.301	20.571	17.844	20.046	25.781	1'26.543	236.0	14:42'00.696
9	2.317	20.548	17.866	20.080	25.713	1'26.524	234.5	14:43'27.220
10	2.310	20.430	17.941	20.095	25.824	1'26.600	234.5	14:44'53.820
11	2.303	20.454	17.917	20.073	25.929	1'26.676	239.7	14:46'20.496
12	2.326	20.668	17.903	19.941	25.921	1'26.759	232.9	14:47'47.255
13	2.317	20.575	18.013	20.126	25.805	1'26.836	240.8	14:49'14.091
14	2.300	20.709	17.933	<b>19.828</b>	25.775	1'26.545	238.1	14:50'40.636
15	2.297	20.583	17.901	20.043	25.922	1'26.746	239.7	14:52'07.382
16	2.299	20.507	18.076	20.070	25.819	1'26.771	237.1	14:53'34.153

4 G. VIZZIELLO (1'26.512)								
Lap	Seg. 1	Seg. 2	Seg. 3	Seg. 4	Seg. 5	Lap Time	km/h	Local Time
1			18.919	20.451	25.965	1'35.670		14:31'54.067
2	<b>2.284</b>	20.500	17.998	20.182	26.305	1'27.269	<b>241.9</b>	14:33'21.336
3	2.364	20.640	17.975	<b>19.982</b>	25.782	1'26.743	229.0	14:34'48.079
4	2.317	20.587	<b>17.895</b>	19.990	<b>25.723</b>	<b>1'26.512</b>	233.4	14:36'14.591
5	2.303	<b>20.489</b>	17.940	20.291	25.767	1'26.790	238.1	14:37'41.381
6	2.310	20.781	18.114	20.268	26.353	1'27.826	232.9	14:39'09.207
7	2.332	21.122	18.223	20.519	26.203	1'28.399	232.9	14:40'37.606
8	2.312	21.253	31.311	25.342	11'25.302	12'45.520 P	237.1	14:53'23.126
9			19.285	21.829	27.360	1'49.924 P		14:55'13.050
10	2.366	21.302	18.425	20.836	29.955	1'32.884	228.5	14:56'45.934
11	2.352	20.747	18.050	20.600	26.058	1'27.807	226.0	14:58'13.741
12	2.321	20.683	18.080	20.313	26.150	1'27.547	236.5	14:59'41.288
13	2.338	21.025	18.065	20.245	26.135	1'27.808	232.9	15:01'09.096
14	2.335	20.977	18.209	20.286	26.144	1'27.951	230.4	15:02'37.047
15	2.330	20.984	18.217	20.665	26.250	1'28.446	231.4	15:04'05.493
16	2.376	20.915	18.195	20.810	32.835	1'35.131	229.9	15:05'40.624

34 D. GIUGLIANO (1'23.747)								
Lap	Seg. 1	Seg. 2	Seg. 3	Seg. 4	Seg. 5	Lap Time	km/h	Local Time
1			17.626	19.394	<b>24.984</b>	1'29.912		14:31'48.309
2	2.193	19.918	<b>17.313</b>	19.343	25.127	1'23.894	<b>256.4</b>	14:33'12.203
3	2.208	19.951	17.471	19.351	25.033	1'24.014	254.6	14:34'36.217
4	2.208	<b>19.817</b>	17.461	19.268	24.993	<b>1'23.747</b>	253.4	14:35'59.964
5	2.207	19.901	17.453	19.414	25.171	1'24.146	254.0	14:37'24.110
6	2.201	20.162	17.474	19.324	25.146	1'24.307	<b>256.4</b>	14:38'48.417
7	2.209	20.013	17.430	19.345	25.079	1'24.076	254.0	14:40'12.493
8	<b>2.188</b>	20.236	17.591	19.366	25.190	1'24.571	<b>256.4</b>	14:41'37.064
9	2.196	20.102	17.523	19.323	25.196	1'24.340	<b>256.4</b>	14:43'01.404
10	2.214	19.983	17.482	19.320	25.235	1'24.234	252.8	14:44'25.638
11	2.200	20.094	17.529	19.267	25.197	1'24.287	255.8	14:45'49.925

P = Pits In/Out - C = Lap-Time Cancelled

These data/results cannot be reproduced, stored and/or transmitted in whole or in part by any manner of electronic, mechanical, photocopying, recording, broadcasting or otherwise now known or herein after developed without the previous express consent by the copyright owner, except for reproduction in daily press and regular printed publications on sale to the public within 60 days of the event related to those data/results and always provided that copyright symbol appears together as follows below.

© DORNA WSBK ORGANIZATION Srl 2016