SUPERSPORT FIM WORLD CHAMPIONSHIP

2.5

WorldSSP 102/12

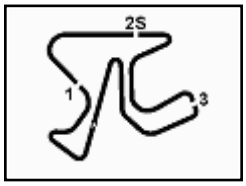

Spanish Round, 20-21-22 October 2017

World Supersport - Chronological Analysis Free Practice 1st Session

Jerez 4.423 m

1° 144 L. MAHIAS (1'43.676)

Lap	Seg.1	Seg.2	Seg.3	Seg.4	Lap Time	km/h	Local Time
							11:01'30.898
1	33.109	15.828	31.770	3'42.766	5'03.473P	232,9	11:06'34.371
2	42.891	15.836	30.967	33.756	2'03.450P	234,9	11:08'37.821
3	26.922	14.860	29.917	33.516	1'45.215	238,5	11:10'23.036
4	26.719	15.181	29.948	33.845	1'45.693	237,9	11:12'08.729
5	26.696	14.893	29.728	33.347	1'44.664	238,5	11:13'53.393
6	30.189	15.492	31.437	7'54.880	9'11.998P	231,0	11:23'05.391
7	32.096	15.039	30.271	33.471	1'50.877P	236,9	11:24'56.268
8	26.728	15.007	29.831	33.559	1'45.125	237,9	11:26'41.393
9	26.372	14.965	29.802	33.504	1'44.643	239,5	11:28'26.036
10	31.315	15.553	31.386	16'08.907	17'27.161P	231,5	11:45'53.197
11	34.197	15.292	30.053	33.344	1'52.886P	234,9	11:47'46.083
12	**26.295**	14.884	**29.475**	**33.022**	**1'43.676**	239,0	11:49'29.759
13	26.338	15.165	29.908	33.797	1'45.208	239,0	11:51'14.967
14	26.438	14.948	29.557	33.596	1'44.539	239,5	11:52'59.506
15	26.315	14.858	29.696	33.329	1'44.198	239,5	11:54'43.704
16	26.414	**14.791**	29.650	33.324	1'44.179	**241,6**	11:56'27.883
17	26.581	14.891	29.650	33.326	1'44.448	**241,6**	11:58'12.331
18	34.141	15.708	33.201	34.546	1'57.596	226,7	12:00'09.927

2° 16 J. CLUZEL (1'44.334)

Lap	Seg.1	Seg.2	Seg.3	Seg.4	Lap Time	km/h	Local Time
							11:01'12.764
1	36.055	16.289	32.936	34.735	2'00.015P	233,4	11:03'12.779
2	27.438	15.475	30.678	34.048	1'47.639	237,9	11:05'00.418
3	27.055	15.160	30.409	33.864	1'46.488	238,5	11:06'46.906
4	27.050	15.163	30.293	33.820	1'46.326	238,5	11:08'33.232
5	26.961	15.093	30.380	33.749	1'46.183	241,0	11:10'19.415
6	27.814	15.490	31.588	4'04.066	5'18.958P	233,4	11:15'38.373
7	31.412	15.477	31.341	34.171	1'52.401P	236,4	11:17'30.774
8	26.853	15.162	30.264	34.395	1'46.674	238,5	11:19'17.448
9	26.919	15.161	30.289	33.753	1'46.122	238,5	11:21'03.570
10	26.805	15.157	30.400	33.599	1'45.961	237,9	11:22'49.531
11	27.371	15.546	32.616	34.421	1'49.954	232,5	11:24'39.485
12	26.712	15.148	30.108	33.540	1'45.508	239,0	11:26'24.993
13	28.008	15.337	30.873	10'34.710	11'48.928P	237,9	11:38'13.921
14	38.614	15.512	32.592	34.614	2'01.332P	228,6	11:40'15.253
15	26.920	15.158	33.626	33.969	1'49.673	239,0	11:42'04.926
16	26.938	15.130	30.231	33.659	1'45.958	239,5	11:43'50.884
17	26.739	15.065	30.349	6'09.246	7'21.399P	240,0	11:51'12.283
18	31.500	15.369	30.519	33.799	1'51.187P	237,9	11:53'03.470
19	**26.399**	15.053	29.795	**33.087**	**1'44.334**	241,6	11:54'47.804
20	26.458	**14.933**	29.985	33.206	1'44.582	241,0	11:56'32.386
21	26.495	14.995	**29.756**	33.411	1'44.657	**242,1**	11:58'17.043

3° 64 F. CARICASULO (1'44.340)

Lap	Seg.1	Seg.2	Seg.3	Seg.4	Lap Time	km/h	Local Time
							11:00'01.624
1	35.125	15.763	31.828	34.677	1'57.393P	235,9	11:01'59.017
2	27.815	15.051	30.894	34.256	1'48.016	**242,6**	11:03'47.033
3	27.126	15.203	30.403	33.677	1'46.409	237,9	11:05'33.442
4	26.646	15.198	30.016	33.655	1'45.515	237,4	11:07'18.957
5	26.383	15.134	29.978	33.537	1'45.032	238,5	11:09'03.989
6	27.859	15.345	30.968	10'01.343	11'15.515P	237,9	11:20'19.504
7	36.158	15.430	30.530	34.822	1'56.940P	236,4	11:22'16.444
8	26.543	15.109	29.878	33.744	1'45.274	237,4	11:24'01.718
9	26.326	15.124	29.734	33.519	1'44.703	237,9	11:25'46.421
10	26.404	15.028	29.940	33.556	1'44.928	239,5	11:27'31.349
11	26.507	15.158	29.768	33.870	1'45.303	238,5	11:29'16.652
12	29.946	15.354	33.377	12'47.772	14'06.449P	240,5	11:43'23.101
13	34.735	15.466	30.435	33.834	1'54.470P	235,9	11:45'17.571
14	26.335	14.939	29.682	33.493	1'44.449	239,0	11:47'02.020
15	26.356	**14.936**	29.671	33.505	1'44.468	240,0	11:48'46.488
16	26.335	15.057	29.631	33.448	1'44.471	237,4	11:50'30.959
17	**26.257**	15.083	29.773	4'21.927	5'33.040P	237,9	11:56'03.999
18	34.199	15.351	30.109	33.486	1'53.145P	237,9	11:57'57.144
19	26.968	14.949	29.698	33.727	1'45.342	241,0	11:59'42.486
20	26.427	14.997	**29.594**	**33.322**	**1'44.340**	241,6	12:01'26.826

4° 65 M. CANDUCCI (1'44.387)

Lap	Seg.1	Seg.2	Seg.3	Seg.4	Lap Time	km/h	Local Time
							11:00'11.562
1	33.861	16.135	32.947	35.463	1'58.406P	233,9	11:02'09.968
2	27.615	15.803	31.216	34.384	1'49.018	236,9	11:03'58.986
3	27.484	15.262	30.580	34.132	1'47.458	236,9	11:05'46.444
4	27.300	15.087	30.734	34.126	1'47.247	241,6	11:07'33.691
5	27.154	14.975	30.649	34.058	1'46.836	242,1	11:09'20.527
6	27.298	15.028	30.734	33.844	1'46.904	240,5	11:11'07.431
7	27.141	15.040	30.306	33.927	1'46.414	238,5	11:12'53.845
8	26.925	15.096	30.415	33.676	1'46.112	238,5	11:14'39.957
9	26.809	15.124	30.517	33.768	1'46.218	238,5	11:16'26.175
10	26.900	15.199	30.316	33.720	1'46.135	237,4	11:18'12.310
11	27.226	15.168	30.877	33.944	1'47.215	239,0	11:19'59.525
12	27.225	15.105	30.851	34.139	1'47.320	238,5	11:21'46.845
13	27.160	15.141	30.467	33.744	1'46.512	238,5	11:23'33.357
14	27.039	15.150	30.556	33.929	1'46.674	239,0	11:25'20.031
15	27.805	15.334	31.034	34.251	1'48.424	239,5	11:27'08.455
16	27.352	15.416	30.821	9'15.442	10'29.031P	237,4	11:37'37.486
17	36.283	15.283	31.171	34.327	1'57.064P	235,9	11:39'34.550
18	27.232	15.231	30.860	6'03.155	7'16.478P	237,9	11:46'51.028
19	38.565	15.003	30.283	33.478	1'57.329P	239,0	11:48'48.357
20	26.565	**14.839**	30.082	33.531	1'45.017	239,5	11:50'33.374
21	**26.464**	14.845	**29.881**	**33.197**	**1'44.387**	240,0	11:52'17.761
22	26.830	15.266	30.238	33.501	1'45.835	**245,3**	11:54'03.596
23	26.744	14.973	30.100	33.412	1'45.229	240,5	11:55'48.825
24	26.662	14.886	29.931	33.319	1'44.798	241,6	11:57'33.623

5° 66 N. TUULI (1'44.408)

Lap	Seg.1	Seg.2	Seg.3	Seg.4	Lap Time	km/h	Local Time
							11:00'42.605
1	35.798	16.339	32.766	35.334	2'00.237P	232,9	11:02'42.842
2	27.449	15.348	30.685	33.994	1'47.476	234,4	11:04'30.318
3	26.788	15.149	30.418	33.806	1'46.161	235,9	11:06'16.479
4	26.629	14.997	30.289	33.595	1'45.510	240,5	11:08'01.989
5	27.606	16.650	31.668	34.125	1'50.049	185,4	11:09'52.038
6	27.061	15.640	30.880	33.963	1'47.544	235,9	11:11'39.582
7	26.836	15.089	30.255	33.927	1'46.107	233,9	11:13'25.689
8	26.720	15.154	30.129	33.609	1'45.612	234,4	11:15'11.301
9	26.630	15.181	29.998	33.650	1'45.459	234,9	11:16'56.760
10	27.408	15.793	31.284	18'48.782	20'03.267P	222,7	11:37'00.027
11	33.402	15.771	30.957	34.121	1'54.251P	231,0	11:38'54.278
12	27.047	15.182	30.069	33.756	1'46.054	234,4	11:40'40.332
13	26.739	15.167	30.075	33.756	1'45.737	235,4	11:42'26.069
14	26.512	15.156	29.972	33.572	1'45.212	235,4	11:44'11.281
15	27.023	15.226	30.477	4'20.186	5'32.912P	233,4	11:49'44.193
16	35.452	15.592	30.584	34.036	1'55.664P	224,0	11:51'39.857
17	26.468	**14.858**	**29.787**	**33.295**	**1'44.408**	**241,6**	11:53'24.265
18	26.744	15.677	30.238	33.869	1'46.528	235,4	11:55'10.793
19	26.515	14.901	29.807	33.378	1'44.601	237,4	11:56'55.394
20	**26.352**	15.037	29.804	33.453	1'44.646	237,4	11:58'40.040
21	26.635	15.122	29.931	33.454	1'45.142	236,9	12:00'25.182

6° 61 A. ZACCONE (1'44.439)

Lap	Seg.1	Seg.2	Seg.3	Seg.4	Lap Time	km/h	Local Time
							11:00'12.474
1	35.984	16.276	32.125	35.346	1'59.731P	236,4	11:02'12.205

20/10/2017 **P = Pits In/Out - C = Lap-Time Cancelled**

These data/results cannot be reproduced, stored and/or transmitted in whole or in part by any manner of electronic, mechanical, photocopying, recording, broadcasting or otherwise now known or herein after developed without the previous express consent by the copyright owner, except for reproduction in daily press and regular printed publications on sale to the public within 60 days of the event related to those data/results and always provided that copyright symbol appears together as follows below.
© DORNA WSBK ORGANIZATION Srl 2017

PIRELLI Official Tyre Supplier
TISSOT SWISS WATCHES SINCE 1853 Official Timekeeper

SUPERSPORT FIM WORLD CHAMPIONSHIP

2.5

WorldSSP 102/12

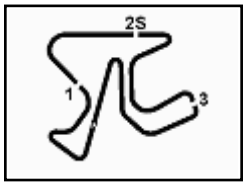

Spanish Round, 20-21-22 October 2017

World Supersport - Chronological Analysis Free Practice 1st Session

Jerez 4.423 m

2	27.536	15.445	30.779	34.758	1'48.518	237,4	11:04'00.723
3	26.852	15.216	30.250	33.869	1'46.187	237,9	11:05'46.910
4	26.967	15.372	30.449	33.966	1'46.754	236,9	11:07'33.664
5	26.557	15.166	30.178	33.618	1'45.519	**240,5**	11:09'19.183
6	26.771	15.408	33.022	7'04.613	8'19.814P	228,1	11:17'38.997
7	33.318	15.633	30.687	33.848	1'53.486P	233,9	11:19'32.483
8	26.749	15.287	30.071	33.739	1'45.846	234,4	11:21'18.329
9	26.779	15.327	30.007	33.633	1'45.746	235,4	11:23'04.075
10	26.772	15.246	30.058	33.581	1'45.657	235,9	11:24'49.732
11	26.735	15.304	29.980	33.543	1'45.562	235,4	11:26'35.294
12	29.250	16.170	32.901	8'22.729	9'41.050P	230,0	11:36'16.344
13	35.174	16.533	31.918	36.424	2'00.049P	232,0	11:38'16.393
14	26.937	15.176	30.168	33.568	1'45.849	235,9	11:40'02.242
15	26.792	15.220	29.926	33.607	1'45.545	236,4	11:41'47.787
16	26.618	15.205	29.923	33.697	1'45.443	236,4	11:43'33.230
17	27.795	15.402	30.640	6'08.928	7'22.765P	232,5	11:50'55.995
18	33.713	16.026	34.388	39.878	2'04.005P	197,6	11:53'00.000
19	26.575	**15.033**	30.024	33.327	1'44.959	237,4	11:54'44.959
20	26.430	15.042	**29.666**	33.301	**1'44.439**	237,4	11:56'29.398
21	**26.384**	15.069	29.799	**33.239**	1'44.491	237,9	11:58'13.889
22	26.599	15.430	30.193	34.558	1'46.780	**240,5**	12:00'00.669

7° 13 A. WEST (1'44.491)

Lap	Seg.1	Seg.2	Seg.3	Seg.4	Lap Time	km/h	Local Time
							11:00'14.372
1	36.906	16.864	33.866	2'17.447	3'45.083P	226,3	11:03'59.455
2	32.791	15.723	31.893	37.322	1'57.729P	232,9	11:05'57.184
3	27.394	15.270	31.097	34.622	1'48.383	236,4	11:07'45.567
4	26.927	15.223	30.520	33.872	1'46.542	236,9	11:09'32.109
5	26.843	15.065	30.242	33.700	1'45.850	242,6	11:11'17.959
6	27.154	15.355	30.417	6'41.196	7'54.122P	240,5	11:19'12.081
7	32.946	15.372	30.602	34.150	1'53.070P	234,9	11:21'05.151
8	26.889	15.218	30.279	33.734	1'46.120	235,4	11:22'51.271
9	26.820	15.312	31.057	35.760	1'48.949	235,4	11:24'40.220
10	26.847	15.167	30.036	33.508	1'45.558	237,9	11:26'25.778
11	27.635	15.436	30.717	4'42.112	5'55.900P	235,4	11:32'21.678
12	33.213	15.790	31.073	36.896	1'56.972P	230,5	11:34'18.650
13	26.819	15.200	30.197	33.792	1'46.008	236,4	11:36'04.658
14	26.839	15.257	30.048	33.724	1'45.868	235,9	11:37'50.526
15	28.870	15.799	31.421	6'15.023	7'31.113P	233,9	11:45'21.639
16	33.454	15.783	32.438	39.603	2'01.278P	233,4	11:47'22.917
17	**26.328**	14.965	**29.679**	33.519	**1'44.491**	238,5	11:49'07.408
18	29.555	15.880	32.028	34.932	1'52.395	230,0	11:50'59.803
19	26.483	14.978	29.839	**33.492**	1'44.792	237,9	11:52'44.595
20	26.441	15.058	29.836	33.515	1'44.850	238,5	11:54'29.445
21	29.639	17.258	34.006	36.715	1'57.618	214,9	11:56'27.063
22	26.537	**14.957**	29.817	34.163	1'45.474	242,1	11:58'12.537
23	27.090	15.178	30.651	33.726	1'46.645	**245,9**	11:59'59.182
24	26.605	15.156	29.942	33.518	1'45.221	239,0	12:01'44.403

8° 5 A. BASSANI (1'44.545)

Lap	Seg.1	Seg.2	Seg.3	Seg.4	Lap Time	km/h	Local Time
							11:00'10.419
1	37.971	16.242	32.509	1'56.585	3'23.307P	235,4	11:03'33.726
2	34.014	15.458	30.902	34.424	1'54.798P	239,0	11:05'28.524
3	27.122	15.117	30.192	33.754	1'46.185	239,5	11:07'14.709
4	26.759	14.948	29.943	33.924	1'45.574	237,9	11:09'00.283
5	26.781	15.107	30.143	33.806	1'45.837	239,5	11:10'46.120
6	26.847	15.137	30.190	33.873	1'46.047	239,0	11:12'32.167
7	29.952	16.527	33.418	6'07.710	7'27.607P	219,6	11:19'59.774
8	41.177	16.003	31.693	34.869	2'03.742P	234,9	11:22'03.516
9	26.737	14.982	29.971	33.656	1'45.346	240,5	11:23'48.862
10	26.631	14.971	30.152	33.630	1'45.384	242,1	11:25'34.246
11	26.834	14.946	30.286	33.589	1'45.655	242,1	11:27'19.901
12	26.659	15.276	30.067	33.727	1'45.729	238,5	11:29'05.630
13	29.925	18.792	34.806	7'38.043	9'01.566P	175,2	11:38'07.196
14	41.280	16.634	36.348	37.218	2'11.480P	207,3	11:40'18.676
15	26.640	14.920	29.921	33.568	1'45.049	**242,6**	11:42'03.725
16	26.569	**14.859**	29.983	33.620	1'45.031	241,6	11:43'48.756
17	26.581	14.884	30.153	33.542	1'45.160	241,6	11:45'33.916
18	29.411	15.211	31.424	3'19.852	4'35.898P	240,5	11:50'09.814
19	38.492	16.741	35.610	35.435	2'06.278P	210,0	11:52'16.092
20	26.960	15.006	29.804	33.554	1'45.324	240,0	11:54'01.416
21	**26.537**	14.884	**29.709**	33.415	**1'44.545**	241,6	11:55'45.961
22	26.584	14.960	29.886	**33.381**	1'44.811	242,1	11:57'30.772
23	32.962	17.716	37.360	38.858	2'06.896	189,2	11:59'37.668
24	27.093	14.922	29.750	33.409	1'45.174	**242,6**	12:01'22.842

9° 78 H. OKUBO (1'44.610)

Lap	Seg.1	Seg.2	Seg.3	Seg.4	Lap Time	km/h	Local Time
							11:00'13.217
1	36.242	15.944	32.237	35.048	1'59.471P	237,4	11:02'12.688
2	27.497	15.337	30.899	34.590	1'48.323	241,0	11:04'01.011
3	27.190	15.142	30.245	33.674	1'46.251	239,0	11:05'47.262
4	27.135	15.113	30.603	34.018	1'46.869	**241,6**	11:07'34.131
5	26.939	15.077	30.497	33.718	1'46.231	239,0	11:09'20.362
6	29.039	15.282	30.328	33.785	1'48.434	236,9	11:11'08.796
7	26.966	15.212	30.132	33.574	1'45.884	235,4	11:12'54.680
8	26.914	15.205	30.149	33.637	1'45.905	235,9	11:14'40.585
9	28.197	15.815	32.410	7'44.296	9'00.718P	231,0	11:23'41.303
10	35.969	15.398	30.377	33.908	1'55.652P	235,9	11:25'36.955
11	26.959	20.240	37.277	3'35.586	5'00.062P	162,6	11:30'37.017
12	34.351	15.372	30.682	34.256	1'54.661P	234,4	11:32'31.678
13	26.927	15.163	30.322	33.971	1'46.383	236,9	11:34'18.061
14	26.889	15.225	30.280	34.039	1'46.433	235,9	11:36'04.494
15	32.009	15.423	36.459	10'01.493	11'25.384P	235,9	11:47'29.878
16	40.058	16.748	30.962	**33.330**	2'01.098P	192,2	11:49'30.976
17	**26.466**	15.003	**29.705**	33.436	**1'44.610**	236,9	11:51'15.586
18	26.581	14.955	29.752	33.508	1'44.796	237,9	11:53'00.382
19	26.639	14.891	29.902	33.466	1'44.898	241,0	11:54'45.280
20	32.245	15.457	30.568	33.742	1'52.012	236,4	11:56'37.292
21	29.644	15.376	30.682	33.696	1'49.398	237,4	11:58'26.690
22	26.603	**14.889**	29.796	33.549	1'44.837	240,5	12:00'11.527

10° 99 P. JACOBSEN (1'44.665)

Lap	Seg.1	Seg.2	Seg.3	Seg.4	Lap Time	km/h	Local Time
							11:00'12.141
1	37.062	15.933	32.310	35.147	2'00.452P	237,9	11:02'12.593
2	27.286	15.448	30.867	34.557	1'48.158	242,1	11:04'00.751
3	26.981	15.262	30.220	33.835	1'46.298	239,5	11:05'47.049
4	27.103	15.128	30.652	36.213	1'49.096	**243,2**	11:07'36.145
5	26.584	15.167	29.942	33.583	1'45.276	238,5	11:09'21.421
6	27.288	15.139	30.111	7'29.981	8'42.519P	239,0	11:18'03.940
7	36.865	15.277	30.908	34.829	1'57.879P	236,9	11:20'01.819
8	26.699	15.050	29.924	33.624	1'45.297	238,5	11:21'47.116
9	28.630	15.373	30.365	33.753	1'48.121	237,9	11:23'35.237
10	**26.450**	15.168	30.146	33.707	1'45.471	239,5	11:25'20.708
11	27.511	16.141	31.312	7'51.662	9'06.626P	206,9	11:34'27.334
12	40.412	17.284	30.849	34.046	2'02.591P	230,5	11:36'29.925
13	26.809	15.112	30.124	33.720	1'45.765	239,0	11:38'15.690
14	26.994	16.247	31.190	7'00.735	8'15.166P	205,0	11:46'30.856
15	33.953	15.351	30.168	33.678	1'53.150P	237,4	11:48'24.006
16	26.624	15.061	29.952	33.415	1'45.052	237,4	11:50'09.058
17	26.657	15.050	29.824	33.323	1'44.854	237,4	11:51'53.912
18	26.522	15.084	30.921	33.674	1'46.201	239,0	11:53'40.113
19	26.674	15.072	29.862	33.466	1'45.074	237,9	11:55'25.187
20	26.520	**14.998**	29.785	33.522	1'44.825	239,0	11:57'10.012
21	26.614	15.032	**29.721**	33.298	**1'44.665**	239,5	11:58'54.677

20/10/2017 **P = Pits In/Out - C = Lap-Time Cancelled**

These data/results cannot be reproduced, stored and/or transmitted in whole or in part by any manner of electronic, mechanical, photocopying, recording, broadcasting or otherwise now known or herein after developed without the previous express consent by the copyright owner, except for reproduction in daily press and regular printed publications on sale to the public within 60 days of the event related to those data/results and always provided that copyright symbol appears together as follows below.
© DORNA WSBK ORGANIZATION Srl 2017

PIRELLI Official Tyre Supplier
TISSOT SWISS WATCHES SINCE 1853 Official Timekeeper

Spanish Round, 20-21-22 October 2017

World Supersport - Chronological Analysis Free Practice 1st Session

22	26.470	15.105	29.851	**33.239**	**1'44.665**	237,4	12:00'39.342

11° 32 S. MORAIS (1'44.691)

Lap	Seg.1	Seg.2	Seg.3	Seg.4	Lap Time	km/h	Local Time
							11:01'05.204
1	35.333	16.741	33.646	36.143	2'01.863P	230,5	11:03'07.067
2	27.810	15.730	31.652	34.658	1'49.850	234,9	11:04'56.917
3	27.164	15.277	30.395	34.363	1'47.199	239,0	11:06'44.116
4	27.220	15.332	31.206	34.801	1'48.559	234,9	11:08'32.675
5	28.279	15.006	30.990	34.442	1'48.717	241,0	11:10'21.392
6	26.649	14.986	30.203	33.844	1'45.682	241,0	11:12'07.074
7	26.697	15.903	31.627	33.914	1'48.141	189,5	11:13'55.215
8	26.572	15.015	30.252	33.852	1'45.691	238,5	11:15'40.906
9	26.749	15.011	30.065	33.961	1'45.786	240,0	11:17'26.692
10	27.525	15.512	30.545	10'16.390	11'29.972P	232,9	11:28'56.664
11	42.578	18.095	32.063	34.223	2'06.959P	208,0	11:31'03.623
12	27.011	15.073	30.069	33.644	1'45.797	240,0	11:32'49.420
13	26.903	15.372	33.088	7'42.107	8'57.470P	210,0	11:41'46.890
14	33.274	15.746	31.045	33.781	1'53.846P	219,1	11:43'40.736
15	26.712	15.023	30.000	33.685	1'45.420	240,5	11:45'26.156
16	26.534	14.962	30.035	33.631	1'45.162	240,0	11:47'11.318
17	26.444	15.051	29.934	4'00.419	5'11.848P	240,5	11:52'23.166
18	32.910	15.242	30.386	33.482	1'52.020P	236,4	11:54'15.186
19	26.654	14.886	29.788	33.642	1'44.970	241,6	11:56'00.156
20	**26.403**	**14.874**	**29.725**	33.805	1'44.807	**243,2**	11:57'44.963
21	27.714	15.013	30.385	33.434	1'46.546	241,6	11:59'31.509
22	26.596	14.918	29.755	**33.422**	**1'44.691**	242,1	12:01'16.200

12° 71 C. BERGMAN (1'44.746)

Lap	Seg.1	Seg.2	Seg.3	Seg.4	Lap Time	km/h	Local Time
							11:00'02.990
1	33.154	15.968	31.686	34.728	1'55.536P	233,4	11:01'58.526
2	27.876	15.393	30.682	34.335	1'48.286	235,4	11:03'46.812
3	27.638	15.254	30.610	34.034	1'47.536	237,9	11:05'34.348
4	27.051	15.223	30.381	33.826	1'46.481	236,9	11:07'20.829
5	27.288	15.112	30.253	33.760	1'46.413	236,4	11:09'07.242
6	26.754	15.348	30.217	33.783	1'46.102	235,9	11:10'53.344
7	26.992	15.419	30.427	33.635	1'46.473	234,9	11:12'39.817
8	27.900	15.579	31.633	8'12.769	9'27.881P	233,9	11:22'07.698
9	38.318	15.598	31.762	34.459	2'00.137P	234,9	11:24'07.835
10	27.206	15.387	30.660	33.847	1'47.100	235,4	11:25'54.935
11	26.989	15.315	30.272	33.910	1'46.486	235,4	11:27'41.421
12	26.834	15.233	30.509	33.799	1'46.375	236,4	11:29'27.796
13	28.752	15.312	30.690	33.828	1'48.582	236,4	11:31'16.378
14	27.005	15.282	30.450	10'06.912	11'19.649P	237,9	11:42'36.027
15	43.654	15.983	31.517	34.209	2'05.363P	230,5	11:44'41.390
16	26.674	15.113	30.020	33.338	1'45.145	237,4	11:46'26.535
17	26.751	15.238	30.394	34.320	1'46.703	237,9	11:48'13.238
18	26.561	15.020	29.938	33.421	1'44.940	239,0	11:49'58.178
19	29.482	15.341	30.822	3'28.005	4'43.650P	236,4	11:54'41.828
20	35.559	17.249	32.590	33.987	1'59.385P	204,2	11:56'41.213
21	**26.418**	**14.931**	30.272	33.343	1'44.964	**241,0**	11:58'26.177
22	26.525	15.004	**29.912**	**33.305**	**1'44.746**	239,5	12:00'10.923

13° 87 L. ZANETTI (1'44.853)

Lap	Seg.1	Seg.2	Seg.3	Seg.4	Lap Time	km/h	Local Time
							11:00'22.794
1	36.180	16.716	32.962	35.792	2'01.650P	230,5	11:02'24.444
2	28.244	16.003	31.504	34.542	1'50.293	233,4	11:04'14.737
3	27.677	15.723	30.805	34.105	1'48.310	236,4	11:06'03.047
4	26.952	15.504	30.278	34.183	1'46.917	236,9	11:07'49.964
5	26.957	15.478	30.281	33.883	1'46.599	235,4	11:09'36.563
6	27.084	15.505	30.381	33.809	1'46.779	235,4	11:11'23.342
7	29.600	16.208	33.444	12'36.119	13'55.371P	231,5	11:25'18.713
8	32.846	15.571	30.387	34.057	1'52.861P	236,9	11:27'11.574
9	26.850	15.333	30.388	33.797	1'46.368	237,4	11:28'57.942
10	43.116	17.593	32.383	34.240	2'07.332	224,9	11:31'05.274
11	26.698	15.362	30.019	33.673	1'45.752	236,9	11:32'51.026
12	26.729	15.199	30.108	33.718	1'45.754	240,0	11:34'36.780
13	27.310	15.390	30.517	10'43.467	11'56.684P	240,5	11:46'33.464
14	33.840	15.427	30.106	33.680	1'53.053P	237,4	11:48'26.517
15	26.511	15.073	30.129	33.675	1'45.388	242,1	11:50'11.905
16	28.611	15.724	31.220	1'36.907	2'52.462P	235,4	11:53'04.367
17	34.897	18.210	35.173	38.575	2'06.855P	233,9	11:55'11.222
18	26.659	15.028	**29.759**	33.407	**1'44.853**	241,6	11:56'56.075
19	26.648	15.090	29.824	**33.374**	1'44.936	**242,6**	11:58'41.011
20	**26.462**	**15.013**	29.881	33.514	1'44.870	241,6	12:00'25.881

14° 25 A. BALDOLINI (1'44.872)

Lap	Seg.1	Seg.2	Seg.3	Seg.4	Lap Time	km/h	Local Time
							11:00'19.509
1	34.860	16.277	32.594	35.822	1'59.553P	234,4	11:02'19.062
2	27.948	15.293	31.501	34.389	1'49.131	238,5	11:04'08.193
3	27.449	15.297	30.902	34.259	1'47.907	239,5	11:05'56.100
4	27.164	15.152	30.720	34.093	1'47.129	241,0	11:07'43.229
5	27.176	15.194	31.110	36.049	1'49.529	240,5	11:09'32.758
6	26.887	15.118	30.482	33.608	1'46.095	242,1	11:11'18.853
7	26.807	15.073	30.568	13'04.054	14'16.502P	244,2	11:25'35.355
8	31.335	15.503	32.333	37.062	1'56.233P	238,5	11:27'31.588
9	27.225	15.128	30.422	33.957	1'46.732	240,5	11:29'18.320
10	27.088	15.195	31.970	34.050	1'48.303	241,0	11:31'06.623
11	27.115	15.122	31.398	33.960	1'47.595	243,7	11:32'54.218
12	27.050	15.181	30.348	33.922	1'46.501	241,6	11:34'40.719
13	27.395	15.459	31.927	34.807	1'49.588	239,5	11:36'30.307
14	26.880	15.075	30.434	33.841	1'46.230	244,8	11:38'16.537
15	27.059	15.093	30.363	10'42.477	11'54.992P	243,2	11:50'11.529
16	37.183	16.551	34.800	37.902	2'06.436P	211,2	11:52'17.965
17	26.831	15.266	30.274	34.027	1'46.398	**245,3**	11:54'04.363
18	26.526	**14.934**	**30.018**	**33.394**	**1'44.872**	243,2	11:55'49.235
19	**26.501**	**14.934**	30.090	33.626	1'45.151	243,7	11:57'34.386
20	26.796	15.077	30.401	33.760	1'46.034	241,6	11:59'20.420

15° 81 L. STAPLEFORD (1'45.026)

Lap	Seg.1	Seg.2	Seg.3	Seg.4	Lap Time	km/h	Local Time
							11:00'11.987
1	34.557	15.970	32.493	35.332	1'58.352P	233,4	11:02'10.339
2	27.828	15.297	31.467	34.467	1'49.059	239,0	11:03'59.398
3	27.396	15.216	30.834	33.655	1'47.101	237,9	11:05'46.499
4	27.082	15.116	30.501	33.820	1'46.519	237,9	11:07'33.018
5	27.131	15.179	30.738	33.622	1'46.670	235,4	11:09'19.688
6	26.763	15.081	30.364	33.464	1'45.672	238,5	11:11'05.360
7	27.665	17.177	33.166	11'11.317	12'29.325P	172,7	11:23'34.685
8	37.107	15.311	30.957	34.191	1'57.566P	236,9	11:25'32.251
9	26.888	15.041	30.775	33.956	1'46.660	236,9	11:27'18.911
10	27.172	15.686	31.021	33.682	1'47.561	232,5	11:29'06.472
11	32.406	17.692	33.225	34.284	1'57.607	216,1	11:31'04.079
12	26.968	15.077	30.346	33.588	1'45.979	240,0	11:32'50.058
13	26.845	15.007	30.141	33.617	1'45.610	240,5	11:34'35.668
14	27.832	16.433	32.364	13'21.572	14'38.201P	210,4	11:49'13.869
15	35.689	15.374	31.435	33.748	1'56.246P	235,9	11:51'10.115
16	26.728	14.947	30.156	33.485	1'45.316	238,5	11:52'55.431
17	**26.614**	15.006	30.250	33.718	1'45.588	240,0	11:54'41.019
18	26.914	14.979	**30.009**	33.325	1'45.227	238,5	11:56'26.246
19	26.854	**14.923**	30.069	**33.180**	**1'45.026**	**241,6**	11:58'11.272
20	27.281	15.051	30.170	33.395	1'45.897	238,5	11:59'57.169
21	26.723	15.001	30.113	33.294	1'45.131	239,0	12:01'42.300

16° 4 G. REA (1'45.065)

Lap	Seg.1	Seg.2	Seg.3	Seg.4	Lap Time	km/h	Local Time

20/10/2017 **P = Pits In/Out - C = Lap-Time Cancelled**

These data/results cannot be reproduced, stored and/or transmitted in whole or in part by any manner of electronic, mechanical, photocopying, recording, broadcasting or otherwise now known or herein after developed without the previous express consent by the copyright owner, except for reproduction in daily press and regular printed publications on sale to the public within 60 days of the event related to those data/results and always provided that copyright symbol appears together as follows below.
© DORNA WSBK ORGANIZATION Srl 2017

PIRELLI Official Tyre Supplier

TISSOT SWISS WATCHES SINCE 1853 Official Timekeeper

SUPERSPORT FIM WORLD CHAMPIONSHIP

2.5

WorldSSP 102/12

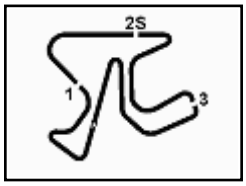

Spanish Round, 20-21-22 October 2017

World Supersport - Chronological Analysis Free Practice 1st Session

Jerez 4.423 m

							11:00'34.059
1	34.551	16.124	32.402	35.458	1'58.535P	231,0	11:02'32.594
2	28.316	15.456	31.220	34.273	1'49.265	234,4	11:04'21.859
3	27.792	15.281	30.486	34.777	1'48.336	235,4	11:06'10.195
4	27.047	15.307	30.391	34.106	1'46.851	234,4	11:07'57.046
5	27.127	15.211	30.250	33.748	1'46.336	234,9	11:09'43.382
6	26.846	15.248	30.178	33.921	1'46.193	234,4	11:11'29.575
7	26.974	15.313	30.302	33.853	1'46.442	235,4	11:13'16.017
8	28.246	15.701	32.741	13'01.494	14'18.182P	230,5	11:27'34.199
9	33.554	16.137	30.488	34.521	1'54.700P	235,9	11:29'28.899
10	26.918	15.256	30.363	33.793	1'46.330	234,4	11:31'15.229
11	26.823	15.239	30.118	33.578	1'45.758	235,4	11:33'00.987
12	26.757	15.223	30.059	33.918	1'45.957	**237,9**	11:34'46.944
13	28.308	15.452	31.138	34.526	1'49.424	235,4	11:36'36.368
14	31.326	15.314	30.521	34.123	1'51.284	235,4	11:38'27.652
15	26.680	15.146	30.241	33.901	1'45.968	236,4	11:40'13.620
16	27.352	15.401	31.915	8'20.375	9'35.043P	231,5	11:49'48.663
17	31.721	15.300	30.879	34.306	1'52.206P	232,9	11:51'40.869
18	26.685	**15.022**	30.050	33.636	1'45.393	235,4	11:53'26.262
19	28.154	15.745	31.237	34.913	1'50.049	214,9	11:55'16.311
20	**26.621**	15.083	**29.905**	**33.456**	**1'45.065**	235,4	11:57'01.376
21	29.913	16.185	30.421	33.831	1'50.350	232,5	11:58'51.726
22	26.635	15.135	30.097	33.502	1'45.369	235,9	12:00'37.095

17° 11 C. GAMARINO (1'45.089)

Lap	Seg.1	Seg.2	Seg.3	Seg.4	Lap Time	km/h	Local Time
							11:00'21.620
1	33.924	15.979	32.551	35.439	1'57.893P	233,9	11:02'19.513
2	28.626	15.675	31.734	34.518	1'50.553	239,5	11:04'10.066
3	27.448	15.380	31.094	34.007	1'47.929	236,4	11:05'57.995
4	26.979	15.106	30.896	33.876	1'46.857	**240,0**	11:07'44.852
5	27.036	15.172	30.593	33.749	1'46.550	235,4	11:09'31.402
6	26.898	15.242	30.290	33.572	1'46.002	236,9	11:11'17.404
7	29.582	15.289	31.045	33.988	1'49.904	235,4	11:13'07.308
8	30.278	15.552	31.176	8'26.090	9'43.096P	233,9	11:22'50.404
9	33.599	15.710	31.075	34.209	1'54.593P	232,5	11:24'44.997
10	27.124	15.270	30.538	33.753	1'46.685	234,9	11:26'31.682
11	26.841	15.173	30.436	33.691	1'46.141	234,9	11:28'17.823
12	30.387	15.807	30.946	33.830	1'50.970	233,9	11:30'08.793
13	27.079	15.211	30.295	33.759	1'46.344	235,9	11:31'55.137
14	26.798	15.282	30.302	33.753	1'46.135	236,4	11:33'41.272
15	26.795	15.167	30.104	33.773	1'45.839	235,4	11:35'27.111
16	30.349	16.391	31.033	13'21.148	14'38.921P	216,6	11:50'06.032
17	32.078	16.455	33.730	34.303	1'56.566P	164,8	11:52'02.598
18	**26.634**	**14.948**	30.453	33.310	1'45.345	239,0	11:53'47.943
19	26.780	15.052	**29.962**	**33.295**	**1'45.089**	238,5	11:55'33.032
20	26.742	15.047	29.981	33.405	1'45.175	237,9	11:57'18.207
21	26.650	15.104	30.025	33.435	1'45.214	239,5	11:59'03.421

18° 111 K. SMITH (1'45.294)

Lap	Seg.1	Seg.2	Seg.3	Seg.4	Lap Time	km/h	Local Time
							11:00'25.335
1	35.687	17.670	35.053	37.924	2'06.334P	170,8	11:02'31.669
2	30.608	17.843	33.437	36.584	1'58.472	164,0	11:04'30.141
3	29.222	17.091	32.797	36.295	1'55.405	169,5	11:06'25.546
4	29.076	16.859	33.193	35.718	1'54.846	173,5	11:08'20.392
5	29.057	16.911	32.418	36.225	1'54.611	182,1	11:10'15.003
6	28.323	15.617	31.525	3'51.535	5'07.000P	236,4	11:15'22.003
7	36.197	15.518	31.115	33.689	1'56.519P	237,4	11:17'18.522
8	27.135	**15.110**	30.309	34.462	1'47.016	237,4	11:19'05.538
9	27.130	15.303	30.332	4'09.838	5'22.603P	237,4	11:24'28.141
10	32.123	15.403	30.698	33.541	1'51.765P	236,9	11:26'19.906
11	26.828	15.114	**30.029**	**33.323**	**1'45.294**	237,9	11:28'05.200
12	28.439	15.199	30.528	33.711	1'47.877	**238,5**	11:29'53.077
13	**26.729**	15.120	30.184	33.641	1'45.674	236,4	11:31'38.751
14	26.789	15.381	31.163	18'35.904	19'49.237P	235,4	11:51'27.988
15	32.378	15.565	30.677	33.741	1'52.361P	236,4	11:53'20.349

19° 35 S. HILL (1'45.451)

Lap	Seg.1	Seg.2	Seg.3	Seg.4	Lap Time	km/h	Local Time
							11:01'57.783
1	34.709	15.814	33.645	40.238	2'04.406P	225,8	11:04'02.189
2	27.418	15.335	31.416	34.779	1'48.948	**238,5**	11:05'51.137
3	27.396	15.349	31.174	34.301	1'48.220	234,4	11:07'39.357
4	27.254	15.321	30.700	34.015	1'47.290	233,9	11:09'26.647
5	26.978	15.389	30.583	33.953	1'46.903	232,9	11:11'13.550
6	27.002	15.355	30.936	34.116	1'47.409	232,9	11:13'00.959
7	26.974	15.213	30.759	34.093	1'47.039	236,4	11:14'47.998
8	26.999	15.277	30.491	33.962	1'46.729	234,9	11:16'34.727
9	27.715	15.607	32.677	8'08.536	9'24.535P	228,1	11:25'59.262
10	31.945	15.863	32.448	34.829	1'55.085P	232,0	11:27'54.347
11	56.143	17.828	33.118	6'47.363	8'34.452P	188,9	11:36'28.799
12	38.797	15.632	31.090	35.091	2'00.610P	237,4	11:38'29.409
13	27.208	15.187	30.557	33.976	1'46.928	236,9	11:40'16.337
14	26.986	15.134	30.447	34.110	1'46.677	235,4	11:42'03.014
15	29.572	15.219	30.561	33.874	1'49.226	235,4	11:43'52.240
16	27.183	15.155	30.580	33.887	1'46.805	235,9	11:45'39.045
17	28.461	15.555	31.761	4'44.725	6'00.502P	233,4	11:51'39.547
18	30.896	19.811	36.853	33.864	2'01.424P	184,8	11:53'40.971
19	27.006	15.044	30.073	**33.431**	1'45.554	236,4	11:55'26.525
20	26.875	15.037	**29.953**	33.586	**1'45.451**	235,9	11:57'11.976
21	26.797	**14.978**	30.224	33.733	1'45.732	237,4	11:58'57.708
22	**26.737**	15.106	30.239	38.569	1'50.651	237,4	12:00'48.359

20° 47 R. HARTOG (1'45.608)

Lap	Seg.1	Seg.2	Seg.3	Seg.4	Lap Time	km/h	Local Time
							11:00'13.225
1	37.442	16.139	32.669	34.985	2'01.235P	233,4	11:02'14.460
2	27.840	15.323	31.594	34.593	1'49.350	239,5	11:04'03.810
3	27.592	15.184	31.145	34.163	1'48.084	239,5	11:05'51.894
4	27.354	15.294	31.151	34.312	1'48.111	**242,6**	11:07'40.005
5	27.467	15.208	30.822	33.938	1'47.435	239,5	11:09'27.440
6	26.980	15.182	30.570	33.945	1'46.677	237,9	11:11'14.117
7	26.861	15.075	30.488	33.878	1'46.302	241,0	11:13'00.419
8	27.126	15.301	30.788	33.985	1'47.200	237,9	11:14'47.619
9	26.868	15.174	33.177	34.113	1'49.332	239,0	11:16'36.951
10	27.059	15.108	30.785	34.235	1'47.187	239,5	11:18'24.138
11	26.808	15.105	30.420	33.683	1'46.016	239,5	11:20'10.154
12	29.591	15.382	31.623	12'21.402	13'37.998P	239,0	11:33'48.152
13	32.627	15.405	31.362	34.147	1'53.541P	237,9	11:35'41.693
14	27.085	15.061	30.421	34.089	1'46.656	239,5	11:37'28.349
15	26.957	15.231	30.416	34.099	1'46.703	237,9	11:39'15.052
16	26.840	15.161	30.454	34.068	1'46.523	239,5	11:41'01.575
17	27.191	15.119	31.080	34.413	1'47.803	240,5	11:42'49.378
18	27.147	15.823	31.528	7'16.418	8'30.916P	236,9	11:51'20.294
19	33.572	15.244	30.797	33.685	1'53.298P	237,9	11:53'13.592
20	26.699	15.134	30.425	33.621	1'45.879	239,5	11:54'59.471
21	**26.616**	15.023	30.695	33.606	1'45.940	240,5	11:56'45.411
22	26.736	14.961	**30.291**	33.649	1'45.637	**242,6**	11:58'31.048
23	26.739	**14.960**	30.399	**33.510**	**1'45.608**	242,1	12:00'16.656

21° 38 H. SOOMER (1'45.748)

Lap	Seg.1	Seg.2	Seg.3	Seg.4	Lap Time	km/h	Local Time
							11:00'20.881
1	33.872	16.007	32.738	35.701	1'58.318P	234,4	11:02'19.199
2	28.692	15.722	31.672	34.946	1'51.032	240,5	11:04'10.231
3	27.414	15.351	31.243	34.276	1'48.284	**241,6**	11:05'58.515
4	27.238	15.187	30.401	34.373	1'47.199	237,9	11:07'45.714

20/10/2017 **P = Pits In/Out - C = Lap-Time Cancelled**

These data/results cannot be reproduced, stored and/or transmitted in whole or in part by any manner of electronic, mechanical, photocopying, recording, broadcasting or otherwise now known or herein after developed without the previous express consent by the copyright owner, except for reproduction in daily press and regular printed publications on sale to the public within 60 days of the event related to those data/results and always provided that copyright symbol appears together as follows below.
© DORNA WSBK ORGANIZATION Srl 2017

PIRELLI Official Tyre Supplier
TISSOT SWISS WATCHES SINCE 1853 Official Timekeeper

SUPERSPORT FIM WORLD CHAMPIONSHIP

2.5

WorldSSP 102/12

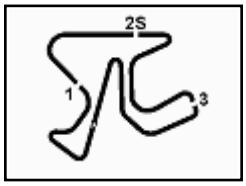

Spanish Round, 20-21-22 October 2017

World Supersport - Chronological Analysis Free Practice 1st Session

Jerez 4.423 m

5	27.005	15.100	30.141	33.684	1'45.930	**241,6**	11:09'31.644
6	27.112	15.209	30.659	6'17.525	7'30.505P	240,0	11:17'02.149
7	36.348	15.518	30.526	34.143	1'56.535P	236,4	11:18'58.684
8	27.148	15.348	30.207	33.695	1'46.398	235,9	11:20'45.082
9	27.069	15.194	30.178	33.851	1'46.292	235,4	11:22'31.374
10	27.138	15.289	30.200	33.678	1'46.305	236,4	11:24'17.679
11	27.254	15.284	30.479	5'35.030	6'48.047P	235,9	11:31'05.726
12	33.780	15.215	30.686	34.436	1'54.117P	235,4	11:32'59.843
13	27.264	15.290	30.268	34.212	1'47.034	236,9	11:34'46.877
14	26.875	15.161	30.430	4'46.613	5'59.079P	238,5	11:40'45.956
15	38.109	15.529	30.667	34.508	1'58.813P	235,9	11:42'44.769
16	27.555	15.352	30.662	34.017	1'47.586	234,9	11:44'32.355
17	27.273	15.217	30.268	33.892	1'46.650	236,4	11:46'19.005
18	27.077	15.212	30.137	33.831	1'46.257	236,9	11:48'05.262
19	27.220	15.179	30.865	2'55.674	4'08.938P	236,9	11:52'14.200
20	34.201	15.059	30.138	33.995	1'53.393P	237,4	11:54'07.593
21	26.862	**15.011**	31.413	34.350	1'47.636	239,5	11:55'55.229
22	27.026	15.108	30.215	**33.483**	1'45.832	237,9	11:57'41.061
23	26.997	15.036	**29.819**	33.896	**1'45.748**	239,0	11:59'26.809
24	**26.845**	15.095	30.406	33.978	1'46.324	239,0	12:01'13.133

22° 26 K. WATANABE (1'45.811)

Lap	Seg.1	Seg.2	Seg.3	Seg.4	Lap Time	km/h	Local Time
							11:00'53.602
1	34.327	16.303	32.692	35.780	1'59.102P	230,0	11:02'52.704
2	28.000	15.433	31.326	34.273	1'49.032	232,5	11:04'41.736
3	27.538	15.341	31.236	34.134	1'48.249	233,4	11:06'29.985
4	27.232	15.347	31.519	33.902	1'48.000	233,9	11:08'17.985
5	27.068	15.316	30.743	34.031	1'47.158	232,9	11:10'05.143
6	27.098	15.268	30.596	33.974	1'46.936	233,4	11:11'52.079
7	26.978	15.314	30.740	34.390	1'47.422	235,4	11:13'39.501
8	30.100	15.978	30.981	34.051	1'51.110	232,0	11:15'30.611
9	28.738	15.385	30.656	11'58.431	13'13.210P	235,4	11:28'43.821
10	41.250	17.939	33.096	34.250	2'06.535P	206,1	11:30'50.356
11	26.973	15.292	30.451	34.170	1'46.886	234,4	11:32'37.242
12	27.152	15.216	30.609	34.084	1'47.061	235,4	11:34'24.303
13	27.058	15.263	30.472	33.893	1'46.686	235,9	11:36'10.989
14	26.869	15.195	30.553	34.220	1'46.837	236,4	11:37'57.826
15	27.515	15.665	31.385	4'17.094	5'31.659P	231,5	11:43'29.485
16	40.958	17.849	32.580	34.127	2'05.514P	217,0	11:45'34.999
17	26.933	15.163	**30.213**	33.926	1'46.235	235,4	11:47'21.234
18	**26.681**	**15.102**	30.379	**33.649**	**1'45.811**	235,4	11:49'07.045
19	26.821	15.194	30.303	34.064	1'46.382	234,9	11:50'53.427
20	26.886	15.262	30.515	33.712	1'46.375	235,4	11:52'39.802
21	32.157	15.262	30.228	34.569	1'52.216	238,5	11:54'32.018
22	27.483	15.292	33.755	35.111	1'51.641	236,4	11:56'23.659
23	26.850	15.230	30.330	33.939	1'46.349	236,9	11:58'10.008
24	29.554	15.145	30.514	34.135	1'49.348	**239,0**	11:59'59.356
25	27.042	15.208	30.624	33.803	1'46.677	238,5	12:01'46.033

23° 63 Z. KHAIRUDDIN (1'45.835)

Lap	Seg.1	Seg.2	Seg.3	Seg.4	Lap Time	km/h	Local Time
							11:00'34.838
1	36.182	16.377	34.199	35.649	2'02.407P	232,5	11:02'37.245
2	27.995	15.470	31.605	34.409	1'49.479	236,4	11:04'26.724
3	27.419	15.460	31.044	34.215	1'48.138	236,4	11:06'14.862
4	27.355	15.581	31.484	34.054	1'48.474	235,9	11:08'03.336
5	27.329	15.378	30.562	34.116	1'47.385	236,9	11:09'50.721
6	27.410	15.454	30.517	34.134	1'47.515	234,9	11:11'38.236
7	31.070	16.021	32.644	6'59.427	8'19.162P	232,9	11:19'57.398
8	35.013	15.636	32.562	34.341	1'57.552P	233,9	11:21'54.950
9	27.237	15.400	30.678	34.090	1'47.405	234,4	11:23'42.355
10	27.338	15.470	30.623	34.136	1'47.567	233,9	11:25'29.922
11	30.126	17.069	32.071	6'45.227	8'04.493P	235,9	11:33'34.415
12	35.866	15.586	31.222	34.090	1'56.764P	235,4	11:35'31.179
13	27.177	15.246	30.598	34.131	1'47.152	236,9	11:37'18.331
14	27.506	15.338	30.533	34.278	1'47.655	236,4	11:39'05.986
15	27.227	15.460	30.732	34.137	1'47.556	235,4	11:40'53.542
16	30.247	15.736	31.530	10'14.360	11'31.873P	234,9	11:52'25.415
17	42.496	16.039	35.512	34.335	2'08.382P	228,6	11:54'33.797
18	**26.878**	15.403	32.261	36.804	1'51.346	235,4	11:56'25.143
19	26.948	**15.106**	**30.152**	**33.629**	**1'45.835**	**238,5**	11:58'10.978
20	29.354	15.475	31.495	34.411	1'50.735	**238,5**	12:00'01.713

24° 74 J. VAN SIKKELERUS (1'46.632)

Lap	Seg.1	Seg.2	Seg.3	Seg.4	Lap Time	km/h	Local Time
							11:00'05.983
1	34.655	16.705	33.986	36.587	2'01.933P	230,0	11:02'07.916
2	29.186	16.354	32.313	35.619	1'53.472	232,9	11:04'01.388
3	27.851	15.414	31.325	35.038	1'49.628	235,4	11:05'51.016
4	28.076	15.359	31.627	34.623	1'49.685	233,9	11:07'40.701
5	27.532	15.217	30.796	34.635	1'48.180	234,9	11:09'28.881
6	27.613	15.340	30.933	34.497	1'48.383	233,9	11:11'17.264
7	27.777	15.396	33.327	8'04.376	9'20.876P	233,9	11:20'38.140
8	36.500	15.922	32.761	35.059	2'00.242P	231,0	11:22'38.382
9	28.167	15.581	31.213	34.594	1'49.555	231,0	11:24'27.937
10	27.552	15.434	31.229	34.535	1'48.750	233,4	11:26'16.687
11	27.246	15.484	30.841	34.301	1'47.872	233,4	11:28'04.559
12	28.128	15.738	32.517	34.910	1'51.293	230,0	11:29'55.852
13	27.262	15.438	30.595	34.062	1'47.357	232,9	11:31'43.209
14	27.322	15.467	30.589	34.431	1'47.809	234,4	11:33'31.018
15	28.801	16.516	33.347	39.362	1'58.026	222,2	11:35'29.044
16	27.987	15.650	30.979	34.483	1'49.099	232,5	11:37'18.143
17	30.973	15.763	31.764	6'59.225	8'17.725P	232,0	11:45'35.868
18	34.161	15.589	31.166	34.606	1'55.522P	233,9	11:47'31.390
19	27.033	15.337	30.591	34.176	1'47.137	233,9	11:49'18.527
20	27.007	15.320	30.506	33.991	1'46.824	233,9	11:51'05.351
21	**26.899**	15.185	31.582	35.015	1'48.681	237,4	11:52'54.032
22	27.035	15.381	30.562	**33.915**	1'46.893	232,5	11:54'40.925
23	27.391	**15.170**	**30.241**	33.979	1'46.781	237,9	11:56'27.706
24	27.573	15.732	31.366	35.348	1'50.019	228,6	11:58'17.725
25	27.016	15.217	30.478	33.921	**1'46.632**	**238,5**	12:00'04.357

25° 56 P. SEBESTYÉN (1'46.833)

Lap	Seg.1	Seg.2	Seg.3	Seg.4	Lap Time	km/h	Local Time
							11:00'19.800
1					1'59.266P		11:02'19.066
2					1'51.067		11:04'10.133
3					1'49.137		11:05'59.270
4					1'48.831		11:07'48.101
5					8'37.227P		11:16'25.328
6					1'52.967P		11:18'18.295
7					3'04.292P		11:21'22.587
8	36.793	15.467	31.063	34.634	1'57.957P	231,0	11:23'20.544
9	27.376	15.355	31.033	34.398	1'48.162	231,5	11:25'08.706
10	27.500	15.484	30.885	34.391	1'48.260	230,0	11:26'56.966
11	27.327	15.526	30.749	34.345	1'47.947	229,1	11:28'44.913
12	27.224	15.458	30.829	34.574	1'48.085	231,0	11:30'32.998
13	28.037	15.721	31.726	8'46.880	10'02.364P	229,6	11:40'35.362
14	47.971	17.531	31.750	34.915	2'12.167P	**233,4**	11:42'47.529
15	27.278	15.246	30.405	**33.950**	1'46.879	232,5	11:44'34.408
16	29.718	15.326	30.820	34.369	1'50.233	232,5	11:46'24.641
17	**27.042**	**15.195**	30.572	34.100	1'46.909	232,9	11:48'11.550
18	27.046	15.283	30.452	34.052	**1'46.833**	232,0	11:49'58.383
19	30.777	15.604	**30.362**	57.419	2'14.162P	**233,4**	11:52'12.545
20	36.523	15.480	30.664	4'01.574	5'24.241P	232,5	11:57'36.786
21	33.655	15.362	33.335	34.778	1'57.130P	232,9	11:59'33.916
22	27.276	15.256	30.598	34.350	1'47.480	**233,4**	12:01'21.396

20/10/2017 **P = Pits In/Out - C = Lap-Time Cancelled**

These data/results cannot be reproduced, stored and/or transmitted in whole or in part by any manner of electronic, mechanical, photocopying, recording, broadcasting or otherwise now known or herein after developed without the previous express consent by the copyright owner, except for reproduction in daily press and regular printed publications on sale to the public within 60 days of the event related to those data/results and always provided that copyright symbol appears together as follows below.
© DORNA WSBK ORGANIZATION Srl 2017

PIRELLI Official Tyre Supplier
TISSOT SWISS WATCHES SINCE 1853 Official Timekeeper

SUPERSPORT FIM WORLD CHAMPIONSHIP

2.5

WorldSSP 102/12

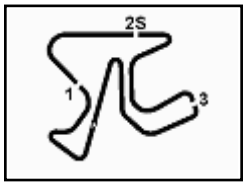

Spanish Round, 20-21-22 October 2017

World Supersport - Chronological Analysis Free Practice 1st Session

Jerez 4.423 m

26° 17 M. PONS (1'47.396)

Lap	Seg.1	Seg.2	Seg.3	Seg.4	Lap Time	km/h	Local Time
							11:00'22.413
1	34.787	16.399	33.667	37.006	2'01.859P	228,6	11:02'24.272
2	28.902	15.767	32.141	36.352	1'53.162	229,6	11:04'17.434
3	28.061	16.487	32.068	36.107	1'52.723	226,7	11:06'10.157
4	28.183	15.648	31.463	35.371	1'50.665	231,0	11:08'00.822
5	27.710	15.750	31.257	35.065	1'49.782	228,6	11:09'50.604
6	27.845	15.432	30.907	34.916	1'49.100	231,0	11:11'39.704
7	27.605	15.428	31.058	34.820	1'48.911	228,6	11:13'28.615
8	27.351	15.563	31.910	34.765	1'49.589	231,5	11:15'18.204
9	27.452	15.563	30.967	8'40.658	9'54.640P	228,1	11:25'12.844
10	38.962	15.594	30.976	34.741	2'00.273P	**232,5**	11:27'13.117
11	27.453	15.436	30.928	34.593	1'48.410	229,6	11:29'01.527
12	35.329	15.791	31.237	34.574	1'56.931	231,5	11:30'58.458
13	27.403	15.495	31.112	34.654	1'48.664	228,6	11:32'47.122
14	27.367	15.443	30.779	34.818	1'48.407	232,0	11:34'35.529
15	27.328	15.521	30.943	34.653	1'48.445	229,6	11:36'23.974
16	27.366	15.424	30.897	34.691	1'48.378	228,6	11:38'12.352
17	32.839	16.013	31.793	8'22.115	9'42.760P	230,5	11:47'55.112
18	33.896	15.760	31.060	34.678	1'55.394P	227,2	11:49'50.506
19	27.332	15.389	30.972	34.339	1'48.032	227,7	11:51'38.538
20	27.200	15.397	**30.550**	34.398	1'47.545	230,0	11:53'26.083
21	27.146	**15.264**	30.627	34.375	1'47.412	229,6	11:55'13.495
22	**26.938**	15.329	30.835	34.374	1'47.476	230,0	11:57'00.971
23	27.199	15.362	30.575	**34.260**	**1'47.396**	230,5	11:58'48.367
24	27.191	15.410	31.229	34.654	1'48.484	227,7	12:00'36.851

27° 83 L. EPIS (1'47.635)

Lap	Seg.1	Seg.2	Seg.3	Seg.4	Lap Time	km/h	Local Time
							11:00'43.064
1	32.390	16.909	34.308	36.699	2'00.306P	225,8	11:02'43.370
2	28.700	15.957	31.838	35.380	1'51.875	228,1	11:04'35.245
3	28.188	15.786	31.507	34.802	1'50.283	228,6	11:06'25.528
4	27.972	15.569	31.697	2'14.757	3'29.995P	231,0	11:09'55.523
5	32.375	15.733	31.907	34.819	1'54.834P	231,0	11:11'50.357
6	27.597	15.633	31.296	34.433	1'48.959	228,6	11:13'39.316
7	27.747	15.560	31.220	34.695	1'49.222	227,7	11:15'28.538
8	27.976	15.678	31.271	34.582	1'49.507	229,1	11:17'18.045
9	27.571	15.617	31.030	34.466	1'48.684	234,4	11:19'06.729
10	27.647	15.469	31.268	15'01.095	16'15.479P	233,4	11:35'22.208
11	34.796	17.808	31.251	34.669	1'58.524P	231,0	11:37'20.732
12	27.437	15.467	30.685	34.480	1'48.069	232,9	11:39'08.801
13	27.828	15.391	31.039	34.568	1'48.826	233,9	11:40'57.627
14	**27.161**	**15.270**	31.138	34.733	1'48.302	**235,4**	11:42'45.929
15	27.579	15.480	30.854	**34.275**	1'48.188	233,4	11:44'34.117
16	27.520	15.383	31.160	4'18.072	5'32.135P	233,4	11:50'06.252
17	32.431	16.297	33.610	35.108	1'57.446P	159,1	11:52'03.698
18	27.386	15.372	**30.552**	34.325	**1'47.635**	232,9	11:53'51.333

28° 88 K. COGHLAN (1'47.850)

Lap	Seg.1	Seg.2	Seg.3	Seg.4	Lap Time	km/h	Local Time
							11:00'03.410
1	34.147	16.247	33.394	35.580	1'59.368P	227,7	11:02'02.778
2	28.227	15.798	32.102	34.919	1'51.046	235,9	11:03'53.824
3	27.570	15.437	31.565	34.373	1'48.945	236,9	11:05'42.769
4	27.517	15.356	31.424	4'19.756	5'34.053P	234,9	11:11'16.822
5	37.231	16.098	33.305	34.511	2'01.145P	227,2	11:13'17.967
6	27.373	15.469	31.625	34.226	1'48.693	235,4	11:15'06.660
7	27.371	15.435	31.359	**34.100**	1'48.265	236,9	11:16'54.925
8	30.282	15.702	33.463	4'59.126	6'18.573P	233,4	11:23'13.498
9	38.084	15.699	31.995	42.295	2'08.073P	234,4	11:25'21.571
10	27.391	15.266	**31.087**	34.106	**1'47.850**	**237,9**	11:27'09.421
11	**27.222**	**15.240**	31.135	34.598	1'48.195	**237,9**	11:28'57.616

29° 97 M. SCHEIB (1'47.858)

Lap	Seg.1	Seg.2	Seg.3	Seg.4	Lap Time	km/h	Local Time
							11:00'47.431
1	36.672	17.495	34.203	37.758	2'06.128P	226,7	11:02'53.559
2	28.704	16.323	33.265	36.237	1'54.529	229,1	11:04'48.088
3	28.321	16.221	32.478	35.526	1'52.546	228,6	11:06'40.634
4	28.174	15.958	31.555	35.109	1'50.796	229,6	11:08'31.430
5	27.884	15.989	31.436	34.894	1'50.203	221,3	11:10'21.633
6	27.660	15.933	31.237	34.816	1'49.646	229,1	11:12'11.279
7	28.321	15.924	31.754	6'07.973	7'23.972P	229,1	11:19'35.251
8	37.093	16.482	32.642	35.347	2'01.564P	226,3	11:21'36.815
9	28.252	15.941	31.548	34.886	1'50.627	229,1	11:23'27.442
10	28.057	15.857	31.624	34.975	1'50.513	229,6	11:25'17.955
11	27.788	15.673	31.558	34.692	1'49.711	231,5	11:27'07.666
12	28.061	15.619	31.487	34.740	1'49.907	**234,9**	11:28'57.573
13	32.730	16.453	32.880	35.749	1'57.812	228,1	11:30'55.385
14	27.562	15.698	31.654	34.827	1'49.741	231,0	11:32'45.126
15	27.549	15.686	31.782	35.473	1'50.490	230,5	11:34'35.616
16	28.185	15.420	31.607	34.749	1'49.961	232,0	11:36'25.577
17	28.031	15.969	31.842	8'43.617	9'59.459P	229,6	11:46'25.036
18	35.005	16.028	32.266	35.350	1'58.649P	228,1	11:48'23.685
19	27.657	15.386	31.677	34.515	1'49.235	**234,9**	11:50'12.920
20	**27.323**	15.392	30.912	**34.231**	**1'47.858**	232,9	11:52'00.778
21	27.329	15.482	31.418	34.746	1'48.975	232,5	11:53'49.753
22	27.626	**15.285**	31.086	34.584	1'48.581	233,9	11:55'38.334
23	27.384	15.324	31.169	34.365	1'48.242	233,4	11:57'26.576
24	28.851	15.559	31.207	35.198	1'50.815	232,5	11:59'17.391
25	27.534	15.324	**30.891**	34.258	1'48.007	233,4	12:01'05.398

30° 10 N. CALERO (1'48.021)

Lap	Seg.1	Seg.2	Seg.3	Seg.4	Lap Time	km/h	Local Time
							11:00'04.467
1	33.343	16.195	32.581	35.875	1'57.994P	233,4	11:02'02.461
2	28.367	15.809	31.551	35.049	1'50.776	232,0	11:03'53.237
3	29.475	15.716	31.201	34.578	1'50.970	232,5	11:05'44.207
4	27.786	15.557	30.828	38.805	1'52.976	232,5	11:07'37.183
5	42.564	16.571	34.343	34.287	2'07.765	200,5	11:09'44.948
6	28.225	16.044	32.872	36.486	1'53.627	213,6	11:11'38.575
7	28.646	15.830	31.065	34.606	1'50.147	234,9	11:13'28.722
8	27.520	15.455	30.863	10'26.346	11'40.184P	**236,4**	11:25'08.906
9	33.356	15.990	31.833	47.331	2'08.510P	225,4	11:27'17.416
10	28.541	16.076	31.002	34.583	1'50.202	223,5	11:29'07.618
11	33.666	17.670	32.409	34.313	1'58.058	224,9	11:31'05.676
12	27.395	15.386	39.611	7'04.074	8'26.466P	235,4	11:39'32.142
13	34.761	15.809	33.649	36.238	2'00.457P	229,6	11:41'32.599
14	27.643	15.579	**30.714**	39.683	1'53.619	231,0	11:43'26.218
15	36.162	**15.355**	30.735	**34.095**	1'56.347	233,9	11:45'22.565
16	**27.078**	15.399	38.873	3'50.283	5'11.633P	232,9	11:50'34.198
17	33.081	16.903	35.473	35.575	2'01.032P	213,6	11:52'35.230
18	27.580	15.589	30.727	34.125	**1'48.021**	232,9	11:54'23.251
19	29.866	15.929	32.282	1'36.951	2'55.028P	223,5	11:57'18.279
20	32.441	15.954	33.091	38.884	2'00.370P	224,9	11:59'18.649
21	32.313	16.425	31.353	34.654	1'54.745	211,2	12:01'13.394

31° 69 X. CARDELUS (1'48.325)

Lap	Seg.1	Seg.2	Seg.3	Seg.4	Lap Time	km/h	Local Time
							11:00'22.071
1	37.909	16.612	34.503	36.437	2'05.461P	225,8	11:02'27.532
2	29.799	15.901	32.268	35.309	1'53.277	235,9	11:04'20.809
3	29.035	15.702	31.743	7'14.482	8'30.962P	239,0	11:12'51.771
4	40.699	15.798	32.513	35.044	2'04.054P	234,9	11:14'55.825
5	28.500	15.490	31.507	34.624	1'50.121	233,9	11:16'45.946
6	28.070	15.613	31.214	34.913	1'49.810	235,9	11:18'35.756

20/10/2017 **P = Pits In/Out - C = Lap-Time Cancelled**

These data/results cannot be reproduced, stored and/or transmitted in whole or in part by any manner of electronic, mechanical, photocopying, recording, broadcasting or otherwise now known or herein after developed without the previous express consent by the copyright owner, except for reproduction in daily press and regular printed publications on sale to the public within 60 days of the event related to those data/results and always provided that copyright symbol appears together as follows below.
© DORNA WSBK ORGANIZATION Srl 2017

PIRELLI Official Tyre Supplier
TISSOT SWISS WATCHES SINCE 1853 Official Timekeeper

Spanish Round, 20-21-22 October 2017

World Supersport - Chronological Analysis Free Practice 1st Session

7	31.109	15.877	31.776	7'04.337	8'23.099P	235,9	11:26'58.855
8	46.418	18.506	31.950	35.228	2'12.102P	237,4	11:29'10.957
9	30.644	17.525	32.907	34.520	1'55.596	232,0	11:31'06.553
10	27.788	15.285	31.388	**34.373**	1'48.834	242,1	11:32'55.387
11	27.922	15.328	31.248	34.683	1'49.181	239,5	11:34'44.568
12	27.694	15.486	31.405	34.628	1'49.213	239,0	11:36'33.781
13	31.362	15.801	32.412	12'20.094	13'39.669P	236,9	11:50'13.450
14	38.610	16.810	32.764	35.185	2'03.369P	219,1	11:52'16.819
15	27.682	15.303	31.420	34.703	1'49.108	239,0	11:54'05.927
16	27.866	15.294	31.492	34.719	1'49.371	239,0	11:55'55.298
17	27.999	15.338	31.352	34.775	1'49.464	239,0	11:57'44.762
18	31.117	15.444	31.187	34.674	1'52.422	241,0	11:59'37.184
19	**27.464**	**15.247**	**31.038**	34.576	**1'48.325**	**242,6**	12:01'25.509

32° 48 G. SCARCELLA (1'50.008)

Lap	Seg.1	Seg.2	Seg.3	Seg.4	Lap Time	km/h	Local Time
							11:00'13.603
1	37.342	16.747	33.923	37.271	2'05.283P	223,5	11:02'18.886
2	30.169	16.507	33.180	36.887	1'56.743	210,4	11:04'15.629
3	29.553	16.351	32.376	37.737	1'56.017	228,1	11:06'11.646
4	29.478	16.325	33.512	3'50.173	5'09.488P	228,6	11:11'21.134
5	39.265	16.536	32.667	36.219	2'04.687P	224,9	11:13'25.821
6	28.435	16.018	31.961	35.493	1'51.907	225,4	11:15'17.728
7	28.481	15.828	31.862	35.529	1'51.700	226,7	11:17'09.428
8	28.633	15.899	31.660	35.078	1'51.270	225,8	11:19'00.698
9	28.513	15.881	31.538	35.461	1'51.393	226,7	11:20'52.091
10	28.341	15.920	31.600	35.494	1'51.355	226,3	11:22'43.446
11	42.491	20.744	41.297	7'50.147	9'34.679P	97,0	11:32'18.125
12	37.417	16.071	32.941	35.574	2'02.003P	226,7	11:34'20.128
13	28.539	15.925	31.825	35.061	1'51.350	225,4	11:36'11.478
14	28.395	15.773	**31.358**	35.125	1'50.651	227,7	11:38'02.129
15	28.189	15.698	31.520	35.010	1'50.417	227,2	11:39'52.546
16	28.184	15.748	31.557	34.918	1'50.407	227,2	11:41'42.953
17	**27.937**	15.731	31.391	34.949	**1'50.008**	228,6	11:43'32.961
18	31.017	20.997	45.897	7'15.455	8'53.366P		11:52'26.327
19	39.032	15.915	31.726	35.357	2'02.030P	227,2	11:54'28.357
20	28.133	15.621	31.503	35.793	1'51.050	229,6	11:56'19.407
21	28.274	15.799	31.498	**34.864**	1'50.435	229,1	11:58'09.842
22	29.247	**15.617**	31.960	35.431	1'52.255	**231,0**	12:00'02.097

20/10/2017 **P = Pits In/Out - C = Lap-Time Cancelled**

These data/results cannot be reproduced, stored and/or transmitted in whole or in part by any manner of electronic, mechanical, photocopying, recording, broadcasting or otherwise now known or herein after developed without the previous express consent by the copyright owner, except for reproduction in daily press and regular printed publications on sale to the public within 60 days of the event related to those data/results and always provided that copyright symbol appears together as follows below.
© DORNA WSBK ORGANIZATION Srl 2017