SUPERSPORT FIM WORLD CHAMPIONSHIP

2.5

WorldSSP

102/11

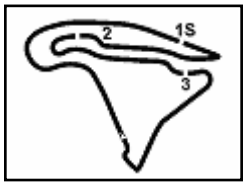

Magny-Cours 4.411 m

French Round, 29-30 September - 1 October 2017

World Supersport - Chronological Analysis Free Practice 1st Session

1° 144 L. MAHIAS (1'41.502)

Lap	Seg.1	Seg.2	Seg.3	Seg.4	Lap Time	km/h	Local Time
1		24.150	24.054	26.737		244,9	11:03'19.141
2	31.687	22.706	23.096	26.564	1'44.053	252,3	11:05'03.194
3	31.478	22.420	22.824	26.099	1'42.821	252,9	11:06'46.015
4	31.324	22.483	22.902	26.172	1'42.881	253,5	11:08'28.896
5	31.265	22.295	22.847	25.897	1'42.304	254,7	11:10'11.200
6	32.793	24.501	25.087	30.775	1'53.156P	238,9	11:12'04.356
7	11'43.075	26.538	23.329	26.244	12'59.186P	247,7	11:25'03.542
8	31.366	22.362	22.873	26.063	1'42.664	253,5	11:26'46.206
9	31.402	22.309	22.929	26.043	1'42.683	254,1	11:28'28.889
10	31.553	24.014	28.131	30.564	1'54.262CP	252,9	11:30'23.151
11	11'18.933	23.038	23.298	26.209	12'31.478P	246,6	11:42'54.629
12	31.452	22.517	22.939	26.152	1'43.060	251,2	11:44'37.689
13	31.238	22.615	22.995	26.047	1'42.895	252,3	11:46'20.584
14	31.540	22.435	22.850	25.870	1'42.695	251,2	11:48'03.279
15	33.159	25.113	24.367	29.198	1'51.837P	211,4	11:49'55.116
16	5'15.374	23.121	22.855	25.969	6'27.319P	246,0	11:56'22.435
17	30.942	**22.252**	22.810	**25.704**	1'41.708	252,3	11:58'04.143
18	**30.892**	22.292	**22.560**	25.758	**1'41.502**	**259,6**	11:59'45.645
19	31.069	22.266	22.761	30.563	1'46.659	252,3	12:01'32.304

2° 1 K. SOFUOGLU (1'42.101)

Lap	Seg.1	Seg.2	Seg.3	Seg.4	Lap Time	km/h	Local Time
1		24.478	24.643	27.122		248,3	11:01'54.698
2	31.903	22.979	23.638	26.570	1'45.090	254,7	11:03'39.788
3	31.626	22.873	23.395	26.421	1'44.315	255,3	11:05'24.103
4	31.457	22.633	23.098	26.614	1'43.802	255,3	11:07'07.905
5	31.348	22.402	23.030	26.181	1'42.961	255,3	11:08'50.866
6	31.290	22.584	23.060	28.833	1'45.767P	254,7	11:10'36.633
7	9'21.372	23.153	23.438	26.591	10'34.554P	250,0	11:21'11.187
8	31.388	22.784	23.026	26.216	1'43.414	254,7	11:22'54.601
9	31.449	22.500	23.107	26.181	1'43.237	254,7	11:24'37.838
10	31.241	26.244	23.306	28.563	1'49.354P	254,7	11:26'27.192
11	8'43.219	22.808	23.403	26.253	9'55.683P	250,6	11:36'22.875
12	31.410	22.560	23.082	26.163	1'43.215	255,9	11:38'06.090
13	31.334	22.527	23.044	26.093	1'42.998	255,3	11:39'49.088
14	**31.208**	22.491	23.119	26.256	1'43.074	**256,5**	11:41'32.162
15	31.407	22.519	23.104	28.598	1'45.628P	254,7	11:43'17.790
16	6'08.820	22.827	23.191	26.088	7'20.926P	250,6	11:50'38.716
17	31.312	22.287	22.955	26.087	1'42.641	252,9	11:52'21.357
18	31.357	22.355	22.958	28.060	1'44.730P	254,1	11:54'06.087
19	1'48.738	23.838	23.256	26.507	3'02.339P	249,4	11:57'08.426
20	31.303	22.710	26.835	26.567	1'47.415	255,9	11:58'55.841
21	31.226	**22.280**	**22.706**	**25.889**	**1'42.101**	255,3	12:00'37.942

3° 64 F. CARICASULO (1'42.141)

Lap	Seg.1	Seg.2	Seg.3	Seg.4	Lap Time	km/h	Local Time
1		24.945	25.532	28.488		236,3	11:02'14.896
2	33.117	23.298	24.863	27.261	1'48.539	254,1	11:04'03.435
3	32.219	23.140	23.962	26.696	1'46.017	250,6	11:05'49.452
4	31.979	22.891	24.175	26.464	1'45.509	253,5	11:07'34.961
5	31.676	22.574	23.434	26.293	1'43.977	256,5	11:09'18.938
6	31.777	25.233	23.545	29.720	1'50.275P	252,3	11:11'09.213
7	5'44.952	23.628	23.778	26.212	6'58.570P	250,6	11:18'07.783
8	31.595	22.864	23.486	26.142	1'44.087	254,7	11:19'51.870
9	31.989	22.879	23.452	26.297	1'44.617	251,2	11:21'36.487
10	31.581	22.942	23.298	26.127	1'43.948	244,9	11:23'20.435
11	31.642	22.621	23.321	26.066	1'43.650	252,3	11:25'04.085
12	31.346	22.641	23.021	26.207	1'43.215	251,2	11:26'47.300
13	31.261	**22.304**	23.287	29.514	1'46.366P	254,7	11:28'33.666
14	8'09.109	23.291	23.713	26.532	9'22.645P	248,3	11:37'56.311
15	31.736	22.786	23.024	26.331	1'43.877	251,2	11:39'40.188
16	31.453	22.651	23.118	26.365	1'43.587	252,9	11:41'23.775
17	31.387	22.536	23.462	26.156	1'43.541	**259,0**	11:43'07.316
18	31.497	22.402	23.199	29.943	1'47.041P	252,3	11:44'54.357
19	6'32.583	23.695	23.764	26.209	7'46.251P	233,8	11:52'40.608
20	**31.208**	22.397	**22.749**	25.787	**1'42.141**	252,9	11:54'22.749
21	31.210	22.265	22.993	25.870	1'42.338	253,5	11:56'05.087
22	31.224	22.392	23.345	**25.739**	1'42.700	255,9	11:57'47.787
23	31.407	22.407	22.934	26.145	1'42.893	252,9	11:59'30.680
24	31.383	22.556	23.025	26.237	1'43.201	253,5	12:01'13.881

4° 99 P. JACOBSEN (1'42.157)

Lap	Seg.1	Seg.2	Seg.3	Seg.4	Lap Time	km/h	Local Time
1		25.196	25.032	31.260		226,4	11:02'07.451
2	1'10.561	24.024	24.097	26.908	2'25.590P	251,7	11:04'33.041
3	32.177	22.957	23.407	26.396	1'44.937	251,2	11:06'17.978
4	32.015	22.600	23.305	26.078	1'43.998	252,3	11:08'01.976
5	31.872	22.810	23.503	26.109	1'44.294	254,7	11:09'46.270
6	31.645	22.478	23.690	25.975	1'43.788	255,9	11:11'30.058
7	31.225	22.531	23.011	26.171	1'42.938	254,7	11:13'12.996
8	31.794	22.851	23.324	26.082	1'44.051	251,7	11:14'57.047
9	31.385	22.611	23.000	25.980	1'42.976	252,9	11:16'40.023
10	32.188	22.971	23.525	29.461	1'48.145P	248,8	11:18'28.168
11	8'46.501	27.837	23.986	26.295	10'04.619P	248,8	11:28'32.787
12	31.300	22.647	23.135	25.878	1'42.960	254,7	11:30'15.747
13	31.203	**22.459**	23.033	26.089	1'42.784	254,7	11:31'58.531
14	32.066	23.189	24.144	29.571	1'48.970P	250,0	11:33'47.501
15	7'05.060	24.859	23.680	26.288	8'19.887P	252,3	11:42'07.388
16	31.486	22.600	23.427	26.022	1'43.535	251,7	11:43'50.923
17	32.566	23.372	23.609	28.917	1'48.464P	253,5	11:45'39.387
18	7'59.321	23.645	23.483	26.115	9'12.564P	250,0	11:54'51.951
19	**30.968**	22.461	22.930	**25.868**	1'42.227	252,9	11:56'34.178
20	30.986	22.484	**22.742**	25.945	**1'42.157**	**257,1**	11:58'16.335
21	31.746	22.683	23.482	26.183	1'44.094	254,7	12:00'00.429

5° 66 N. TUULI (1'42.161)

Lap	Seg.1	Seg.2	Seg.3	Seg.4	Lap Time	km/h	Local Time
1		26.271	25.953	28.244		214,3	11:02'26.793
2	32.198	23.656	24.006	26.816	1'46.676	257,1	11:04'13.469
3	31.765	22.991	23.939	26.640	1'45.335	257,8	11:05'58.804
4	31.337	23.103	23.575	26.509	1'44.524	256,5	11:07'43.328
5	31.329	23.047	23.227	26.490	1'44.093	254,1	11:09'27.421
6	31.349	22.690	23.245	26.276	1'43.560	255,9	11:11'10.981
7	31.257	22.933	23.207	26.126	1'43.523	**259,0**	11:12'54.504
8	31.195	22.528	23.121	26.276	1'43.120	257,1	11:14'37.624
9	31.490	22.631	23.237	26.234	1'43.592	253,5	11:16'21.216
10	31.459	22.539	23.043	26.438	1'43.479	253,5	11:18'04.695
11	32.858	26.210	24.590	31.839	1'55.497P	229,3	11:20'00.192
12	12'23.550	24.920	24.354	26.948	13'39.772P	221,8	11:33'39.964
13	31.663	22.865	23.489	26.612	1'44.629	251,2	11:35'24.593
14	31.604	24.648	23.893	26.499	1'46.644	252,3	11:37'11.237
15	31.346	22.723	23.526	26.312	1'43.907	255,3	11:38'55.144
16	31.341	22.751	23.247	26.261	1'43.600	253,5	11:40'38.744
17	31.447	22.682	23.217	26.421	1'43.767	253,5	11:42'22.511
18	31.325	22.443	23.110	26.281	1'43.159	252,9	11:44'05.670
19	31.398	22.558	23.300	29.175	1'46.431P	252,9	11:45'52.101
20	5'49.716	24.945	24.643	29.260	7'08.564P	181,2	11:53'00.665
21	31.433	22.697	23.138	26.093	1'43.361	254,1	11:54'44.026
22	**30.742**	22.495	**22.924**	26.000	**1'42.161**	**259,0**	11:56'26.187
23	31.184	**22.401**	22.966	**25.962**	1'42.513	254,7	11:58'08.700
24	31.123	22.617	23.025	26.387	1'43.152	255,3	11:59'51.852
25	31.174	22.476	23.674	35.104	1'52.428CP	255,3	12:01'44.280

6° 16 J. CLUZEL (1'42.392)

Lap	Seg.1	Seg.2	Seg.3	Seg.4	Lap Time	km/h	Local Time
1		25.621	24.946	27.197		225,0	11:03'11.552

29/09/2017 **P = Pits In/Out - C = Lap-Time Cancelled**

These data/results cannot be reproduced, stored and/or transmitted in whole or in part by any manner of electronic, mechanical, photocopying, recording, broadcasting or otherwise now known or herein after developed without the previous express consent by the copyright owner, except for reproduction in daily press and regular printed publications on sale to the public within 60 days of the event related to those data/results and always provided that copyright symbol appears together as follows below.
© DORNA WSBK ORGANIZATION Srl 2017

PIRELLI Official Tyre Supplier
TISSOT SWISS WATCHES SINCE 1853 Official Timekeeper

SUPERSPORT FIM WORLD CHAMPIONSHIP

2.5

WorldSSP

102/11

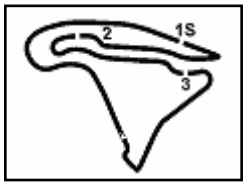

Magny-Cours 4.411 m

French Round, 29-30 September - 1 October 2017

World Supersport - Chronological Analysis Free Practice 1st Session

2	32.228	23.231	23.782	26.846	1'46.087	254,7	11:04'57.639
3	31.809	23.062	23.370	26.335	1'44.576	252,9	11:06'42.215
4	31.568	22.811	23.353	26.295	1'44.027	255,9	11:08'26.242
5	31.481	22.691	23.319	26.467	1'43.958	250,0	11:10'10.200
6	33.102	23.166	23.828	29.700	1'49.796P	252,3	11:11'59.996
7	10'06.782	24.728	23.732	26.975	11'22.217P	215,6	11:23'22.213
8	31.542	22.734	23.203	26.238	1'43.717	256,5	11:25'05.930
9	31.452	22.601	23.045	27.244	1'44.342	257,1	11:26'50.272
10	31.347	22.589	23.158	26.139	1'43.233	257,1	11:28'33.505
11	31.291	22.843	23.144	26.140	1'43.418	256,5	11:30'16.923
12	31.268	24.878	23.652	28.751	1'48.549P	256,5	11:32'05.472
13	5'55.486	23.320	23.498	26.457	7'08.761P	244,3	11:39'14.233
14	31.291	22.634	23.059	25.961	1'42.945	255,3	11:40'57.178
15	31.272	**22.341**	23.110	26.010	1'42.733	257,1	11:42'39.911
16	31.210	22.456	**22.916**	26.053	1'42.635	256,5	11:44'22.546
17	31.385	23.441	23.890	29.423	1'48.139P	242,7	11:46'10.685
18	5'31.736	25.697	24.957	29.380	6'51.770P	180,0	11:53'02.455
19	31.206	22.694	23.609	26.598	1'44.107	257,1	11:54'46.562
20	31.175	22.554	23.038	25.997	1'42.764	257,8	11:56'29.326
21	31.331	22.377	23.031	26.067	1'42.806	258,4	11:58'12.132
22	**31.099**	22.371	22.971	**25.951**	**1'42.392**	**259,0**	11:59'54.524
23	31.110	22.399	23.082	29.309	1'45.900P	257,1	12:01'40.424

7° 65 M. CANDUCCI (1'42.421)

Lap	Seg.1	Seg.2	Seg.3	Seg.4	Lap Time	km/h	Local Time
1		25.901	26.902	28.107		225,9	11:02'12.921
2	33.050	24.299	25.773	27.303	1'50.425	246,6	11:04'03.346
3	32.498	23.887	24.059	26.821	1'47.265	242,2	11:05'50.611
4	31.821	23.546	24.159	27.209	1'46.735	249,4	11:07'37.346
5	31.717	23.178	23.737	26.417	1'45.049	251,2	11:09'22.395
6	31.517	25.539	23.880	26.816	1'47.752	251,2	11:11'10.147
7	31.694	23.169	23.599	26.330	1'44.792	252,3	11:12'54.939
8	31.399	22.831	23.485	26.467	1'44.182	**255,3**	11:14'39.121
9	31.709	23.243	23.489	26.705	1'45.146	253,5	11:16'24.267
10	31.770	23.231	23.637	27.828	1'46.466	252,9	11:18'10.733
11	31.571	22.920	23.586	26.513	1'44.590	254,1	11:19'55.323
12	31.742	23.211	23.664	30.401	1'49.018P	249,4	11:21'44.341
13	9'29.108	23.036	23.890	26.928	10'42.962P	249,4	11:32'27.303
14	31.786	23.014	23.545	26.493	1'44.838	252,9	11:34'12.141
15	31.886	22.736	23.636	26.264	1'44.522	253,5	11:35'56.663
16	31.652	22.744	23.610	26.435	1'44.441	252,9	11:37'41.104
17	31.548	24.973	24.249	26.494	1'47.264	254,7	11:39'28.368
18	31.987	23.346	24.351	29.483	1'49.167P	252,3	11:41'17.535
19	6'42.064	23.190	23.518	26.302	7'55.074P	250,0	11:49'12.609
20	31.313	22.688	22.996	26.517	1'43.514	254,1	11:50'56.123
21	31.544	23.363	23.575	26.333	1'44.815	253,5	11:52'40.938
22	31.051	**22.474**	**22.981**	**25.915**	**1'42.421**	252,9	11:54'23.359
23	31.258	22.633	23.099	25.948	1'42.938	252,9	11:56'06.297
24	**31.047**	22.619	23.109	25.987	1'42.762	254,1	11:57'49.059
25	31.150	23.494	24.228	26.239	1'45.111C	242,7	11:59'34.170
26	31.307	22.767	23.094	26.087	1'43.255	251,7	12:01'17.425

8° 87 L. ZANETTI (1'42.628)

Lap	Seg.1	Seg.2	Seg.3	Seg.4	Lap Time	km/h	Local Time
1		26.337	25.667	27.585		213,0	11:02'29.998
2	32.608	23.523	24.151	26.436	1'46.718	254,1	11:04'16.716
3	31.969	22.938	23.739	26.616	1'45.262	255,9	11:06'01.978
4	32.773	24.375	24.853	27.560	1'49.561C	257,8	11:07'51.539
5	31.733	22.938	23.432	26.329	1'44.432	254,7	11:09'35.971
6	31.647	22.925	23.213	26.821	1'44.606	255,3	11:11'20.577
7	32.700	24.840	24.970	31.463	1'53.973P	244,3	11:13'14.550
8	13'29.859	26.101	30.788	28.180	14'54.928P	239,5	11:28'09.478
9	31.770	30.443	24.112	27.122	1'53.447	251,7	11:30'02.925
10	31.494	22.676	23.410	26.196	1'43.776	256,5	11:31'46.701
11	35.245	27.083	24.471	27.633	1'54.432	212,2	11:33'41.133
12	31.404	22.733	23.299	26.374	1'43.810	**259,0**	11:35'24.943
13	31.564	23.017	23.602	26.232	1'44.415	257,1	11:37'09.358
14	34.014	23.634	24.523	28.983	1'51.154P	239,5	11:39'00.512
15	10'38.867	22.979	23.610	25.959	11'51.415P	251,2	11:50'51.927
16	31.326	22.602	**22.887**	**25.813**	**1'42.628**	255,9	11:52'34.555
17	31.861	25.278	24.263	27.705	1'49.107	251,7	11:54'23.662
18	31.263	22.677	23.047	25.890	1'42.877	258,4	11:56'06.539
19	**31.225**	**22.589**	22.968	25.902	1'42.684	258,4	11:57'49.223
20	31.354	23.494	27.625	31.887	1'54.360	255,9	11:59'43.583
21	31.467	22.619	23.118	25.869	1'43.073	255,9	12:01'26.656

9° 32 S. MORAIS (1'42.647)

Lap	Seg.1	Seg.2	Seg.3	Seg.4	Lap Time	km/h	Local Time
1		26.506	25.810	28.674		213,9	11:03'15.161
2	32.967	23.912	24.362	27.267	1'48.508	251,2	11:05'03.669
3	31.807	23.260	23.708	26.769	1'45.544	253,5	11:06'49.213
4	31.815	22.963	23.466	26.677	1'44.921	253,5	11:08'34.134
5	31.534	22.852	23.454	26.345	1'44.185	255,9	11:10'18.319
6	31.558	22.768	23.368	26.465	1'44.159	255,9	11:12'02.478
7	31.490	22.778	23.520	26.158	1'43.946	255,9	11:13'46.424
8	31.719	23.876	23.962	30.181	1'49.738P	253,5	11:15'36.162
9	6'56.506	23.439	23.684	26.648	8'10.277P	243,8	11:23'46.439
10	31.433	22.654	23.306	26.349	1'43.742	255,9	11:25'30.181
11	31.567	22.621	23.344	26.153	1'43.685	255,3	11:27'13.866
12	31.359	22.545	23.383	26.336	1'43.623	257,1	11:28'57.489
13	31.470	22.746	23.315	26.302	1'43.833	254,1	11:30'41.322
14	31.596	22.974	25.342	27.281	1'47.193	255,3	11:32'28.515
15	31.345	22.837	23.339	32.770	1'50.291P	**257,8**	11:34'18.806
16	7'45.852	23.182	23.369	26.293	8'58.696P	255,9	11:43'17.502
17	31.192	22.602	23.003	26.347	1'43.144	254,7	11:45'00.646
18	31.185	22.506	23.038	26.214	1'42.943	255,9	11:46'43.589
19	31.133	**22.457**	23.083	**25.974**	**1'42.647**	256,5	11:48'26.236
20	31.864	23.257	23.389	29.642	1'48.152P	254,1	11:50'14.388
21	4'39.179	27.731	24.631	28.109	5'59.650P	205,3	11:56'14.038
22	31.153	22.666	24.407	27.795	1'46.021C	255,3	11:58'00.059
23	**31.050**	22.541	**22.961**	26.281	1'42.833	255,9	11:59'42.892
24	31.307	23.378	28.606	32.856	1'56.147P	255,9	12:01'39.039

10° 111 K. SMITH (1'42.675)

Lap	Seg.1	Seg.2	Seg.3	Seg.4	Lap Time	km/h	Local Time
1		26.293	25.125	27.717		221,8	11:02'10.888
2	32.605	23.860	24.038	26.575	1'47.078	246,6	11:03'57.966
3	31.734	23.079	23.613	26.468	1'44.894	254,7	11:05'42.860
4	31.653	22.760	23.297	26.196	1'43.906	254,7	11:07'26.766
5	31.472	22.837	23.445	27.209	1'44.963	253,5	11:09'11.729
6	31.352	22.661	23.257	26.041	1'43.311	**255,9**	11:10'55.040
7	**31.235**	22.522	23.089	26.483	1'43.329	255,3	11:12'38.369
8	32.068	23.401	23.842	30.099	1'49.410P	246,0	11:14'27.779
9	12'12.603	23.983	23.793	26.486	13'26.865P	229,8	11:27'54.644
10	31.586	22.818	23.393	25.915	1'43.712	254,1	11:29'38.356
11	31.484	22.623	23.350	26.071	1'43.528	251,2	11:31'21.884
12	31.457	22.526	23.048	26.170	1'43.201	254,7	11:33'05.085
13	31.418	22.661	23.195	26.164	1'43.438	253,5	11:34'48.523
14	31.367	22.657	23.159	26.229	1'43.412	254,7	11:36'31.935
15	31.981	23.816	24.199	30.419	1'50.415P	241,6	11:38'22.350
16	11'15.247	23.313	23.523	26.399	12'28.482P	247,1	11:50'50.832
17	31.358	22.587	22.906	**25.830**	1'42.681	252,3	11:52'33.513
18	32.786	22.821	23.273	25.973	1'44.853	244,9	11:54'18.366
19	31.416	22.571	23.048	25.903	1'42.938	252,9	11:56'01.304
20	31.336	**22.363**	23.002	26.003	1'42.704	254,1	11:57'44.008
21	31.324	22.501	22.989	26.011	1'42.825	254,1	11:59'26.833
22	31.391	22.440	**22.827**	26.017	**1'42.675**	254,1	12:01'09.508

11° 81 L. STAPLEFORD (1'42.677)

29/09/2017 **P = Pits In/Out - C = Lap-Time Cancelled**

These data/results cannot be reproduced, stored and/or transmitted in whole or in part by any manner of electronic, mechanical, photocopying, recording, broadcasting or otherwise now known or herein after developed without the previous express consent by the copyright owner, except for reproduction in daily press and regular printed publications on sale to the public within 60 days of the event related to those data/results and always provided that copyright symbol appears together as follows below.
© DORNA WSBK ORGANIZATION Srl 2017

PIRELLI Official Tyre Supplier

TISSOT SWISS WATCHES SINCE 1853 Official Timekeeper

SUPERSPORT FIM WORLD CHAMPIONSHIP

2.5

WorldSSP

102/11

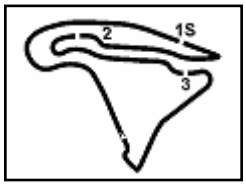

Magny-Cours 4.411 m

French Round, 29-30 September - 1 October 2017

World Supersport - Chronological Analysis Free Practice 1st Session

Lap	Seg.1	Seg.2	Seg.3	Seg.4	Lap Time	km/h	Local Time
1		25.361	25.323	27.813		222,7	11:02'02.886
2	32.620	23.932	24.259	26.792	1'47.603	241,6	11:03'50.489
3	31.742	23.561	23.822	26.763	1'45.888	234,3	11:05'36.377
4	31.620	23.421	23.836	26.715	1'45.592	240,5	11:07'21.969
5	31.839	23.336	23.766	26.609	1'45.550	239,5	11:09'07.519
6	31.377	23.046	23.704	26.418	1'44.545	246,0	11:10'52.064
7	31.433	22.848	23.593	26.302	1'44.176	250,6	11:12'36.240
8	31.400	22.668	23.481	26.297	1'43.846	250,6	11:14'20.086
9	31.443	22.853	23.700	30.078	1'48.074P	243,2	11:16'08.160
10	5'55.491	24.343	23.829	32.334	7'15.997P	227,4	11:23'24.157
11	31.798	22.755	23.542	26.373	1'44.468	247,1	11:25'08.625
12	31.490	22.719	23.432	26.285	1'43.926	248,8	11:26'52.551
13	31.437	22.723	23.240	26.061	1'43.461	250,6	11:28'36.012
14	31.388	22.784	23.228	26.412	1'43.812	249,4	11:30'19.824
15	31.743	23.116	23.781	26.765	1'45.405	247,1	11:32'05.229
16	31.859	24.086	25.729	32.486	1'54.160P	245,5	11:33'59.389
17	6'23.461	23.752	23.866	26.548	7'37.627P	237,9	11:41'37.016
18	31.669	22.740	23.532	29.205	1'47.146P	**252,3**	11:43'24.162
19	6'57.941	24.157	23.825	26.339	8'12.262P	234,3	11:51'36.424
20	31.450	22.535	23.277	26.021	1'43.283	250,6	11:53'19.707
21	31.481	22.623	23.176	26.073	1'43.353	**252,3**	11:55'03.060
22	31.337	22.533	23.077	**25.926**	1'42.873	251,2	11:56'45.933
23	31.206	**22.396**	**22.996**	26.079	**1'42.677**	251,2	11:58'28.610
24	**31.189**	22.559	23.039	26.148	1'42.935	241,6	12:00'11.545

12° 61 A. ZACCONE (1'42.713)

Lap	Seg.1	Seg.2	Seg.3	Seg.4	Lap Time	km/h	Local Time
1		25.414	24.987	30.317		241,1	11:02'09.188
2	5'42.960	24.944	24.831	27.492	7'00.227P	240,0	11:09'09.415
3	32.513	23.500	23.826	26.545	1'46.384	250,0	11:10'55.799
4	31.751	23.051	23.464	26.292	1'44.558	252,9	11:12'40.357
5	31.460	23.095	23.395	26.547	1'44.497	**255,9**	11:14'24.854
6	31.669	23.027	23.210	26.231	1'44.137	252,9	11:16'08.991
7	32.449	23.724	24.819	31.582	1'52.574P	246,0	11:18'01.565
8	15'58.014	23.455	23.488	26.554	17'11.511P	242,7	11:35'13.076
9	31.913	22.924	23.141	26.165	1'44.143	247,7	11:36'57.219
10	31.870	22.795	23.091	25.973	1'43.729	247,7	11:38'40.948
11	31.655	22.571	22.987	26.159	1'43.372	248,8	11:40'24.320
12	32.673	24.230	23.725	29.745	1'50.373P	248,8	11:42'14.693
13	11'23.368	23.801	23.773	26.668	12'37.610P	243,8	11:54'52.303
14	31.241	22.667	**22.833**	25.972	**1'42.713**	253,5	11:56'35.016
15	31.305	23.062	22.868	**25.786**	1'43.021	254,1	11:58'18.037
16	**31.211**	**22.549**	23.013	26.181	1'42.954	254,7	12:00'00.991

13° 47 R. HARTOG (1'42.950)

Lap	Seg.1	Seg.2	Seg.3	Seg.4	Lap Time	km/h	Local Time
1		25.229	25.019	27.868		213,9	11:01'58.280
2	32.419	23.807	24.508	26.964	1'47.698	244,9	11:03'45.978
3	32.319	23.440	24.120	27.052	1'46.931	251,2	11:05'32.909
4	31.884	27.799	24.309	26.914	1'50.906	254,1	11:07'23.815
5	31.729	23.155	23.637	26.416	1'44.937	251,7	11:09'08.752
6	31.559	23.168	23.523	26.320	1'44.570	253,5	11:10'53.322
7	31.433	24.632	23.623	26.357	1'46.045	254,7	11:12'39.367
8	31.595	25.249	23.759	29.950	1'50.553P	**258,4**	11:14'29.920
9	10'12.994	24.009	23.737	26.746	11'27.486P	234,8	11:25'57.406
10	32.767	23.487	23.704	26.650	1'46.608	245,5	11:27'44.014
11	31.529	23.166	23.477	26.633	1'44.805	252,9	11:29'28.819
12	31.548	22.968	23.299	26.123	1'43.938	252,9	11:31'12.757
13	31.963	23.475	23.892	29.571	1'48.901P	252,9	11:33'01.658
14	8'29.666	23.669	23.657	26.853	9'43.845P	247,1	11:42'45.503
15	31.655	23.277	23.458	26.396	1'44.786	252,9	11:44'30.289
16	31.261	22.675	23.208	25.944	1'43.088	253,5	11:46'13.377
17	**31.258**	22.948	23.875	26.466	1'44.547	252,9	11:47'57.924
18	31.383	22.744	**23.113**	26.016	1'43.256	252,3	11:49'41.180
19	33.050	24.446	24.775	30.102	1'52.373P	237,9	11:51'33.553
20	5'10.641	23.118	23.246	26.048	6'23.053P	250,6	11:57'56.606
21	31.350	22.834	23.118	26.367	1'43.669	253,5	11:59'40.275
22	31.323	**22.572**	23.115	**25.940**	**1'42.950**	254,1	12:01'23.225

14° 4 G. REA (1'42.959)

Lap	Seg.1	Seg.2	Seg.3	Seg.4	Lap Time	km/h	Local Time
1		25.739	25.755	27.644		224,1	11:02'11.779
2	32.607	24.049	24.625	27.757	1'49.038	246,6	11:04'00.817
3	32.524	23.264	23.952	28.032	1'47.772	247,7	11:05'48.589
4	32.325	23.239	23.782	26.637	1'45.983	247,7	11:07'34.572
5	32.009	23.138	23.432	26.200	1'44.779	247,1	11:09'19.351
6	31.572	25.596	23.673	30.006	1'50.847P	249,4	11:11'10.198
7	8'53.079	23.427	23.949	30.332	10'10.787P	247,7	11:21'20.985
8	31.736	22.840	23.430	26.628	1'44.634	250,0	11:23'05.619
9	31.889	22.712	23.431	26.245	1'44.277	249,4	11:24'49.896
10	31.743	22.755	31.211	35.060	2'00.769CP	250,6	11:26'50.665
11	5'32.286	25.430	24.531	27.480	6'49.727P	241,6	11:33'40.392
12	31.501	22.837	23.376	26.666	1'44.380	251,2	11:35'24.772
13	31.546	23.692	23.659	26.503	1'45.400	251,7	11:37'10.172
14	31.916	23.094	24.163	26.776	1'45.949	248,3	11:38'56.121
15	31.525	22.551	23.339	26.255	1'43.670	252,9	11:40'39.791
16	31.449	22.557	23.357	26.447	1'43.810	**253,5**	11:42'23.601
17	31.653	22.664	23.515	26.271	1'44.103	252,3	11:44'07.704
18	32.912	24.705	23.909	29.841	1'51.367P	244,9	11:45'59.071
19	5'27.495	24.904	23.781	26.647	6'42.827P	178,5	11:52'41.898
20	31.446	22.551	**23.078**	26.054	1'43.129	250,0	11:54'25.027
21	31.380	23.649	24.692	29.715	1'49.436C	251,7	11:56'14.463
22	**31.203**	**22.505**	23.364	**25.887**	**1'42.959**	252,9	11:57'57.422
23	31.452	22.745	23.421	28.385	1'46.003C	252,3	11:59'43.425
24	33.571	22.928	25.591	29.087	1'51.177	239,5	12:01'34.602

15° 25 A. BALDOLINI (1'42.970)

Lap	Seg.1	Seg.2	Seg.3	Seg.4	Lap Time	km/h	Local Time
1		27.546	27.631	29.386		184,0	11:02'22.698
2	33.586	24.411	24.679	27.407	1'50.083	235,3	11:04'12.781
3	32.582	23.407	24.293	27.536	1'47.818	248,3	11:06'00.599
4	31.783	23.470	23.791	26.558	1'45.602	257,1	11:07'46.201
5	31.937	23.134	23.930	26.686	1'45.687	254,1	11:09'31.888
6	32.918	23.372	24.534	32.865	1'53.689P	251,7	11:11'25.577
7	11'27.227	25.530	24.124	27.090	12'43.971P	246,0	11:24'09.548
8	31.853	23.027	23.733	26.738	1'45.351	255,9	11:25'54.899
9	31.646	22.829	23.689	26.495	1'44.659	255,9	11:27'39.558
10	31.598	22.706	23.722	26.527	1'44.553	255,9	11:29'24.111
11	31.628	23.369	24.175	30.022	1'49.194	253,5	11:31'13.305
12	31.692	23.447	33.125	32.790	2'01.054P	**257,8**	11:33'14.359
13	18'11.799	25.445	23.959	26.751	19'27.954P	231,3	11:52'42.313
14	31.548	22.742	23.289	26.321	1'43.900	255,3	11:54'26.213
15	31.380	22.668	23.685	30.888	1'48.621	256,5	11:56'14.834
16	**31.132**	**22.580**	23.206	**26.052**	**1'42.970**	251,2	11:57'57.804
17	31.423	22.642	**23.169**	28.988	1'46.222	256,5	11:59'44.026
18	31.314	22.609	23.345	26.099	1'43.367	**257,8**	12:01'27.393

16° 78 H. OKUBO (1'42.997)

Lap	Seg.1	Seg.2	Seg.3	Seg.4	Lap Time	km/h	Local Time
1		25.618	26.804	30.088		240,5	11:02'14.516
2	33.538	23.417	24.890	27.313	1'49.158	248,8	11:04'03.674
3	32.085	23.296	24.003	34.479	1'53.863	252,9	11:05'57.537
4	32.604	26.427	24.170	29.527	1'52.728	251,2	11:07'50.265
5	32.282	22.816	23.426	26.702	1'45.226	251,7	11:09'35.491
6	31.873	22.582	23.454	26.934	1'44.843	253,5	11:11'20.334
7	32.324	29.532	24.247	26.905	1'53.008	250,0	11:13'13.342
8	31.686	22.854	23.350	26.605	1'44.495	254,1	11:14'57.837

29/09/2017 **P = Pits In/Out - C = Lap-Time Cancelled**

These data/results cannot be reproduced, stored and/or transmitted in whole or in part by any manner of electronic, mechanical, photocopying, recording, broadcasting or otherwise now known or herein after developed without the previous express consent by the copyright owner, except for reproduction in daily press and regular printed publications on sale to the public within 60 days of the event related to those data/results and always provided that copyright symbol appears together as follows below.
© DORNA WSBK ORGANIZATION Srl 2017

PIRELLI Official Tyre Supplier
TISSOT SWISS WATCHES SINCE 1853 Official Timekeeper

French Round, 29-30 September - 1 October 2017

World Supersport - Chronological Analysis Free Practice 1st Session

9	31.645	22.628	23.455	26.387	1'44.115	252,9	11:16'41.952
10	31.871	22.682	23.413	26.756	1'44.722	251,2	11:18'26.674
11	32.488	27.101	24.551	33.244	1'57.384P	249,4	11:20'24.058
12	8'04.245	23.272	27.036	26.727	9'21.280P	248,8	11:29'45.338
13	31.823	22.544	23.452	27.416	1'45.235	252,9	11:31'30.573
14	31.892	25.293	23.989	31.981	1'53.155P	251,7	11:33'23.728
15	4'43.317	22.906	23.444	26.572	5'56.239P	250,0	11:39'19.967
16	31.732	**22.408**	23.477	26.392	1'44.009	250,6	11:41'03.976
17	31.694	22.665	23.433	26.386	1'44.178	252,3	11:42'48.154
18	31.759	22.640	23.409	26.537	1'44.345	252,9	11:44'32.499
19	32.465	24.037	24.208	34.713	1'55.423P	250,6	11:46'27.922
20	5'04.033	25.862	26.138	37.307	6'33.340P	243,2	11:53'01.262
21	31.481	22.678	**23.032**	**26.077**	1'43.268	255,3	11:54'44.530
22	31.197	22.595	23.211	28.073	1'45.076	255,9	11:56'29.606
23	**31.115**	22.665	23.107	26.110	**1'42.997**	**260,2**	11:58'12.603
24	31.174	22.585	24.073	27.602	1'45.434	256,5	11:59'58.037
25	31.873	32.070	24.180	34.005	2'02.128P	254,1	12:02'00.165

17° 11 C. GAMARINO (1'43.098)

Lap	Seg.1	Seg.2	Seg.3	Seg.4	Lap Time	km/h	Local Time
1		26.247	25.431	28.535		209,3	11:02'27.505
2	32.683	31.408	30.288	32.574	2'06.953P	236,3	11:04'34.458
3	22'24.816	24.375	24.551	27.022	23'40.764P	229,3	11:28'15.222
4	32.265	23.243	24.008	27.323	1'46.839	250,0	11:30'02.061
5	32.145	23.487	23.564	30.545	1'49.741P	250,6	11:31'51.802
6	4'11.705	24.603	23.996	26.950	5'27.254P	232,8	11:37'19.056
7	32.246	22.952	23.600	26.966	1'45.764	248,8	11:39'04.820
8	31.995	23.012	23.375	26.455	1'44.837	248,8	11:40'49.657
9	31.987	22.844	23.373	27.091	1'45.295	250,6	11:42'34.952
10	32.007	22.830	23.427	26.364	1'44.628	248,8	11:44'19.580
11	31.790	23.044	24.710	32.080	1'51.624P	250,6	11:46'11.204
12	5'24.807	26.690	26.607	29.741	6'47.845P	226,9	11:52'59.049
13	31.839	22.657	23.181	26.079	1'43.756	250,6	11:54'42.805
14	31.721	23.671	23.017	**26.024**	1'44.433	250,6	11:56'27.238
15	31.288	25.092	23.162	26.439	1'45.981	**260,2**	11:58'13.219
16	**31.146**	**22.650**	23.688	28.030	1'45.514	258,4	11:59'58.733
17	31.397	22.661	**23.009**	26.031	**1'43.098**	255,9	12:01'41.831

18° 71 C. BERGMAN (1'43.361)

Lap	Seg.1	Seg.2	Seg.3	Seg.4	Lap Time	km/h	Local Time
1		25.235	25.127	28.101		240,5	11:02'02.476
2	32.704	23.669	24.166	26.949	1'47.488	254,7	11:03'49.964
3	32.133	23.312	23.897	26.829	1'46.171	255,3	11:05'36.135
4	31.778	23.253	23.617	26.838	1'45.486	256,5	11:07'21.621
5	32.391	25.798	24.256	29.643	1'52.088P	224,1	11:09'13.709
6	8'23.002	24.095	24.636	27.464	9'39.197P	249,4	11:18'52.906
7	31.806	23.288	23.373	26.669	1'45.136	252,9	11:20'38.042
8	31.567	23.100	23.642	26.507	1'44.816	252,3	11:22'22.858
9	31.650	23.182	24.216	27.272	1'46.320	255,3	11:24'09.178
10	31.769	22.992	23.543	26.520	1'44.824	252,9	11:25'54.002
11	31.653	22.830	23.438	26.359	1'44.280	252,9	11:27'38.282
12	31.609	22.757	23.249	26.905	1'44.520	253,5	11:29'22.802
13	32.337	25.057	24.513	29.757	1'51.664P	240,0	11:31'14.466
14	8'09.279	25.420	25.981	27.103	9'27.783P	225,5	11:40'42.249
15	31.382	22.708	23.063	26.385	1'43.538	255,3	11:42'25.787
16	**31.124**	23.116	24.382	28.100	1'46.722	**257,1**	11:44'12.509
17	31.219	22.773	**23.005**	26.548	1'43.545	254,7	11:45'56.054
18	31.215	23.222	24.266	26.720	1'45.423	255,3	11:47'41.477
19	31.408	**22.647**	23.188	26.253	1'43.496	253,5	11:49'24.973
20	31.241	22.832	23.114	**26.174**	**1'43.361**	253,5	11:51'08.334
21	32.332	23.695	23.866	30.597	1'50.490P	249,4	11:52'58.824
22	2'42.202	25.190	25.119	31.211	4'03.722P	227,8	11:57'02.546
23	31.823	23.405	23.812	27.295	1'46.335	254,7	11:58'48.881
24	31.474	22.966	23.106	26.701	1'44.247	255,9	12:00'33.128

19° 44 R. ROLFO (1'43.856)

Lap	Seg.1	Seg.2	Seg.3	Seg.4	Lap Time	km/h	Local Time
1		27.105	26.676	28.424		217,7	11:02'14.671
2	33.185	24.234	24.657	27.244	1'49.320	236,3	11:04'03.991
3	32.207	23.776	23.971	27.097	1'47.051	232,3	11:05'51.042
4	31.864	23.364	23.962	26.447	1'45.637	246,0	11:07'36.679
5	31.953	23.327	23.678	26.453	1'45.411	**252,3**	11:09'22.090
6	31.818	23.253	23.688	26.361	1'45.120	250,6	11:11'07.210
7	32.063	23.042	23.664	26.566	1'45.335	250,0	11:12'52.545
8	31.902	23.012	25.765	26.428	1'47.107	250,6	11:14'39.652
9	31.743	22.960	23.591	26.500	1'44.794	251,7	11:16'24.446
10	32.042	23.353	23.794	30.638	1'49.827P	251,2	11:18'14.273
11	8'29.002	24.094	24.010	27.248	9'44.354P	241,1	11:27'58.627
12	31.878	22.909	23.658	26.144	1'44.589	**252,3**	11:29'43.216
13	31.816	22.906	23.564	26.163	1'44.449	251,2	11:31'27.665
14	32.058	29.743	24.071	27.188	1'53.060	248,3	11:33'20.725
15	32.071	23.093	23.694	26.344	1'45.202	248,8	11:35'05.927
16	31.900	23.066	23.656	26.403	1'45.025	250,0	11:36'50.952
17	33.399	23.809	24.240	30.685	1'52.133P	245,5	11:38'43.085
18	10'44.191	23.430	23.853	26.852	11'58.326P	244,9	11:50'41.411
19	31.998	33.153	**23.407**	**25.839**	1'54.397	250,0	11:52'35.808
20	31.663	22.832	23.414	25.947	**1'43.856**	250,6	11:54'19.664
21	31.709	**22.776**	23.486	26.184	1'44.155	250,6	11:56'03.819
22	31.720	22.926	23.876	26.160	1'44.682	251,2	11:57'48.501
23	31.653	22.895	23.428	26.130	1'44.106	251,7	11:59'32.607
24	**31.646**	22.802	23.453	26.389	1'44.290	251,7	12:01'16.897

20° 56 P. SEBESTYÉN (1'44.003)

Lap	Seg.1	Seg.2	Seg.3	Seg.4	Lap Time	km/h	Local Time
1		25.190	25.042	27.921		224,5	11:01'58.518
2	32.545	23.712	24.377	27.887	1'48.521	247,7	11:03'47.039
3	32.266	23.323	23.894	27.126	1'46.609	251,2	11:05'33.648
4	31.899	24.446	28.202	26.990	1'51.537	**253,5**	11:07'25.185
5	32.266	23.357	23.938	27.180	1'46.741	248,3	11:09'11.926
6	31.967	23.223	25.357	30.744	1'51.291P	250,6	11:11'03.217
7	9'01.322	23.491	23.941	27.421	10'16.175P	247,1	11:21'19.392
8	32.206	23.212	23.834	26.779	1'46.031	246,6	11:23'05.423
9	32.304	23.024	23.666	26.591	1'45.585	251,7	11:24'51.008
10	31.920	22.966	23.528	26.671	1'45.085	248,8	11:26'36.093
11	32.093	22.940	23.636	26.553	1'45.222	248,3	11:28'21.315
12	32.128	22.849	23.655	30.447	1'49.079P	247,1	11:30'10.394
13	18'34.300	23.617	23.780	28.077	19'49.774P	244,3	11:50'00.168
14	32.183	22.860	23.425	26.407	1'44.875	246,6	11:51'45.043
15	32.062	22.993	23.366	26.571	1'44.992	246,6	11:53'30.035
16	31.987	**22.678**	23.281	26.476	1'44.422	247,1	11:55'14.457
17	31.979	22.785	26.897	27.247	1'48.908	247,1	11:57'03.365
18	31.922	22.939	23.414	26.502	1'44.777	250,0	11:58'48.142
19	**31.729**	22.752	**23.229**	**26.293**	**1'44.003**	249,4	12:00'32.145

21° 38 H. SOOMER (1'44.012)

Lap	Seg.1	Seg.2	Seg.3	Seg.4	Lap Time	km/h	Local Time
1		25.099	24.869	27.468		226,4	11:01'56.539
2	32.133	23.569	23.581	26.680	1'45.963	248,8	11:03'42.502
3	31.746	23.388	23.865	27.894	1'46.893	254,1	11:05'29.395
4	31.807	23.168	23.581	26.833	1'45.389	251,2	11:07'14.784
5	32.024	22.820	23.300	27.813	1'45.957	250,0	11:09'00.741
6	32.026	22.820	23.481	26.672	1'44.999	252,3	11:10'45.740
7	31.541	22.897	23.480	26.842	1'44.760	251,7	11:12'30.500
8	31.668	23.028	23.435	26.529	1'44.660	251,2	11:14'15.160
9	31.624	23.055	30.779	30.892	1'56.350P	251,2	11:16'11.510
10	4'44.406	23.528	24.182	26.892	5'59.008P	250,0	11:22'10.518
11	31.866	23.431	23.718	27.102	1'46.117	252,9	11:23'56.635
12	31.643	23.043	23.413	29.146	1'47.245P	251,7	11:25'43.880
13	5'38.290	23.268	23.858	26.748	6'52.164P	252,3	11:32'36.044

29/09/2017 **P = Pits In/Out - C = Lap-Time Cancelled**

These data/results cannot be reproduced, stored and/or transmitted in whole or in part by any manner of electronic, mechanical, photocopying, recording, broadcasting or otherwise now known or herein after developed without the previous express consent by the copyright owner, except for reproduction in daily press and regular printed publications on sale to the public within 60 days of the event related to those data/results and always provided that copyright symbol appears together as follows below.
© DORNA WSBK ORGANIZATION Srl 2017

SUPERSPORT FIM WORLD CHAMPIONSHIP

2.5

WorldSSP

102/11

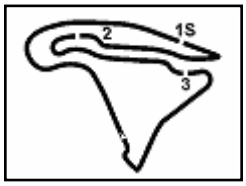

Magny-Cours 4.411 m

French Round, 29-30 September - 1 October 2017

World Supersport - Chronological Analysis Free Practice 1st Session

14	31.768	23.350	23.393	26.770	1'45.281	252,3	11:34'21.325
15	31.636	22.906	23.461	26.209	1'44.212	252,9	11:36'05.537
16	31.680	**22.717**	23.501	26.900	1'44.798	251,7	11:37'50.335
17	31.652	25.310	23.979	27.094	1'48.035	252,3	11:39'38.370
18	31.639	22.952	23.697	26.937	1'45.225	253,5	11:41'23.595
19	31.571	22.930	23.672	26.322	1'44.495	251,7	11:43'08.090
20	31.530	32.666	23.472	26.578	1'54.246	**254,7**	11:45'02.336
21	32.451	23.212	23.738	28.838	1'48.239P	254,1	11:46'50.575
22	3'56.214	23.596	23.605	26.628	5'10.043P	249,4	11:52'00.618
23	31.587	22.926	23.242	26.497	1'44.252	251,7	11:53'44.870
24	31.360	23.058	**23.148**	26.446	**1'44.012**	252,3	11:55'28.882
25	**31.223**	22.811	23.164	27.540	1'44.738	253,5	11:57'13.620
26	31.406	23.235	23.722	26.563	1'44.926	252,3	11:58'58.546
27	31.912	22.935	23.289	**26.167**	1'44.303	254,1	12:00'42.849

22° 35 S. HILL (1'44.050)

Lap	Seg.1	Seg.2	Seg.3	Seg.4	Lap Time	km/h	Local Time
1		25.875	25.186	28.190		223,1	11:02'22.543
2	32.782	24.026	24.369	27.569	1'48.746	246,6	11:04'11.289
3	32.462	23.681	25.279	27.667	1'49.089	241,6	11:06'00.378
4	32.004	23.619	25.494	27.355	1'48.472	250,0	11:07'48.850
5	32.080	23.557	23.864	26.855	1'46.356	244,3	11:09'35.206
6	32.274	23.425	28.692	31.129	1'55.520P	234,8	11:11'30.726
7	7'36.678	23.474	24.032	26.801	8'50.985P	241,6	11:20'21.711
8	32.197	23.310	24.011	26.743	1'46.261	247,1	11:22'07.972
9	31.822	23.052	23.574	26.573	1'45.021	248,3	11:23'52.993
10	32.039	22.941	23.677	26.768	1'45.425	246,0	11:25'38.418
11	32.230	23.226	23.793	27.035	1'46.284	246,6	11:27'24.702
12	32.363	23.295	24.288	33.122	1'53.068CP	244,9	11:29'17.770
13	11'46.968	23.791	24.084	31.463	13'06.306P	242,7	11:42'24.076
14	31.977	23.192	23.710	**26.501**	1'45.380	**250,6**	11:44'09.456
15	31.784	23.199	23.721	26.801	1'45.505	250,0	11:45'54.961
16	32.104	23.117	24.858	31.658	1'51.737P	246,0	11:47'46.698
17	4'25.350	24.209	25.219	29.337	5'44.115P	240,0	11:53'30.813
18	31.613	22.995	23.538	26.526	1'44.672	249,4	11:55'15.485
19	**31.409**	**22.770**	**23.370**	**26.501**	**1'44.050**	250,0	11:56'59.535
20	31.809	22.964	23.495	26.637	1'44.905	247,1	11:58'44.440
21	31.960	23.071	23.628	26.750	1'45.409	247,1	12:00'29.849

23° 77 K. RYDE (1'44.151)

Lap	Seg.1	Seg.2	Seg.3	Seg.4	Lap Time	km/h	Local Time
1		24.597	24.974	27.172		240,5	11:01'55.300
2	32.544	23.378	23.965	26.896	1'46.783	252,3	11:03'42.083
3	32.156	23.052	24.089	27.015	1'46.312	250,6	11:05'28.395
4	32.208	22.959	25.015	27.953	1'48.135C	252,3	11:07'16.530
5	31.934	22.843	23.814	26.706	1'45.297	253,5	11:09'01.827
6	31.713	22.710	23.601	26.644	1'44.668	254,1	11:10'46.495
7	31.881	22.769	23.606	26.583	1'44.839	252,9	11:12'31.334
8	31.701	22.802	23.554	26.594	1'44.651	254,1	11:14'15.985
9	34.162	24.862	24.623	30.879	1'54.526P	228,8	11:16'10.511
10	9'23.237	25.012	24.083	28.102	10'40.434P	249,4	11:26'50.945
11	**31.608**	22.837	23.508	1'14.466	2'32.419P	**255,3**	11:29'23.364
12	12'25.222	27.574	26.127	27.296	13'46.219P	221,8	11:43'09.583
13	31.903	22.783	24.593	32.304	1'51.583C	252,9	11:45'01.166
14	31.803	22.947	23.517	26.778	1'45.045	253,5	11:46'46.211
15	31.878	23.042	23.530	38.821	1'57.271P	251,7	11:48'43.482
16	5'20.307	23.271	23.699	26.710	6'33.987P	251,2	11:55'17.469
17	31.649	**22.645**	23.338	26.603	1'44.235	253,5	11:57'01.704
18	31.628	22.666	**23.323**	**26.534**	**1'44.151**	253,5	11:58'45.855
19	32.111	22.651	23.400	27.342	1'45.504	251,7	12:00'31.359

24° 63 Z. KHAIRUDDIN (1'44.481)

Lap	Seg.1	Seg.2	Seg.3	Seg.4	Lap Time	km/h	Local Time
1		26.787	27.518	28.536		216,0	11:02'36.028
2	33.383	24.083	24.847	27.190	1'49.503	250,0	11:04'25.531
3	32.640	23.707	24.405	26.937	1'47.689	250,6	11:06'13.220
4	32.408	23.221	24.296	26.866	1'46.791	250,0	11:08'00.011
5	32.205	23.149	23.937	26.546	1'45.837	251,7	11:09'45.848
6	32.127	23.060	24.387	30.528	1'50.102	247,1	11:11'35.950
7	32.017	23.069	23.895	26.668	1'45.649	**252,3**	11:13'21.599
8	33.131	24.677	24.627	30.461	1'52.896P	248,8	11:15'14.495
9	6'32.444	30.106	24.544	26.803	7'53.897P	247,7	11:23'08.392
10	32.110	23.102	24.027	26.777	1'46.016	250,0	11:24'54.408
11	32.067	22.953	23.772	27.003	1'45.795	249,4	11:26'40.203
12	32.872	24.871	24.924	29.948	1'52.615P	239,5	11:28'32.818
13	5'10.836	24.256	24.210	26.857	6'26.159P	247,7	11:34'58.977
14	32.206	22.920	23.613	26.834	1'45.573	250,0	11:36'44.550
15	31.973	22.899	23.772	26.496	1'45.140	248,8	11:38'29.690
16	32.092	23.018	23.744	26.747	1'45.601	250,0	11:40'15.291
17	32.708	24.861	23.852	29.879	1'51.300P	247,7	11:42'06.591
18	9'48.016	26.250	24.533	27.484	11'06.283P	238,4	11:53'12.874
19	31.950	22.860	23.705	26.818	1'45.333	249,4	11:54'58.207
20	31.870	**22.847**	23.662	26.452	1'44.831	249,4	11:56'43.038
21	**31.831**	22.859	**23.510**	**26.281**	**1'44.481**	250,0	11:58'27.519
22	31.936	23.794	24.307	26.910	1'46.947	249,4	12:00'14.466

25° 10 N. CALERO (1'44.688)

Lap	Seg.1	Seg.2	Seg.3	Seg.4	Lap Time	km/h	Local Time
1		24.507	25.090	27.786		244,9	11:02'27.743
2	32.522	23.506	24.163	27.470	1'47.661	252,9	11:04'15.404
3	32.381	28.212	25.743	32.685	1'59.021C	252,3	11:06'14.425
4	32.005	23.143	24.038	26.679	1'45.865	251,2	11:08'00.290
5	32.047	23.524	25.670	31.453	1'52.694P	242,2	11:09'52.984
6	6'46.206	26.517	24.808	36.325	8'13.856P	237,9	11:18'06.840
7	32.554	23.451	23.931	27.196	1'47.132	243,8	11:19'53.972
8	32.242	23.131	23.861	27.084	1'46.318	247,7	11:21'40.290
9	36.108	27.938	26.320	31.108	2'01.474P	237,9	11:23'41.764
10	7'44.727	25.399	27.590	32.919	9'10.635P	246,0	11:32'52.399
11	32.480	23.323	27.136	27.148	1'50.087	246,6	11:34'42.486
12	32.179	**22.918**	23.874	26.619	1'45.590	248,3	11:36'28.076
13	33.729	28.688	25.815	30.787	1'59.019	206,5	11:38'27.095
14	35.336	23.512	23.716	27.242	1'49.806C	248,3	11:40'16.901
15	31.920	23.020	23.696	26.686	1'45.322	250,6	11:42'02.223
16	37.071	25.785	25.244	31.384	1'59.484P	199,6	11:44'01.707
17	7'30.373	26.023	26.075	29.240	8'51.711P	238,9	11:52'53.418
18	32.149	24.003	24.465	28.289	1'48.906	248,3	11:54'42.324
19	32.444	23.326	23.897	26.630	1'46.297	**254,1**	11:56'28.621
20	36.620	24.518	**23.514**	**26.301**	1'50.953	215,1	11:58'19.574
21	**31.722**	22.920	23.701	26.345	**1'44.688**	251,2	12:00'04.262

26° 83 L. EPIS (1'44.828)

Lap	Seg.1	Seg.2	Seg.3	Seg.4	Lap Time	km/h	Local Time
1		24.613	25.693	28.757		239,5	11:04'08.703
2	33.404	24.925	25.418	29.024	1'52.771	224,5	11:06'01.474
3	33.049	24.375	24.688	28.661	1'50.773	**248,8**	11:07'52.247
4	32.379	24.197	24.194	27.403	1'48.173	237,4	11:09'40.420
5	32.492	23.534	24.129	27.603	1'47.758	246,0	11:11'28.178
6	32.429	23.771	24.714	31.782	1'52.696CP	246,0	11:13'20.874
7	4'40.770	23.816	24.951	27.871	5'57.408P	244,3	11:19'18.282
8	32.561	23.766	24.085	27.222	1'47.634	243,8	11:21'05.916
9	32.290	23.379	23.796	27.165	1'46.630	246,0	11:22'52.546
10	32.288	23.095	23.958	26.909	1'46.250	246,0	11:24'38.796
11	32.089	23.442	23.819	27.186	1'46.536	246,6	11:26'25.332
12	32.307	25.081	24.229	30.074	1'51.691P	241,6	11:28'17.023
13	7'11.070	24.215	24.604	28.074	8'27.963P	237,9	11:36'44.986
14	32.019	23.458	23.888	26.843	1'46.208	246,6	11:38'31.194
15	31.958	23.469	23.926	27.901	1'47.254	237,9	11:40'18.448
16	31.896	23.332	23.663	27.148	1'46.039	**248,8**	11:42'04.487

29/09/2017 **P = Pits In/Out - C = Lap-Time Cancelled**

These data/results cannot be reproduced, stored and/or transmitted in whole or in part by any manner of electronic, mechanical, photocopying, recording, broadcasting or otherwise now known or herein after developed without the previous express consent by the copyright owner, except for reproduction in daily press and regular printed publications on sale to the public within 60 days of the event related to those data/results and always provided that copyright symbol appears together as follows below.
© DORNA WSBK ORGANIZATION Srl 2017

PIRELLI Official Tyre Supplier

TISSOT SWISS WATCHES SINCE 1853 Official Timekeeper

SUPERSPORT FIM WORLD CHAMPIONSHIP

2.5

WorldSSP

102/11

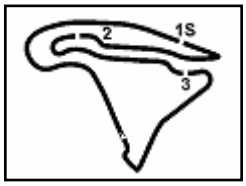

Magny-Cours 4.411 m

French Round, 29-30 September - 1 October 2017

World Supersport - Chronological Analysis Free Practice 1st Session

17	32.183	23.149	23.881	26.783	1'45.996	247,1	11:43'50.483
18	32.640	23.954	24.002	28.890	1'49.486P	244,3	11:45'39.969
19	3'24.231	24.508	24.051	27.667	4'40.457P	239,5	11:50'20.426
20	32.281	23.360	23.841	26.737	1'46.219	247,1	11:52'06.645
21	31.873	22.971	23.583	**26.401**	**1'44.828**	246,6	11:53'51.473
22	31.814	23.608	23.983	27.163	1'46.568	247,1	11:55'38.041
23	34.225	26.631	24.516	27.117	1'52.489	244,3	11:57'30.530
24	**31.807**	23.382	23.620	26.819	1'45.628	247,7	11:59'16.158
25	31.917	**22.931**	**23.567**	26.465	1'44.880	247,1	12:01'01.038

27° 74 J. VAN SIKKELERUS (1'44.873)

Lap	Seg.1	Seg.2	Seg.3	Seg.4	Lap Time	km/h	Local Time
1		26.109	25.572	29.074		214,3	11:02'10.302
2	33.370	24.549	24.633	28.910	1'51.462	233,8	11:04'01.764
3	32.694	23.880	24.600	30.394	1'51.568P	246,6	11:05'53.332
4	4'47.389	24.315	24.716	27.462	6'03.882P	242,2	11:11'57.214
5	32.551	23.425	24.422	27.610	1'48.008	244,9	11:13'45.222
6	32.535	23.414	24.148	27.288	1'47.385	245,5	11:15'32.607
7	32.236	23.440	24.151	27.309	1'47.136	245,5	11:17'19.743
8	32.306	23.544	24.124	27.163	1'47.137	246,6	11:19'06.880
9	32.276	23.233	23.822	27.158	1'46.489	246,0	11:20'53.369
10	32.140	27.440	25.974	28.909	1'54.463	244,3	11:22'47.832
11	32.180	23.305	23.901	26.715	1'46.101	246,6	11:24'33.933
12	32.216	23.061	23.865	26.634	1'45.776	245,5	11:26'19.709
13	32.146	23.105	24.079	26.708	1'46.038	247,1	11:28'05.747
14	33.001	27.274	31.074	31.049	2'02.398P	243,2	11:30'08.145
15	6'53.964	23.542	26.093	29.313	8'12.912CP	236,8	11:38'21.057
16	32.098	25.393	24.067	26.938	1'48.496	247,1	11:40'09.553
17	32.081	23.056	23.817	27.046	1'46.000	247,7	11:41'55.553
18	32.010	23.241	23.979	26.655	1'45.885	246,6	11:43'41.438
19	32.228	23.226	24.661	27.421	1'47.536	247,7	11:45'28.974
20	33.208	24.580	25.298	29.526	1'52.612P	240,0	11:47'21.586
21	2'19.220	23.811	24.241	26.882	3'34.154P	242,7	11:50'55.740
22	32.087	23.995	24.007	26.906	1'46.995	243,2	11:52'42.735
23	31.936	23.440	24.040	26.926	1'46.342	242,2	11:54'29.077
24	32.135	23.098	24.189	27.517	1'46.939	249,4	11:56'16.016
25	31.748	23.136	23.599	**26.390**	**1'44.873**	247,7	11:58'00.889
26	31.661	23.233	**23.590**	26.676	1'45.160	246,6	11:59'46.049
27	**31.575**	**22.917**	24.484	30.839	1'49.815C	**250,0**	12:01'35.864

28° 26 K. WATANABE (1'44.916)

Lap	Seg.1	Seg.2	Seg.3	Seg.4	Lap Time	km/h	Local Time
1		25.101	25.305	27.986		237,4	11:01'57.117
2	33.287	23.828	24.438	27.051	1'48.604	246,6	11:03'45.721
3	32.709	23.797	24.183	26.821	1'47.510	247,7	11:05'33.231
4	32.274	23.264	24.141	26.625	1'46.304	**252,9**	11:07'19.535
5	32.445	23.167	24.031	26.922	1'46.565	248,3	11:09'06.100
6	32.342	23.290	24.022	26.792	1'46.446	248,3	11:10'52.546
7	32.241	22.999	23.924	26.469	1'45.633	248,8	11:12'38.179
8	32.271	23.013	23.730	26.804	1'45.818	246,0	11:14'23.997
9	32.463	24.107	23.908	32.472	1'52.950P	247,7	11:16'16.947
10	5'07.850	30.041	24.393	27.495	6'29.779P	232,3	11:22'46.726
11	32.637	23.277	25.686	29.357	1'50.957C	247,1	11:24'37.683
12	32.075	25.876	24.094	26.766	1'48.811	251,7	11:26'26.494
13	32.104	23.121	23.742	26.722	1'45.689	250,6	11:28'12.183
14	32.808	22.917	23.744	26.545	1'46.014	246,6	11:29'58.197
15	32.372	23.053	23.752	26.676	1'45.853	247,7	11:31'44.050
16	32.246	22.963	23.885	26.739	1'45.833	248,8	11:33'29.883
17	32.872	25.001	24.431	32.717	1'55.021P	248,8	11:35'24.904
18	6'46.720	23.733	24.289	26.801	8'01.543P	246,0	11:43'26.447
19	32.205	23.033	23.941	26.682	1'45.861	247,7	11:45'12.308
20	32.036	**22.809**	23.715	**26.356**	**1'44.916**	247,1	11:46'57.224
21	32.695	35.452	23.740	33.391	2'05.278P	244,3	11:49'02.502
22	53.986	23.262	**23.432**	26.620	2'07.300P	233,8	11:51'09.802
23	31.938	22.877	23.746	28.068	1'46.629	248,8	11:52'56.431
24	32.005	22.848	23.751	26.407	1'45.011	249,4	11:54'41.442
25	**31.928**	22.822	23.532	26.774	1'45.056	249,4	11:56'26.498
26	31.903	26.013	23.800	27.093	1'48.809C	250,6	11:58'15.307
27	32.156	22.901	24.212	30.799	1'50.068	250,6	12:00'05.375

29° 42 S. FROSSARD (1'45.080)

Lap	Seg.1	Seg.2	Seg.3	Seg.4	Lap Time	km/h	Local Time
1							11:01'40.949
2	59.240	29.678	28.183	29.653	2'26.754P	215,6	11:04'07.703
3	34.015	24.909	25.593	29.074	1'53.591	243,8	11:06'01.294
4	33.229	25.445	25.068	28.283	1'52.025	244,3	11:07'53.319
5	32.820	24.282	24.860	27.780	1'49.742	248,3	11:09'43.061
6	32.755	24.044	25.052	27.707	1'49.558	246,6	11:11'32.619
7	32.564	23.721	24.733	27.636	1'48.654	246,0	11:13'21.273
8	32.512	23.438	24.525	27.359	1'47.834	244,9	11:15'09.107
9	32.344	23.487	24.276	27.348	1'47.455	246,0	11:16'56.562
10	32.368	23.413	24.346	27.198	1'47.325	245,5	11:18'43.887
11	32.110	23.221	24.339	27.235	1'46.905	246,0	11:20'30.792
12	32.283	24.202	24.360	27.370	1'48.215	246,0	11:22'19.007
13	32.738	23.634	24.777	32.674	1'53.823P	244,3	11:24'12.830
14	7'29.267	23.457	24.211	27.775	8'44.710P	246,6	11:32'57.540
15	32.220	23.433	24.319	27.407	1'47.379	250,0	11:34'44.919
16	32.075	23.269	24.361	27.139	1'46.844	250,6	11:36'31.763
17	32.018	23.195	24.198	27.176	1'46.587	251,7	11:38'18.350
18	32.079	23.095	24.022	27.148	1'46.344	249,4	11:40'04.694
19	32.059	23.291	24.051	26.956	1'46.357	251,2	11:41'51.051
20	31.982	23.248	23.990	26.852	1'46.072	250,6	11:43'37.123
21	31.972	23.216	23.855	27.061	1'46.104	250,0	11:45'23.227
22	32.116	23.182	24.064	26.885	1'46.247	248,3	11:47'09.474
23	32.006	23.130	23.937	32.473	1'51.546P	249,4	11:49'01.020
24	5'59.049	23.821	24.354	27.413	7'14.637P	243,8	11:56'15.657
25	31.788	24.394	24.120	27.040	1'47.342	254,7	11:58'02.999
26	31.997	23.228	23.844	**26.780**	1'45.849	253,5	11:59'48.848
27	**31.621**	**22.846**	**23.751**	26.862	**1'45.080**	**256,5**	12:01'33.928

30° 2 C. TANGRE (1'45.529)

Lap	Seg.1	Seg.2	Seg.3	Seg.4	Lap Time	km/h	Local Time
1		26.439	26.499	29.320		230,8	11:02'25.426
2	32.753	24.123	24.301	27.330	1'48.507	251,2	11:04'13.933
3	**31.802**	23.390	24.072	31.351	1'50.615P	**251,7**	11:06'04.548
4	2'35.225	23.732	24.282	27.012	3'50.251P	248,3	11:09'54.799
5	32.105	23.143	23.900	26.890	1'46.038	250,0	11:11'40.837
6	31.914	23.018	**23.685**	27.036	1'45.653	250,0	11:13'26.490
7	31.984	**22.960**	23.715	**26.870**	**1'45.529**	250,6	11:15'12.019
8	32.647	23.711	23.865	29.897	1'50.120P	247,1	11:17'02.139
9	9'19.666				19'18.901P		11:36'21.040
10					12'30.494P		11:48'51.534

29/09/2017 **P = Pits In/Out - C = Lap-Time Cancelled**

These data/results cannot be reproduced, stored and/or transmitted in whole or in part by any manner of electronic, mechanical, photocopying, recording, broadcasting or otherwise now known or herein after developed without the previous express consent by the copyright owner, except for reproduction in daily press and regular printed publications on sale to the public within 60 days of the event related to those data/results and always provided that copyright symbol appears together as follows below.
© DORNA WSBK ORGANIZATION Srl 2017

PIRELLI Official Tyre Supplier
TISSOT SWISS WATCHES SINCE 1853 Official Timekeeper