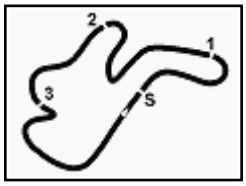

Phillip Island 4.445 m

Australian Round, 23-24-25 February 2018

World Superbike - Chronological Analysis Free Practice 3rd Session

1° 1 J. REA (1'30.972)

Lap	Seg.1	Seg.2	Seg.3	Seg.4	Lap Time	km/h	Local Time
							15:35'09.677
1	27.015	27.885	18.014	26.519	1'39.433P		15:36'49.110
2	21.872	26.523	17.598	25.861	1'31.854	303,4	15:38'20.964
3	21.845	26.524	17.486	25.866	1'31.721	303,4	15:39'52.685
4	21.890	26.516	17.519	25.908	1'31.833	303,4	15:41'24.518
5	21.826	26.543	17.515	25.756	1'31.640	303,4	15:42'56.158
6	21.839	26.388	17.435	25.899	1'31.561	**305,9**	15:44'27.719
7	21.883	26.418	17.464	25.851	1'31.616	**305,9**	15:45'59.335
8	21.860	26.403	17.496	25.830	1'31.589	303,4	15:47'30.924
9	21.776	26.485	17.481	25.793	1'31.535	302,5	15:49'02.459
10	21.820	26.402	17.574	25.745	1'31.541	301,7	15:50'34.000
11	21.829	26.405	17.477	25.752	1'31.463	304,2	15:52'05.463
12	21.764	26.434	17.446	25.859	1'31.503	302,5	15:53'36.966
13	21.812	26.445	17.457	25.817	1'31.531	300,8	15:55'08.497
14	24.447	30.171	18.573	26.364	1'39.555	300,0	15:56'48.052
15	21.894	27.357	18.184	10'19.232	11'26.667P	299,2	16:08'14.719
16	34.247	31.241	17.915	26.050	1'49.453P		16:10'04.172
17	21.822	27.106	17.599	26.766	1'33.293	305,1	16:11'37.465
18	21.757	**26.063**	**17.325**	27.124	1'32.269	302,5	16:13'09.734
19	21.709	26.202	17.474	25.751	1'31.136	301,7	16:14'40.870
20	**21.660**	26.122	17.389	25.801	**1'30.972**	301,7	16:16'11.842

2° 12 X. FORES (1'31.225)

Lap	Seg.1	Seg.2	Seg.3	Seg.4	Lap Time	km/h	Local Time
							15:35'48.692
1	29.258	28.008	17.808	26.096	1'41.170P		15:37'29.862
2	22.019	26.549	17.454	25.610	1'31.632	305,1	15:39'01.494
3	**21.756**	27.687	17.502	25.792	1'32.737	**307,7**	15:40'34.231
4	21.770	26.501	17.435	25.726	1'31.432	305,9	15:42'05.663
5	23.760	35.459	17.546	25.806	1'42.571	305,9	15:43'48.234
6	21.846	26.608	17.388	25.793	1'31.635	306,8	15:45'19.869
7	21.855	26.721	17.494	25.744	1'31.814	305,1	15:46'51.683
8	21.897	31.561	18.987	13'05.602	14'18.047P	304,2	16:01'09.730
9	29.305	28.055	17.557	25.940	1'40.857P		16:02'50.587
10	21.816	26.659	**17.306**	25.734	1'31.515	303,4	16:04'22.102
11	21.944	26.605	17.445	3'06.311	4'12.305P	301,7	16:08'34.407
12	27.599	26.888	17.457	25.858	1'37.802P		16:10'12.209
13	21.822	**26.435**	17.348	25.620	**1'31.225**	303,4	16:11'43.434
14	21.819	26.515	17.404	25.638	1'31.376	302,5	16:13'14.810
15	21.851	26.499	17.357	25.897	1'31.604	304,2	16:14'46.414
16	21.932	26.528	17.408	25.886	1'31.754	300,8	16:16'18.168

3° 2 L. CAMIER (1'31.233)

Lap	Seg.1	Seg.2	Seg.3	Seg.4	Lap Time	km/h	Local Time
							15:36'08.891
1	31.347	28.969	18.312	27.401	1'46.029P		15:37'54.920
2	22.253	26.605	17.693	25.883	1'32.434	301,7	15:39'27.354
3	22.003	26.541	17.618	25.918	1'32.080	302,5	15:40'59.434
4	21.962	26.499	17.646	25.926	1'32.033	302,5	15:42'31.467
5	22.824	27.568	17.608	25.872	1'33.872	302,5	15:44'05.339
6	21.934	26.520	17.676	25.919	1'32.049	**305,9**	15:45'37.388
7	22.524	27.214	18.042	8'01.934	9'09.714P	**305,9**	15:54'47.102
8	29.846	27.190	17.708	26.046	1'40.790P		15:56'27.892
9	22.163	26.871	17.573	25.921	1'32.528	298,3	15:58'00.420
10	22.204	26.665	17.580	26.062	1'32.511	299,2	15:59'32.931
11	22.116	26.681	17.694	26.107	1'32.598	299,2	16:01'05.529
12	22.698	27.597	18.090	5'09.195	6'17.580P	298,3	16:07'23.109
13	32.116	30.719	18.188	33.788	1'54.811P		16:09'17.920
14	21.829	**26.260**	**17.397**	25.747	**1'31.233**	300,0	16:10'49.153
15	**21.755**	26.399	17.405	25.762	1'31.321	303,4	16:12'20.474
16	21.855	26.420	17.486	25.756	1'31.517	305,1	16:13'51.991
17	22.041	26.639	17.468	25.757	1'31.905	**305,9**	16:15'23.896

4° 66 T. SYKES (1'31.241)

Lap	Seg.1	Seg.2	Seg.3	Seg.4	Lap Time	km/h	Local Time
							15:36'14.591
1	28.586	28.279	19.495	27.016	1'43.376P		15:37'57.967
2	22.194	26.454	17.593	25.736	1'31.977	300,8	15:39'29.944
3	22.052	**26.293**	17.530	25.745	1'31.620	303,4	15:41'01.564
4	**21.825**	26.311	**17.434**	25.671	**1'31.241**	305,1	15:42'32.805
5	21.897	26.372	17.517	25.756	1'31.542	**305,9**	15:44'04.347
6	21.930	26.408	17.535	25.782	1'31.655	303,4	15:45'36.002
7	21.922	26.389	17.516	25.754	1'31.581	305,1	15:47'07.583
8	23.041	27.148	18.030	16'02.795	17'11.014P	301,7	16:04'18.597
9	28.380	27.712	18.090	29.276	1'43.458P		16:06'02.055
10	22.161	26.508	17.494	26.015	1'32.178	295,1	16:07'34.233
11	21.985	26.420	17.600	25.913	1'31.918	300,8	16:09'06.151
12	24.153	27.309	19.141	27.054	1'37.657	304,2	16:10'43.808
13	22.087	26.524	17.618	26.030	1'32.259	300,8	16:12'16.067
14	21.932	26.498	17.587	25.993	1'32.010	300,8	16:13'48.077
15	28.968	27.986	18.185	28.058	1'43.197	299,2	16:15'31.274

5° 60 M. VAN DER MARK (1'31.426)

Lap	Seg.1	Seg.2	Seg.3	Seg.4	Lap Time	km/h	Local Time
							15:35'19.580
1	28.304	27.929	18.479	26.156	1'40.868P		15:37'00.448
2	22.049	26.802	17.564	25.750	1'32.165	301,7	15:38'32.613
3	22.170	26.688	17.739	25.768	1'32.365	306,8	15:40'04.978
4	22.137	26.874	17.543	25.911	1'32.465	**307,7**	15:41'37.443
5	21.828	26.696	17.521	25.924	1'31.969	302,5	15:43'09.412
6	26.318	36.211	18.340	26.116	1'46.985	301,7	15:44'56.397
7	21.856	26.657	17.462	26.063	1'32.038	302,5	15:46'28.435
8	21.960	26.816	17.540	25.862	1'32.178	300,0	15:48'00.613
9	23.867	27.042	17.692	8'02.416	9'11.017P	300,0	15:57'11.630
10	28.344	26.780	17.542	26.004	1'38.670P		15:58'50.300
11	22.015	26.604	17.452	25.932	1'32.003	295,9	16:00'22.303
12	21.952	27.210	17.988	4'21.675	5'28.825P	295,9	16:05'51.128
13	28.648	26.864	18.353	25.937	1'39.802P		16:07'30.930
14	21.790	26.416	17.429	25.896	1'31.531	296,7	16:09'02.461
15	**21.781**	26.410	**17.369**	25.866	**1'31.426**	297,5	16:10'33.887
16	21.870	**26.394**	17.490	25.792	1'31.546	295,9	16:12'05.433
17	21.820	26.682	17.563	25.821	1'31.886	296,7	16:13'37.319
18	21.896	26.465	17.413	25.839	1'31.613	298,3	16:15'08.932

6° 33 M. MELANDRI (1'31.484)

Lap	Seg.1	Seg.2	Seg.3	Seg.4	Lap Time	km/h	Local Time
							15:35'27.736
1	27.934	29.280	19.058	26.956	1'43.228P		15:37'10.964
2	22.578	27.379	17.999	26.342	1'34.298	305,9	15:38'45.262
3	22.058	26.550	17.822	25.818	1'32.248	305,1	15:40'17.510
4	21.951	26.521	17.591	25.707	1'31.770	306,8	15:41'49.280
5	21.916	**26.365**	17.582	25.621	**1'31.484**	**309,5**	15:43'20.764
6	22.085	29.989	22.342	26.663	1'41.079	308,6	15:45'01.843
7	21.965	27.568	17.928	26.169	1'33.630	306,8	15:46'35.473
8	21.924	26.488	17.504	25.601	1'31.517	305,9	15:48'06.990
9	**21.803**	26.380	17.613	8'42.619	9'48.415P	306,8	15:57'55.405
10	32.875	28.381	17.957	26.570	1'45.783P		15:59'41.188
11	22.071	26.481	17.545	25.802	1'31.899	301,7	16:01'13.087
12	21.978	26.404	17.505	25.747	1'31.634	302,5	16:02'44.721
13	21.916	26.390	**17.464**	25.892	1'31.662	302,5	16:04'16.383
14	21.914	26.439	17.773	26.002	1'32.128	300,0	16:05'48.511
15	21.971	26.404	17.611	25.822	1'31.808	302,5	16:07'20.319
16	23.793	27.724	18.129	3'20.259	4'29.905P	301,7	16:11'50.224
17	27.253	27.776	18.099	26.274	1'39.402P		16:13'29.626
18	22.016	26.442	17.579	25.747	1'31.784	303,4	16:15'01.410

23/02/2018 **P = Pits In/Out - C = Lap Time Cancelled**

These data/results cannot be reproduced, stored and/or transmitted in whole or in part by any manner of electronic, mechanical, photocopying, recording, broadcasting or otherwise now known or herein after developed without the previous express consent by the copyright owner, except for reproduction in daily press and regular printed publications on sale to the public within 60 days of the event related to those data/results and always provided that copyright symbol appears together as follows below.
© DORNA WSBK ORGANIZATION Srl 2018

PIRELLI
Official Tyre Supplier
TISSOT
SWISS WATCHES SINCE 1853
Official Timekeeper

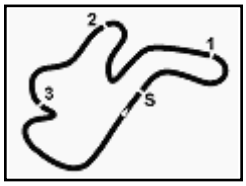

Australian Round, 23-24-25 February 2018

World Superbike - Chronological Analysis Free Practice 3rd Session

Phillip Island 4.445 m

7° 7 C. DAVIES (1'31.515)

Lap	Seg.1	Seg.2	Seg.3	Seg.4	Lap Time	km/h	Local Time
							15:37'59.613
1	27.769	28.721	18.518	26.453	1'41.461P		15:39'41.074
2	22.317	26.968	17.791	13'43.767	14'50.843P	**303,4**	15:54'31.917
3	28.299	27.783	18.043	26.032	1'40.157P		15:56'12.074
4	22.113	26.408	17.701	25.897	1'32.119	299,2	15:57'44.193
5	22.076	26.472	17.634	25.974	1'32.156	299,2	15:59'16.349
6	22.007	26.466	17.635	25.902	1'32.010	298,3	16:00'48.359
7	22.031	26.472	17.607	25.867	1'31.977	298,3	16:02'20.336
8	22.140	27.480	18.164	5'28.732	6'36.516P	298,3	16:08'56.852
9	36.015	29.347	23.698	30.147	1'59.207P		16:10'56.059
10	21.963	28.350	18.753	28.600	1'37.666	300,8	16:12'33.725
11	21.914	**26.273**	**17.518**	25.810	**1'31.515**	**303,4**	16:14'05.240
12	**21.832**	26.446	17.654	25.724	1'31.656	302,5	16:15'36.896

8° 22 A. LOWES (1'31.516)

Lap	Seg.1	Seg.2	Seg.3	Seg.4	Lap Time	km/h	Local Time
							15:35'52.421
1	29.038	29.094	18.316	26.269	1'42.717P		15:37'35.138
2	22.074	26.430	17.568	25.903	1'31.975	304,2	15:39'07.113
3	21.927	26.424	17.613	25.729	1'31.693	305,1	15:40'38.806
4	**21.832**	26.377	17.478	25.909	1'31.596	**309,5**	15:42'10.402
5	21.867	26.499	17.633	25.920	1'31.919	305,9	15:43'42.321
6	23.107	28.756	18.475	8'59.815	10'10.153P	306,8	15:53'52.474
7	30.539	27.086	17.771	26.043	1'41.439P		15:55'33.913
8	21.982	26.466	17.517	25.795	1'31.760	302,5	15:57'05.673
9	21.892	26.477	17.570	25.805	1'31.744	304,2	15:58'37.417
10	21.975	26.512	17.525	26.093	1'32.105	304,2	16:00'09.522
11	22.106	26.530	17.536	6'55.673	8'01.845P	301,7	16:08'11.367
12	35.406	31.807	18.317	26.671	1'52.201P		16:10'03.568
13	22.013	26.347	**17.449**	25.880	1'31.689	299,2	16:11'35.257
14	21.926	**26.241**	17.522	25.827	**1'31.516**	300,8	16:13'06.773
15	21.946	26.337	17.541	25.860	1'31.684	301,7	16:14'38.457
16	21.914	26.433	17.588	25.936	1'31.871	301,7	16:16'10.328

9° 50 E. LAVERTY (1'31.540)

Lap	Seg.1	Seg.2	Seg.3	Seg.4	Lap Time	km/h	Local Time
							15:36'52.952
1	29.337	31.484	19.362	27.421	1'47.604P		15:38'40.556
2	22.257	**26.334**	17.606	25.664	1'31.861	306,8	15:40'12.417
3	21.996	26.375	17.586	25.633	1'31.590	307,7	15:41'44.007
4	21.977	26.385	17.558	25.620	**1'31.540**	311,2	15:43'15.547
5	22.107	26.586	17.631	25.740	1'32.064	**314,0**	15:44'47.611
6	22.123	26.520	17.550	25.761	1'31.954	309,5	15:46'19.565
7	22.091	26.513	17.669	25.837	1'32.110	308,6	15:47'51.675
8	22.082	26.595	17.753	25.755	1'32.185	305,9	15:49'23.860
9	22.184	26.513	17.639	25.676	1'32.012	303,4	15:50'55.872
10	22.058	26.538	17.696	25.831	1'32.123	306,8	15:52'27.995
11	22.069	26.559	17.664	25.757	1'32.049	305,9	15:54'00.044
12	22.061	26.560	17.674	25.790	1'32.085	305,1	15:55'32.129
13	22.037	26.508	17.599	25.860	1'32.004	305,9	15:57'04.133
14	22.082	26.503	17.650	25.853	1'32.088	303,4	15:58'36.221
15	22.861	28.178	17.912	7'33.156	8'42.107P	303,4	16:07'18.328
16	28.251	31.910	26.822	30.909	1'57.892P		16:09'16.220
17	22.108	26.529	17.547	25.811	1'31.995	300,0	16:10'48.215
18	21.929	26.436	17.597	25.817	1'31.779	304,2	16:12'19.994
19	**21.913**	26.442	17.592	25.782	1'31.729	305,9	16:13'51.723
20	22.005	26.537	**17.541**	25.769	1'31.852	305,1	16:15'23.575

10° 81 J. TORRES (1'31.924)

Lap	Seg.1	Seg.2	Seg.3	Seg.4	Lap Time	km/h	Local Time
							15:35'11.075
1	28.985	28.367	18.350	30.134	1'45.836P		15:36'56.911
2	22.698	27.185	18.315	30.928	1'39.126	300,8	15:38'36.037
3	22.145	26.697	17.647	25.928	1'32.417	304,2	15:40'08.454
4	23.633	30.456	17.689	26.014	1'37.792	**308,6**	15:41'46.246
5	22.060	26.493	17.574	25.814	1'31.941	300,8	15:43'18.187
6	22.134	26.622	17.565	8'36.566	9'42.887P	302,5	15:53'01.074
7	29.297	27.690	18.035	26.223	1'41.245P		15:54'42.319
8	22.460	26.579	17.666	25.914	1'32.619	293,5	15:56'14.938
9	22.073	26.680	17.574	25.966	1'32.293	296,7	15:57'47.231
10	22.158	26.663	17.529	25.996	1'32.346	297,5	15:59'19.577
11	22.346	26.819	17.789	4'00.985	5'07.939P	292,7	16:04'27.516
12	29.173	27.431	17.826	26.395	1'40.825P		16:06'08.341
13	22.230	**26.377**	17.592	25.907	1'32.106	290,3	16:07'40.447
14	**22.031**	26.413	17.620	25.872	1'31.936	295,1	16:09'12.383
15	22.034	26.619	17.712	26.653	1'33.018	294,3	16:10'45.401
16	22.060	26.526	17.667	25.935	1'32.188	293,5	16:12'17.589
17	22.092	26.519	**17.515**	25.798	**1'31.924**	296,7	16:13'49.513
18	22.057	26.494	17.572	25.904	1'32.027	296,7	16:15'21.540

11° 45 J. GAGNE (1'31.936)

Lap	Seg.1	Seg.2	Seg.3	Seg.4	Lap Time	km/h	Local Time
							15:35'11.332
1	29.731	28.794	18.289	26.694	1'43.508P		15:36'54.840
2	23.060	31.866	18.189	27.154	1'40.269	295,1	15:38'35.109
3	22.240	26.768	17.772	25.909	1'32.689	304,2	15:40'07.798
4	22.120	26.776	17.748	26.160	1'32.804	**308,6**	15:41'40.602
5	21.993	26.552	17.488	25.972	1'32.005	306,8	15:43'12.607
6	**21.960**	26.651	17.584	26.167	1'32.362	305,9	15:44'44.969
7	25.281	27.141	17.627	4'45.328	5'55.377P	302,5	15:50'40.346
8	30.593	28.417	17.757	26.223	1'42.990P		15:52'23.336
9	22.004	26.566	17.457	25.909	**1'31.936**	300,0	15:53'55.272
10	22.113	26.623	17.607	26.220	1'32.563	299,2	15:55'27.835
11	22.179	26.701	17.521	26.038	1'32.439	299,2	15:57'00.274
12	22.249	26.812	17.513	26.123	1'32.697	299,2	15:58'32.971
13	23.171	27.490	17.718	7'30.928	8'39.307P	299,2	16:07'12.278
14	32.982	27.885	17.704	26.607	1'45.178P		16:08'57.456

12° 32 L. SAVADORI (1'31.982)

Lap	Seg.1	Seg.2	Seg.3	Seg.4	Lap Time	km/h	Local Time
							15:35'32.120
1	29.957	28.744	20.445	26.676	1'45.822P		15:37'17.942
2	22.142	26.580	17.629	25.738	1'32.089	300,0	15:38'50.031
3	21.959	**26.551**	17.612	25.860	**1'31.982**	**305,1**	15:40'22.013
4	**21.937**	26.684	**17.594**	25.860	1'32.075	304,2	15:41'54.088
5	22.118	33.823	19.387	26.883	1'42.211	303,4	15:43'36.299
6	22.216	26.701	17.777	25.856	1'32.550	300,8	15:45'08.849
7	23.171	27.662	18.198	8'03.774	9'12.805P	297,5	15:54'21.654
8	28.943	27.782	17.829	26.476	1'41.030P		15:56'02.684
9	22.207	26.772	17.620	25.815	1'32.414	295,9	15:57'35.098
10	22.179	26.757	17.619	25.998	1'32.553	299,2	15:59'07.651
11	25.694	39.469	19.471	5'42.953	7'07.587P	297,5	16:06'15.238
12	40.282	27.685	18.114	27.893	1'53.974P		16:08'09.212
13	21.986	26.861	18.065	4'37.382	5'44.294P	296,7	16:13'53.506
14	31.378	29.138	17.627	25.780	1'43.923P		16:15'37.429

13° 54 T. RAZGATLIOGLU (1'32.079)

Lap	Seg.1	Seg.2	Seg.3	Seg.4	Lap Time	km/h	Local Time
							15:35'31.812
1	27.444	28.651	19.184	26.618	1'41.897P		15:37'13.709
2	22.634	27.083	17.775	27.121	1'34.613	295,9	15:38'48.322
3	22.330	28.699	17.884	26.253	1'35.166	296,7	15:40'23.488
4	22.215	26.735	17.752	26.073	1'32.775	298,3	15:41'56.263
5	23.930	28.010	17.896	6'07.654	7'17.490P	297,5	15:49'13.753
6	30.858	28.725	17.798	26.124	1'43.505P		15:50'57.258
7	22.199	26.844	17.604	25.902	1'32.549	295,9	15:52'29.807

23/02/2018 **P = Pits In/Out - C = Lap Time Cancelled**

These data/results cannot be reproduced, stored and/or transmitted in whole or in part by any manner of electronic, mechanical, photocopying, recording, broadcasting or otherwise now known or herein after developed without the previous express consent by the copyright owner, except for reproduction in daily press and regular printed publications on sale to the public within 60 days of the event related to those data/results and always provided that copyright symbol appears together as follows below.
© DORNA WSBK ORGANIZATION Srl 2018

PIRELLI
Official Tyre Supplier
TISSOT
SWISS WATCHES SINCE 1853
Official Timekeeper

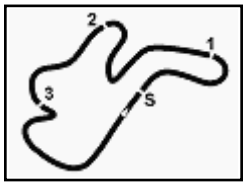

Australian Round, 23-24-25 February 2018

World Superbike - Chronological Analysis Free Practice 3rd Session

Phillip Island 4.445 m

8	22.117	35.323	18.270	12'10.790	13'26.500P	297,5	16:05'56.307
9	28.089	26.921	17.598	25.999	1'38.607P		16:07'34.914
10	21.956	26.663	17.505	25.955	**1'32.079**	295,9	16:09'06.993
11	**21.950**	**26.539**	17.630	26.379	1'32.498	**299,2**	16:10'39.491
12	22.073	26.725	17.556	26.036	1'32.390	**299,2**	16:12'11.881
13	24.261	33.152	17.659	25.954	1'41.026	295,1	16:13'52.907
14	22.042	26.628	**17.481**	25.938	1'32.089	298,3	16:15'24.996

14° 36 L. MERCADO (1'32.285)

Lap	Seg.1	Seg.2	Seg.3	Seg.4	Lap Time	km/h	Local Time
							15:35'10.866
1	29.686	28.686	18.571	26.562	1'43.505P		15:36'54.371
2	23.045	27.849	18.000	29.350	1'38.244	297,5	15:38'32.615
3	22.732	27.071	17.767	26.222	1'33.792	295,9	15:40'06.407
4	22.259	27.100	17.688	26.039	1'33.086	**301,7**	15:41'39.493
5	22.306	26.908	17.647	26.238	1'33.099	**301,7**	15:43'12.592
6	22.342	26.876	17.851	26.148	1'33.217	297,5	15:44'45.809
7	22.357	26.897	17.795	26.124	1'33.173	**301,7**	15:46'18.982
8	25.820	32.932	17.755	26.287	1'42.794	294,3	15:48'01.776
9	22.487	26.990	17.725	9'31.016	10'38.218P	298,3	15:58'39.994
10	32.546	29.591	17.861	26.329	1'46.327P		16:00'26.321
11	22.484	26.974	17.775	26.209	1'33.442	295,9	16:01'59.763
12	22.489	26.887	17.820	26.236	1'33.432	294,3	16:03'33.195
13	23.356	27.123	17.849	4'12.054	5'20.382P	291,1	16:08'53.577
14	39.452	29.531	23.708	30.248	2'02.939P		16:10'56.516
15	**22.080**	**26.667**	**17.537**	26.001	**1'32.285**	300,0	16:12'28.801
16	22.092	26.722	17.609	26.088	1'32.511	296,7	16:14'01.312
17	25.827	27.748	17.665	26.155	1'37.395	296,7	16:15'38.707

15° 68 Y. HERNANDEZ (1'32.347)

Lap	Seg.1	Seg.2	Seg.3	Seg.4	Lap Time	km/h	Local Time
							15:38'03.542
1	29.143	28.982	18.684	27.067	1'43.876P		15:39'47.418
2	22.792	27.200	17.935	25.944	1'33.871	295,9	15:41'21.289
3	22.255	26.992	17.832	26.230	1'33.309	295,9	15:42'54.598
4	22.125	26.980	17.778	26.120	1'33.003	294,3	15:44'27.601
5	22.148	**26.751**	17.628	25.820	**1'32.347**	294,3	15:45'59.948
6	**22.079**	26.898	17.728	26.109	1'32.814	**297,5**	15:47'32.762
7	22.296	27.093	17.926	8'08.376	9'15.691P	295,9	15:56'48.453
8	27.478	27.549	18.110	27.610	1'40.747P		15:58'29.200
9	22.381	27.136	17.743	26.134	1'33.394	291,9	16:00'02.594
10	22.340	27.175	17.720	4'26.619	5'33.854P	290,3	16:05'36.448
11	28.804	27.783	17.961	29.735	1'44.283P		16:07'20.731
12	22.164	27.127	17.642	26.002	1'32.935	295,9	16:08'53.666
13	22.997	30.179	17.742	30.790	1'41.708	290,3	16:10'35.374
14	22.128	26.827	**17.591**	26.091	1'32.637	291,9	16:12'08.011
15	22.200	26.910	17.755	26.048	1'32.913	292,7	16:13'40.924
16	24.863	27.513	18.003	30.882	1'41.261	292,7	16:15'22.185

16° 40 R. RAMOS (1'32.676)

Lap	Seg.1	Seg.2	Seg.3	Seg.4	Lap Time	km/h	Local Time
							15:35'13.312
1	28.831	28.589	18.240	26.261	1'41.921P		15:36'55.233
2	23.012	31.604	18.284	26.179	1'39.079	**306,8**	15:38'34.312
3	22.288	27.426	18.253	25.947	1'33.914	305,1	15:40'08.226
4	**22.030**	26.881	17.700	26.065	**1'32.676**	**306,8**	15:41'40.902
5	22.064	28.178	17.906	5'45.256	6'53.404P	304,2	15:48'34.306
6	28.256	28.392	17.879	26.082	1'40.609P		15:50'14.915
7	22.368	26.915	17.757	26.038	1'33.078	295,1	15:51'47.993
8	22.211	33.360	18.357	4'57.221	6'11.149P	295,1	15:57'59.142
9	28.001	28.916	18.220	28.173	1'43.310P		15:59'42.452
10	22.154	35.866	17.806	26.000	1'41.826	297,5	16:01'24.278
11	22.205	26.742	17.684	26.221	1'32.852	292,7	16:02'57.130
12	22.289	**26.716**	17.720	26.183	1'32.908	293,5	16:04'30.038
13	22.826	27.517	18.145	5'06.643	6'15.131P	291,9	16:10'45.169
14	27.950	28.867	21.498	27.793	1'46.108P		16:12'31.277
15	23.078	36.641	17.930	26.027	1'43.676	297,5	16:14'14.953
16	22.073	26.893	**17.660**	26.185	1'32.811	296,7	16:15'47.764

17° 17 T. HERFOSS (1'32.985)

Lap	Seg.1	Seg.2	Seg.3	Seg.4	Lap Time	km/h	Local Time
							15:35'11.757
1	29.362	28.955	18.440	26.665	1'43.422P		15:36'55.179
2	22.867	27.790	18.152	29.054	1'37.863	287,2	15:38'33.042
3	22.356	27.256	17.748	26.226	1'33.586	289,5	15:40'06.628
4	22.282	27.049	17.756	25.898	**1'32.985**	**294,3**	15:41'39.613
5	**22.276**	27.641	17.937	28.578	1'36.432	293,5	15:43'16.045
6	22.437	**26.844**	17.842	26.153	1'33.276	291,9	15:44'49.321
7	23.803	30.692	21.543	8'22.958	9'38.996P	291,1	15:54'28.317
8	27.848	30.118	20.125	26.469	1'44.560P		15:56'12.877
9	22.446	27.127	17.785	26.188	1'33.546	291,1	15:57'46.423
10	23.307	26.872	**17.738**	7'47.766	8'55.683P	289,5	16:06'42.106
11	28.892	30.076	19.166	26.787	1'44.921P		16:08'27.027
12	22.851	29.665	17.974	26.538	1'37.028	285,7	16:10'04.055

18° 25 D. FALZON (1'32.991)

Lap	Seg.1	Seg.2	Seg.3	Seg.4	Lap Time	km/h	Local Time
							15:35'12.100
1	29.723	28.668	18.357	26.683	1'43.431P		15:36'55.531
2	22.969	27.861	17.979	26.777	1'35.586	**297,5**	15:38'31.117
3	22.616	27.446	18.310	26.254	1'34.626	290,3	15:40'05.743
4	22.667	40.358	18.742	29.305	1'51.072	291,1	15:41'56.815
5	22.749	28.982	18.120	26.690	1'36.541	290,3	15:43'33.356
6	22.956	29.748	18.816	13'04.314	14'15.834P	282,7	15:57'49.190
7	37.742	30.012	17.891	26.570	1'52.215P		15:59'41.405
8	**22.420**	**26.899**	**17.682**	25.990	**1'32.991**	290,3	16:01'14.396
9	22.509	27.123	18.004	26.263	1'33.899	280,5	16:02'48.295
10	22.492	27.165	17.918	26.335	1'33.910	278,4	16:04'22.205
11	22.470	27.168	18.060	26.471	1'34.169	281,3	16:05'56.374
12	22.778	27.230	18.061	26.471	1'34.540	276,2	16:07'30.914

19° 99 P. JACOBSEN (1'33.088)

Lap	Seg.1	Seg.2	Seg.3	Seg.4	Lap Time	km/h	Local Time
							15:35'42.856
1	29.497	28.421	18.453	27.089	1'43.460P		15:37'26.316
2	22.757	26.915	18.048	26.493	1'34.213	295,1	15:39'00.529
3	22.541	29.017	18.435	26.585	1'36.578	295,9	15:40'37.107
4	22.446	26.855	17.913	26.643	1'33.857	295,9	15:42'10.964
5	22.368	27.155	17.930	26.527	1'33.980	**301,7**	15:43'44.944
6	23.257	30.300	18.540	12'51.748	14'03.845P	298,3	15:57'48.789
7	35.917	28.048	18.109	26.475	1'48.549P		15:59'37.338
8	22.349	26.914	17.810	26.191	1'33.264	293,5	16:01'10.602
9	22.432	27.173	21.806	10'00.036	11'11.447P	292,7	16:12'22.049
10	35.289	28.030	18.021	26.463	1'47.803P		16:14'09.852
11	**22.249**	**26.791**	**17.808**	26.240	**1'33.088**	291,9	16:15'42.940

20° 37 O. JEZEK (1'33.553)

Lap	Seg.1	Seg.2	Seg.3	Seg.4	Lap Time	km/h	Local Time
							15:35'11.124
1	29.565	28.799	18.477	26.553	1'43.394P		15:36'54.518
2	23.085	28.054	18.229	26.954	1'36.322	289,5	15:38'30.840
3	22.360	27.207	18.123	26.130	1'33.820	294,3	15:40'04.660
4	22.324	27.236	17.911	26.102	1'33.573	292,7	15:41'38.233
5	22.315	**26.913**	18.027	26.298	**1'33.553**	**295,9**	15:43'11.786
6	22.419	27.332	17.960	26.306	1'34.017	294,3	15:44'45.803
7	22.790	27.228	17.899	26.212	1'34.129	287,2	15:46'19.932
8	22.567	27.217	18.057	26.326	1'34.167	295,1	15:47'54.099
9	25.850	28.806	21.582	9'14.625	10'30.863P	287,2	15:58'24.962

23/02/2018 **P = Pits In/Out - C = Lap Time Cancelled**

These data/results cannot be reproduced, stored and/or transmitted in whole or in part by any manner of electronic, mechanical, photocopying, recording, broadcasting or otherwise now known or herein after developed without the previous express consent by the copyright owner, except for reproduction in daily press and regular printed publications on sale to the public within 60 days of the event related to those data/results and always provided that copyright symbol appears together as follows below.
© DORNA WSBK ORGANIZATION Srl 2018

PIRELLI
Official Tyre Supplier
TISSOT
SWISS WATCHES SINCE 1853
Official Timekeeper

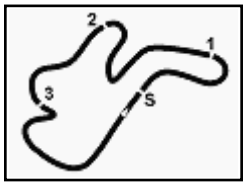

Phillip Island 4.445 m

Australian Round, 23-24-25 February 2018

World Superbike - Chronological Analysis Free Practice 3rd Session

10	37.746	29.940	20.215	30.698	1'58.599P		16:00'23.561
11	**22.220**	36.845	18.647	26.693	1'44.405	290,3	16:02'07.966
12	23.908	28.244	18.569	2'25.535	3'36.256P	278,4	16:05'44.222
13	31.610	29.019	20.632	26.365	1'47.626P		16:07'31.848
14	22.284	27.236	18.068	26.220	1'33.808	291,9	16:09'05.656
15	22.395	27.029	17.860	26.414	1'33.698	288,0	16:10'39.354
16	22.586	27.050	**17.813**	26.373	1'33.822	288,0	16:12'13.176
17	22.484	27.494	19.570	30.932	1'40.480	289,5	16:13'53.656
18	22.420	27.127	17.955	26.350	1'33.852	293,5	16:15'27.508

21° **76 L. BAZ (1'33.598)**

Lap	Seg.1	Seg.2	Seg.3	Seg.4	Lap Time	km/h	Local Time
							15:35'11.475
1	28.672	28.613	18.667	26.645	1'42.597P		15:36'54.072
2	23.048	28.431	18.156	28.555	1'38.190	289,5	15:38'32.262
3	22.784	27.987	17.972	26.175	1'34.918	291,1	15:40'07.180
4	**22.189**	27.070	**17.907**	27.295	1'34.461	300,0	15:41'41.641
5	22.213	**27.067**	17.950	26.368	**1'33.598**	**305,1**	15:43'15.239

23/02/2018 **P = Pits In/Out - C = Lap Time Cancelled**

These data/results cannot be reproduced, stored and/or transmitted in whole or in part by any manner of electronic, mechanical, photocopying, recording, broadcasting or otherwise now known or herein after developed without the previous express consent by the copyright owner, except for reproduction in daily press and regular printed publications on sale to the public within 60 days of the event related to those data/results and always provided that copyright symbol appears together as follows below.
© DORNA WSBK ORGANIZATION Srl 2018

PIRELLI
Official Tyre Supplier
TISSOT
SWISS WATCHES SINCE 1853
Official Timekeeper