SBK MOTUL

5.4

WorldSBK

102/01

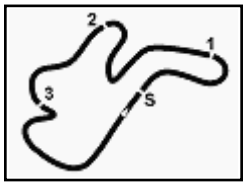

Australian Round, 23-24-25 February 2018

World Superbike - Chronological Analysis Free Practice 4th Session

Phillip Island 4.445 m

1° 12 X. FORES (1'31.050)

Lap	Seg.1	Seg.2	Seg.3	Seg.4	Lap Time	km/h	Local Time
							9:40'40.994
1	38.332	43.285	30.216	10'24.180	12'16.013P		9:52'57.007
2	34.734	27.831	18.229	25.848	1'46.642P		9:54'43.649
3	21.763	26.614	17.364	25.309	**1'31.050**	314,9	9:56'14.699
4	**21.719**	**26.605**	**17.361**	25.543	1'31.228	**315,8**	9:57'45.927
5	21.729	26.616	17.436	25.499	1'31.280	314,0	9:59'17.207
6	21.723	26.698	17.457	25.594	1'31.472	312,1	10:00'48.679
7	24.306	27.570	17.503	25.696	1'35.075	314,0	10:02'23.754
8	21.745	26.745	17.505	25.569	1'31.564	314,9	10:03'55.318

2° 1 J. REA (1'31.194)

Lap	Seg.1	Seg.2	Seg.3	Seg.4	Lap Time	km/h	Local Time
							9:40'09.980
1	28.734	28.248	18.277	1'24.266	2'39.525P		9:42'49.505
2	33.045	27.121	17.714	25.832	1'43.712		9:44'33.217
3	21.862	26.448	18.289	3'06.070	4'12.669P	314,0	9:48'45.886
4	32.195	27.038	17.985	26.321	1'43.539P		9:50'29.425
5	21.728	**26.413**	17.531	25.570	1'31.242	310,3	9:52'00.667
6	21.977	26.543	17.486	25.701	1'31.707	311,2	9:53'32.374
7	21.766	26.475	**17.383**	25.624	1'31.248	311,2	9:55'03.622
8	**21.711**	26.586	17.400	25.497	**1'31.194**	314,0	9:56'34.816
9	21.830	26.494	17.463	25.564	1'31.351	**318,6**	9:58'06.167
10	21.881	26.742	17.551	25.682	1'31.856	313,0	9:59'38.023
11	21.811	26.597	17.481	25.602	1'31.491	313,0	10:01'09.514
12	21.780	26.612	17.477	25.778	1'31.647	313,0	10:02'41.161

3° 66 T. SYKES (1'31.245)

Lap	Seg.1	Seg.2	Seg.3	Seg.4	Lap Time	km/h	Local Time
							9:41'18.098
1	28.011	28.269	18.365	26.319	1'40.964P		9:42'59.062
2	22.072	26.809	17.651	25.581	1'32.113	309,5	9:44'31.175
3	22.047	26.612	18.666	4'13.616	5'20.941P	**310,3**	9:49'52.116
4	32.356	27.972	18.187	25.834	1'44.349P		9:51'36.465
5	21.819	26.549	17.508	25.642	1'31.518	308,6	9:53'07.983
6	**21.756**	**26.397**	17.537	25.640	1'31.330	308,6	9:54'39.313
7	22.430	27.527	17.916	25.790	1'33.663	**310,3**	9:56'12.976
8	21.837	26.495	**17.424**	25.489	**1'31.245**	309,5	9:57'44.221
9	21.881	26.483	17.486	25.559	1'31.409	308,6	9:59'15.630
10	21.966	26.501	17.501	25.675	1'31.643	308,6	10:00'47.273
11	21.791	26.572	17.481	25.620	1'31.464	308,6	10:02'18.737
12	23.064	27.850	20.672	26.523	1'38.109	308,6	10:03'56.846

4° 22 A. LOWES (1'31.305)

Lap	Seg.1	Seg.2	Seg.3	Seg.4	Lap Time	km/h	Local Time
							9:40'56.987
1	31.583	28.777	18.360	26.560	1'45.280P		9:42'42.267
2	21.951	26.816	17.667	25.605	1'32.039	311,2	9:44'14.306
3	21.741	26.508	17.999	25.800	1'32.048	314,0	9:45'46.354
4	24.401	28.877	20.124	2'57.394	4'10.796P	306,8	9:49'57.150
5	31.969	27.136	17.939	25.790	1'42.834P		9:51'39.984
6	21.808	**26.474**	17.562	25.461	**1'31.305**	312,1	9:53'11.289
7	**21.715**	26.636	17.640	25.632	1'31.623	**314,9**	9:54'42.912
8	21.797	26.617	17.698	25.636	1'31.748	314,0	9:56'14.660
9	22.034	26.718	17.645	25.758	1'32.155	312,1	9:57'46.815
10	21.726	26.534	**17.521**	25.677	1'31.458	**314,9**	9:59'18.273
11	21.795	26.647	17.676	25.640	1'31.758	314,0	10:00'50.031
12	22.079	26.634	17.625	25.787	1'32.125	**314,9**	10:02'22.156
13	21.982	26.671	17.704	25.942	1'32.299	311,2	10:03'54.455

5° 33 M. MELANDRI (1'31.307)

Lap	Seg.1	Seg.2	Seg.3	Seg.4	Lap Time	km/h	Local Time
							9:40'29.516
1	29.563	31.351	19.397	27.005	1'47.316P		9:42'16.832
2	23.442	28.903	18.495	25.925	1'36.765	310,3	9:43'53.597
3	22.172	26.680	17.687	25.443	1'31.982	312,1	9:45'25.579
4	22.698	32.213	20.383	2'49.895	4'05.189P	314,0	9:49'30.768
5	35.881	28.200	18.204	26.185	1'48.470P		9:51'19.238
6	21.923	26.481	**17.524**	25.379	**1'31.307**	312,1	9:52'50.545
7	21.908	26.600	17.582	25.657	1'31.747	314,0	9:54'22.292
8	**21.900**	26.512	17.583	25.527	1'31.522	314,0	9:55'53.814
9	23.148	29.658	19.471	27.280	1'39.557	**314,9**	9:57'33.371
10	30.778	35.264	18.201	26.158	1'50.401	313,0	9:59'23.772
11	21.988	26.490	23.364	28.705	1'40.547	311,2	10:01'04.319
12	22.080	**26.457**	21.970	27.399	1'37.906	**314,9**	10:02'42.225

6° 50 E. LAVERTY (1'31.346)

Lap	Seg.1	Seg.2	Seg.3	Seg.4	Lap Time	km/h	Local Time
							9:40'14.607
1	29.363	29.037	18.489	27.182	1'44.071P		9:41'58.678
2	21.848	26.822	**17.556**	25.679	1'31.905	**314,0**	9:43'30.583
3	21.871	26.518	17.716	25.279	1'31.384	**314,0**	9:45'01.967
4	**21.749**	26.567	19.750	5'33.979	6'42.045P	**314,0**	9:51'44.012
5	34.476	27.453	18.314	25.664	1'45.907P		9:53'29.919
6	21.822	26.536	17.690	25.422	1'31.470	313,0	9:55'01.389
7	21.811	**26.470**	17.647	25.418	**1'31.346**	311,2	9:56'32.735
8	21.896	26.579	17.780	25.521	1'31.776	313,0	9:58'04.511
9	21.908	26.561	17.747	25.553	1'31.769	**314,0**	9:59'36.280
10	21.974	26.526	17.675	25.473	1'31.648	312,1	10:01'07.928
11	21.995	26.611	17.733	25.559	1'31.898	312,1	10:02'39.826

7° 32 L. SAVADORI (1'31.473)

Lap	Seg.1	Seg.2	Seg.3	Seg.4	Lap Time	km/h	Local Time
							9:40'19.264
1	28.591	28.441	19.029	26.549	1'42.610P		9:42'01.874
2	22.127	27.113	18.125	25.662	1'33.027	308,6	9:43'34.901
3	22.270	26.707	17.658	25.466	1'32.101	**313,0**	9:45'07.002
4	22.306	27.572	21.574	3'58.536	5'09.988P	309,5	9:50'16.990
5	38.703	30.810	17.719	25.525	1'52.757P		9:52'09.747
6	21.918	26.598	17.522	25.449	1'31.487	310,3	9:53'41.234
7	21.756	**26.494**	17.597	25.626	**1'31.473**	**313,0**	9:55'12.707
8	**21.755**	26.647	17.693	25.638	1'31.733	312,1	9:56'44.440
9	21.923	38.471	18.467	26.150	1'45.011	309,5	9:58'29.451
10	21.920	26.643	**17.480**	25.653	1'31.696	309,5	10:00'01.147
11	21.827	26.506	17.566	25.601	1'31.500	308,6	10:01'32.647
12	21.875	26.710	17.649	25.708	1'31.942	309,5	10:03'04.589

8° 7 C. DAVIES (1'31.490)

Lap	Seg.1	Seg.2	Seg.3	Seg.4	Lap Time	km/h	Local Time
							9:40'56.351
1	26.959	28.560	18.734	26.462	1'40.715P		9:42'37.066
2	22.076	26.682	17.751	25.805	1'32.314	312,1	9:44'09.380
3	21.838	26.594	19.403	26.504	1'34.339	312,1	9:45'43.719
4	24.355	28.584	20.430	1'55.053	3'08.422P	272,0	9:48'52.141
5	31.446	27.795	18.130	26.069	1'43.440P		9:50'35.581
6	21.896	26.591	17.793	25.695	1'31.975	312,1	9:52'07.556
7	22.073	26.452	17.657	25.643	1'31.825	311,2	9:53'39.381
8	21.805	26.697	17.622	30.290	1'36.414	**313,0**	9:55'15.795
9	21.916	26.477	17.683	25.638	1'31.714	**313,0**	9:56'47.509
10	**21.785**	26.434	17.657	25.660	1'31.536	312,1	9:58'19.045
11	21.805	26.527	**17.607**	25.675	1'31.614	309,5	9:59'50.659
12	21.867	**26.415**	17.612	25.596	**1'31.490**	309,5	10:01'22.149
13	21.818	26.428	17.616	25.746	1'31.608	311,2	10:02'53.757

9° 2 L. CAMIER (1'31.646)

Lap	Seg.1	Seg.2	Seg.3	Seg.4	Lap Time	km/h	Local Time
							9:40'38.547

24/02/2018 **P = Pits In/Out - C = Lap Time Cancelled**

These data/results cannot be reproduced, stored and/or transmitted in whole or in part by any manner of electronic, mechanical, photocopying, recording, broadcasting or otherwise now known or herein after developed without the previous express consent by the copyright owner, except for reproduction in daily press and regular printed publications on sale to the public within 60 days of the event related to those data/results and always provided that copyright symbol appears together as follows below.
© DORNA WSBK ORGANIZATION Srl 2018

PIRELLI
Official Tyre Supplier
TISSOT
SWISS WATCHES SINCE 1853
Official Timekeeper

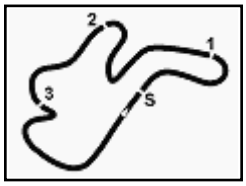

Phillip Island 4.445 m

Australian Round, 23-24-25 February 2018

World Superbike - Chronological Analysis Free Practice 4th Session

1	30.812	28.973	19.049	27.772	1'46.606P		9:42'25.153
2	23.245	29.847	18.721	26.188	1'38.001	308,6	9:44'03.154
3	21.982	26.852	17.748	25.896	1'32.478	311,2	9:45'35.632
4	23.852	29.073	19.192	5'10.876	6'22.993P	308,6	9:51'58.625
5	35.396	27.567	18.295	26.391	1'47.649P		9:53'46.274
6	**21.880**	26.729	17.686	25.715	1'32.010	312,1	9:55'18.284
7	22.731	28.229	18.252	26.393	1'35.605	**313,0**	9:56'53.889
8	21.978	26.756	**17.595**	25.711	1'32.040	311,2	9:58'25.929
9	21.928	26.616	17.636	25.782	1'31.962	**313,0**	9:59'57.891
10	21.987	**26.508**	17.600	25.701	1'31.796	309,5	10:01'29.687
11	21.882	26.513	17.627	25.624	**1'31.646**	309,5	10:03'01.333

10° 60 M. VAN DER MARK (1'31.695)

Lap	Seg.1	Seg.2	Seg.3	Seg.4	Lap Time	km/h	Local Time
							9:40'10.404
1	28.523	28.422	18.152	26.260	1'41.357P		9:41'51.761
2	22.001	**26.639**	17.723	25.546	1'31.909	307,7	9:43'23.670
3	21.838	26.647	17.683	25.527	**1'31.695**	310,3	9:44'55.365
4	22.201	26.853	23.283	3'06.830	4'19.167P	311,2	9:49'14.532
5	32.536	27.075	17.873	25.623	1'43.107P		9:50'57.639
6	21.812	26.762	17.632	25.561	1'31.767	312,1	9:52'29.406
7	**21.786**	26.901	**17.598**	25.571	1'31.856	311,2	9:54'01.262
8	21.851	26.795	17.940	25.801	1'32.387	313,0	9:55'33.649
9	21.999	26.688	17.684	25.584	1'31.955	**314,0**	9:57'05.604
10	21.834	26.787	17.704	25.603	1'31.928	309,5	9:58'37.532
11	21.846	26.748	17.648	25.601	1'31.843	308,6	10:00'09.375
12	21.876	26.737	17.670	25.636	1'31.919	307,7	10:01'41.294
13	21.863	26.759	17.715	25.745	1'32.082	307,7	10:03'13.376

11° 54 T. RAZGATLIOGLU (1'32.091)

Lap	Seg.1	Seg.2	Seg.3	Seg.4	Lap Time	km/h	Local Time
							9:40'29.385
1	27.955	29.282	18.756	26.463	1'42.456P		9:42'11.841
2	29.248	28.183	18.579	26.158	1'42.168	305,9	9:43'54.009
3	22.130	26.905	17.747	25.685	1'32.467	**311,2**	9:45'26.476
4	22.525	31.791	20.466	5'05.092	6'19.874P	310,3	9:51'46.350
5	31.015	28.272	18.841	25.879	1'44.007P		9:53'30.357
6	22.003	26.723	**17.628**	25.737	**1'32.091**	307,7	9:55'02.448
7	21.971	26.792	17.693	25.782	1'32.238	307,7	9:56'34.686
8	22.535	**26.680**	17.721	25.795	1'32.731	307,7	9:58'07.417
9	**21.933**	26.769	17.681	25.740	1'32.123	308,6	9:59'39.540
10	22.092	26.919	17.813	26.041	1'32.865	308,6	10:01'12.405
11	22.214	26.927	17.839	26.078	1'33.058	305,9	10:02'45.463

12° 40 R. RAMOS (1'32.105)

Lap	Seg.1	Seg.2	Seg.3	Seg.4	Lap Time	km/h	Local Time
							9:40'17.752
1	28.326	28.852	18.141	26.137	1'41.456P		9:41'59.208
2	22.500	27.358	17.803	25.884	1'33.545	301,7	9:43'32.753
3	28.779	27.541	17.849	25.755	1'39.924	**309,5**	9:45'12.677
4	22.123	28.137	20.933	2'07.558	3'18.751P	306,8	9:48'31.428
5	26.755	27.217	17.978	25.983	1'37.933P		9:50'09.361
6	22.092	26.834	17.802	25.682	1'32.410	304,2	9:51'41.771
7	22.083	**26.695**	**17.762**	25.691	1'32.231	308,6	9:53'14.002
8	**21.973**	26.735	17.794	25.603	**1'32.105**	306,8	9:54'46.107
9	21.978	27.009	17.877	27.000	1'33.864	308,6	9:56'19.971
10	22.108	26.834	17.775	26.066	1'32.783	307,7	9:57'52.754
11	22.144	26.794	17.822	25.752	1'32.512	304,2	9:59'25.266
12	22.025	26.732	17.787	25.825	1'32.369	305,9	10:00'57.635
13	42.491	27.943	18.110	27.928	1'56.472	304,2	10:02'54.107

13° 45 J. GAGNE (1'32.113)

Lap	Seg.1	Seg.2	Seg.3	Seg.4	Lap Time	km/h	Local Time
							9:40'10.709
1	29.593	29.254	18.675	26.671	1'44.193P		9:41'54.902
2	22.968	33.748	18.412	26.116	1'41.244	284,2	9:43'36.146
3	22.500	27.186	17.718	25.845	1'33.249	**310,3**	9:45'09.395
4	21.998	27.211	20.656	3'35.768	4'45.633P	307,7	9:49'55.028
5	33.753	27.870	17.927	25.949	1'45.499P		9:51'40.527
6	**21.922**	26.863	17.550	25.841	1'32.176	309,5	9:53'12.703
7	22.001	**26.862**	**17.523**	25.727	**1'32.113**	308,6	9:54'44.816
8	22.003	26.974	18.234	1'17.932	2'25.143P	307,7	9:57'09.959
9	34.799	27.841	18.015	26.309	1'46.964P		9:58'56.923
10	22.325	27.188	17.934	26.381	1'33.828	305,1	10:00'30.751
11	22.392	27.163	17.801	26.276	1'33.632	304,2	10:02'04.383
12	22.288	27.042	17.862	26.172	1'33.364	305,9	10:03'37.747

14° 81 J. TORRES (1'32.239)

Lap	Seg.1	Seg.2	Seg.3	Seg.4	Lap Time	km/h	Local Time
							9:40'34.438
1	29.252	28.964	18.687	26.916	1'43.819P		9:42'18.257
2	22.697	27.527	17.953	26.089	1'34.266	304,2	9:43'52.523
3	22.316	26.998	17.899	25.912	1'33.125	304,2	9:45'25.648
4	22.882	32.148	20.430	2'30.318	3'45.778P	305,1	9:49'11.426
5	27.960	27.531	17.978	25.879	1'39.348P		9:50'50.774
6	22.098	**26.704**	17.809	25.783	1'32.394	**305,9**	9:52'23.168
7	22.170	26.759	17.726	25.627	1'32.282	305,1	9:53'55.450
8	22.033	26.799	17.669	25.738	**1'32.239**	**305,9**	9:55'27.689
9	22.076	26.734	17.667	25.816	1'32.293	305,1	9:56'59.982
10	22.054	26.853	17.666	26.117	1'32.690	**305,9**	9:58'32.672
11	**22.016**	26.758	**17.633**	25.929	1'32.336	304,2	10:00'05.008
12	22.280	26.755	17.655	25.734	1'32.424	305,1	10:01'37.432
13	24.558	28.931	17.663	28.427	1'39.579	304,2	10:03'17.011

15° 68 Y. HERNANDEZ (1'32.362)

Lap	Seg.1	Seg.2	Seg.3	Seg.4	Lap Time	km/h	Local Time
							9:40'24.719
1	29.381	29.320	18.964	27.556	1'45.221P		9:42'09.940
2	22.695	27.878	18.298	26.264	1'35.135	301,7	9:43'45.075
3	22.377	27.273	18.092	26.204	1'33.946	304,2	9:45'19.021
4	22.434	28.901	19.139	5'43.637	6'54.111P	301,7	9:52'13.132
5	34.347	28.025	18.301	26.110	1'46.783P		9:53'59.915
6	22.579	27.178	17.874	25.806	1'33.437	304,2	9:55'33.352
7	22.446	**26.865**	**17.577**	25.508	1'32.396	303,4	9:57'05.748
8	22.058	26.992	17.705	25.607	**1'32.362**	305,1	9:58'38.110
9	**22.046**	26.913	17.764	25.805	1'32.528	**305,9**	10:00'10.638
10	22.122	26.902	17.780	25.905	1'32.709	304,2	10:01'43.347
11	22.260	27.058	17.817	26.122	1'33.257	303,4	10:03'16.604

16° 76 L. BAZ (1'32.672)

Lap	Seg.1	Seg.2	Seg.3	Seg.4	Lap Time	km/h	Local Time
							9:40'37.965
1	29.318	30.254	19.451	28.117	1'47.140P		9:42'25.105
2	22.716	28.072	18.365	26.539	1'35.692	305,1	9:44'00.797
3	22.200	27.393	18.074	26.340	1'34.007	305,9	9:45'34.804
4	24.975	30.559	20.084	2'49.068	4'04.686P	290,3	9:49'39.490
5	28.091	28.195	18.036	26.458	1'40.780P		9:51'20.270
6	**21.842**	**26.970**	**17.876**	25.984	**1'32.672**	**309,5**	9:52'52.942

17° 36 L. MERCADO (1'32.676)

Lap	Seg.1	Seg.2	Seg.3	Seg.4	Lap Time	km/h	Local Time
							9:40'10.518
1	29.407	28.722	19.097	27.077	1'44.303P		9:41'54.821
2	24.860	33.834	18.764	12'54.568	14'12.026P	287,2	9:56'06.847
3	35.127	28.910	18.228	26.136	1'48.401P		9:57'55.248
4	22.460	26.964	**17.665**	25.769	1'32.858	309,5	9:59'28.106
5	22.283	26.917	17.711	25.765	**1'32.676**	**311,2**	10:01'00.782
6	**22.264**	**26.804**	17.789	25.954	1'32.811	307,7	10:02'33.593

24/02/2018 **P = Pits In/Out - C = Lap Time Cancelled**

These data/results cannot be reproduced, stored and/or transmitted in whole or in part by any manner of electronic, mechanical, photocopying, recording, broadcasting or otherwise now known or herein after developed without the previous express consent by the copyright owner, except for reproduction in daily press and regular printed publications on sale to the public within 60 days of the event related to those data/results and always provided that copyright symbol appears together as follows below.
© DORNA WSBK ORGANIZATION Srl 2018

PIRELLI
Official Tyre Supplier
TISSOT
SWISS WATCHES SINCE 1853
Official Timekeeper

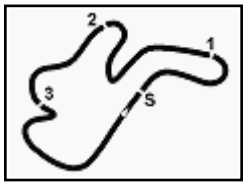

Phillip Island 4.445 m

Australian Round, 23-24-25 February 2018

World Superbike - Chronological Analysis Free Practice 4th Session

18° 47 W. MAXWELL (1'32.798)

Lap	Seg.1	Seg.2	Seg.3	Seg.4	Lap Time	km/h	Local Time
							9:41'09.009
1	29.674	30.344	19.557	27.032	1'46.607P		9:42'55.616
2	22.766	27.541	18.128	26.097	1'34.532	295,1	9:44'30.148
3	23.360	27.205	18.487	4'05.598	5'14.650P	296,7	9:49'44.798
4	27.505	27.651	18.191	26.153	1'39.500P		9:51'24.298
5	22.180	**26.993**	**17.792**	25.833	**1'32.798**	296,7	9:52'57.096
6	22.315	27.170	17.853	2'06.055	3'13.393P	295,9	9:56'10.489
7	32.382	27.770	17.881	26.055	1'44.088P		9:57'54.577
8	22.226	**26.993**	17.884	25.879	1'32.982	298,3	9:59'27.559
9	**22.107**	27.130	17.860	25.960	1'33.057	**299,2**	10:01'00.616

19° 99 P. JACOBSEN (1'33.530)

Lap	Seg.1	Seg.2	Seg.3	Seg.4	Lap Time	km/h	Local Time
							9:40'45.702
1	33.001	29.218	18.573	26.630	1'47.422P		9:42'33.124
2	22.443	**27.078**	**17.926**	26.083	**1'33.530**	305,9	9:44'06.654

20° 37 O. JEZEK (1'33.541)

Lap	Seg.1	Seg.2	Seg.3	Seg.4	Lap Time	km/h	Local Time
							9:40'09.978
1	29.199	29.240	19.186	27.233	1'44.858P		9:41'54.836
2	23.212	27.776	18.387	27.053	1'36.428	273,4	9:43'31.264
3	22.328	27.388	18.086	26.077	1'33.879	**302,5**	9:45'05.143
4	26.484	28.013	21.235	3'25.941	4'41.673P	299,2	9:49'46.816
5	36.462	28.890	18.387	26.264	1'50.003P		9:51'36.819
6	**22.323**	**27.165**	18.035	26.018	**1'33.541**	301,7	9:53'10.360
7	22.333	27.259	18.180	25.980	1'33.752	300,8	9:54'44.112
8	22.341	27.194	**17.961**	26.344	1'33.840	301,7	9:56'17.952
9	22.458	27.491	18.338	26.612	1'34.899	300,0	9:57'52.851
10	22.335	27.170	18.033	26.074	1'33.612	297,5	9:59'26.463

21° 25 D. FALZON (1'33.623)

Lap	Seg.1	Seg.2	Seg.3	Seg.4	Lap Time	km/h	Local Time
							9:40'32.034
1	28.339	29.589	19.060	27.425	1'44.413P		9:42'16.447
2	23.039	30.507	18.240	26.234	1'38.020	294,3	9:43'54.467
3	22.844	29.267	19.008	3'42.364	4'53.483P	**300,0**	9:48'47.950
4	28.518	27.756	18.650	26.850	1'41.774P		9:50'29.724
5	**22.407**	**27.184**	18.099	25.986	1'33.676	**300,0**	9:52'03.400
6	22.425	27.230	18.049	25.955	1'33.659	295,1	9:53'37.059
7	22.416	27.209	**17.984**	26.014	**1'33.623**	295,1	9:55'10.682
8	24.480	30.132	18.490	26.290	1'39.392	294,3	9:56'50.074
9	22.444	27.388	18.149	26.132	1'34.113	295,1	9:58'24.187
10	24.155	27.818	18.388	27.100	1'37.461	291,1	10:00'01.648

22° 17 T. HERFOSS (1'33.873)

Lap	Seg.1	Seg.2	Seg.3	Seg.4	Lap Time	km/h	Local Time
							9:40'10.802
1	29.550	32.918	18.477	27.173	1'48.118P		9:41'58.920
2	**22.464**	27.354	17.911	26.144	**1'33.873**	**300,0**	9:43'32.793
3	22.678	**27.168**	17.934	26.100	1'33.880	295,1	9:45'06.673
4	25.377	28.784	21.955	4'26.687	5'42.803P	294,3	9:50'49.476
5	27.879	29.101	**17.907**	26.000	1'40.887P		9:52'30.363
6	24.491	45.003	22.632	29.222	2'01.348	293,5	9:54'31.711
7	22.730	27.282	18.285	26.504	1'34.801	294,3	9:56'06.512
8	22.520	29.894	18.993	3'19.304	4'30.711P	295,1	10:00'37.223
9	34.308	32.178	19.362	28.657	1'54.505P		10:02'31.728

24/02/2018 **P = Pits In/Out - C = Lap Time Cancelled**

These data/results cannot be reproduced, stored and/or transmitted in whole or in part by any manner of electronic, mechanical, photocopying, recording, broadcasting or otherwise now known or herein after developed without the previous express consent by the copyright owner, except for reproduction in daily press and regular printed publications on sale to the public within 60 days of the event related to those data/results and always provided that copyright symbol appears together as follows below.
© DORNA WSBK ORGANIZATION Srl 2018

PIRELLI
Official Tyre Supplier
TISSOT
SWISS WATCHES SINCE 1853
Official Timekeeper