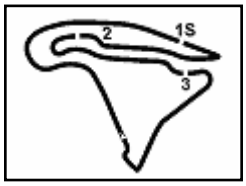

Magny-Cours 4.411 m

ACERBIS French Round, 28 - 30 September 2018
World Superbike - Chronological Analysis Race 2

Start at 15:15'28.351

1° 1 J. REA (1'37.397)

Lap	Seg.1	Seg.2	Seg.3	Seg.4	Lap Time	km/h	Local Time
1		21.803	22.060	24.918	1'38.338	279,8	15:17'06.689
2	29.122	21.689	22.108	24.911	1'37.830	278,4	15:18'44.519
3	29.219	21.925	22.161	**24.843**	1'38.148	282,0	15:20'22.667
4	29.040	21.464	**21.868**	25.104	1'37.476	285,7	15:22'00.143
5	29.143	21.356	21.992	24.906	**1'37.397**	289,5	15:23'37.540
6	29.107	21.596	22.072	24.991	1'37.766	282,7	15:25'15.306
7	**29.022**	21.589	22.015	25.054	1'37.680	285,7	15:26'52.986
8	29.078	21.532	22.133	25.015	1'37.758	288,8	15:28'30.744
9	29.234	21.961	21.983	25.062	1'38.240	291,9	15:30'08.984
10	29.133	21.524	21.996	24.928	1'37.581	284,2	15:31'46.565
11	29.126	21.519	22.177	25.168	1'37.990	287,2	15:33'24.555
12	29.277	21.643	22.174	25.090	1'38.184	290,3	15:35'02.739
13	29.244	21.299	22.019	24.880	1'37.442	290,3	15:36'40.181
14	29.229	21.519	22.115	25.096	1'37.959	287,2	15:38'18.140
15	29.444	21.445	22.176	25.025	1'38.090	288,0	15:39'56.230
16	29.406	21.337	22.187	25.038	1'37.968	290,3	15:41'34.198
17	29.420	21.331	22.216	25.093	1'38.060	291,1	15:43'12.258
18	29.314	**21.282**	22.223	24.928	1'37.747	291,1	15:44'50.005
19	29.275	21.353	22.255	24.980	1'37.863	**292,7**	15:46'27.868
20	29.475	21.481	22.125	25.129	1'38.210	**292,7**	15:48'06.078
21	29.445	21.496	22.296	25.400	1'38.637	291,9	15:49'44.715

Race Time 34'16.364

2° 7 C. DAVIES (1'37.363)

Lap	Seg.1	Seg.2	Seg.3	Seg.4	Lap Time	km/h	Local Time
1		21.292	22.368	24.935	1'37.854	285,7	15:17'06.205
2	29.246	21.259	**21.974**	**24.884**	**1'37.363**	285,0	15:18'43.568
3	29.288	21.432	22.020	24.935	1'37.675	288,0	15:20'21.243
4	29.354	21.345	22.116	25.067	1'37.882	288,8	15:21'59.125
5	29.267	21.462	22.113	25.032	1'37.874	291,1	15:23'36.999
6	29.324	21.371	22.029	25.101	1'37.825	289,5	15:25'14.824
7	29.421	**21.206**	22.213	24.984	1'37.824	288,0	15:26'52.648
8	29.384	21.399	22.156	25.007	1'37.946	**291,9**	15:28'30.594
9	29.335	21.448	22.054	25.012	1'37.849	**291,9**	15:30'08.443
10	29.396	21.384	22.057	24.983	1'37.820	288,8	15:31'46.263
11	29.408	21.362	22.244	25.088	1'38.102	289,5	15:33'24.365
12	29.423	21.559	22.498	25.088	1'38.568	**291,9**	15:35'02.933
13	**29.220**	21.597	22.146	25.016	1'37.979	282,7	15:36'40.912
14	29.369	21.584	22.098	25.151	1'38.202	286,5	15:38'19.114
15	29.391	21.416	22.190	25.029	1'38.026	286,5	15:39'57.140
16	29.405	21.437	22.204	25.033	1'38.079	290,3	15:41'35.219
17	29.369	21.517	22.063	25.131	1'38.080	282,7	15:43'13.299
18	29.373	21.613	22.090	25.093	1'38.169	287,2	15:44'51.468
19	29.446	21.420	22.272	25.048	1'38.186	291,1	15:46'29.654
20	29.512	21.475	22.056	25.239	1'38.282	288,8	15:48'07.936
21	29.488	21.619	22.239	25.237	1'38.583	285,7	15:49'46.519

Race Time 34'18.168

3° 60 M. VAN DER MARK (1'37.558)

Lap	Seg.1	Seg.2	Seg.3	Seg.4	Lap Time	km/h	Local Time
1		21.667	22.108	25.133	1'38.177	285,0	15:17'06.528
2	29.075	21.653	22.121	25.004	1'37.853	282,0	15:18'44.381
3	29.420	21.654	22.441	25.100	1'38.615	287,2	15:20'22.996
4	**29.005**	21.716	**22.095**	24.945	1'37.761	288,0	15:22'00.757
5	29.021	21.514	22.183	24.990	1'37.708	289,5	15:23'38.465
6	29.104	21.552	22.113	**24.927**	1'37.696	288,8	15:25'16.161
7	29.173	**21.428**	**22.095**	24.968	1'37.664	291,1	15:26'53.825
8	29.185	21.483	22.175	25.031	1'37.874	291,1	15:28'31.699
9	29.117	21.451	22.135	25.046	1'37.749	290,3	15:30'09.448
10	29.025	21.443	22.145	24.945	**1'37.558**	290,3	15:31'47.006
11	29.184	21.734	22.255	25.057	1'38.230	286,5	15:33'25.236
12	29.084	21.593	22.255	25.124	1'38.056	288,8	15:35'03.292
13	29.334	21.519	22.205	25.018	1'38.076	289,5	15:36'41.368
14	29.255	21.584	22.211	25.290	1'38.340	287,2	15:38'19.708
15	29.238	21.640	22.231	25.104	1'38.213	288,8	15:39'57.921
16	29.303	21.555	22.280	25.033	1'38.171	**292,7**	15:41'36.092
17	29.216	21.747	22.301	25.048	1'38.312	288,8	15:43'14.404
18	29.265	21.587	22.334	25.161	1'38.347	290,3	15:44'52.751
19	29.309	21.653	22.295	25.223	1'38.480	290,3	15:46'31.231
20	29.281	21.612	22.229	25.134	1'38.256	**292,7**	15:48'09.487
21	29.379	21.689	22.551	25.161	1'38.780	291,9	15:49'48.267

Race Time 34'19.916

4° 66 T. SYKES (1'37.791)

Lap	Seg.1	Seg.2	Seg.3	Seg.4	Lap Time	km/h	Local Time
1		22.154	22.367	25.451	1'39.861	276,2	15:17'08.212
2	29.336	21.924	22.142	25.037	1'38.439	276,9	15:18'46.651
3	29.268	21.596	**22.075**	25.002	1'37.941	282,0	15:20'24.592
4	29.327	21.810	22.128	24.975	1'38.240	279,1	15:22'02.832
5	29.288	21.678	22.112	24.923	1'38.001	280,5	15:23'40.833
6	29.301	**21.413**	22.227	24.942	1'37.883	286,5	15:25'18.716
7	29.337	21.535	22.261	24.778	1'37.911	283,5	15:26'56.627
8	29.367	21.551	22.147	24.868	1'37.933	283,5	15:28'34.560
9	29.326	21.450	22.305	24.957	1'38.038	288,8	15:30'12.598
10	29.342	21.467	22.171	24.883	1'37.863	288,0	15:31'50.461
11	29.332	21.523	22.265	24.923	1'38.043	288,0	15:33'28.504
12	29.391	21.552	22.113	**24.735**	**1'37.791**	284,2	15:35'06.295
13	29.413	21.436	22.133	24.948	1'37.930	286,5	15:36'44.225
14	29.419	21.577	22.239	24.803	1'38.038	**289,5**	15:38'22.263
15	29.461	21.439	22.201	24.971	1'38.072	288,8	15:40'00.335
16	29.451	21.568	22.224	24.868	1'38.111	286,5	15:41'38.446
17	29.348	21.481	22.204	25.036	1'38.069	288,0	15:43'16.515
18	29.431	21.511	22.294	24.908	1'38.144	285,7	15:44'54.659
19	**29.253**	21.420	22.245	25.337	1'38.255	283,5	15:46'32.914
20	29.279	21.732	22.240	25.163	1'38.414	283,5	15:48'11.328
21	29.325	21.673	22.188	25.080	1'38.266	283,5	15:49'49.594

Race Time 34'21.243

5° 33 M. MELANDRI (1'37.510)

Lap	Seg.1	Seg.2	Seg.3	Seg.4	Lap Time	km/h	Local Time
1		21.804	22.474	25.274	1'38.958	263,4	15:17'07.309
2	29.025	21.545	**21.989**	**24.994**	1'37.553	278,4	15:18'44.862
3	29.026	22.240	22.302	25.092	1'38.660	272,0	15:20'23.522
4	**28.968**	21.458	22.040	25.044	**1'37.510**	278,4	15:22'01.032
5	29.129	21.533	22.046	25.244	1'37.952	275,5	15:23'38.984
6	28.985	21.430	22.082	25.082	1'37.579	280,5	15:25'16.563
7	29.040	21.668	22.118	25.202	1'38.028	283,5	15:26'54.591
8	29.061	**21.375**	22.124	25.104	1'37.664	285,0	15:28'32.255
9	29.052	21.545	22.459	25.146	1'38.202	282,7	15:30'10.457
10	29.067	21.534	22.312	25.135	1'38.048	278,4	15:31'48.505
11	29.258	21.413	22.112	25.112	1'37.895	**285,7**	15:33'26.400
12	29.198	21.536	22.213	25.056	1'38.003	282,7	15:35'04.403
13	29.085	21.525	22.048	25.106	1'37.764	283,5	15:36'42.167
14	29.095	21.517	22.524	25.175	1'38.311	281,3	15:38'20.478
15	29.262	21.550	22.190	25.241	1'38.243	280,5	15:39'58.721
16	29.255	21.605	22.475	25.320	1'38.655	283,5	15:41'37.376
17	29.139	21.590	22.229	25.192	1'38.150	280,5	15:43'15.526
18	29.364	21.667	22.205	25.233	1'38.469	274,8	15:44'53.995
19	29.343	21.570	22.397	25.351	1'38.661	280,5	15:46'32.656
20	29.459	22.094	22.302	25.320	1'39.175	278,4	15:48'11.831
21	29.338	21.939	22.430	25.682	1'39.389	272,0	15:49'51.220

Race Time 34'22.869

6° 32 L. SAVADORI (1'37.790)

Lap	Seg.1	Seg.2	Seg.3	Seg.4	Lap Time	km/h	Local Time
1		22.052	22.439	25.911	1'39.991	267,3	15:17'08.342
2	29.320	21.925	22.145	25.078	1'38.468	276,2	15:18'46.810
3	29.350	21.722	22.114	25.062	1'38.248	276,9	15:20'25.058
4	**29.197**	21.811	22.058	24.930	1'37.996	281,3	15:22'03.054
5	29.267	21.765	22.104	24.909	1'38.045	276,9	15:23'41.099
6	29.256	21.570	22.053	24.959	1'37.838	278,4	15:25'18.937

30/09/2018 P = Pits In/Out - C = Lap Time Cancelled

These data/results cannot be reproduced, stored and/or transmitted in whole or in part by any manner of electronic, mechanical, photocopying, recording, broadcasting or otherwise now known or herein after developed without the previous express consent by the copyright owner, except for reproduction in daily press and regular printed publications on sale to the public within 60 days of the event related to those data/results and always provided that copyright symbol appears together as follows below.
© DORNA WSBK ORGANIZATION Srl 2018

PIRELLI
Official Tyre Supplier
TISSOT
SWISS WATCHES SINCE 1853
Official Timekeeper

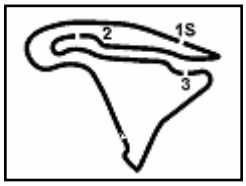

Magny-Cours 4.411 m

ACERBIS French Round, 28 - 30 September 2018

World Superbike - Chronological Analysis Race 2

Start at 15:15'28.351

7	29.310	21.653	22.175	24.894	1'38.032	281,3	15:26'56.969
8	29.263	21.578	**22.050**	24.899	**1'37.790**	277,6	15:28'34.759
9	29.319	21.616	22.229	24.971	1'38.135	279,8	15:30'12.894
10	29.259	21.576	22.194	**24.886**	1'37.915	279,8	15:31'50.809
11	29.343	**21.394**	22.181	25.044	1'37.962	287,2	15:33'28.771
12	29.290	21.659	22.264	25.526	1'38.739	278,4	15:35'07.510
13	29.337	21.600	22.202	25.105	1'38.244	284,2	15:36'45.754
14	29.368	21.645	22.263	25.182	1'38.458	287,2	15:38'24.212
15	29.567	21.664	22.330	25.394	1'38.955	285,0	15:40'03.167
16	29.653	21.622	22.256	25.186	1'38.717	284,2	15:41'41.884
17	29.558	21.654	22.380	25.210	1'38.802	283,5	15:43'20.686
18	29.541	21.688	22.384	25.194	1'38.807	283,5	15:44'59.493
19	29.418	21.540	22.282	25.302	1'38.542	286,5	15:46'38.035
20	29.540	21.860	22.532	25.531	1'39.463	283,5	15:48'17.498
21	29.525	21.550	22.422	25.197	1'38.694	**288,8**	15:49'56.192

Race Time 34'27.841

7° 22 A. LOWES (1'37.888)

Lap	Seg.1	Seg.2	Seg.3	Seg.4	Lap Time	km/h	Local Time
1		22.524	22.642	25.594	1'40.854	248,3	15:17'09.205
2	29.462	22.171	22.601	25.702	1'39.936	264,1	15:18'49.141
3	29.350	21.694	**22.071**	25.163	1'38.278	279,1	15:20'27.419
4	**28.942**	21.733	22.176	25.037	**1'37.888**	279,8	15:22'05.307
5	29.109	21.663	22.099	25.247	1'38.118	271,4	15:23'43.425
6	29.217	21.554	22.199	25.098	1'38.068	279,1	15:25'21.493
7	29.143	21.632	22.423	25.455	1'38.653	278,4	15:27'00.146
8	29.256	21.751	22.537	25.265	1'38.809	275,5	15:28'38.955
9	29.155	21.643	22.348	25.353	1'38.499	277,6	15:30'17.454
10	29.266	21.612	22.320	25.211	1'38.409	282,7	15:31'55.863
11	29.253	21.712	22.312	25.199	1'38.476	277,6	15:33'34.339
12	29.131	21.674	22.326	**25.023**	1'38.154	289,5	15:35'12.493
13	29.267	21.661	22.225	25.094	1'38.247	285,7	15:36'50.740
14	29.335	21.609	22.226	25.207	1'38.377	285,7	15:38'29.117
15	29.376	21.661	22.275	25.265	1'38.577	283,5	15:40'07.694
16	29.284	21.565	22.328	25.236	1'38.413	290,3	15:41'46.107
17	29.496	21.706	22.408	25.265	1'38.875	286,5	15:43'24.982
18	29.454	21.554	22.305	25.305	1'38.618	287,2	15:45'03.600
19	29.484	21.566	22.422	25.343	1'38.815	289,5	15:46'42.415
20	29.500	21.573	22.430	25.271	1'38.774	**291,9**	15:48'21.189
21	29.421	**21.513**	22.385	25.284	1'38.603	290,3	15:49'59.792

Race Time 34'31.441

8° 12 X. FORES (1'37.970)

Lap	Seg.1	Seg.2	Seg.3	Seg.4	Lap Time	km/h	Local Time
1		22.170	22.521	25.719	1'40.377	250,6	15:17'08.728
2	29.608	21.916	22.828	**25.045**	1'39.397	257,1	15:18'48.125
3	**29.081**	**21.546**	22.242	25.101	**1'37.970**	276,2	15:20'26.095
4	29.164	21.702	22.278	25.077	1'38.221	269,3	15:22'04.316
5	29.159	21.852	**22.202**	25.155	1'38.368	260,9	15:23'42.684
6	29.166	21.694	22.270	25.106	1'38.236	264,7	15:25'20.920
7	29.249	21.991	22.219	25.365	1'38.824	278,4	15:26'59.744
8	29.384	21.841	22.336	25.108	1'38.669	282,7	15:28'38.413
9	29.350	21.627	22.310	25.268	1'38.555	276,2	15:30'16.968
10	29.352	21.608	22.399	25.087	1'38.446	280,5	15:31'55.414
11	29.524	21.605	22.385	25.214	1'38.728	279,1	15:33'34.142
12	29.408	21.738	22.417	25.380	1'38.943	280,5	15:35'13.085
13	29.447	21.734	22.339	25.074	1'38.594	276,2	15:36'51.679
14	29.516	21.719	22.346	25.264	1'38.845	273,4	15:38'30.524
15	29.490	21.569	22.389	25.194	1'38.642	**283,5**	15:40'09.166
16	29.495	21.687	22.318	25.325	1'38.825	281,3	15:41'47.991
17	29.504	21.646	22.316	25.268	1'38.734	276,9	15:43'26.725
18	29.437	21.621	22.299	25.195	1'38.552	**283,5**	15:45'05.277
19	29.355	21.762	22.365	25.362	1'38.844	276,9	15:46'44.121
20	29.415	21.703	22.407	25.362	1'38.887	282,0	15:48'23.008
21	29.357	21.678	22.446	25.565	1'39.046	282,7	15:50'02.054

Race Time 34'33.703

9° 2 L. CAMIER (1'38.291)

Lap	Seg.1	Seg.2	Seg.3	Seg.4	Lap Time	km/h	Local Time
1		22.505	22.670	25.658	1'41.040	259,0	15:17'09.391
2	29.382	21.765	22.821	25.925	1'39.893	275,5	15:18'49.284
3	29.424	21.785	22.187	25.348	1'38.744	284,2	15:20'28.028
4	29.340	21.638	22.198	**25.115**	**1'38.291**	286,5	15:22'06.319
5	29.373	21.809	22.172	25.252	1'38.606	282,7	15:23'44.925
6	29.279	21.769	**22.163**	25.232	1'38.443	285,0	15:25'23.368
7	29.444	21.560	22.208	25.204	1'38.416	289,5	15:27'01.784
8	29.391	21.627	22.202	25.254	1'38.474	287,2	15:28'40.258
9	29.250	**21.556**	22.351	25.172	1'38.329	288,0	15:30'18.587
10	**29.138**	21.826	22.238	25.394	1'38.596	274,8	15:31'57.183
11	29.351	21.724	22.305	25.343	1'38.723	282,0	15:33'35.906
12	29.296	21.780	22.301	25.383	1'38.760	286,5	15:35'14.666
13	29.238	22.016	22.362	25.180	1'38.796	291,9	15:36'53.462
14	29.407	21.664	22.347	25.256	1'38.674	289,5	15:38'32.136
15	29.413	21.654	22.244	25.328	1'38.639	290,3	15:40'10.775
16	29.385	21.597	22.313	25.129	1'38.424	288,8	15:41'49.199
17	29.394	21.693	22.269	25.211	1'38.567	288,8	15:43'27.766
18	29.458	21.573	22.268	25.267	1'38.566	288,8	15:45'06.332
19	29.450	21.722	22.263	25.222	1'38.657	**292,7**	15:46'44.989
20	29.342	21.628	22.297	25.396	1'38.663	288,8	15:48'23.652
21	29.280	21.729	22.396	25.313	1'38.718	286,5	15:50'02.370

Race Time 34'34.019

10° 76 L. BAZ (1'38.079)

Lap	Seg.1	Seg.2	Seg.3	Seg.4	Lap Time	km/h	Local Time
1		22.927	22.604	25.572	1'41.889	249,4	15:17'10.240
2	29.183	22.033	22.341	25.560	1'39.117	262,8	15:18'49.357
3	29.494	22.054	22.267	25.365	1'39.180	263,4	15:20'28.537
4	**29.099**	**21.639**	**22.161**	25.180	**1'38.079**	277,6	15:22'06.616
5	29.234	21.973	22.270	25.353	1'38.830	280,5	15:23'45.446
6	29.276	21.706	22.204	25.035	1'38.221	280,5	15:25'23.667
7	29.323	21.759	22.267	**25.034**	1'38.383	279,8	15:27'02.050
8	29.307	21.846	22.185	25.080	1'38.418	279,1	15:28'40.468
9	29.221	21.825	22.357	25.058	1'38.461	281,3	15:30'18.929
10	29.180	21.954	22.294	25.046	1'38.474	276,9	15:31'57.403
11	29.253	21.973	22.313	25.167	1'38.706	273,4	15:33'36.109
12	29.252	21.944	22.381	25.226	1'38.803	275,5	15:35'14.912
13	29.348	21.938	22.500	26.211	1'39.997	276,9	15:36'54.909
14	29.295	21.935	22.306	25.414	1'38.950	274,8	15:38'33.859
15	29.256	21.832	22.671	25.296	1'39.055	275,5	15:40'12.914
16	29.405	21.656	22.391	25.658	1'39.110	284,2	15:41'52.024
17	29.567	21.928	22.487	25.403	1'39.385	284,2	15:43'31.409
18	29.524	21.745	22.374	25.216	1'38.859	283,5	15:45'10.268
19	29.580	21.672	22.438	25.159	1'38.849	281,3	15:46'49.117
20	29.565	21.769	22.543	25.499	1'39.376	**288,0**	15:48'28.493
21	29.462	21.844	22.375	25.266	1'38.947	285,7	15:50'07.440

Race Time 34'39.089

11° 50 E. LAVERTY (1'38.011)

Lap	Seg.1	Seg.2	Seg.3	Seg.4	Lap Time	km/h	Local Time
1		22.336	22.623	25.578	1'40.581	247,1	15:17'08.932
2	29.200	21.915	23.185	25.259	1'39.559	272,0	15:18'48.491
3	29.040	21.702	**22.213**	**25.056**	**1'38.011**	270,7	15:20'26.502
4	**28.952**	21.788	22.443	25.265	1'38.448	269,3	15:22'04.950
5	29.044	21.711	22.277	25.331	1'38.363	274,8	15:23'43.313
6	29.404	21.824	22.456	25.165	1'38.849	264,1	15:25'22.162
7	29.046	**21.600**	22.314	25.246	1'38.206	276,2	15:27'00.368
8	29.153	21.840	22.899	25.352	1'39.244	264,7	15:28'39.612
9	29.027	21.878	22.373	25.335	1'38.613	266,7	15:30'18.225
10	29.195	21.748	22.436	25.300	1'38.679	276,2	15:31'56.904
11	29.262	21.824	22.472	26.042	1'39.600	267,3	15:33'36.504
12	29.253	21.927	22.501	25.391	1'39.072	272,0	15:35'15.576
13	29.271	21.778	22.427	25.663	1'39.139	275,5	15:36'54.715
14	29.316	21.745	22.516	25.389	1'38.966	282,0	15:38'33.681

30/09/2018 P = Pits In/Out - C = Lap Time Cancelled

These data/results cannot be reproduced, stored and/or transmitted in whole or in part by any manner of electronic, mechanical, photocopying, recording, broadcasting or otherwise now known or herein after developed without the previous express consent by the copyright owner, except for reproduction in daily press and regular printed publications on sale to the public within 60 days of the event related to those data/results and always provided that copyright symbol appears together as follows below.
© DORNA WSBK ORGANIZATION Srl 2018

PIRELLI
Official Tyre Supplier
TISSOT
SWISS WATCHES SINCE 1853
Official Timekeeper

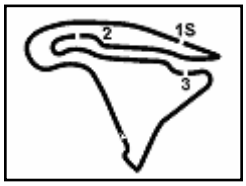

Magny-Cours 4.411 m

ACERBIS French Round, 28 - 30 September 2018
World Superbike - Chronological Analysis Race 2

Start at 15:15'28.351

15	29.274	21.877	22.699	25.725	1'39.575	281,3	15:40'13.256
16	29.250	21.876	22.397	25.534	1'39.057	273,4	15:41'52.313
17	29.317	22.117	22.723	25.439	1'39.596	274,8	15:43'31.909
18	29.373	21.875	22.462	25.339	1'39.049	278,4	15:45'10.958
19	29.354	21.752	22.551	25.359	1'39.016	281,3	15:46'49.974
20	29.344	21.761	22.483	25.486	1'39.074	**287,2**	15:48'29.048
21	29.262	21.778	22.510	25.374	1'38.924	281,3	15:50'07.972

Race Time 34'39.621

12° 54 T. RAZGATLIOGLU (1'38.233)

Lap	Seg.1	Seg.2	Seg.3	Seg.4	Lap Time	km/h	Local Time
1		21.957	22.147	26.110	1'40.099	274,1	15:17'08.450
2	29.398	22.147	22.200	**25.059**	1'38.804	278,4	15:18'47.254
3	29.262	21.731	**22.065**	25.175	**1'38.233**	288,0	15:20'25.487
4	**29.208**	21.721	22.129	25.335	1'38.393	287,2	15:22'03.880
5	29.306	21.808	22.127	25.253	1'38.494	282,7	15:23'42.374
6	29.288	**21.641**	22.152	25.206	1'38.287	286,5	15:25'20.661
7	29.521	21.813	22.236	25.278	1'38.848	282,7	15:26'59.509
8	29.638	21.917	22.503	25.572	1'39.630	282,0	15:28'39.139
9	29.345	21.791	22.190	25.294	1'38.620	282,7	15:30'17.759
10	29.397	21.748	22.351	25.219	1'38.715	281,3	15:31'56.474
11	29.473	21.702	22.358	25.208	1'38.741	285,0	15:33'35.215
12	29.554	21.884	22.472	25.250	1'39.160	285,0	15:35'14.375
13	29.555	22.068	22.625	26.253	1'40.501	287,2	15:36'54.876
14	29.837	21.822	22.409	25.289	1'39.357	287,2	15:38'34.233
15	29.463	21.788	22.464	25.547	1'39.262	286,5	15:40'13.495
16	29.523	21.890	22.514	25.513	1'39.440	285,0	15:41'52.935
17	29.557	21.859	22.449	25.484	1'39.349	282,0	15:43'32.284
18	29.608	21.846	22.311	25.296	1'39.061	285,0	15:45'11.345
19	29.530	21.673	22.445	25.320	1'38.968	**291,1**	15:46'50.313
20	29.459	21.733	22.319	25.436	1'38.947	284,2	15:48'29.260
21	29.427	21.810	22.429	25.426	1'39.092	288,0	15:50'08.352

Race Time 34'40.001

13° 21 M. RINALDI (1'38.608)

Lap	Seg.1	Seg.2	Seg.3	Seg.4	Lap Time	km/h	Local Time
1		22.422	22.553	25.690	1'41.205	247,1	15:17'09.556
2	29.434	22.223	22.396	25.824	1'39.877	253,5	15:18'49.433
3	29.261	21.977	22.400	26.031	1'39.669	264,1	15:20'29.102
4	29.384	22.236	22.396	25.161	1'39.177	261,5	15:22'08.279
5	29.366	21.870	22.343	25.142	1'38.721	268,7	15:23'47.000
6	29.309	21.806	22.249	25.268	1'38.632	271,4	15:25'25.632
7	29.443	21.764	22.281	25.137	1'38.625	270,0	15:27'04.257
8	29.415	21.841	22.328	25.166	1'38.750	272,7	15:28'43.007
9	**29.254**	21.827	22.428	25.441	1'38.950	266,7	15:30'21.957
10	29.414	22.254	22.432	**25.065**	1'39.165	**279,1**	15:32'01.122
11	29.607	21.915	22.529	25.398	1'39.449	264,7	15:33'40.571
12	29.452	21.914	22.492	25.250	1'39.108	267,3	15:35'19.679
13	29.415	21.950	**22.175**	25.215	1'38.755	278,4	15:36'58.434
14	29.449	21.917	22.285	25.212	1'38.863	273,4	15:38'37.297
15	29.487	21.811	22.467	25.219	1'38.984	272,0	15:40'16.281
16	29.523	**21.759**	22.198	25.128	**1'38.608**	272,7	15:41'54.889
17	29.498	21.924	22.348	25.167	1'38.937	270,7	15:43'33.826
18	29.502	21.887	22.309	25.117	1'38.815	268,0	15:45'12.641
19	29.364	21.817	22.376	25.437	1'38.994	274,1	15:46'51.635
20	29.477	22.073	22.490	25.977	1'40.017	264,7	15:48'31.652
21	29.550	21.995	22.700	25.574	1'39.819	270,7	15:50'11.471

Race Time 34'43.120

14° 81 J. TORRES (1'38.665)

Lap	Seg.1	Seg.2	Seg.3	Seg.4	Lap Time	km/h	Local Time
1		22.574	22.693	25.957	1'42.416	255,3	15:17'10.767
2	**29.353**	22.039	22.351	25.600	1'39.343	268,0	15:18'50.110
3	29.500	21.779	22.211	25.733	1'39.223	272,0	15:20'29.333
4	29.445	22.010	22.410	25.591	1'39.456	268,0	15:22'08.789
5	29.457	21.853	**22.072**	25.445	1'38.827	277,6	15:23'47.616
6	29.449	21.734	22.103	25.379	**1'38.665**	280,5	15:25'26.281
7	29.571	21.787	22.129	25.339	1'38.826	279,8	15:27'05.107
8	29.456	21.803	22.224	25.543	1'39.026	282,0	15:28'44.133
9	29.521	21.711	22.149	25.404	1'38.785	283,5	15:30'22.918
10	29.531	**21.698**	22.242	25.378	1'38.849	285,0	15:32'01.767
11	29.435	21.872	22.296	25.622	1'39.225	279,1	15:33'40.992
12	29.416	21.984	22.338	25.382	1'39.120	279,1	15:35'20.112
13	29.563	21.833	22.271	25.565	1'39.232	282,7	15:36'59.344
14	29.454	21.975	22.331	25.624	1'39.384	279,1	15:38'38.728
15	29.441	21.949	22.199	25.426	1'39.015	279,8	15:40'17.743
16	29.504	21.889	22.442	25.427	1'39.262	279,8	15:41'57.005
17	29.495	22.006	22.433	25.389	1'39.323	279,1	15:43'36.328
18	29.470	21.858	22.275	25.461	1'39.064	282,0	15:45'15.392
19	29.560	21.921	22.322	**25.336**	1'39.139	285,0	15:46'54.531
20	29.543	21.752	22.163	25.456	1'38.914	**288,8**	15:48'33.445
21	29.545	21.868	22.336	25.699	1'39.448	286,5	15:50'12.893

Race Time 34'44.542

15° 36 L. MERCADO (1'38.491)

Lap	Seg.1	Seg.2	Seg.3	Seg.4	Lap Time	km/h	Local Time
1		22.626	22.727	25.395	1'41.425	246,0	15:17'09.776
2	29.497	22.369	22.544	25.466	1'39.876	265,4	15:18'49.652
3	29.494	21.893	22.395	25.502	1'39.284	272,0	15:20'28.936
4	29.357	21.708	**22.202**	25.224	**1'38.491**	282,0	15:22'07.427
5	**29.330**	21.930	22.368	25.308	1'38.936	282,7	15:23'46.363
6	29.449	21.648	22.222	25.248	1'38.567	279,1	15:25'24.930
7	29.627	21.740	22.376	25.187	1'38.930	277,6	15:27'03.860
8	29.519	21.655	22.290	**25.176**	1'38.640	283,5	15:28'42.500
9	29.617	21.719	22.491	25.256	1'39.083	284,2	15:30'21.583
10	29.766	**21.582**	22.466	25.238	1'39.052	285,0	15:32'00.635
11	29.775	21.909	22.525	25.348	1'39.557	279,8	15:33'40.192
12	29.754	21.764	22.466	25.213	1'39.197	283,5	15:35'19.389
13	29.702	22.025	22.419	25.413	1'39.559	282,7	15:36'58.948
14	29.638	21.902	22.436	25.389	1'39.365	282,0	15:38'38.313
15	29.625	21.705	22.348	25.267	1'38.945	283,5	15:40'17.258
16	29.555	22.083	22.423	25.352	1'39.413	**288,8**	15:41'56.671
17	29.756	21.787	22.387	25.307	1'39.237	279,1	15:43'35.908
18	29.808	21.662	22.464	25.263	1'39.197	283,5	15:45'15.105
19	29.828	22.122	22.457	25.380	1'39.787	276,9	15:46'54.892
20	29.573	21.901	22.542	25.394	1'39.410	285,0	15:48'34.302
21	29.723	22.018	22.536	25.428	1'39.705	280,5	15:50'14.007

Race Time 34'45.656

16° 45 J. GAGNE (1'39.080)

Lap	Seg.1	Seg.2	Seg.3	Seg.4	Lap Time	km/h	Local Time
1		22.537	23.056	26.004	1'42.234	251,2	15:17'10.585
2	**29.171**	22.198	22.412	25.681	1'39.462	259,6	15:18'50.047
3	29.664	22.089	22.383	25.644	1'39.780	260,2	15:20'29.827
4	29.174	22.241	22.307	25.505	1'39.227	260,2	15:22'09.054
5	29.213	22.161	**22.263**	25.443	**1'39.080**	268,7	15:23'48.134
6	29.310	21.995	22.380	25.502	1'39.187	272,0	15:25'27.321
7	29.393	22.112	22.458	25.461	1'39.424	277,6	15:27'06.745
8	29.497	22.048	22.672	25.656	1'39.873	283,5	15:28'46.618
9	29.498	22.024	22.483	25.493	1'39.498	279,1	15:30'26.116
10	29.454	22.086	22.601	25.554	1'39.695	281,3	15:32'05.811
11	29.590	22.048	22.446	**25.357**	1'39.441	280,5	15:33'45.252
12	29.461	**21.870**	22.475	25.479	1'39.285	**288,0**	15:35'24.537
13	29.718	22.110	22.535	25.494	1'39.857	279,1	15:37'04.394
14	29.577	21.921	22.618	25.533	1'39.649	287,2	15:38'44.043
15	29.524	21.943	22.557	25.527	1'39.551	284,2	15:40'23.594
16	29.594	21.919	22.591	25.552	1'39.656	**288,0**	15:42'03.250
17	29.529	22.134	22.557	25.553	1'39.773	285,7	15:43'43.023
18	29.617	22.205	22.674	25.717	1'40.213	282,0	15:45'23.236
19	29.674	21.970	22.577	25.734	1'39.955	283,5	15:47'03.191
20	29.612	22.091	22.668	25.740	1'40.111	284,2	15:48'43.302
21	29.621	21.983	22.668	25.675	1'39.947	286,5	15:50'23.249

Race Time 34'54.898

30/09/2018 P = Pits In/Out - C = Lap Time Cancelled

These data/results cannot be reproduced, stored and/or transmitted in whole or in part by any manner of electronic, mechanical, photocopying, recording, broadcasting or otherwise now known or herein after developed without the previous express consent by the copyright owner, except for reproduction in daily press and regular printed publications on sale to the public within 60 days of the event related to those data/results and always provided that copyright symbol appears together as follows below.
© DORNA WSBK ORGANIZATION Srl 2018

PIRELLI
Official Tyre Supplier
TISSOT
SWISS WATCHES SINCE 1853
Official Timekeeper

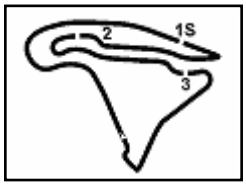

Magny-Cours 4.411 m

ACERBIS French Round, 28 - 30 September 2018
World Superbike - Chronological Analysis Race 2

Start at 15:15'28.351

17° 99 P. JACOBSEN (1'39.025)

Lap	Seg.1	Seg.2	Seg.3	Seg.4	Lap Time	km/h	Local Time
1		22.718	22.898	25.877	1'43.294	248,3	15:17'11.645
2	29.550	22.307	22.420	25.525	1'39.802	263,4	15:18'51.447
3	29.402	21.898	22.479	25.418	1'39.197	276,2	15:20'30.644
4	29.519	21.923	**22.376**	**25.274**	1'39.092	279,1	15:22'09.736
5	**29.364**	21.776	22.377	25.508	**1'39.025**	277,6	15:23'48.761
6	29.534	21.746	22.506	25.498	1'39.284	278,4	15:25'28.045
7	29.544	21.811	22.571	25.396	1'39.322	280,5	15:27'07.367
8	29.540	21.880	22.684	25.485	1'39.589	279,1	15:28'46.956
9	29.648	21.955	22.655	25.495	1'39.753	276,9	15:30'26.709
10	29.569	21.999	22.698	25.439	1'39.705	282,7	15:32'06.414
11	29.736	21.972	22.665	25.466	1'39.839	272,0	15:33'46.253
12	29.678	**21.719**	22.705	25.539	1'39.641	284,2	15:35'25.894
13	29.719	21.808	22.728	25.585	1'39.840	284,2	15:37'05.734
14	29.955	21.973	22.718	25.640	1'40.286	280,5	15:38'46.020
15	29.918	21.769	22.727	25.466	1'39.880	284,2	15:40'25.900
16	29.758	21.850	22.783	25.608	1'39.999	**288,8**	15:42'05.899
17	29.865	22.037	22.842	25.698	1'40.442	287,2	15:43'46.341
18	29.861	21.802	22.844	25.740	1'40.247	286,5	15:45'26.588
19	30.014	21.892	22.844	25.659	1'40.409	282,7	15:47'06.997
20	29.901	21.897	22.762	25.693	1'40.253	282,7	15:48'47.250
21	29.903	21.748	22.867	25.723	1'40.241	285,7	15:50'27.491

Race Time 34'59.140

18° 40 R. RAMOS (1'39.475)

Lap	Seg.1	Seg.2	Seg.3	Seg.4	Lap Time	km/h	Local Time
1		22.950	22.793	25.957	1'43.087	250,6	15:17'11.438
2	29.757	22.466	22.529	25.561	1'40.313	268,0	15:18'51.751
3	**29.645**	22.008	22.478	25.572	1'39.703	276,2	15:20'31.454
4	29.714	22.040	22.430	25.395	1'39.579	274,8	15:22'11.033
5	29.779	22.051	22.440	25.393	1'39.663	275,5	15:23'50.696
6	29.712	21.910	22.689	25.408	1'39.719	281,3	15:25'30.415
7	29.913	21.969	22.527	25.400	1'39.809	276,9	15:27'10.224
8	29.840	22.450	22.883	25.562	1'40.735	**283,5**	15:28'50.959
9	29.919	21.891	22.539	25.451	1'39.800	282,0	15:30'30.759
10	30.032	22.080	22.503	25.379	1'39.994	278,4	15:32'10.753
11	29.915	21.956	22.447	**25.237**	1'39.555	277,6	15:33'50.308
12	29.910	21.935	22.708	25.486	1'40.039	279,8	15:35'30.347
13	29.901	**21.825**	22.486	25.362	1'39.574	281,3	15:37'09.921
14	29.887	22.040	22.618	25.492	1'40.037	281,3	15:38'49.958
15	29.837	21.873	**22.395**	25.370	**1'39.475**	279,1	15:40'29.433
16	29.941	22.224	22.503	25.402	1'40.070	282,7	15:42'09.503
17	29.857	21.917	22.491	25.431	1'39.696	281,3	15:43'49.199
18	29.895	21.942	22.609	25.399	1'39.845	280,5	15:45'29.044
19	29.945	21.894	22.628	25.488	1'39.955	282,7	15:47'08.999
20	29.793	21.991	22.607	25.680	1'40.071	282,7	15:48'49.070
21	31.231	22.091	22.859	26.229	1'42.410	280,5	15:50'31.480

Race Time 35'03.129

19° 11 J. GUARNONI (1'39.576)

Lap	Seg.1	Seg.2	Seg.3	Seg.4	Lap Time	km/h	Local Time
1		22.713	22.595	25.967	1'42.790	255,3	15:17'11.141
2	**29.679**	22.232	**22.391**	25.489	1'39.791	274,1	15:18'50.932
3	29.864	22.261	22.508	25.552	1'40.185	272,0	15:20'31.117
4	29.740	**21.856**	22.531	25.449	**1'39.576**	274,1	15:22'10.693
5	29.719	21.903	22.505	27.510	1'41.637	275,5	15:23'52.330
6	30.175	22.017	22.601	25.521	1'40.314	276,2	15:25'32.644
7	30.007	22.014	22.580	25.513	1'40.114	275,5	15:27'12.758
8	29.972	22.084	22.621	25.543	1'40.220	275,5	15:28'52.978
9	29.956	21.946	22.798	25.491	1'40.191	**280,5**	15:30'33.169
10	30.086	22.055	22.630	25.388	1'40.159	274,1	15:32'13.328
11	29.982	22.134	22.641	25.491	1'40.248	275,5	15:33'53.576
12	29.916	21.948	22.564	25.464	1'39.892	**280,5**	15:35'33.468
13	29.951	22.018	22.602	25.543	1'40.114	279,8	15:37'13.582
14	29.994	22.038	22.637	25.469	1'40.138	276,2	15:38'53.720
15	29.872	22.002	22.601	25.519	1'39.994	276,9	15:40'33.714
16	29.982	21.884	22.541	**25.384**	1'39.791	**280,5**	15:42'13.505
17	29.983	22.060	22.519	25.444	1'40.006	275,5	15:43'53.511
18	29.905	21.929	22.554	25.560	1'39.948	279,8	15:45'33.459
19	29.998	22.147	22.879	25.696	1'40.720	276,9	15:47'14.179
20	30.178	22.229	22.769	25.858	1'41.034	275,5	15:48'55.213
21	30.130	22.283	22.876	25.902	1'41.191	270,7	15:50'36.404

Race Time 35'08.053

RET 96 J. SMRZ (1'39.806)

Lap	Seg.1	Seg.2	Seg.3	Seg.4	Lap Time	km/h	Local Time
1		23.171	23.124	25.890	1'43.856	249,4	15:17'12.207
2	29.592	22.377	22.673	25.727	1'40.369	259,6	15:18'52.576
3	29.410	22.216	22.556	25.671	1'39.853	266,0	15:20'32.429
4	29.466	22.312	22.564	25.684	1'40.026	266,7	15:22'12.455
5	**29.398**	22.282	22.564	25.902	1'40.146	**271,4**	15:23'52.601
6	30.086	22.383	22.626	25.605	1'40.700	254,1	15:25'33.301
7	29.692	22.351	22.605	25.896	1'40.544	261,5	15:27'13.845
8	29.645	22.352	22.635	25.826	1'40.458	266,0	15:28'54.303
9	29.628	22.231	22.583	25.540	1'39.982	260,2	15:30'34.285
10	29.700	22.195	22.619	25.508	1'40.022	268,0	15:32'14.307
11	29.564	22.272	22.576	25.613	1'40.025	266,0	15:33'54.332
12	29.586	22.152	22.684	25.734	1'40.156	266,7	15:35'34.488
13	29.591	22.217	22.553	25.677	1'40.038	**271,4**	15:37'14.526
14	29.611	22.176	22.563	25.626	1'39.976	265,4	15:38'54.502
15	29.628	22.142	**22.517**	25.560	1'39.847	269,3	15:40'34.349
16	29.626	22.224	22.555	25.500	1'39.905	268,0	15:42'14.254
17	29.593	**22.122**	22.624	**25.467**	**1'39.806**	270,0	15:43'54.060

Race Time 28'25.709

RET 121 M. LUSSIANA

Lap	Seg.1	Seg.2	Seg.3	Seg.4	Lap Time	km/h	Local Time
1		**23.497**	**23.410**	**26.390**	1'45.563	230,8	15:17'13.914
2	**30.860**	38.379	26.991	38.545	2'14.775P	**244,3**	15:19'28.689

Race Time 4'00.338

30/09/2018 P = Pits In/Out - C = Lap Time Cancelled

These data/results cannot be reproduced, stored and/or transmitted in whole or in part by any manner of electronic, mechanical, photocopying, recording, broadcasting or otherwise now known or herein after developed without the previous express consent by the copyright owner, except for reproduction in daily press and regular printed publications on sale to the public within 60 days of the event related to those data/results and always provided that copyright symbol appears together as follows below.
© DORNA WSBK ORGANIZATION Srl 2018

PIRELLI
Official Tyre Supplier
TISSOT
SWISS WATCHES SINCE 1853
Official Timekeeper