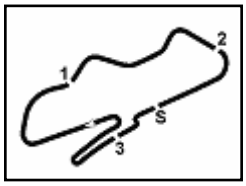

Donington Park 4.023 m

PROSECCO DOC UK Round, Donington Park 25-27 May 2018

World Superbike - Chronological Analysis Free Practice 4th Session

1° 1 J. REA (1'27.664)

Lap	Seg.1	Seg.2	Seg.3	Seg.4	Lap Time	km/h	Local Time
1		26.394	23.220	23.351		261,0	9:01'35.810
2	19.049	24.218	22.128	**22.782**	1'28.177	265,5	9:03'03.987
3	18.844	24.203	22.047	23.182	1'28.276	265,5	9:04'32.263
4	18.935	24.053	22.320	22.927	1'28.235	264,2	9:06'00.498
5	19.069	24.305	22.054	22.814	1'28.242	263,6	9:07'28.740
6	18.903	**23.943**	**21.991**	22.827	**1'27.664**	265,5	9:08'56.404
7	18.863	24.132	22.076	22.785	1'27.856	264,9	9:10'24.260
8	18.966	24.230	22.140	22.969	1'28.305	264,2	9:11'52.565
9	18.885	24.122	22.063	22.953	1'28.023	264,2	9:13'20.588
10	18.901	24.157	22.245	22.920	1'28.223	265,5	9:14'48.811
11	**18.841**	24.155	22.129	22.979	1'28.104	264,2	9:16'16.915
12	20.614	25.820	22.866	23.231	1'32.531	258,5	9:17'49.446
13	18.961	24.369	22.242	22.946	1'28.518	264,9	9:19'17.964
14	19.751	24.805	22.413	24.936	1'31.905	**266,8**	9:20'49.869

2° 66 T. SYKES (1'27.786)

Lap	Seg.1	Seg.2	Seg.3	Seg.4	Lap Time	km/h	Local Time
1		26.246	23.659	24.153		236,3	9:02'36.894
2	19.307	24.468	22.309	23.069	1'29.153	261,6	9:04'06.047
3	19.001	24.148	22.374	23.002	1'28.525	260,4	9:05'34.572
4	18.958	24.152	22.155	22.918	1'28.183	264,2	9:07'02.755
5	18.901	23.925	22.135	22.981	1'27.942	263,6	9:08'30.697
6	**18.804**	24.618	22.677	27.432	1'33.531P	261,0	9:10'04.228
7	3'37.867	26.672	22.743	24.371	4'51.653P	262,9	9:14'55.881
8	18.935	**23.867**	22.045	22.939	**1'27.786**	264,9	9:16'23.667
9	19.043	24.371	22.342	23.406	1'29.162	**266,2**	9:17'52.829
10	18.924	23.996	**22.042**	**22.872**	1'27.834	263,6	9:19'20.663
11	18.916	24.019	22.102	23.055	1'28.092	**266,2**	9:20'48.755

3° 22 A. LOWES (1'28.097)

Lap	Seg.1	Seg.2	Seg.3	Seg.4	Lap Time	km/h	Local Time
1		27.357	23.127	24.559		263,6	9:02'20.519
2	19.284	24.543	22.253	23.012	1'29.092	264,9	9:03'49.611
3	19.114	24.249	22.514	23.109	1'28.986	**266,8**	9:05'18.597
4	20.867	25.945	23.909	28.103	1'38.824P	243,8	9:06'57.421
5	1'07.628	25.583	23.650	24.011	2'20.872P	**266,8**	9:09'18.293
6	19.072	**24.110**	**22.060**	**22.855**	**1'28.097**	266,2	9:10'46.390
7	**19.015**	24.312	22.272	23.037	1'28.636	264,9	9:12'15.026
8	19.033	24.167	22.094	23.172	1'28.466	265,5	9:13'43.492
9	19.203	24.303	22.224	23.109	1'28.839	264,9	9:15'12.331
10	19.133	24.179	22.189	23.024	1'28.525	266,2	9:16'40.856
11	19.045	24.246	22.311	22.979	1'28.581	264,9	9:18'09.437
12	19.125	24.293	22.249	23.115	1'28.782	264,2	9:19'38.219
13	19.042	24.242	22.077	23.194	1'28.555	264,2	9:21'06.774

4° 60 M. VAN DER MARK (1'28.180)

Lap	Seg.1	Seg.2	Seg.3	Seg.4	Lap Time	km/h	Local Time
1		26.292	23.210	23.540		262,3	9:01'41.338
2	18.970	24.274	22.082	24.867	1'30.193	264,9	9:03'11.531
3	19.130	24.710	22.300	23.201	1'29.341	266,8	9:04'40.872
4	18.938	24.245	22.122	23.191	1'28.496	264,2	9:06'09.368
5	**18.868**	24.234	22.129	23.276	1'28.507	264,9	9:07'37.875
6	18.964	**23.943**	22.109	23.169	1'28.185	267,5	9:09'06.060
7	18.981	24.362	22.159	23.401	1'28.903	264,9	9:10'34.963
8	18.892	24.086	**22.057**	23.220	1'28.255	262,3	9:12'03.218
9	18.909	24.034	22.210	23.213	1'28.366	263,6	9:13'31.584
10	18.920	24.071	22.100	**23.089**	**1'28.180**	264,2	9:14'59.764
11	18.873	24.229	22.091	23.275	1'28.468	267,5	9:16'28.232
12	18.927	24.210	22.202	23.981	1'29.320	268,2	9:17'57.552
13	18.905	24.155	22.388	23.314	1'28.762	**268,8**	9:19'26.314
14	19.020	24.166	22.207	23.306	1'28.699	261,0	9:20'55.013

5° 50 E. LAVERTY (1'28.254)

Lap	Seg.1	Seg.2	Seg.3	Seg.4	Lap Time	km/h	Local Time
1		26.359	23.125	23.603		259,7	9:01'36.155
2	19.164	24.199	22.212	23.121	1'28.696	**266,8**	9:03'04.851
3	19.062	24.019	**22.072**	23.101	**1'28.254**	265,5	9:04'33.105
4	19.075	**23.979**	22.346	23.119	1'28.519	266,2	9:06'01.624
5	**18.982**	24.063	22.224	23.064	1'28.333	264,2	9:07'29.957
6	19.044	24.038	22.282	**23.039**	1'28.403	262,3	9:08'58.360
7	19.134	24.128	22.352	23.059	1'28.673	262,3	9:10'27.033
8	19.120	24.135	22.400	23.127	1'28.782	261,6	9:11'55.815
9	19.162	24.271	22.404	23.075	1'28.912	261,0	9:13'24.727
10	19.237	24.275	22.397	23.127	1'29.036	262,9	9:14'53.763
11	19.151	24.212	22.495	23.220	1'29.078	262,3	9:16'22.841
12	20.818	25.659	23.395	23.531	1'33.403	248,3	9:17'56.244
13	19.326	24.459	22.572	23.275	1'29.632	261,6	9:19'25.876
14	19.369	24.708	22.564	23.456	1'30.097	261,6	9:20'55.973

6° 7 C. DAVIES (1'28.267)

Lap	Seg.1	Seg.2	Seg.3	Seg.4	Lap Time	km/h	Local Time
1		27.355	23.185	23.935		256,6	9:02'17.066
2	19.484	24.464	22.447	23.055	1'29.450	261,6	9:03'46.516
3	19.179	24.372	22.658	23.050	1'29.259	263,6	9:05'15.775
4	19.085	24.377	22.378	22.875	1'28.715	264,2	9:06'44.490
5	**18.995**	24.116	22.491	22.937	1'28.539	264,9	9:08'13.029
6	19.646	25.171	23.126	24.152	1'32.095	261,0	9:09'45.124
7	19.166	24.399	22.248	22.874	1'28.687	262,9	9:11'13.811
8	19.082	24.158	**22.214**	22.964	1'28.418	264,9	9:12'42.229
9	19.060	**24.077**	22.311	**22.819**	**1'28.267**	264,2	9:14'10.496
10	19.766	26.291	23.313	24.254	1'33.624	257,3	9:15'44.120
11	19.249	24.300	22.364	23.138	1'29.051	261,6	9:17'13.171
12	19.097	24.496	23.869	27.355	1'34.817	263,6	9:18'47.988
13	19.117	24.217	22.306	23.248	1'28.888	**266,8**	9:20'16.876

7° 91 L. HASLAM (1'28.476)

Lap	Seg.1	Seg.2	Seg.3	Seg.4	Lap Time	km/h	Local Time
1		25.871	22.964	23.767		260,4	9:01'36.519
2	19.155	24.216	22.215	23.435	1'29.021	**266,2**	9:03'05.540
3	19.126	**23.984**	22.225	23.327	1'28.662	**266,2**	9:04'34.202
4	19.037	25.934	23.433	25.349	1'33.753	244,4	9:06'07.955
5	19.063	24.123	**22.179**	23.309	1'28.674	265,5	9:07'36.629
6	**18.921**	24.106	22.200	23.249	**1'28.476**	**266,2**	9:09'05.105
7	19.047	24.370	22.183	28.962	1'34.562P	265,5	9:10'39.667
8	4'12.104	24.928	22.647	23.492	5'23.171P	261,0	9:16'02.838
9	19.131	24.197	22.388	23.207	1'28.923	261,0	9:17'31.761
10	19.135	24.249	22.341	**23.165**	1'28.890	262,3	9:19'00.651
11	19.161	24.309	22.441	23.179	1'29.090	261,6	9:20'29.741

8° 81 J. TORRES (1'28.486)

Lap	Seg.1	Seg.2	Seg.3	Seg.4	Lap Time	km/h	Local Time
1		26.222	23.062	23.862		260,4	9:01'38.269
2	19.388	24.937	22.395	23.284	1'30.004	261,6	9:03'08.273
3	19.064	24.607	22.305	23.164	1'29.140	260,4	9:04'37.413
4	18.974	24.507	22.283	23.266	1'29.030	**264,2**	9:06'06.443
5	18.949	24.453	22.375	23.009	1'28.786	261,0	9:07'35.229
6	19.050	24.465	22.342	23.060	1'28.917	260,4	9:09'04.146
7	18.980	24.356	22.311	23.057	1'28.704	261,0	9:10'32.850
8	**18.935**	24.347	**22.201**	**23.003**	**1'28.486**	262,3	9:12'01.336
9	19.087	24.416	22.293	23.126	1'28.922	261,6	9:13'30.258
10	18.951	24.400	22.232	23.092	1'28.675	262,9	9:14'58.933
11	18.973	24.376	22.258	23.134	1'28.741	262,3	9:16'27.674
12	18.949	24.374	22.455	23.421	1'29.199	261,6	9:17'56.873
13	20.374	26.930	23.374	23.370	1'34.048	233,3	9:19'30.921
14	18.959	**24.325**	22.253	23.228	1'28.765	262,9	9:20'59.686

26/05/2018 P = Pits In/Out - C = Lap Time Cancelled

These data/results cannot be reproduced, stored and/or transmitted in whole or in part by any manner of electronic, mechanical, photocopying, recording, broadcasting or otherwise now known or herein after developed without the previous express consent by the copyright owner, except for reproduction in daily press and regular printed publications on sale to the public within 60 days of the event related to those data/results and always provided that copyright symbol appears together as follows below.
© DORNA WSBK ORGANIZATION Srl 2018

PIRELLI
Official Tyre Supplier
TISSOT
SWISS WATCHES SINCE 1853
Official Timekeeper

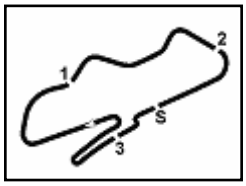

Donington Park 4.023 m

PROSECCO DOC UK Round, Donington Park 25-27 May 2018

World Superbike - Chronological Analysis Free Practice 4th Session

9° 54 T. RAZGATLIOGLU (1'28.562)

Lap	Seg.1	Seg.2	Seg.3	Seg.4	Lap Time	km/h	Local Time
1		28.122	24.351	25.430		247,8	9:01'56.250
2	20.538	25.447	23.053	25.163	1'34.201	259,7	9:03'30.451
3	19.788	24.990	22.826	23.360	1'30.964	261,6	9:05'01.415
4	19.083	24.953	22.574	**23.146**	1'29.756	264,9	9:06'31.171
5	19.069	24.317	22.273	23.281	1'28.940	263,6	9:08'00.111
6	19.102	24.252	22.291	23.732	1'29.377	264,2	9:09'29.488
7	20.398	25.374	25.451	23.679	1'34.902	215,1	9:11'04.390
8	19.240	24.244	**22.190**	23.338	1'29.012	263,6	9:12'33.402
9	19.037	**24.140**	22.207	23.178	**1'28.562**	**266,2**	9:14'01.964
10	19.325	24.595	22.505	23.226	1'29.651	252,4	9:15'31.615
11	19.142	24.379	22.762	23.425	1'29.708	259,1	9:17'01.323
12	**18.979**	24.385	22.355	23.248	1'28.967	262,3	9:18'30.290
13	19.307	24.560	22.591	23.218	1'29.676	259,7	9:19'59.966
14	19.024	24.465	22.324	23.282	1'29.095	262,9	9:21'29.061

10° 2 L. CAMIER (1'28.744)

Lap	Seg.1	Seg.2	Seg.3	Seg.4	Lap Time	km/h	Local Time
1		25.564	23.172	23.606		256,0	9:02'29.819
2	19.262	24.328	22.517	23.133	1'29.240	**259,1**	9:03'59.059
3	18.985	24.263	22.378	23.287	1'28.913	258,5	9:05'27.972
4	19.094	24.363	22.408	23.204	1'29.069	257,9	9:06'57.041
5	**18.959**	24.464	**22.351**	23.264	1'29.038	**259,1**	9:08'26.079
6	18.979	24.317	22.384	23.212	1'28.892	256,6	9:09'54.971
7	20.289	24.987	23.044	27.958	1'36.278P	253,6	9:11'31.249
8	4'24.398	25.036	22.705	23.296	5'35.435P	254,8	9:17'06.684
9	19.128	24.536	22.447	23.167	1'29.278	254,8	9:18'35.962
10	18.960	**24.259**	22.407	**23.118**	**1'28.744**	256,6	9:20'04.706

11° 76 L. BAZ (1'28.759)

Lap	Seg.1	Seg.2	Seg.3	Seg.4	Lap Time	km/h	Local Time
1		26.290	23.255	23.785		251,2	9:01'36.658
2	19.234	24.289	22.182	23.335	1'29.040	263,6	9:03'05.698
3	19.196	**24.141**	**22.129**	23.336	1'28.802	**267,5**	9:04'34.500
4	19.013	24.660	22.253	23.350	1'29.276	261,6	9:06'03.776
5	19.062	24.457	22.475	23.215	1'29.209	260,4	9:07'32.985
6	19.116	24.472	22.278	23.172	1'29.038	261,6	9:09'02.023
7	19.205	24.370	22.287	23.166	1'29.028	263,6	9:10'31.051
8	19.175	24.219	22.307	23.198	1'28.899	262,9	9:11'59.950
9	19.100	24.178	22.338	23.143	**1'28.759**	260,4	9:13'28.709
10	19.109	24.513	22.386	**23.043**	1'29.051	262,3	9:14'57.760
11	**18.983**	25.159	24.248	23.559	1'31.949	243,8	9:16'29.709
12	19.164	24.414	22.673	23.302	1'29.553	262,3	9:17'59.262
13	19.074	24.573	22.539	23.210	1'29.396	259,7	9:19'28.658
14	19.254	24.447	22.295	23.188	1'29.184	263,6	9:20'57.842

12° 32 L. SAVADORI (1'28.781)

Lap	Seg.1	Seg.2	Seg.3	Seg.4	Lap Time	km/h	Local Time
1		27.162	23.554	23.766		250,1	9:01'43.416
2	19.388	24.451	22.216	23.523	1'29.578	**262,3**	9:03'12.994
3	19.321	24.520	22.505	23.194	1'29.540	260,4	9:04'42.534
4	19.348	24.378	22.229	23.306	1'29.261	260,4	9:06'11.795
5	19.352	24.583	22.417	23.174	1'29.526	252,4	9:07'41.321
6	22.415	25.307	22.645	27.625	1'37.992P	256,0	9:09'19.313
7	3'48.850	25.186	22.392	23.446	4'59.874P	258,5	9:14'19.187
8	19.272	24.228	**22.128**	23.277	1'28.905	261,0	9:15'48.092
9	19.152	24.288	22.242	23.123	1'28.805	258,5	9:17'16.897
10	**19.085**	24.319	22.229	23.189	1'28.822	259,7	9:18'45.719
11	19.295	**24.220**	22.189	**23.077**	**1'28.781**	258,5	9:20'14.500

13° 40 R. RAMOS (1'28.850)

Lap	Seg.1	Seg.2	Seg.3	Seg.4	Lap Time	km/h	Local Time
1		25.991	22.863	23.439		258,5	9:01'37.186
2	19.400	24.509	22.393	**23.085**	1'29.387	259,7	9:03'06.573
3	19.268	**24.322**	22.338	23.271	1'29.199	258,5	9:04'35.772
4	19.223	24.599	22.340	23.163	1'29.325	258,5	9:06'05.097
5	19.451	25.599	22.411	23.348	1'30.809	256,6	9:07'35.906
6	**19.101**	24.342	**22.248**	23.159	**1'28.850**	**260,4**	9:09'04.756
7	19.126	24.408	22.332	23.494	1'29.360	257,3	9:10'34.116
8	20.289	26.245	29.558	23.500	1'39.592	136,1	9:12'13.708
9	19.369	24.653	22.382	23.136	1'29.540	254,2	9:13'43.248
10	20.270	26.944	29.001	24.160	1'40.375C	227,8	9:15'23.623
11	19.540	24.631	22.503	23.267	1'29.941	247,2	9:16'53.564
12	19.974	25.568	22.902	27.536	1'35.980P	246,1	9:18'29.544

14° 33 M. MELANDRI (1'29.137)

Lap	Seg.1	Seg.2	Seg.3	Seg.4	Lap Time	km/h	Local Time
1		27.202	23.927	25.119		251,2	9:01'49.711
2	20.163	25.629	23.327	24.376	1'33.495	264,9	9:03'23.206
3	19.523	24.651	22.696	26.102	1'32.972	260,4	9:04'56.178
4	19.343	24.424	22.334	23.546	1'29.647	**266,2**	9:06'25.825
5	**19.231**	24.396	24.316	30.397	1'38.340P	265,5	9:08'04.165
6	3'59.966	25.538	23.583	23.765	5'12.852P	262,3	9:13'17.017
7	19.368	24.566	22.358	23.217	1'29.509	264,9	9:14'46.526
8	19.247	24.253	22.307	23.751	1'29.558	264,2	9:16'16.084
9	19.304	24.322	22.377	**23.134**	**1'29.137**	260,4	9:17'45.221
10	19.343	24.287	22.409	25.460	1'31.499	263,6	9:19'16.720
11	19.392	**24.224**	**22.254**	24.508	1'30.378	264,2	9:20'47.098

15° 36 L. MERCADO (1'29.380)

Lap	Seg.1	Seg.2	Seg.3	Seg.4	Lap Time	km/h	Local Time
1		27.366	26.888	27.784		226,9	9:01'50.532
2	20.304	25.121	23.047	24.537	1'33.009	257,9	9:03'23.541
3	19.703	24.649	22.673	23.721	1'30.746	**259,1**	9:04'54.287
4	19.423	24.762	22.480	23.457	1'30.122	257,3	9:06'24.409
5	19.343	24.531	24.928	27.655	1'36.457P	231,8	9:08'00.866
6	4'37.644	25.238	22.732	23.363	5'48.977P	**259,1**	9:13'49.843
7	19.298	24.466	37.285	23.439	1'44.488	214,6	9:15'34.331
8	19.345	**24.313**	**22.249**	23.473	**1'29.380**	258,5	9:17'03.711
9	19.342	24.421	22.697	**23.251**	1'29.711	256,6	9:18'33.422
10	**19.211**	24.638	22.627	23.378	1'29.854	**259,1**	9:20'03.276

16° 45 J. GAGNE (1'29.411)

Lap	Seg.1	Seg.2	Seg.3	Seg.4	Lap Time	km/h	Local Time
1		26.400	23.541	23.838		257,3	9:02'30.143
2	19.410	**24.344**	22.527	23.456	1'29.737	**261,6**	9:03'59.880
3	19.471	24.480	**22.412**	23.533	1'29.896	261,0	9:05'29.776
4	19.249	24.463	22.430	23.521	1'29.663	257,9	9:06'59.439
5	19.181	24.401	22.525	23.518	1'29.625	258,5	9:08'29.064
6	**19.111**	24.423	22.477	23.400	**1'29.411**	**261,6**	9:09'58.475
7	19.597	25.449	23.430	29.194	1'37.670P	253,6	9:11'36.145
8	3'51.312	25.780	25.184	24.001	5'06.277P	248,9	9:16'42.422
9	19.278	24.541	22.595	**23.377**	1'29.791	257,9	9:18'12.213
10	19.191	24.443	22.548	23.564	1'29.746	259,7	9:19'41.959
11	19.145	24.362	22.522	23.479	1'29.508	257,3	9:21'11.467

17° 37 O. JEZEK (1'29.459)

Lap	Seg.1	Seg.2	Seg.3	Seg.4	Lap Time	km/h	Local Time
1		27.586	23.444	23.596		250,7	9:01'42.238
2	19.356	25.102	22.537	23.550	1'30.545	253,0	9:03'12.783
3	19.101	24.717	22.692	23.654	1'30.164	253,6	9:04'42.947
4	19.131	24.616	22.573	**23.247**	1'29.567	255,4	9:06'12.514
5	19.064	24.580	22.348	23.467	**1'29.459**	**256,6**	9:07'41.973
6	19.675	27.403	23.010	28.414	1'38.502P	252,4	9:09'20.475
7	5'50.749	29.625	22.585	23.392	7'06.351P	248,9	9:16'26.826
8	19.040	24.773	22.484	23.642	1'29.939	253,6	9:17'56.765
9	**18.999**	**24.553**	22.420	23.879	1'29.851	254,8	9:19'26.616

26/05/2018 P = Pits In/Out - C = Lap Time Cancelled

These data/results cannot be reproduced, stored and/or transmitted in whole or in part by any manner of electronic, mechanical, photocopying, recording, broadcasting or otherwise now known or herein after developed without the previous express consent by the copyright owner, except for reproduction in daily press and regular printed publications on sale to the public within 60 days of the event related to those data/results and always provided that copyright symbol appears together as follows below.
© DORNA WSBK ORGANIZATION Srl 2018

PIRELLI
Official Tyre Supplier
TISSOT
SWISS WATCHES SINCE 1853
Official Timekeeper

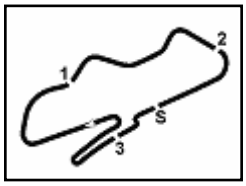

Donington Park 4.023 m

PROSECCO DOC UK Round, Donington Park 25-27 May 2018

World Superbike - Chronological Analysis Free Practice 4th Session

10	19.114	24.646	**22.335**	23.571	1'29.666	255,4	9:20'56.282

18° 28 B. RAY (1'29.542)

Lap	Seg.1	Seg.2	Seg.3	Seg.4	Lap Time	km/h	Local Time
1		27.707	23.785	24.506		250,1	9:02'01.655
2	19.945	25.174	22.632	23.558	1'31.309	259,1	9:03'32.964
3	19.446	24.872	22.531	23.609	1'30.458	259,1	9:05'03.422
4	19.292	24.551	22.387	23.502	1'29.732	**262,3**	9:06'33.154
5	19.289	24.597	22.527	23.187	1'29.600	257,9	9:08'02.754
6	19.395	**24.512**	22.390	23.245	**1'29.542**	255,4	9:09'32.296
7	19.348	24.631	22.448	23.353	1'29.780	257,9	9:11'02.076
8	19.382	24.610	**22.346**	23.473	1'29.811	259,7	9:12'31.887
9	19.337	24.726	22.390	23.351	1'29.804	258,5	9:14'01.691
10	19.382	24.587	22.646	**23.155**	1'29.770	255,4	9:15'31.461
11	19.919	25.326	24.305	24.014	1'33.564	232,3	9:17'05.025
12	**19.283**	24.704	22.776	23.553	1'30.316	257,3	9:18'35.341
13	20.715	25.947	23.321	36.341	1'46.324P	250,1	9:20'21.665

19° 99 P. JACOBSEN (1'29.547)

Lap	Seg.1	Seg.2	Seg.3	Seg.4	Lap Time	km/h	Local Time
1		27.335	23.798	24.506		256,6	9:02'11.468
2	19.843	25.101	22.425	23.493	1'30.862	259,1	9:03'42.330
3	19.640	24.687	22.456	23.268	1'30.051	262,9	9:05'12.381
4	19.348	24.743	22.460	**23.225**	1'29.776	259,7	9:06'42.157
5	19.646	24.774	22.557	23.481	1'30.458	261,6	9:08'12.615
6	19.257	**24.485**	**22.350**	25.233	1'31.325	257,3	9:09'43.940
7	19.748	25.236	22.560	23.440	1'30.984	**265,5**	9:11'14.924
8	19.237	24.548	22.362	23.400	**1'29.547**	264,9	9:12'44.471
9	19.517	25.006	22.698	23.645	1'30.866	259,1	9:14'15.337
10	19.481	24.705	22.569	23.383	1'30.138	260,4	9:15'45.475
11	19.522	24.798	22.450	23.542	1'30.312	260,4	9:17'15.787
12	**19.203**	24.590	22.601	23.363	1'29.757	256,0	9:18'45.544
13	20.000	25.058	22.744	23.861	1'31.663	260,4	9:20'17.207

20° 21 M. RINALDI (1'29.554)

Lap	Seg.1	Seg.2	Seg.3	Seg.4	Lap Time	km/h	Local Time
1		27.946	23.554	24.294		252,4	9:02'06.602
2	19.628	24.706	22.894	23.849	1'31.077	261,6	9:03'37.679
3	19.644	29.518	26.092	24.132	1'39.386	220,8	9:05'17.065
4	19.369	24.577	22.681	23.680	1'30.307	260,4	9:06'47.372
5	19.925	26.433	23.444	30.278	1'40.080P	250,7	9:08'27.452
6	3'31.452	26.016	22.956	23.705	4'44.129P	259,7	9:13'11.581
7	19.318	24.580	**22.580**	23.467	1'29.945	261,0	9:14'41.526
8	19.423	24.480	22.661	23.695	1'30.259	261,6	9:16'11.785
9	**19.141**	**24.466**	22.587	**23.360**	**1'29.554**	260,4	9:17'41.339
10	19.231	24.517	22.620	23.696	1'30.064	**262,3**	9:19'11.403
11	19.153	26.259	24.412	36.386	1'46.210P	240,6	9:20'57.613

21° 12 X. FORES (1'29.872)

Lap	Seg.1	Seg.2	Seg.3	Seg.4	Lap Time	km/h	Local Time
1		26.321	23.180	23.810		259,7	9:02'05.228
2	19.470	24.961	22.701	33.415	1'40.547	258,5	9:03'45.775
3	21.534	24.768	22.956	24.347	1'33.605	259,7	9:05'19.380
4	19.342	24.798	22.473	**23.357**	1'29.970	261,6	9:06'49.350
5	**19.295**	24.649	**22.457**	23.471	**1'29.872**	260,4	9:08'19.222
6	19.393	25.178	22.878	27.745	1'35.194P	257,3	9:09'54.416
7	5'51.186	27.162	22.773	23.509	7'04.630P	261,0	9:16'59.046
8	19.365	24.655	23.702	23.925	1'31.647	256,6	9:18'30.693
9	19.365	**24.640**	22.769	27.340	1'34.114P	**262,9**	9:20'04.807

22° 94 N. CANEPA (1'30.116)

Lap	Seg.1	Seg.2	Seg.3	Seg.4	Lap Time	km/h	Local Time
1		26.463	23.112	24.394		256,6	9:01'39.393
2	19.737	24.866	22.585	24.480	1'31.668	262,9	9:03'11.061
3	19.465	24.729	23.994	24.204	1'32.392	262,9	9:04'43.453
4	19.402	24.510	22.595	23.628	1'30.135	262,9	9:06'13.588
5	19.394	24.719	22.655	23.559	1'30.327	261,0	9:07'43.915
6	19.461	24.648	22.651	23.598	1'30.358	261,6	9:09'14.273
7	19.384	24.613	**22.528**	23.591	**1'30.116**	256,0	9:10'44.389
8	21.719	24.696	22.732	23.819	1'32.966	263,6	9:12'17.355
9	19.424	24.564	22.643	**23.502**	1'30.133	257,9	9:13'47.488
10	**19.329**	**24.488**	22.575	23.918	1'30.310	**265,5**	9:15'17.798
11	21.023	29.292	25.153	26.385	1'41.853	242,7	9:16'59.651
12	19.388	24.577	22.784	23.546	1'30.295	262,3	9:18'29.946
13	19.426	24.568	22.700	23.720	1'30.414	262,3	9:20'00.360

23° 41 L. MOSSEY (1'30.275)

Lap	Seg.1	Seg.2	Seg.3	Seg.4	Lap Time	km/h	Local Time
1		29.474	26.246	29.226		244,9	9:01'51.847
2	20.706	26.047	23.566	24.326	1'34.645	239,5	9:03'26.492
3	20.258	25.514	23.258	24.173	1'33.203	254,2	9:04'59.695
4	19.948	25.371	22.935	23.909	1'32.163	256,0	9:06'31.858
5	19.827	25.253	23.734	23.926	1'32.740	251,8	9:08'04.598
6	19.663	**24.647**	22.667	23.939	1'30.916	**257,9**	9:09'35.514
7	19.612	24.983	22.831	23.745	1'31.171	256,6	9:11'06.685
8	21.207	28.084	27.023	34.582	1'50.896P	178,6	9:12'57.581
9	2'59.075	25.929	23.109	23.925	4'12.038P	250,7	9:17'09.619
10	19.544	24.789	22.626	**23.316**	**1'30.275**	**257,9**	9:18'39.894
11	**19.523**	24.824	**22.526**	23.482	1'30.355	**257,9**	9:20'10.249

24° 55 M. LAW (1'30.596)

Lap	Seg.1	Seg.2	Seg.3	Seg.4	Lap Time	km/h	Local Time
1		27.998	23.780	24.935		256,0	9:01'57.508
2	19.955	25.400	22.818	24.610	1'32.783	261,0	9:03'30.291
3	19.766	24.977	22.866	24.445	1'32.054	258,5	9:05'02.345
4	19.449	24.614	**22.583**	24.034	1'30.680	**262,3**	9:06'33.025
5	19.568	24.760	22.915	**23.857**	1'31.100	256,0	9:08'04.125
6	19.423	**24.601**	22.691	23.945	1'30.660	256,0	9:09'34.785
7	19.299	24.637	22.921	28.589	1'35.446P	257,9	9:11'10.231
8	2'22.458	25.287	22.850	24.184	3'34.779P	259,7	9:14'45.010
9	19.337	24.735	22.697	24.198	1'30.967	259,1	9:16'15.977
10	19.677	24.677	22.643	23.957	1'30.954	259,1	9:17'46.931
11	19.405	24.796	22.665	23.904	1'30.770	260,4	9:19'17.701
12	**19.265**	24.611	22.710	24.010	**1'30.596**	260,4	9:20'48.297

25° 44 G. REA (1'31.219)

Lap	Seg.1	Seg.2	Seg.3	Seg.4	Lap Time	km/h	Local Time
1		27.427	23.590	24.737		251,2	9:02'12.452
2	19.691	**25.040**	22.927	23.561	**1'31.219**	**257,9**	9:03'43.671
3	19.698	25.149	22.903	23.718	1'31.468	254,2	9:05'15.139
4	19.622	25.385	**22.734**	**23.560**	1'31.301	257,3	9:06'46.440
5	19.719	26.332	23.552	25.470	8'02.892	221,3	9:14'49.332
6	19.635	25.209	23.197	23.868	1'31.909	256,0	9:16'21.241
7	19.662	25.407	22.902	23.890	1'31.861	253,0	9:17'53.102
8	**19.502**	25.219	22.886	23.637	1'31.244	253,6	9:19'24.346
9	23.694	27.828	23.088	23.953	1'38.563	254,8	9:21'02.909

26/05/2018 P = Pits In/Out - C = Lap Time Cancelled

These data/results cannot be reproduced, stored and/or transmitted in whole or in part by any manner of electronic, mechanical, photocopying, recording, broadcasting or otherwise now known or herein after developed without the previous express consent by the copyright owner, except for reproduction in daily press and regular printed publications on sale to the public within 60 days of the event related to those data/results and always provided that copyright symbol appears together as follows below.
© DORNA WSBK ORGANIZATION Srl 2018

PIRELLI
Official Tyre Supplier
TISSOT
SWISS WATCHES SINCE 1853
Official Timekeeper