SUPERSTOCK1000 EUROPEAN CHAMPIONSHIP

7.4

STK1000

120/03

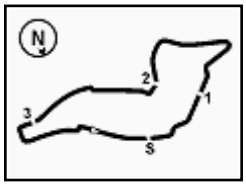

Imola Circuit 4.936 m

PATA Italian Round, 11-12-13 May 2018

Superstock 1000 - Chronological Analysis Race

Start at 15:20'53.760

1° 11 M. FERRARI (1'49.917)

Lap	Seg.1	Seg.2	Seg.3	Seg.4	Lap Time	km/h	Local Time
1		34.647	29.348	23.050	1'52.047	223,8	15:22'45.807
2	23.771	34.312	29.430	22.981	1'50.494	265,5	15:24'36.301
3	**23.252**	**34.239**	29.276	23.151	1'49.918	266,2	15:26'26.219
4	23.349	34.535	29.769	23.359	1'51.012	264,9	15:28'17.231
5	23.534	34.643	**29.058**	23.086	1'50.321	254,3	15:30'07.552
6	23.607	34.308	29.254	23.025	1'50.194	263,6	15:31'57.746
7	23.466	34.334	29.241	23.162	1'50.203	258,5	15:33'47.949
8	23.404	34.292	29.096	23.125	**1'49.917**	262,9	15:35'37.866
9	23.581	34.410	29.513	23.070	1'50.574	245,6	15:37'28.440
10	23.324	34.504	29.481	22.984	1'50.293	266,8	15:39'18.733
11	23.453	34.485	29.325	23.089	1'50.352	264,9	15:41'09.085
12	23.547	34.450	29.195	23.157	1'50.349	267,5	15:42'59.434
13	23.468	34.472	29.353	23.068	1'50.361	**270,9**	15:44'49.795
14	23.430	34.414	29.271	22.983	1'50.098		15:46'39.893

2° 2 R. TAMBURINI (1'49.391)

Lap	Seg.1	Seg.2	Seg.3	Seg.4	Lap Time	km/h	Local Time
1		35.711	29.802	23.406	1'54.860	217,9	15:22'48.620
2	23.550	34.947	29.491	23.471	1'51.459	251,3	15:24'40.079
3	23.730	34.953	29.431	23.494	1'51.608	246,2	15:26'31.687
4	23.737	34.412	29.033	22.967	1'50.149	252,5	15:28'21.836
5	23.391	34.429	29.212	23.032	1'50.064	259,8	15:30'11.900
6	23.481	34.506	29.198	23.023	1'50.208	257,9	15:32'02.108
7	23.442	34.480	29.161	23.102	1'50.185	262,9	15:33'52.293
8	23.440	34.585	29.044	23.062	1'50.131	263,6	15:35'42.424
9	23.472	34.418	28.990	22.829	1'49.709	264,2	15:37'32.133
10	23.303	34.229	**28.882**	22.977	**1'49.391**	266,8	15:39'21.524
11	23.392	34.281	29.250	22.967	1'49.890	**267,5**	15:41'11.414
12	23.375	**34.136**	29.019	23.108	1'49.638	263,6	15:43'01.052
13	23.376	34.214	28.945	23.108	1'49.643	266,8	15:44'50.695
14	**23.298**	34.261	29.044	23.083	1'49.686	264,2	15:46'40.381

3° 7 M. SCHEIB (1'50.236)

Lap	Seg.1	Seg.2	Seg.3	Seg.4	Lap Time	km/h	Local Time
1		34.728	29.296	23.153	1'51.374	213,6	15:22'45.134
2	23.552	**34.288**	29.353	23.101	1'50.294	262,9	15:24'35.428
3	23.546	34.445	29.347	23.081	1'50.419	265,5	15:26'25.847
4	23.558	34.587	29.304	23.128	1'50.577	264,2	15:28'16.424
5	23.638	34.374	29.257	23.079	1'50.348	263,6	15:30'06.772
6	23.478	34.477	**29.110**	23.183	1'50.248	265,5	15:31'57.020
7	23.573	34.450	29.374	23.046	1'50.443	266,2	15:33'47.463
8	23.560	34.339	29.161	23.176	**1'50.236**	**266,8**	15:35'37.699
9	23.633	34.377	29.696	23.375	1'51.081	264,2	15:37'28.780
10	**23.394**	34.440	29.416	23.098	1'50.348	259,8	15:39'19.128
11	23.542	34.410	29.248	23.084	1'50.284	264,9	15:41'09.412
12	23.643	34.474	29.239	23.159	1'50.515	264,9	15:42'59.927
13	23.585	34.425	29.374	23.175	1'50.559	266,2	15:44'50.486
14	23.639	34.483	29.202	23.225	1'50.549	260,4	15:46'41.035

4° 15 F. SANDI (1'49.816)

Lap	Seg.1	Seg.2	Seg.3	Seg.4	Lap Time	km/h	Local Time
1		35.013	**29.159**	23.043	1'52.494	221,0	15:22'46.254
2	23.456	34.382	29.386	23.086	1'50.310	254,3	15:24'36.564
3	23.456	**34.272**	29.179	22.909	**1'49.816**	251,3	15:26'26.380
4	**23.441**	34.409	29.402	22.970	1'50.222	251,9	15:28'16.602
5	23.684	34.288	29.279	23.171	1'50.422	250,2	15:30'07.024
6	23.456	34.390	29.165	23.284	1'50.295	253,1	15:31'57.319
7	23.534	34.349	29.395	23.184	1'50.462	250,2	15:33'47.781
8	23.740	34.431	29.330	23.177	1'50.678	253,1	15:35'38.459
9	23.695	34.361	29.310	23.340	1'50.706	256,1	15:37'29.165
10	23.535	34.401	29.429	23.205	1'50.570	249,6	15:39'19.735
11	23.540	34.475	29.312	23.260	1'50.587	253,1	15:41'10.322
12	23.622	34.592	29.175	23.671	1'51.060	**256,7**	15:43'01.382
13	23.803	34.681	29.839	23.589	1'51.912	251,3	15:44'53.294
14	23.883	35.138	29.821	23.624	1'52.466	245,1	15:46'45.760

5° 28 M. REITERBERGER (1'49.759)

Lap	Seg.1	Seg.2	Seg.3	Seg.4	Lap Time	km/h	Local Time
1		35.291	29.679	23.077	1'53.679	215,7	15:22'47.439
2	**23.344**	34.281	29.487	22.888	1'50.000	270,9	15:24'37.439
3	23.363	34.279	**29.120**	22.997	**1'49.759**	267,5	15:26'27.198
4	23.484	34.235	29.459	23.397	1'50.575	264,9	15:28'17.773
5	23.538	34.509	29.283	23.075	1'50.405	267,5	15:30'08.178
6	23.515	34.144	29.357	23.100	1'50.116	271,5	15:31'58.294
7	23.528	**34.138**	30.542	23.008	1'51.216	263,6	15:33'49.510
8	23.452	34.370	29.196	22.943	1'49.961	**272,2**	15:35'39.471
9	23.508	34.207	29.173	23.721	1'50.609	266,8	15:37'30.080
10	23.588	34.243	29.274	23.241	1'50.346	267,5	15:39'20.426
11	23.514	34.241	30.955	23.432	1'52.142	269,5	15:41'12.568
12	23.676	34.546	29.222	23.327	1'50.771	266,8	15:43'03.339
13	23.740	34.460	30.753	23.428	1'52.381	268,2	15:44'55.720
14	23.807	34.733	29.770	23.365	1'51.675	268,8	15:46'47.395

6° 21 F. MARINO (1'50.710)

Lap	Seg.1	Seg.2	Seg.3	Seg.4	Lap Time	km/h	Local Time
1		34.959	32.181	23.497	1'56.040	214,0	15:22'49.800
2	23.888	34.652	29.368	23.160	1'51.068	243,4	15:24'40.868
3	23.711	34.755	29.550	23.239	1'51.255	261,0	15:26'32.123
4	**23.650**	34.795	29.555	23.120	1'51.120	261,7	15:28'23.243
5	23.730	34.620	**29.262**	23.139	1'50.751	**266,8**	15:30'13.994
6	23.797	**34.534**	29.358	23.150	1'50.839	264,2	15:32'04.833
7	23.838	34.674	29.356	23.171	1'51.039	264,9	15:33'55.872
8	23.879	34.705	29.417	23.118	1'51.119	259,8	15:35'46.991
9	23.760	34.571	29.394	22.985	**1'50.710**	**266,8**	15:37'37.701
10	23.730	34.765	29.423	23.186	1'51.104	262,3	15:39'28.805
11	24.139	34.995	29.540	23.129	1'51.803	253,7	15:41'20.608
12	23.816	34.844	29.555	23.079	1'51.294	265,5	15:43'11.902
13	23.735	34.907	29.430	23.764	1'51.836	264,9	15:45'03.738
14	23.831	34.940	29.765	23.369	1'51.905	266,2	15:46'55.643

7° 70 L. VITALI (1'50.416)

Lap	Seg.1	Seg.2	Seg.3	Seg.4	Lap Time	km/h	Local Time
1		35.442	29.760	23.329	1'54.379	222,8	15:22'48.139
2	23.692	35.138	29.530	23.819	1'52.179	243,4	15:24'40.318
3	23.710	34.997	30.106	23.489	1'52.302	248,4	15:26'32.620
4	23.774	34.804	29.479	23.271	1'51.328	252,5	15:28'23.948
5	23.521	35.013	29.395	23.183	1'51.112	253,7	15:30'15.060
6	23.615	34.684	29.467	23.338	1'51.104	261,0	15:32'06.164
7	23.584	34.652	29.352	23.679	1'51.267	252,5	15:33'57.431
8	23.726	34.902	29.237	23.207	1'51.072	264,9	15:35'48.503
9	**23.470**	34.720	29.278	23.193	1'50.661	**269,5**	15:37'39.164
10	23.703	34.762	29.208	23.191	1'50.864	266,2	15:39'30.028
11	23.601	34.878	29.641	23.677	1'51.797	267,5	15:41'21.825
12	23.669	**34.645**	**28.967**	23.135	**1'50.416**	264,2	15:43'12.241
13	23.940	34.754	29.305	23.948	1'51.947	262,9	15:45'04.188
14	23.822	34.689	29.410	23.588	1'51.509	262,9	15:46'55.697

8° 9 A. MANTOVANI (1'50.615)

Lap	Seg.1	Seg.2	Seg.3	Seg.4	Lap Time	km/h	Local Time
1		35.825	29.871	23.824	1'55.105	213,2	15:22'48.865
2	23.679	34.757	29.678	23.509	1'51.623	241,2	15:24'40.488
3	23.647	35.012	29.526	23.670	1'51.855	244,5	15:26'32.343
4	23.594	34.774	29.698	23.177	1'51.243	249,0	15:28'23.586
5	23.601	35.053	29.397	23.095	1'51.146	251,9	15:30'14.732
6	**23.510**	34.560	29.853	23.226	1'51.149	262,3	15:32'05.881
7	23.563	**34.547**	29.456	23.252	1'50.818	258,5	15:33'56.699

13/05/2018 P = Pits In/Out - C = Lap Time Cancelled

These data/results cannot be reproduced, stored and/or transmitted in whole or in part by any manner of electronic, mechanical, photocopying, recording, broadcasting or otherwise now known or herein after developed without the previous express consent by the copyright owner, except for reproduction in daily press and regular printed publications on sale to the public within 60 days of the event related to those data/results and always provided that copyright symbol appears together as follows below.
© DORNA WSBK ORGANIZATION Srl 2018

PIRELLI Official Tyre Supplier
TISSOT SWISS WATCHES SINCE 1853 Official Timekeeper

SUPERSTOCK1000 EUROPEAN CHAMPIONSHIP

7.4

STK1000
120/03

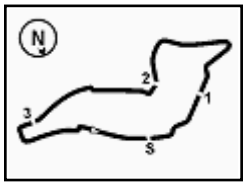

PATA Italian Round, 11-12-13 May 2018

Superstock 1000 - Chronological Analysis Race

Imola Circuit 4.936 m

Start at 15:20'53.760

8	23.557	34.583	29.413	23.062	**1'50.615**	**264,9**	15:35'47.314
9	23.707	34.739	**29.372**	23.142	1'50.960	258,5	15:37'38.274
10	23.687	34.657	29.457	23.174	1'50.975	261,0	15:39'29.249
11	23.748	35.263	29.699	23.627	1'52.337	252,5	15:41'21.586
12	24.393	34.938	29.588	23.441	1'52.360	256,7	15:43'13.946
13	24.358	34.853	29.573	23.207	1'51.991	261,0	15:45'05.937
14	23.673	34.648	29.552	23.186	1'51.059	262,9	15:46'56.996

9° 52 A. DELBIANCO (1'50.253)

Lap	Seg.1	Seg.2	Seg.3	Seg.4	Lap Time	km/h	Local Time
1		34.685	29.165	23.279	1'51.981	215,3	15:22'45.741
2	23.706	**34.343**	29.262	22.942	**1'50.253**	264,2	15:24'35.994
3	23.882	34.488	29.313	23.063	1'50.746	259,2	15:26'26.740
4	**23.514**	34.491	29.208	23.164	1'50.377	254,3	15:28'17.117
5	23.587	34.488	**29.030**	23.260	1'50.365	251,9	15:30'07.482
6	23.554	34.521	30.251	23.529	1'51.855	**268,2**	15:31'59.337
7	23.971	35.214	29.587	23.506	1'52.278	259,8	15:33'51.615
8	23.983	35.267	29.390	23.687	1'52.327	266,8	15:35'43.942
9	23.858	35.236	29.459	23.699	1'52.252	256,7	15:37'36.194
10	24.022	35.342	29.488	23.662	1'52.514	258,5	15:39'28.708
11	24.047	35.320	29.502	24.106	1'52.975	262,9	15:41'21.683
12	24.027	35.058	29.436	23.893	1'52.414	253,7	15:43'14.097
13	24.206	35.539	29.635	23.799	1'53.179	264,2	15:45'07.276
14	24.116	35.695	29.531	23.853	1'53.195	258,5	15:47'00.471

10° 76 S. CAVALIERI (1'51.189)

Lap	Seg.1	Seg.2	Seg.3	Seg.4	Lap Time	km/h	Local Time
1		35.758	30.253	23.643	1'55.947	222,8	15:22'49.707
2	23.839	35.104	29.802	23.443	1'52.188	247,3	15:24'41.895
3	23.759	34.665	29.667	23.411	1'51.502	250,2	15:26'33.397
4	23.789	34.748	29.559	23.368	1'51.464	249,6	15:28'24.861
5	23.795	34.631	29.552	23.378	1'51.356	257,9	15:30'16.217
6	**23.752**	34.622	29.506	23.341	1'51.221	257,3	15:32'07.438
7	23.790	34.650	29.566	23.305	1'51.311	256,7	15:33'58.749
8	23.840	**34.533**	29.587	23.229	**1'51.189**	253,7	15:35'49.938
9	23.914	34.643	29.461	23.302	1'51.320	249,6	15:37'41.258
10	23.794	34.581	29.484	23.499	1'51.358	256,7	15:39'32.616
11	23.910	34.776	29.504	23.377	1'51.567	**261,0**	15:41'24.183
12	23.943	34.672	**29.440**	23.548	1'51.603	254,3	15:43'15.786
13	23.980	34.830	29.798	23.532	1'52.140	253,7	15:45'07.926
14	23.905	35.094	29.658	24.055	1'52.712	249,6	15:47'00.638

11° 16 G. RUIU (1'51.259)

Lap	Seg.1	Seg.2	Seg.3	Seg.4	Lap Time	km/h	Local Time
1		35.596	30.262	23.859	1'56.367	214,9	15:22'50.127
2	23.780	35.068	29.681	23.459	1'51.988	245,6	15:24'42.115
3	23.859	34.727	29.710	23.433	1'51.729	235,5	15:26'33.844
4	23.677	34.841	29.629	23.444	1'51.591	252,5	15:28'25.435
5	23.779	34.858	29.632	23.367	1'51.636	247,3	15:30'17.071
6	**23.602**	34.751	29.648	23.258	**1'51.259**	**254,3**	15:32'08.330
7	23.680	**34.538**	29.716	23.419	1'51.353	**254,3**	15:33'59.683
8	23.709	34.675	**29.615**	23.352	1'51.351	253,7	15:35'51.034
9	23.707	34.694	29.653	23.408	1'51.462	247,3	15:37'42.496
10	23.739	34.781	29.741	23.541	1'51.802	247,3	15:39'34.298
11	23.785	34.838	29.750	23.522	1'51.895	251,3	15:41'26.193
12	23.819	35.182	29.816	23.525	1'52.342	251,9	15:43'18.535
13	23.774	34.961	29.698	23.339	1'51.772	**254,3**	15:45'10.307
14	23.691	35.009	29.687	23.533	1'51.920	**254,3**	15:47'02.227

12° 23 L. SALVADORI (1'51.622)

Lap	Seg.1	Seg.2	Seg.3	Seg.4	Lap Time	km/h	Local Time
1		35.731	29.951	23.685	1'55.440	211,5	15:22'49.200
2	23.973	34.954	29.936	23.197	1'52.060	250,7	15:24'41.260
3	**23.656**	**34.772**	29.790	23.404	**1'51.622**	255,5	15:26'32.882
4	23.849	34.957	30.026	23.330	1'52.162	252,5	15:28'25.044
5	23.777	34.997	30.211	23.865	1'52.850	253,1	15:30'17.894
6	23.952	35.117	29.960	23.405	1'52.434	250,2	15:32'10.328
7	23.894	35.043	29.892	23.413	1'52.242	252,5	15:34'02.570
8	23.914	35.015	29.905	23.498	1'52.332	254,3	15:35'54.902
9	24.022	35.150	30.247	23.880	1'53.299	252,5	15:37'48.201
10	23.972	35.235	29.765	23.746	1'52.718	251,9	15:39'40.919
11	24.015	34.785	**29.700**	23.298	1'51.798	245,1	15:41'32.717
12	23.723	35.013	29.766	23.744	1'52.246	253,1	15:43'24.963
13	24.119	35.185	29.886	23.559	1'52.749	257,3	15:45'17.712
14	23.774	35.062	29.873	23.658	1'52.367	**259,8**	15:47'10.079

13° 51 E. VIONNET (1'51.153)

Lap	Seg.1	Seg.2	Seg.3	Seg.4	Lap Time	km/h	Local Time
1		36.400	30.332	23.671	1'57.301	202,0	15:22'51.061
2	24.386	35.555	29.571	23.623	1'53.135	244,0	15:24'44.196
3	23.942	34.867	29.800	23.283	1'51.892	252,5	15:26'36.088
4	**23.577**	34.796	**29.417**	23.363	**1'51.153**	**264,9**	15:28'27.241
5	23.782	34.900	29.929	23.497	1'52.108	258,5	15:30'19.349
6	24.082	34.916	29.576	23.374	1'51.948	252,5	15:32'11.297
7	23.699	34.805	29.736	23.769	1'52.009	259,8	15:34'03.306
8	23.679	**34.687**	29.856	23.669	1'51.891	259,2	15:35'55.197
9	23.888	35.145	29.842	23.565	1'52.440	256,1	15:37'47.637
10	24.014	35.215	29.918	24.147	1'53.294	261,0	15:39'40.931
11	24.327	35.002	29.818	23.612	1'52.759	240,2	15:41'33.690
12	23.984	35.244	30.351	23.689	1'53.268	254,3	15:43'26.958
13	24.264	35.326	30.271	23.709	1'53.570	263,6	15:45'20.528
14	24.041	35.460	30.102	23.776	1'53.379	260,4	15:47'13.907

14° 45 J. BUEHN (1'51.983)

Lap	Seg.1	Seg.2	Seg.3	Seg.4	Lap Time	km/h	Local Time
1		37.053	30.472	23.959	1'59.093	204,7	15:22'52.853
2	24.156	35.919	29.887	23.773	1'53.735	253,7	15:24'46.588
3	**23.767**	35.533	29.540	23.794	1'52.634	253,7	15:26'39.222
4	23.845	35.050	29.671	23.525	1'52.091	256,7	15:28'31.313
5	23.946	**34.994**	30.000	23.376	1'52.316	257,3	15:30'23.629
6	23.953	35.250	29.598	23.677	1'52.478	252,5	15:32'16.107
7	23.886	35.144	29.777	23.568	1'52.375	**262,3**	15:34'08.482
8	23.851	35.084	**29.533**	23.515	**1'51.983**	247,9	15:36'00.465
9	23.850	35.534	29.869	23.507	1'52.760	249,0	15:37'53.225
10	24.066	35.420	29.549	23.479	1'52.514	246,7	15:39'45.739
11	23.901	35.823	29.985	23.564	1'53.273	253,1	15:41'39.012
12	24.152	36.411	30.138	23.627	1'54.328	261,0	15:43'33.340
13	24.179	35.272	30.043	23.782	1'53.276	249,6	15:45'26.616
14	24.076	35.285	29.818	23.477	1'52.656	251,3	15:47'19.272

15° 6 E. PUSCEDDU (1'51.062)

Lap	Seg.1	Seg.2	Seg.3	Seg.4	Lap Time	km/h	Local Time
1		35.670	29.707	23.489	1'54.060	211,1	15:22'47.820
2	23.835	35.133	29.608	23.443	1'52.019	248,4	15:24'39.839
3	23.913	34.933	29.550	23.262	1'51.658	254,9	15:26'31.497
4	24.074	**34.902**	29.501	23.438	1'51.915	257,9	15:28'23.412
5	**23.655**	35.024	42.422	25.536	2'06.637	257,9	15:30'30.049
6	24.753	35.627	30.031	23.766	1'54.177	240,7	15:32'24.226
7	23.915	35.088	29.595	23.595	1'52.193	257,9	15:34'16.419
8	24.117	35.196	29.492	23.369	1'52.174	256,7	15:36'08.593
9	23.922	35.271	29.598	23.638	1'52.429	261,7	15:38'01.022
10	23.956	35.244	29.696	23.370	1'52.266	261,7	15:39'53.288
11	23.903	35.249	29.581	23.248	1'51.981	261,0	15:41'45.269
12	23.834	35.074	29.448	23.268	1'51.624	**264,2**	15:43'36.893
13	23.900	34.933	29.430	23.330	1'51.593	262,3	15:45'28.486
14	23.749	34.917	**29.214**	23.182	**1'51.062**	**264,2**	15:47'19.548

13/05/2018 P = Pits In/Out - C = Lap Time Cancelled

These data/results cannot be reproduced, stored and/or transmitted in whole or in part by any manner of electronic, mechanical, photocopying, recording, broadcasting or otherwise now known or herein after developed without the previous express consent by the copyright owner, except for reproduction in daily press and regular printed publications on sale to the public within 60 days of the event related to those data/results and always provided that copyright symbol appears together as follows below.
© DORNA WSBK ORGANIZATION Srl 2018

PIRELLI Official Tyre Supplier
TISSOT SWISS WATCHES SINCE 1853 Official Timekeeper

SUPERSTOCK1000 EUROPEAN CHAMPIONSHIP

7.4

STK1000

120/03

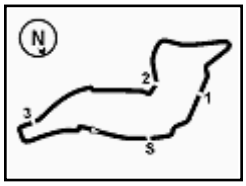

PATA Italian Round, 11-12-13 May 2018

Superstock 1000 - Chronological Analysis Race

Imola Circuit 4.936 m

Start at 15:20'53.760

16° 55 F. MARCHIONNI (1'53.294)

Lap	Seg.1	Seg.2	Seg.3	Seg.4	Lap Time	km/h	Local Time
1		36.345	30.904	23.952	1'57.976	217,0	15:22'51.736
2	24.431	35.496	30.065	24.045	1'54.037	240,7	15:24'45.773
3	24.250	**35.022**	30.024	23.998	**1'53.294**	244,5	15:26'39.067
4	**24.249**	35.548	**29.907**	24.053	1'53.757	244,0	15:28'32.824
5	24.298	35.306	30.633	24.077	1'54.314	250,2	15:30'27.138
6	24.261	35.752	30.261	24.273	1'54.547	249,0	15:32'21.685
7	24.515	35.336	30.418	24.236	1'54.505	251,3	15:34'16.190
8	24.548	35.474	30.326	24.051	1'54.399	250,2	15:36'10.589
9	24.562	35.687	30.552	24.679	1'55.480	246,7	15:38'06.069
10	24.741	35.592	30.516	24.241	1'55.090	245,1	15:40'01.159
11	24.641	35.691	30.260	24.205	1'54.797	241,8	15:41'55.956
12	24.688	35.807	30.553	24.261	1'55.309	251,3	15:43'51.265
13	24.848	35.878	30.729	24.377	1'55.832	**256,7**	15:45'47.097
14	24.594	35.634	30.431	23.954	1'54.613	247,9	15:47'41.710

17° 80 A. PONTONE (1'53.799)

Lap	Seg.1	Seg.2	Seg.3	Seg.4	Lap Time	km/h	Local Time
1		36.919	30.892	24.299	1'59.563	197,6	15:22'53.323
2	24.928	35.791	30.561	23.905	1'55.185	220,6	15:24'48.508
3	24.603	35.482	30.470	23.773	1'54.328	224,7	15:26'42.836
4	24.462	35.922	30.578	23.781	1'54.743	231,9	15:28'37.579
5	24.635	35.775	30.697	23.948	1'55.055	223,8	15:30'32.634
6	24.541	35.942	**30.082**	23.922	1'54.487	224,7	15:32'27.121
7	24.603	35.781	30.549	23.907	1'54.840	237,5	15:34'21.961
8	**24.390**	35.637	30.600	24.182	1'54.809	237,5	15:36'16.770
9	**24.390**	35.582	30.602	23.960	1'54.534	**243,4**	15:38'11.304
10	24.552	35.931	30.482	23.713	1'54.678	222,4	15:40'05.982
11	24.626	35.639	30.254	23.770	1'54.289	229,0	15:42'00.271
12	24.419	35.501	30.228	23.709	1'53.857	236,0	15:43'54.128
13	24.498	35.662	30.114	23.730	1'54.004	240,2	15:45'48.132
14	24.399	**35.393**	30.190	23.817	**1'53.799**	235,5	15:47'41.931

18° 46 M. CUDEVILLE (1'54.103)

Lap	Seg.1	Seg.2	Seg.3	Seg.4	Lap Time	km/h	Local Time
1		36.580	30.653	24.051	1'58.519	195,8	15:22'52.279
2	24.564	35.812	31.179	24.212	1'55.767	248,4	15:24'48.046
3	24.534	35.659	30.396	23.911	1'54.500	251,3	15:26'42.546
4	24.588	35.943	30.132	23.909	1'54.572	**254,9**	15:28'37.118
5	24.671	35.732	30.843	24.067	1'55.313	253,1	15:30'32.431
6	24.597	**35.602**	**30.018**	24.080	1'54.297	250,2	15:32'26.728
7	24.704	35.824	30.419	24.045	1'54.992	249,6	15:34'21.720
8	**24.425**	35.618	30.289	23.771	**1'54.103**	253,1	15:36'15.823
9	24.471	35.731	30.471	24.647	1'55.320	253,1	15:38'11.143
10	24.553	36.434	30.729	23.937	1'55.653	251,3	15:40'06.796
11	24.584	36.232	30.232	24.094	1'55.142	250,2	15:42'01.938
12	24.716	35.842	30.520	24.128	1'55.206	252,5	15:43'57.144
13	24.574	35.959	30.186	24.401	1'55.120	253,7	15:45'52.264
14	24.532	36.060	30.390	24.232	1'55.214	254,3	15:47'47.478

19° 31 V. SUCHET (1'55.221)

Lap	Seg.1	Seg.2	Seg.3	Seg.4	Lap Time	km/h	Local Time
1		36.890	30.604	24.387	1'59.238	210,7	15:22'52.998
2	25.344	36.224	30.706	24.151	1'56.425	**254,9**	15:24'49.423
3	24.739	35.909	30.632	24.209	1'55.489	233,9	15:26'44.912
4	**24.583**	36.058	**30.255**	25.093	1'55.989	239,1	15:28'40.901
5	24.762	**35.778**	30.451	24.230	**1'55.221**	240,2	15:30'36.122
6	24.658	35.879	30.573	24.229	1'55.339	242,3	15:32'31.461
7	24.656	36.007	30.501	24.189	1'55.353	244,5	15:34'26.814
8	24.737	36.164	30.585	24.172	1'55.658	244,5	15:36'22.472
9	24.871	36.183	30.553	24.533	1'56.140	239,6	15:38'18.612
10	25.119	36.557	30.598	24.348	1'56.622	231,4	15:40'15.234
11	24.685	36.230	30.357	24.244	1'55.516	245,1	15:42'10.750
12	24.941	36.251	30.418	24.142	1'55.752	237,0	15:44'06.502
13	24.847	35.946	30.551	24.403	1'55.747	236,5	15:46'02.249
14	24.731	36.388	30.844	24.420	1'56.383	247,9	15:47'58.632

RET 84 R. RUSSO (1'51.130)

Lap	Seg.1	Seg.2	Seg.3	Seg.4	Lap Time	km/h	Local Time
1		36.148	30.461	23.689	1'57.043	209,0	15:22'50.803
2	24.139	36.216	29.939	23.626	1'53.920	246,7	15:24'44.723
3	23.951	34.749	29.795	23.323	1'51.818	245,6	15:26'36.541
4	23.847	34.697	**29.412**	23.174	**1'51.130**	255,5	15:28'27.671
5	**23.587**	34.848	30.026	23.344	1'51.805	254,9	15:30'19.476
6	23.717	34.728	29.465	23.358	1'51.268	253,1	15:32'10.744
7	23.655	35.068	29.895	23.661	1'52.279	256,1	15:34'03.023
8	23.607	35.434	29.808	23.495	1'52.344	255,5	15:35'55.367
9	23.871	35.444	29.841	23.508	1'52.664	246,7	15:37'48.031
10	23.823	35.298	29.737	23.729	1'52.587	253,1	15:39'40.618
11	23.972	**34.682**	29.664	23.377	1'51.695	249,6	15:41'32.313
12	23.802	35.110	29.503	24.004	1'52.419	261,0	15:43'24.732

RET 77 T. ALBERTO (1'52.086)

Lap	Seg.1	Seg.2	Seg.3	Seg.4	Lap Time	km/h	Local Time
1		36.212	30.262	23.984	1'56.904	209,0	15:22'50.664
2	24.670	36.217	29.734	23.743	1'54.364	249,6	15:24'45.028
3	24.179	35.262	**29.486**	23.357	1'52.284	245,1	15:26'37.312
4	24.011	35.156	29.606	23.612	1'52.385	250,7	15:28'29.697
5	24.363	35.357	29.772	23.719	1'53.211	245,6	15:30'22.908
6	24.395	35.233	29.636	23.442	1'52.706	247,3	15:32'15.614
7	23.884	35.285	29.852	23.543	1'52.564	**266,8**	15:34'08.178
8	23.942	**35.036**	29.507	23.601	**1'52.086**	261,7	15:36'00.264
9	**23.875**	35.200	29.710	24.006	1'52.791	259,2	15:37'53.055
10	24.002	35.315	29.598	23.488	1'52.403	261,7	15:39'45.458

RET 59 A. SCHACHT (1'51.035)

Lap	Seg.1	Seg.2	Seg.3	Seg.4	Lap Time	km/h	Local Time
1		36.250	30.782	23.573	1'57.436	211,9	15:22'51.196
2	24.359	35.139	29.435	23.321	1'52.254	242,3	15:24'43.450
3	23.680	34.689	29.432	23.234	**1'51.035**	**259,2**	15:26'34.485
4	**23.591**	**34.662**	29.593	23.258	1'51.104	256,7	15:28'25.589
5	23.737	34.935	29.923	23.882	1'52.477	240,7	15:30'18.066
6	23.935	35.118	29.440	23.433	1'51.926	250,7	15:32'09.992
7	23.856	34.816	**29.411**	23.353	1'51.436	252,5	15:34'01.428
8	23.844	34.732	29.529	23.358	1'51.463	255,5	15:35'52.891

13/05/2018 P = Pits In/Out - C = Lap Time Cancelled

These data/results cannot be reproduced, stored and/or transmitted in whole or in part by any manner of electronic, mechanical, photocopying, recording, broadcasting or otherwise now known or herein after developed without the previous express consent by the copyright owner, except for reproduction in daily press and regular printed publications on sale to the public within 60 days of the event related to those data/results and always provided that copyright symbol appears together as follows below.
© DORNA WSBK ORGANIZATION Srl 2018

PIRELLI Official Tyre Supplier

TISSOT SWISS WATCHES SINCE 1853 Official Timekeeper