8.4

WorldSBK

102/09

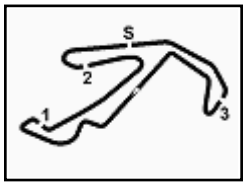

PIRELLI Riviera di Rimini Round, 6 - 8 July 2018

World Superbike - Chronological Analysis Race 1

Misano Circuit Sic 58 4.226 m

Start at 13:00'35.084

1° 1 J. REA (1'34.948)

Lap	Seg.1	Seg.2	Seg.3	Seg.4	Lap Time	km/h	Local Time
1		21.601	25.894	**21.305**	1'39.445	262,8	13:02'14.529
2	**26.246**	21.491	25.860	21.351	**1'34.948**	260,9	13:03'49.477
3	26.321	21.513	25.949	21.420	1'35.203	261,5	13:05'24.680
4	26.454	21.789	25.953	21.415	1'35.611	261,5	13:07'00.291
5	26.374	21.487	**25.853**	21.439	1'35.153	262,1	13:08'35.444
6	26.383	21.536	25.965	21.406	1'35.290	260,9	13:10'10.734
7	26.354	21.642	25.951	21.463	1'35.410	260,9	13:11'46.144
8	26.417	21.534	25.896	21.437	1'35.284	262,1	13:13'21.428
9	26.409	21.542	25.854	21.527	1'35.332	260,9	13:14'56.760
10	26.492	21.555	26.032	21.511	1'35.590	260,2	13:16'32.350
11	26.427	21.527	26.046	21.501	1'35.501	260,9	13:18'07.851
12	26.536	21.576	25.897	21.459	1'35.468	260,9	13:19'43.319
13	26.558	21.567	26.110	21.451	1'35.686	260,9	13:21'19.005
14	26.520	21.548	26.064	21.485	1'35.617	261,5	13:22'54.622
15	26.607	21.594	26.055	21.611	1'35.867	261,5	13:24'30.489
16	26.556	21.626	26.094	21.477	1'35.753	262,1	13:26'06.242
17	26.448	**21.482**	25.915	21.519	1'35.364	262,8	13:27'41.606
18	26.664	21.545	26.024	21.526	1'35.759	262,1	13:29'17.365
19	26.692	21.538	26.045	21.566	1'35.841	262,8	13:30'53.206
20	26.691	21.591	25.928	21.583	1'35.793	262,8	13:32'28.999
21	26.785	21.675	26.336	23.135	1'37.931	**263,4**	13:34'06.930

2° 7 C. DAVIES (1'35.252)

Lap	Seg.1	Seg.2	Seg.3	Seg.4	Lap Time	km/h	Local Time
1		21.605	26.110	21.330	1'40.603	266,7	13:02'15.687
2	26.472	21.494	**26.043**	**21.243**	**1'35.252**	266,7	13:03'50.939
3	26.477	21.464	26.178	21.256	1'35.375	266,0	13:05'26.314
4	26.540	21.406	26.150	21.280	1'35.376	266,0	13:07'01.690
5	26.507	21.488	26.238	21.315	1'35.548	**268,0**	13:08'37.238
6	26.702	21.444	26.096	21.582	1'35.824	265,4	13:10'13.062
7	**26.456**	21.519	26.269	21.415	1'35.659	264,7	13:11'48.721
8	26.746	21.529	26.241	21.291	1'35.807	264,7	13:13'24.528
9	26.616	21.427	26.273	21.319	1'35.635	262,1	13:15'00.163
10	26.474	21.477	26.381	21.419	1'35.751	264,7	13:16'35.914
11	26.621	21.467	26.349	21.288	1'35.725	264,7	13:18'11.639
12	26.632	21.432	26.376	21.407	1'35.847	264,1	13:19'47.486
13	26.519	21.387	26.399	21.318	1'35.623	263,4	13:21'23.109
14	26.542	21.437	26.225	21.408	1'35.612	264,1	13:22'58.721
15	26.477	21.388	26.233	21.256	1'35.354	264,7	13:24'34.075
16	26.554	**21.342**	26.217	21.333	1'35.446	266,0	13:26'09.521
17	26.660	21.484	26.313	21.312	1'35.769	264,1	13:27'45.290
18	26.590	21.450	26.361	21.474	1'35.875	262,8	13:29'21.165
19	26.606	21.373	26.317	21.676	1'35.972	263,4	13:30'57.137
20	26.760	21.481	26.471	21.510	1'36.222	264,1	13:32'33.359
21	26.808	21.477	26.491	21.586	1'36.362	265,4	13:34'09.721

3° 50 E. LAVERTY (1'35.166)

Lap	Seg.1	Seg.2	Seg.3	Seg.4	Lap Time	km/h	Local Time
1		21.498	26.006	21.277	1'40.140	**266,7**	13:02'15.224
2	**26.479**	21.451	26.050	**21.186**	**1'35.166**	264,7	13:03'50.390
3	26.499	21.512	26.042	21.192	1'35.245	**266,7**	13:05'25.635
4	26.624	21.521	**25.966**	21.310	1'35.421	264,1	13:07'01.056
5	26.506	21.518	26.113	21.294	1'35.431	266,0	13:08'36.487
6	26.707	21.467	26.097	21.354	1'35.625	264,1	13:10'12.112
7	26.536	21.486	26.088	21.407	1'35.517	264,7	13:11'47.629
8	26.557	21.446	26.054	21.308	1'35.365	265,4	13:13'22.994
9	26.581	21.457	26.089	21.432	1'35.559	265,4	13:14'58.553
10	26.602	21.466	26.043	21.452	1'35.563	264,1	13:16'34.116
11	26.599	21.435	26.114	21.396	1'35.544	265,4	13:18'09.660
12	26.626	21.612	26.215	21.450	1'35.903	264,1	13:19'45.563
13	26.675	21.488	26.234	21.418	1'35.815	261,5	13:21'21.378
14	26.514	21.583	26.226	21.447	1'35.770	263,4	13:22'57.148
15	26.599	21.547	26.044	21.463	1'35.653	264,7	13:24'32.801
16	26.733	**21.422**	26.201	22.612	1'36.968	261,5	13:26'09.769
17	27.159	21.591	26.158	21.509	1'36.417	265,4	13:27'46.186
18	26.774	21.482	26.128	21.544	1'35.928	266,0	13:29'22.114
19	26.835	21.579	26.353	21.518	1'36.285	264,7	13:30'58.399
20	26.679	21.496	26.253	21.498	1'35.926	265,4	13:32'34.325
21	26.847	21.625	26.285	21.548	1'36.305	266,0	13:34'10.630

4° 60 M. VAN DER MARK (1'35.511)

Lap	Seg.1	Seg.2	Seg.3	Seg.4	Lap Time	km/h	Local Time
1		21.724	26.049	21.431	1'41.500	**271,4**	13:02'16.584
2	26.548	21.712	26.053	21.554	1'35.867	266,7	13:03'52.451
3	26.594	21.740	26.044	21.445	1'35.823	263,4	13:05'28.274
4	26.583	21.587	25.973	**21.396**	1'35.539	264,7	13:07'03.813
5	26.546	21.566	26.073	21.521	1'35.706	265,4	13:08'39.519
6	**26.516**	21.733	26.058	21.475	1'35.782	265,4	13:10'15.301
7	26.602	21.637	26.176	21.434	1'35.849	263,4	13:11'51.150
8	26.609	21.611	**25.927**	21.552	1'35.699	265,4	13:13'26.849
9	26.527	21.588	25.958	21.460	1'35.533	262,8	13:15'02.382
10	26.553	21.575	25.961	21.488	1'35.577	262,8	13:16'37.959
11	26.538	21.522	25.957	21.494	**1'35.511**	262,1	13:18'13.470
12	26.577	21.587	25.957	21.405	1'35.526	264,7	13:19'48.996
13	26.754	21.586	25.997	21.583	1'35.920	264,7	13:21'24.916
14	26.528	21.664	26.112	21.546	1'35.850	261,5	13:23'00.766
15	26.556	**21.486**	26.107	21.530	1'35.679	262,1	13:24'36.445
16	26.693	21.573	26.074	21.506	1'35.846	264,1	13:26'12.291
17	26.644	21.496	26.060	21.625	1'35.825	263,4	13:27'48.116
18	26.614	21.565	26.173	21.580	1'35.932	262,1	13:29'24.048
19	26.660	21.507	26.133	21.470	1'35.770	262,1	13:30'59.818
20	26.630	21.555	26.107	21.598	1'35.890	262,1	13:32'35.708
21	26.691	21.644	26.296	21.512	1'36.143	264,1	13:34'11.851

5° 66 T. SYKES (1'35.032)

Lap	Seg.1	Seg.2	Seg.3	Seg.4	Lap Time	km/h	Local Time
1		21.633	25.976	**21.274**	1'39.793	**264,1**	13:02'14.877
2	**26.323**	**21.505**	**25.912**	21.292	**1'35.032**	263,4	13:03'49.909
3	26.545	21.546	26.016	21.325	1'35.432	262,1	13:05'25.341
4	26.671	21.619	25.988	21.414	1'35.692	262,1	13:07'01.033
5	26.806	21.643	26.066	21.382	1'35.897	262,8	13:08'36.930
6	26.825	21.744	26.316	21.537	1'36.422	**264,1**	13:10'13.352
7	26.712	21.542	26.122	21.402	1'35.778	262,8	13:11'49.130
8	26.803	21.722	26.063	21.336	1'35.924	262,8	13:13'25.054
9	26.845	21.536	26.077	21.335	1'35.793	262,8	13:15'00.847
10	26.707	21.620	26.261	21.460	1'36.048	260,9	13:16'36.895
11	26.835	21.594	26.190	21.331	1'35.950	260,2	13:18'12.845
12	26.732	21.642	26.066	21.359	1'35.799	260,2	13:19'48.644
13	26.851	21.584	26.190	21.844	1'36.469	260,9	13:21'25.113
14	26.882	21.627	26.221	21.369	1'36.099	263,4	13:23'01.212
15	26.848	21.600	26.010	21.466	1'35.924	263,4	13:24'37.136
16	26.871	21.599	25.963	21.476	1'35.909	262,1	13:26'13.045
17	26.765	21.564	26.050	21.476	1'35.855	263,4	13:27'48.900
18	26.852	21.578	26.148	21.428	1'36.006	262,8	13:29'24.906
19	26.936	21.555	26.187	21.410	1'36.088	261,5	13:31'00.994
20	26.821	21.632	26.217	21.585	1'36.255	262,8	13:32'37.249
21	26.844	21.676	26.250	21.624	1'36.394	262,1	13:34'13.643

6° 12 X. FORES (1'35.698)

Lap	Seg.1	Seg.2	Seg.3	Seg.4	Lap Time	km/h	Local Time
1		21.701	26.223	21.327	1'40.940	265,4	13:02'16.024
2	26.526	21.788	**26.176**	**21.298**	1'35.788	264,7	13:03'51.812
3	26.567	21.574	26.235	21.322	**1'35.698**	262,1	13:05'27.510
4	26.520	21.612	26.228	21.341	1'35.701	263,4	13:07'03.211
5	26.513	21.620	26.396	21.339	1'35.868	262,8	13:08'39.079
6	26.625	21.720	26.247	21.382	1'35.974	262,8	13:10'15.053

07/07/2018 P = Pits In/Out - C = Lap Time Cancelled

These data/results cannot be reproduced, stored and/or transmitted in whole or in part by any manner of electronic, mechanical, photocopying, recording, broadcasting or otherwise now known or herein after developed without the previous express consent by the copyright owner, except for reproduction in daily press and regular printed publications on sale to the public within 60 days of the event related to those data/results and always provided that copyright symbol appears together as follows below.
© DORNA WSBK ORGANIZATION Srl 2018

PIRELLI Official Tyre Supplier
TISSOT SWISS WATCHES SINCE 1853 Official Timekeeper

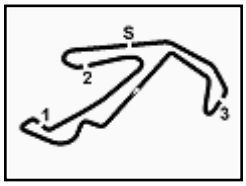

PIRELLI Riviera di Rimini Round, 6 - 8 July 2018

World Superbike - Chronological Analysis Race 1

Misano Circuit Sic 58 4.226 m

Start at 13:00'35.084

7	**26.465**	**21.493**	26.434	21.356	1'35.748	262,8	13:11'50.801
8	26.607	21.555	26.276	21.726	1'36.164	262,8	13:13'26.965
9	27.437	21.737	26.340	21.484	1'36.998	**267,3**	13:15'03.963
10	26.676	21.612	26.313	21.409	1'36.010	262,1	13:16'39.973
11	26.725	21.588	26.268	21.367	1'35.948	264,1	13:18'15.921
12	26.740	21.650	26.301	21.401	1'36.092	263,4	13:19'52.013
13	26.662	21.617	26.322	21.379	1'35.980	263,4	13:21'27.993
14	26.657	21.697	26.260	21.438	1'36.052	264,1	13:23'04.045
15	26.662	21.611	26.359	21.393	1'36.025	264,1	13:24'40.070
16	26.652	21.595	26.344	21.375	1'35.966	264,1	13:26'16.036
17	26.694	21.621	26.361	21.524	1'36.200	266,7	13:27'52.236
18	26.947	21.615	26.572	21.459	1'36.593	264,1	13:29'28.829
19	26.762	21.614	26.310	21.447	1'36.133	263,4	13:31'04.962
20	26.881	21.585	26.445	21.505	1'36.416	263,4	13:32'41.378
21	26.826	21.614	26.397	21.780	1'36.617	264,7	13:34'17.995

7° 33 M. MELANDRI (1'35.722)

Lap	Seg.1	Seg.2	Seg.3	Seg.4	Lap Time	km/h	Local Time
1		21.687	26.166	21.374	1'41.756	269,3	13:02'16.840
2	26.901	21.611	26.210	21.361	1'36.083	**270,7**	13:03'52.923
3	26.756	21.568	26.144	21.564	1'36.032	266,0	13:05'28.955
4	27.199	21.747	26.147	21.353	1'36.446	266,0	13:07'05.401
5	26.684	21.666	26.244	21.333	1'35.927	266,0	13:08'41.328
6	26.665	21.682	26.180	21.442	1'35.969	263,4	13:10'17.297
7	26.637	21.631	26.175	21.561	1'36.004	265,4	13:11'53.301
8	26.664	21.535	26.175	21.414	1'35.788	265,4	13:13'29.089
9	26.719	**21.523**	**26.069**	21.411	**1'35.722**	266,0	13:15'04.811
10	26.650	21.561	26.090	21.434	1'35.735	266,0	13:16'40.546
11	26.677	21.629	26.134	**21.329**	1'35.769	267,3	13:18'16.315
12	26.737	21.595	26.197	21.404	1'35.933	266,7	13:19'52.248
13	26.826	21.689	26.097	21.510	1'36.122	267,3	13:21'28.370
14	**26.609**	21.717	26.379	21.491	1'36.196	262,8	13:23'04.566
15	26.720	21.598	26.149	21.405	1'35.872	266,7	13:24'40.438
16	26.858	21.762	26.244	21.432	1'36.296	266,7	13:26'16.734
17	26.899	21.751	26.663	21.672	1'36.985	266,7	13:27'53.719
18	26.763	21.643	26.335	21.505	1'36.246	268,0	13:29'29.965
19	26.859	21.725	26.556	21.426	1'36.566	267,3	13:31'06.531
20	26.806	21.628	26.395	21.336	1'36.165	266,0	13:32'42.696
21	26.867	21.733	26.578	21.431	1'36.609	266,0	13:34'19.305

8° 32 L. SAVADORI (1'35.549)

Lap	Seg.1	Seg.2	Seg.3	Seg.4	Lap Time	km/h	Local Time
1		21.800	26.243	21.437	1'41.307	264,1	13:02'16.391
2	26.502	21.706	26.207	21.854	1'36.269	265,4	13:03'52.660
3	26.660	21.710	26.156	21.400	1'35.926	262,8	13:05'28.586
4	26.536	21.653	26.153	21.557	1'35.899	262,8	13:07'04.485
5	26.496	21.712	26.164	**21.362**	1'35.734	262,1	13:08'40.219
6	26.497	21.613	26.347	21.406	1'35.863	262,1	13:10'16.082
7	26.495	21.659	26.126	21.422	1'35.702	264,7	13:11'51.784
8	26.421	21.535	**26.122**	21.471	**1'35.549**	**266,0**	13:13'27.333
9	26.842	21.572	26.398	21.406	1'36.218	262,8	13:15'03.551
10	26.477	**21.499**	26.261	21.433	1'35.670	262,1	13:16'39.221
11	**26.403**	21.565	26.338	21.439	1'35.745	262,1	13:18'14.966
12	26.406	21.664	26.229	21.453	1'35.752	262,8	13:19'50.718
13	26.429	21.645	26.219	21.519	1'35.812	263,4	13:21'26.530
14	26.489	21.631	26.283	21.472	1'35.875	262,1	13:23'02.405
15	26.737	21.777	26.307	21.611	1'36.432	262,1	13:24'38.837
16	26.694	21.620	26.827	21.646	1'36.787	260,9	13:26'15.624
17	26.624	21.729	26.494	21.720	1'36.567	262,1	13:27'52.191
18	27.248	21.906	26.536	21.732	1'37.422	262,8	13:29'29.613
19	26.961	21.736	26.912	21.777	1'37.386	261,5	13:31'06.999
20	26.850	21.620	26.400	21.586	1'36.456	**266,0**	13:32'43.455
21	26.724	21.715	26.273	21.758	1'36.470	264,7	13:34'19.925

9° 2 L. CAMIER (1'35.848)

Lap	Seg.1	Seg.2	Seg.3	Seg.4	Lap Time	km/h	Local Time
1		21.875	26.111	21.697	1'42.394	261,5	13:02'17.478
2	**26.480**	21.802	26.073	21.630	1'35.985	261,5	13:03'53.463
3	26.648	21.822	26.217	21.556	1'36.243	262,8	13:05'29.706
4	26.742	21.899	26.067	21.627	1'36.335	263,4	13:07'06.041
5	26.574	21.692	26.647	21.495	1'36.408	263,4	13:08'42.449
6	26.673	21.847	26.037	21.535	1'36.092	262,1	13:10'18.541
7	26.786	22.058	26.383	21.540	1'36.767	259,6	13:11'55.308
8	26.527	21.755	26.182	21.563	1'36.027	261,5	13:13'31.335
9	26.500	21.811	26.134	21.484	1'35.929	260,9	13:15'07.264
10	26.584	21.757	26.077	**21.453**	1'35.871	258,4	13:16'43.135
11	26.544	21.799	26.109	21.493	1'35.945	260,9	13:18'19.080
12	26.665	21.751	26.105	21.499	1'36.020	259,6	13:19'55.100
13	26.513	21.751	26.050	21.534	**1'35.848**	259,0	13:21'30.948
14	26.609	21.995	26.106	21.542	1'36.252	261,5	13:23'07.200
15	26.508	21.735	26.141	21.563	1'35.947	260,9	13:24'43.147
16	26.550	21.744	26.148	21.575	1'36.017	260,9	13:26'19.164
17	26.667	21.817	**26.025**	21.555	1'36.064	260,2	13:27'55.228
18	26.718	21.688	26.363	21.481	1'36.250	260,2	13:29'31.478
19	26.720	21.722	26.300	21.505	1'36.247	262,1	13:31'07.725
20	26.915	21.785	26.566	21.517	1'36.783	262,8	13:32'44.508
21	26.730	**21.664**	26.085	21.783	1'36.262	**264,1**	13:34'20.770

10° 36 L. MERCADO (1'36.218)

Lap	Seg.1	Seg.2	Seg.3	Seg.4	Lap Time	km/h	Local Time
1		22.048	26.504	21.695	1'43.430	262,1	13:02'18.514
2	26.909	21.905	**26.156**	21.621	1'36.591	260,9	13:03'55.105
3	**26.573**	21.876	26.250	**21.519**	**1'36.218**	**262,8**	13:05'31.323
4	26.754	21.808	26.403	21.626	1'36.591	260,9	13:07'07.914
5	26.958	**21.759**	26.457	21.651	1'36.825	260,2	13:08'44.739
6	26.923	21.793	26.337	21.583	1'36.636	260,2	13:10'21.375
7	26.859	21.912	26.604	21.680	1'37.055	260,2	13:11'58.430
8	26.889	21.886	26.643	21.638	1'37.056	259,6	13:13'35.486
9	26.918	22.018	26.580	21.722	1'37.238	260,2	13:15'12.724
10	26.968	21.851	26.443	21.731	1'36.993	257,8	13:16'49.717
11	26.799	21.790	26.466	21.701	1'36.756	260,9	13:18'26.473
12	26.886	21.887	26.452	21.658	1'36.883	259,0	13:20'03.356
13	26.848	21.905	26.667	21.684	1'37.104	259,0	13:21'40.460
14	26.873	22.007	26.449	21.639	1'36.968	258,4	13:23'17.428
15	26.882	21.874	26.430	21.707	1'36.893	260,9	13:24'54.321
16	27.117	21.840	26.613	21.795	1'37.365	260,2	13:26'31.686
17	27.005	22.031	26.501	21.750	1'37.287	261,5	13:28'08.973
18	26.961	21.917	26.608	21.800	1'37.286	260,9	13:29'46.259
19	27.052	21.858	26.575	21.792	1'37.277	260,2	13:31'23.536
20	27.101	22.052	26.673	21.795	1'37.621	260,2	13:33'01.157
21	27.236	22.243	26.788	21.823	1'38.090	261,5	13:34'39.247

11° 54 T. RAZGATLIOGLU (1'36.808)

Lap	Seg.1	Seg.2	Seg.3	Seg.4	Lap Time	km/h	Local Time
1		22.234	26.509	22.039	1'43.715	257,8	13:02'18.799
2	26.952	21.957	**26.291**	21.752	1'36.952	**261,5**	13:03'55.751
3	26.889	21.939	26.396	21.708	1'36.932	260,2	13:05'32.683
4	26.854	22.426	26.458	21.747	1'37.485	257,1	13:07'10.168
5	**26.759**	21.895	26.463	21.691	**1'36.808**	255,9	13:08'46.976
6	26.908	**21.847**	26.458	21.804	1'37.017	257,8	13:10'23.993
7	26.901	21.954	26.582	**21.616**	1'37.053	258,4	13:12'01.046
8	26.850	21.939	26.420	21.699	1'36.908	258,4	13:13'37.954
9	26.881	21.933	26.511	21.703	1'37.028	257,8	13:15'14.982
10	26.871	21.904	26.447	21.707	1'36.929	258,4	13:16'51.911
11	26.788	21.893	26.454	21.777	1'36.912	255,3	13:18'28.823
12	26.931	21.948	26.639	21.834	1'37.352	257,8	13:20'06.175
13	26.894	22.008	26.638	21.922	1'37.462	254,7	13:21'43.637
14	27.045	22.143	26.637	21.848	1'37.673	254,1	13:23'21.310

07/07/2018 P = Pits In/Out - C = Lap Time Cancelled

These data/results cannot be reproduced, stored and/or transmitted in whole or in part by any manner of electronic, mechanical, photocopying, recording, broadcasting or otherwise now known or herein after developed without the previous express consent by the copyright owner, except for reproduction in daily press and regular printed publications on sale to the public within 60 days of the event related to those data/results and always provided that copyright symbol appears together as follows below.
© DORNA WSBK ORGANIZATION Srl 2018

PIRELLI
Official Tyre Supplier
TISSOT
SWISS WATCHES SINCE 1853
Official Timekeeper

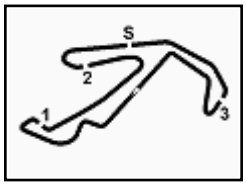

PIRELLI Riviera di Rimini Round, 6 - 8 July 2018

World Superbike - Chronological Analysis Race 1

Misano Circuit Sic 58 4.226 m

Start at 13:00'35.084

15	27.026	22.202	26.719	21.955	1'37.902	257,8	13:24'59.212
16	26.948	21.911	26.488	21.903	1'37.250	257,8	13:26'36.462
17	26.957	22.408	26.509	21.858	1'37.732	255,3	13:28'14.194
18	26.917	21.899	26.536	21.842	1'37.194	258,4	13:29'51.388
19	27.047	21.917	26.606	21.822	1'37.392	255,3	13:31'28.780
20	26.927	21.885	26.511	21.738	1'37.061	254,1	13:33'05.841
21	27.014	21.956	26.412	22.023	1'37.405	255,9	13:34'43.246

12° 94 N. CANEPA (1'36.935)

Lap	Seg.1	Seg.2	Seg.3	Seg.4	Lap Time	km/h	Local Time
1		22.371	26.541	21.888	1'44.888	260,9	13:02'19.972
2	26.870	22.065	26.611	21.738	1'37.284	**262,8**	13:03'57.256
3	26.949	22.005	26.470	**21.658**	1'37.082	262,1	13:05'34.338
4	27.074	22.117	26.349	21.846	1'37.386	259,0	13:07'11.724
5	26.885	22.036	26.416	21.741	1'37.078	259,6	13:08'48.802
6	26.939	22.131	26.490	21.761	1'37.321	257,8	13:10'26.123
7	26.861	22.112	26.420	21.760	1'37.153	258,4	13:12'03.276
8	26.879	22.136	26.494	21.753	1'37.262	258,4	13:13'40.538
9	26.891	22.091	26.556	21.870	1'37.408	259,0	13:15'17.946
10	26.929	22.098	26.436	21.780	1'37.243	259,0	13:16'55.189
11	26.956	22.110	26.479	21.739	1'37.284	258,4	13:18'32.473
12	26.965	21.978	26.450	21.754	1'37.147	256,5	13:20'09.620
13	26.890	22.030	26.486	21.849	1'37.255	258,4	13:21'46.875
14	**26.831**	22.036	**26.335**	21.733	**1'36.935**	258,4	13:23'23.810
15	27.010	22.070	26.611	21.681	1'37.372	259,0	13:25'01.182
16	27.007	22.011	26.416	21.734	1'37.168	259,0	13:26'38.350
17	26.981	**21.917**	26.443	21.833	1'37.174	260,2	13:28'15.524
18	27.001	21.985	26.455	21.715	1'37.156	259,0	13:29'52.680
19	27.042	**21.917**	26.435	21.710	1'37.104	259,0	13:31'29.784
20	26.981	22.013	26.465	21.757	1'37.216	258,4	13:33'07.000
21	27.062	22.108	26.506	21.919	1'37.595	257,1	13:34'44.595

13° 40 R. RAMOS (1'36.908)

Lap	Seg.1	Seg.2	Seg.3	Seg.4	Lap Time	km/h	Local Time
1		22.340	27.064	21.786	1'45.573	257,1	13:02'20.657
2	26.992	22.063	26.700	21.847	1'37.602	260,2	13:03'58.259
3	26.930	22.125	26.546	21.750	1'37.351	259,0	13:05'35.610
4	27.093	22.306	26.420	21.902	1'37.721	**260,9**	13:07'13.331
5	26.899	22.635	26.590	21.894	1'38.018	257,8	13:08'51.349
6	26.749	22.160	26.497	21.834	1'37.240	255,9	13:10'28.589
7	26.801	22.143	26.516	21.772	1'37.232	252,9	13:12'05.821
8	26.750	22.068	26.562	21.756	1'37.136	256,5	13:13'42.957
9	**26.689**	22.061	26.517	21.879	1'37.146	257,8	13:15'20.103
10	26.777	21.966	26.581	21.775	1'37.099	255,9	13:16'57.202
11	26.795	21.955	26.698	21.805	1'37.253	255,3	13:18'34.455
12	26.795	21.948	26.555	21.754	1'37.052	255,9	13:20'11.507
13	26.887	22.095	26.530	21.811	1'37.323	255,3	13:21'48.830
14	26.855	22.045	26.562	21.768	1'37.230	256,5	13:23'26.060
15	26.756	22.024	26.789	21.759	1'37.328	257,1	13:25'03.388
16	26.782	**21.916**	26.458	21.783	1'36.939	257,1	13:26'40.327
17	26.813	21.952	26.519	21.749	1'37.033	255,3	13:28'17.360
18	26.855	21.989	26.486	21.763	1'37.093	258,4	13:29'54.453
19	26.789	21.928	**26.392**	21.799	**1'36.908**	259,0	13:31'31.361
20	26.941	21.987	26.589	21.922	1'37.439	258,4	13:33'08.800
21	27.002	21.990	26.856	**21.748**	1'37.596	254,7	13:34'46.396

14° 45 J. GAGNE (1'36.834)

Lap	Seg.1	Seg.2	Seg.3	Seg.4	Lap Time	km/h	Local Time
1		22.562	26.583	21.831	1'45.258	**266,7**	13:02'20.342
2	27.157	22.098	26.718	21.747	1'37.720	264,7	13:03'58.062
3	26.942	22.084	**26.248**	21.807	1'37.081	264,1	13:05'35.143
4	27.232	22.076	26.424	21.638	1'37.370	263,4	13:07'12.513
5	**26.927**	**21.864**	26.423	**21.620**	**1'36.834**	264,7	13:08'49.347
6	27.018	22.037	26.337	21.741	1'37.133	264,1	13:10'26.480
7	27.025	21.976	26.295	21.862	1'37.158	266,0	13:12'03.638
8	26.994	22.121	26.528	21.746	1'37.389	263,4	13:13'41.027
9	27.067	22.014	26.359	21.825	1'37.265	**266,7**	13:15'18.292
10	27.045	21.925	26.435	21.731	1'37.136	264,1	13:16'55.428
11	27.097	22.028	26.494	21.841	1'37.460	264,7	13:18'32.888
12	26.934	21.973	26.432	21.698	1'37.037	264,1	13:20'09.925
13	27.050	21.932	26.425	21.748	1'37.155	263,4	13:21'47.080
14	27.111	22.050	26.353	21.750	1'37.264	264,7	13:23'24.344
15	27.016	21.993	26.401	21.744	1'37.154	264,1	13:25'01.498
16	27.140	21.907	26.372	21.889	1'37.308	263,4	13:26'38.806
17	27.119	22.029	26.471	21.917	1'37.536	263,4	13:28'16.342
18	26.979	21.966	26.389	21.850	1'37.184	261,5	13:29'53.526
19	27.109	22.006	26.513	21.793	1'37.421	262,1	13:31'30.947
20	27.069	22.022	26.517	21.852	1'37.460	264,1	13:33'08.407
21	27.158	22.358	26.932	21.971	1'38.419	254,1	13:34'46.826

15° 24 A. ANDREOZZI (1'37.345)

Lap	Seg.1	Seg.2	Seg.3	Seg.4	Lap Time	km/h	Local Time
1		22.691	26.873	21.892	1'45.899	256,5	13:02'20.983
2	27.019	22.208	26.630	21.795	1'37.652	**259,6**	13:03'58.635
3	27.063	22.243	26.638	21.817	1'37.761	258,4	13:05'36.396
4	27.092	22.107	26.725	21.845	1'37.769	257,8	13:07'14.165
5	27.012	22.069	26.695	21.924	1'37.700	257,8	13:08'51.865
6	27.059	22.125	26.710	21.757	1'37.651	256,5	13:10'29.516
7	27.179	22.001	26.720	**21.737**	1'37.637	255,9	13:12'07.153
8	**26.869**	22.028	26.660	21.796	1'37.353	256,5	13:13'44.506
9	26.941	22.070	26.564	21.770	**1'37.345**	255,9	13:15'21.851
10	27.107	**21.926**	**26.562**	21.806	1'37.401	255,9	13:16'59.252
11	27.157	22.082	26.736	21.814	1'37.789	255,9	13:18'37.041
12	27.131	21.971	26.636	21.774	1'37.512	257,8	13:20'14.553
13	27.002	22.015	26.795	21.876	1'37.688	255,3	13:21'52.241
14	27.015	21.979	26.644	21.849	1'37.487	255,9	13:23'29.728
15	26.918	21.974	26.951	21.994	1'37.837	257,8	13:25'07.565
16	27.150	21.982	26.659	21.898	1'37.689	255,9	13:26'45.254
17	27.192	21.968	26.634	22.029	1'37.823	257,1	13:28'23.077
18	27.063	22.078	26.722	22.031	1'37.894	257,8	13:30'00.971
19	27.431	22.086	26.666	21.957	1'38.140	254,1	13:31'39.111
20	27.087	21.971	27.011	21.968	1'38.037	253,5	13:33'17.148
21	27.323	22.168	26.771	21.981	1'38.243	254,7	13:34'55.391

16° 99 P. JACOBSEN (1'37.439)

Lap	Seg.1	Seg.2	Seg.3	Seg.4	Lap Time	km/h	Local Time
1		22.380	26.514	22.130	1'44.940	**267,3**	13:02'20.024
2	27.185	22.010	26.521	**21.723**	**1'37.439**	**267,3**	13:03'57.463
3	**27.058**	22.126	26.496	21.807	1'37.487	266,0	13:05'34.950
4	27.684	22.176	**26.475**	21.802	1'38.137	264,7	13:07'13.087
5	27.190	22.321	26.792	22.217	1'38.520	262,1	13:08'51.607
6	27.134	22.058	26.586	21.806	1'37.584	262,8	13:10'29.191
7	27.176	**21.934**	27.614	22.022	1'38.746	264,1	13:12'07.937
8	27.330	22.119	27.607	22.797	1'39.853	257,8	13:13'47.790
9	27.402	22.028	26.730	21.875	1'38.035	263,4	13:15'25.825
10	27.221	22.195	26.756	21.890	1'38.062	262,1	13:17'03.887
11	27.146	22.009	26.578	21.903	1'37.636	262,1	13:18'41.523
12	27.060	21.987	26.995	21.936	1'37.978	262,8	13:20'19.501
13	27.282	22.021	26.861	21.901	1'38.065	261,5	13:21'57.566
14	27.177	22.082	26.640	22.019	1'37.918	262,8	13:23'35.484
15	27.182	22.003	26.730	21.869	1'37.784	262,1	13:25'13.268
16	27.345	21.967	26.677	21.828	1'37.817	263,4	13:26'51.085
17	27.473	22.391	26.776	21.878	1'38.518	262,8	13:28'29.603
18	27.143	21.936	26.641	22.001	1'37.721	263,4	13:30'07.324
19	27.277	21.981	26.629	21.961	1'37.848	262,1	13:31'45.172
20	27.255	22.013	26.766	22.152	1'38.186	263,4	13:33'23.358
21	27.119	21.959	26.732	22.126	1'37.936	264,7	13:35'01.294

07/07/2018 P = Pits In/Out - C = Lap Time Cancelled

These data/results cannot be reproduced, stored and/or transmitted in whole or in part by any manner of electronic, mechanical, photocopying, recording, broadcasting or otherwise now known or herein after developed without the previous express consent by the copyright owner, except for reproduction in daily press and regular printed publications on sale to the public within 60 days of the event related to those data/results and always provided that copyright symbol appears together as follows below.
© DORNA WSBK ORGANIZATION Srl 2018

PIRELLI
Official Tyre Supplier
TISSOT
SWISS WATCHES SINCE 1853
Official Timekeeper

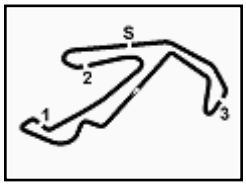

Misano Circuit Sic 58 4.226 m

PIRELLI Riviera di Rimini Round, 6 - 8 July 2018
World Superbike - Chronological Analysis Race 1

Start at 13:00'35.084

17° — 21 M. RINALDI (1'36.611)

Lap	Seg.1	Seg.2	Seg.3	Seg.4	Lap Time	km/h	Local Time
1		22.028	26.960	21.988	1'44.522	**269,3**	13:02'19.606
2	27.071	21.986	26.735	21.614	1'37.406	266,0	13:03'57.012
3	27.003	21.890	26.651	21.623	1'37.167	265,4	13:05'34.179
4	26.977	21.769	26.645	21.593	1'36.984	264,1	13:07'11.163
5	26.885	21.628	26.733	21.531	1'36.777	265,4	13:08'47.940
6	26.948	21.739	26.696	21.596	1'36.979	262,8	13:10'24.919
7	26.991	21.874	26.728	23.444	1'39.037	264,1	13:12'03.956
8	27.237	22.051	27.049	21.678	1'38.015	265,4	13:13'41.971
9	27.322	21.892	26.973	4'35.934	5'52.121P	262,8	13:19'34.092
10	46.039	22.420	28.045	21.792	1'58.296P	206,1	13:21'32.388
11	26.995	21.817	26.769	21.623	1'37.204	263,4	13:23'09.592
12	26.852	21.757	**26.517**	**21.489**	1'36.615	263,4	13:24'46.207
13	**26.758**	21.639	26.684	21.591	1'36.672	262,1	13:26'22.879
14	26.861	**21.550**	26.680	21.520	**1'36.611**	262,1	13:27'59.490
15	26.860	21.783	26.806	21.585	1'37.034	264,1	13:29'36.524
16	26.857	21.737	26.762	21.698	1'37.054	262,1	13:31'13.578
17	26.853	21.699	26.730	21.575	1'36.857	261,5	13:32'50.435
18	26.905	21.728	26.643	21.542	1'36.818	262,1	13:34'27.253

18° — 81 J. TORRES (1'36.118)

Lap	Seg.1	Seg.2	Seg.3	Seg.4	Lap Time	km/h	Local Time
1		21.844	26.412	**21.410**	1'41.673	**263,4**	13:02'16.757
2	26.622	21.755	26.256	21.485	**1'36.118**	261,5	13:03'52.875
3	27.039	21.687	**26.076**	21.494	1'36.296	**263,4**	13:05'29.171
4	26.866	21.920	26.302	21.412	1'36.500	262,1	13:07'05.671
5	26.658	21.689	26.182	21.642	1'36.171	**263,4**	13:08'41.842
6	**26.610**	21.848	26.226	21.642	1'36.326	260,9	13:10'18.168
7	44.117	24.840	27.204	21.846	1'58.007	254,1	13:12'16.175
8	27.207	21.980	27.055	3'33.088	4'49.330P	249,4	13:17'05.505
9	46.091	22.388	27.103	21.740	1'57.322P	258,4	13:19'02.827
10	26.806	21.868	26.359	21.596	1'36.629	257,1	13:20'39.456
11	26.658	21.920	26.471	21.620	1'36.669	258,4	13:22'16.125
12	26.772	21.943	26.513	21.562	1'36.790	258,4	13:23'52.915
13	26.851	21.688	26.440	21.626	1'36.605	257,8	13:25'29.520
14	27.229	21.913	26.832	3'05.031	4'21.005P	255,3	13:29'50.525
15	42.460	21.920	26.843	21.831	1'53.054P	257,8	13:31'43.579
16	26.805	**21.658**	26.516	21.563	1'36.542	259,6	13:33'20.121
17	26.804	21.678	26.397	21.588	1'36.467	260,9	13:34'56.588

RET — 22 A. LOWES (1'35.689)

Lap	Seg.1	Seg.2	Seg.3	Seg.4	Lap Time	km/h	Local Time
1		22.023	26.545	21.595	1'43.506	**267,3**	13:02'18.590
2	26.698	**21.647**	26.036	**21.337**	1'35.718	262,8	13:03'54.308
3	**26.557**	21.650	**25.997**	21.485	**1'35.689**	264,7	13:05'29.997
4	26.644	21.911	26.120	21.446	1'36.121	**267,3**	13:07'06.118
5	26.701	21.673	26.133	21.472	1'35.979	**267,3**	13:08'42.097
6	26.563	36.786	26.638	21.776	1'51.763	260,9	13:10'33.860
7	26.811	21.723	26.354	21.541	1'36.429	262,8	13:12'10.289
8	26.561	21.708	26.525	21.698	1'36.492	264,7	13:13'46.781
9	26.725	21.687	26.244	21.490	1'36.146	263,4	13:15'22.927

RET — 68 Y. HERNANDEZ (1'36.942)

Lap	Seg.1	Seg.2	Seg.3	Seg.4	Lap Time	km/h	Local Time
1		22.172	26.693	21.691	1'44.241	**266,7**	13:02'19.325
2	26.876	**22.023**	26.591	**21.582**	1'37.072	261,5	13:03'56.397
3	**26.721**	22.035	**26.562**	21.624	**1'36.942**	260,9	13:05'33.339

RET — 76 L. BAZ

Lap	Seg.1	Seg.2	Seg.3	Seg.4	Lap Time	km/h	Local Time
1		29.124	28.573	32.325	2'29.904P	**246,6**	13:03'04.988

07/07/2018 P = Pits In/Out - C = Lap Time Cancelled

These data/results cannot be reproduced, stored and/or transmitted in whole or in part by any manner of electronic, mechanical, photocopying, recording, broadcasting or otherwise now known or herein after developed without the previous express consent by the copyright owner, except for reproduction in daily press and regular printed publications on sale to the public within 60 days of the event related to those data/results and always provided that copyright symbol appears together as follows below.
© DORNA WSBK ORGANIZATION Srl 2018

PIRELLI
Official Tyre Supplier
TISSOT
SWISS WATCHES SINCE 1853
Official Timekeeper