SUPERSPORT300 FIM WORLD CHAMPIONSHIP

2.1

WorldSSP300

116/07

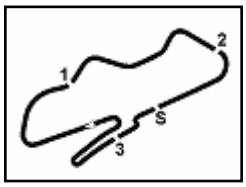

Donington Park 4.023 m

Prosecco DOC UK Round, 5-7 July 2019

Results Free Practice 1st Session Gr.B

	No.	Rider	Nat	Team	Bike	Class	Time	Gap	Rel.	Laps	Speed Avg	Speed Max
1	25	A. VERDOÏA	FRA	BCD Yamaha MS Racing	Yamaha YZF-R3	B	1'42.128			17	141,810	180,6
2	42	M. GARCIA	ESP	DS Junior Team	Kawasaki Ninja 400	B	1'42.618	0.490	0.490	14	141,133	183,7
3	18	M. GONZALEZ	ESP	Kawasaki ParkinGO Team	Kawasaki Ninja 400	B	1'42.637	0.509	0.019	15	141,107	182,1
4	72	V. STEEMAN	NED	Freudenberg KTM Junior Team	KTM RC 390 R	B	1'43.050	0.922	0.413	14	140,541	184,0
5	95	S. DEROUE	NED	Kawasaki MOTOPORT	Kawasaki Ninja 400	B	1'43.101	0.973	0.051	14	140,472	186,9
6	20	D. LOUREIRO	RSA	Nutec - RT Motorsports by SKM - Kawasaki	Kawasaki Ninja 400	B	1'43.194	1.066	0.093	16	140,345	183,1
7	21	B. SANCHEZ	ESP	Scuderia Maranga Racing	Kawasaki Ninja 400	B	1'43.523	1.395	0.329	16	139,899	185,3
8	64	H. DE CANCELLIS	FRA	Team Trasimeno Yamaha	Yamaha YZF-R3	B	1'43.604	1.476	0.081	16	139,790	180,9
9	88	B. IERACI	ITA	Kawasaki GP Project	Kawasaki Ninja 400	B	1'43.647	1.519	0.043	12	139,732	185,9
10	36	B. NEILA	ESP	BCD Yamaha MS Racing	Yamaha YZF-R3	B	1'44.090	1.962	0.443	15	139,137	
11	69	J. BUIS	NED	MTM Racing Team	Kawasaki Ninja 400	B	1'44.124	1.996	0.034	16	139,092	186,2
12	46	S. DI SORA	FRA	Flembbo Leader Team	Kawasaki Ninja 400	B	1'44.422	2.294	0.298	16	138,695	184,0
13	97	M. KAPPLER	GER	Freudenberg KTM WorldSSP Team	KTM RC 390 R	B	1'44.571	2.443	0.149	15	138,497	181,2
14	35	F. DE BRUIN	NED	Team Trasimeno Yamaha	Yamaha YZF-R3	B	1'44.593	2.465	0.022	16	138,468	181,5
15	65	J. FACCO	ITA	Semakin Di Depan Biblion Motoxracing	Yamaha YZF-R3	B	1'44.923	2.795	0.330	13	138,033	180,3
16	44	T. BRAMICH	AUS	Carl Cox-RT Motorsports by SKM-Kawasaki	Kawasaki Ninja 400	B	1'45.010	2.882	0.087	15	137,918	182,4
17	3	M. PEDENEAU	FRA	Team MHP Racing-Patrick Pons	Yamaha YZF-R3	B	1'45.062	2.934	0.052	15	137,850	179,4
18	39	J. PEREZ GONZALEZ	ESP	DS Junior Team	Kawasaki Ninja 400	B	1'45.280	3.152	0.218	16	137,565	180,9
19	78	J. FORAY	FRA	Prodina IRCOS Kawasaki	Kawasaki Ninja 400	B	1'45.428	3.300	0.148	15	137,371	183,7
20	58	T. FINOCCHIARO	GBR	Transmec KTM Racing Junior Team	KTM RC 390 R	B	1'46.310	4.182	0.882	15	136,232	177,6
21	77	V. SCHWARZ	CZE	ACCR Czech Talent Team - Willi Race	Kawasaki Ninja 400	B	1'46.813	4.685	0.503	16	135,590	177,9
22	12	R. DORE	FRA	Team MHP Racing-Patrick Pons	Yamaha YZF-R3	B	1'46.926	4.798	0.113	16	135,447	179,7
23	32	A. PELIKANOVA	CZE	Kawasaki GP Project	Kawasaki Ninja 400	B	1'47.199	5.071	0.273	16	135,102	179,7
24	76	L. VERWEY	GBR	Team XG Racing	Kawasaki Ninja 400	B	1'47.264	5.136	0.065	15	135,020	179,7
25	93	A. QUINET	FRA	TGP Racing	Honda CBR500R	B	1'47.978	5.850	0.714	14	134,127	176,5
		---------- Out 107% in this Session ----------										
26	9	S. NAUD	FRA	2R Racing Team	Kawasaki Ninja 400	B	1'51.117	8.989	3.139	13	130,338	177,3
27	54	B. SOFUOGLU	TUR	Turkish Puccetti Racing by TSM	Kawasaki Ninja 400	B				0		

Qualifying Lap Time (107% of 1'42.128): 1'49.278

Top 3 Average Time: 1'42.461

AIR	Humidity:	72%	Temp:	17°C
TRACK	Condition:	Dry	Temp:	28°C

Records	Pole	(SP2)	2018	A.Carrasco	1'42.758	140,940	Km/h
	Race	(RC)	2018	A.Carrasco	1'43.170	140,380	Km/h
	All Times	(SP2)	2018	A.Carrasco	1'42.758	140,940	Km/h

	Start	End
05/07/2019	09:45	10:18

The results are provisional until the end of the time limit for protests and appeals and the completion of the technical checks.

These data/results cannot be reproduced, stored and/or transmitted in whole or in part by any manner of electronic, mechanical, photocopying, recording, broadcasting or otherwise now known or herein after developed without the previous express consent by the copyright owner, except for reproduction in daily press and regular printed publications on sale to the public within 60 days of the event related to those data/results and always provided that copyright symbol appears together as follows below.
© DORNA WSBK ORGANIZATION Srl 2019

Panta RACING FUEL — Official Fuel Supplier
PIRELLI — Official Tyre Supplier
FICR PERUGIA TIMING
TISSOT SWISS WATCHES SINCE 1853 — Official Timekeeper

SUPERSPORT300 FIM WORLD CHAMPIONSHIP

2.1

WorldSSP300

116/07

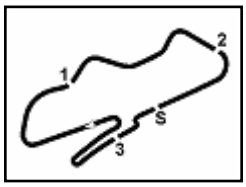

Donington Park 4.023 m

Prosecco DOC UK Round, 5-7 July 2019

Results Free Practice 1st Session Gr.B

Session Highlights

Local Time	No.	Rider	Description
09.45.00			Start
09.48.35	36	B. **NEILA**	Check Transponder
09.59.28	18	M. **GONZALEZ**	Current Lap Cancelled - Exceeded Track Limits - Turn 10
10.01.17	12	R. **DORE**	Current Lap Cancelled - Exceeded Track Limits - Turn 10
10.08.27	46	S. **DI SORA**	Current Lap Cancelled - Exceeded Track Limits - Turn 10
10.10.03	21	B. **SANCHEZ**	Current Lap Cancelled - Exceeded Track Limits - Turn 10
10.10.30	12	R. **DORE**	Current Lap Cancelled - Exceeded Track Limits - Turn 10
10.12.07	77	V. **SCHWARZ**	Current Lap Cancelled - Exceeded Track Limits - Turn 10
10.18.17			End Of Session

Fastest Laps Sequence

No.	Rider	Nat	Team	Bike	Local Time	Time	Gap	Avg
88	B. **IERACI**	ITA	Kawasaki GP Project	Kawasaki Ninja 400	09:48'47.843	**1'49.036**		132,826
65	J. **FACCO**	ITA	Semakin Di Depan Biblion Motoxracing	Yamaha YZF-R3	09:48'50.533	**1'48.898**	-0.138	132,994
69	J. **BUIS**	NED	MTM Racing Team	Kawasaki Ninja 400	09:48'52.705	**1'48.742**	-0.156	133,185
95	S. **DEROUE**	NED	Kawasaki MOTOPORT	Kawasaki Ninja 400	09:48'53.029	**1'47.022**	-1.720	135,325
18	M. **GONZALEZ**	ESP	Kawasaki ParkinGO Team	Kawasaki Ninja 400	09:49'10.095	**1'45.191**	-1.831	137,681
25	A. **VERDOÏA**	FRA	BCD Yamaha MS Racing	Yamaha YZF-R3	09:50'47.689	**1'45.098**	-0.093	137,803
18	M. **GONZALEZ**	ESP	Kawasaki ParkinGO Team	Kawasaki Ninja 400	09:50'55.065	**1'44.970**	-0.128	137,971
42	M. **GARCIA**	ESP	DS Junior Team	Kawasaki Ninja 400	09:51'13.436	**1'44.669**	-0.301	138,368
25	A. **VERDOÏA**	FRA	BCD Yamaha MS Racing	Yamaha YZF-R3	09:52'32.099	**1'44.410**	-0.259	138,711
18	M. **GONZALEZ**	ESP	Kawasaki ParkinGO Team	Kawasaki Ninja 400	09:52'38.715	**1'43.650**	-0.760	139,728
42	M. **GARCIA**	ESP	DS Junior Team	Kawasaki Ninja 400	09:56'24.423	**1'43.076**	-0.574	140,506
42	M. **GARCIA**	ESP	DS Junior Team	Kawasaki Ninja 400	09:58'07.351	**1'42.928**	-0.148	140,708
18	M. **GONZALEZ**	ESP	Kawasaki ParkinGO Team	Kawasaki Ninja 400	10:02'59.216	**1'42.864**	-0.064	140,796
18	M. **GONZALEZ**	ESP	Kawasaki ParkinGO Team	Kawasaki Ninja 400	10:06'28.780	**1'42.637**	-0.227	141,107
42	M. **GARCIA**	ESP	DS Junior Team	Kawasaki Ninja 400	10:12'12.063	**1'42.618**	-0.019	141,133
25	A. **VERDOÏA**	FRA	BCD Yamaha MS Racing	Yamaha YZF-R3	10:13'11.805	**1'42.128**	-0.490	141,810

	Start	End	
05/07/2019	09:45	10:18	The results are provisional until the end of the time limit for protests and appeals and the completion of the technical checks.

These data/results cannot be reproduced, stored and/or transmitted in whole or in part by any manner of electronic, mechanical, photocopying, recording, broadcasting or otherwise now known or herein after developed without the previous express consent by the copyright owner, except for reproduction in daily press and regular printed publications on sale to the public within 60 days of the event related to those data/results and always provided that copyright symbol appears together as follows below.
© DORNA WSBK ORGANIZATION Srl 2019

Panta Racing Fuel — Official Fuel Supplier
PIRELLI — Official Tyre Supplier
FICR PERUGIA TIMING
TISSOT SWISS WATCHES SINCE 1853 — Official Timekeeper

SUPERSPORT300 FIM WORLD CHAMPIONSHIP

2.2

WorldSSP300

116/07

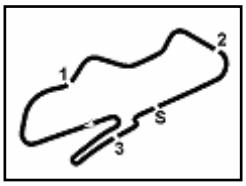

Donington Park 4.023 m

Prosecco DOC UK Round, 5-7 July 2019

Best Sectors & Speed Free Practice 1st Session Gr.B

BEST LAP

1	25	A. VERDOÏA	Yamaha YZF-R3	1'42.128
2	42	M. GARCIA	Kawasaki Ninja 400	1'42.618
3	18	M. GONZALEZ	Kawasaki Ninja 400	1'42.637
4	72	V. STEEMAN	KTM RC 390 R	1'43.050
5	95	S. DEROUE	Kawasaki Ninja 400	1'43.101
6	20	D. LOUREIRO	Kawasaki Ninja 400	1'43.194
7	21	B. SANCHEZ	Kawasaki Ninja 400	1'43.523
8	64	H. DE CANCELLIS	Yamaha YZF-R3	1'43.604
9	88	B. IERACI	Kawasaki Ninja 400	1'43.647
10	36	B. NEILA	Yamaha YZF-R3	1'44.090
11	69	J. BUIS	Kawasaki Ninja 400	1'44.124
12	46	S. DI SORA	Kawasaki Ninja 400	1'44.422
13	97	M. KAPPLER	KTM RC 390 R	1'44.571
14	35	F. DE BRUIN	Yamaha YZF-R3	1'44.593
15	65	J. FACCO	Yamaha YZF-R3	1'44.923
16	44	T. BRAMICH	Kawasaki Ninja 400	1'45.010
17	3	M. PEDENEAU	Yamaha YZF-R3	1'45.062
18	39	J. PEREZ GONZALEZ	Kawasaki Ninja 400	1'45.280
19	78	J. FORAY	Kawasaki Ninja 400	1'45.428
20	58	T. FINOCCHIARO	KTM RC 390 R	1'46.310
21	77	V. SCHWARZ	Kawasaki Ninja 400	1'46.813
22	12	R. DORE	Yamaha YZF-R3	1'46.926
23	32	A. PELIKANOVA	Kawasaki Ninja 400	1'47.199
24	76	L. VERWEY	Kawasaki Ninja 400	1'47.264
25	93	A. QUINET	Honda CBR500R	1'47.978
26	9	S. NAUD	Kawasaki Ninja 400	1'51.117
27	54	B. SOFUOGLU	Kawasaki Ninja 400	

SPEED

1	95	S. DEROUE	Kawasaki Ninja 400	186,9
2	69	J. BUIS	Kawasaki Ninja 400	186,2
3	88	B. IERACI	Kawasaki Ninja 400	185,9
4	21	B. SANCHEZ	Kawasaki Ninja 400	185,3
5	72	V. STEEMAN	KTM RC 390 R	184,0
6	46	S. DI SORA	Kawasaki Ninja 400	184,0
7	42	M. GARCIA	Kawasaki Ninja 400	183,7
8	78	J. FORAY	Kawasaki Ninja 400	183,7
9	20	D. LOUREIRO	Kawasaki Ninja 400	183,1
10	44	T. BRAMICH	Kawasaki Ninja 400	182,4
11	18	M. GONZALEZ	Kawasaki Ninja 400	182,1
12	35	F. DE BRUIN	Yamaha YZF-R3	181,5
13	97	M. KAPPLER	KTM RC 390 R	181,2
14	64	H. DE CANCELLIS	Yamaha YZF-R3	180,9
15	39	J. PEREZ GONZALEZ	Kawasaki Ninja 400	180,9
16	25	A. VERDOÏA	Yamaha YZF-R3	180,6
17	65	J. FACCO	Yamaha YZF-R3	180,3
18	12	R. DORE	Yamaha YZF-R3	179,7
19	32	A. PELIKANOVA	Kawasaki Ninja 400	179,7
20	76	L. VERWEY	Kawasaki Ninja 400	179,7
21	3	M. PEDENEAU	Yamaha YZF-R3	179,4
22	77	V. SCHWARZ	Kawasaki Ninja 400	177,9
23	58	T. FINOCCHIARO	KTM RC 390 R	177,6
24	9	S. NAUD	Kawasaki Ninja 400	177,3
25	93	A. QUINET	Honda CBR500R	176,5

SEG. 1

1	72	V. STEEMAN	22.445
2	18	M. GONZALEZ	22.500
3	25	A. VERDOÏA	22.532
4	42	M. GARCIA	22.588
5	20	D. LOUREIRO	22.596
6	95	S. DEROUE	22.638
7	21	B. SANCHEZ	22.690
8	88	B. IERACI	22.744
9	46	S. DI SORA	22.759
10	64	H. DE CANCELLIS	22.833
11	97	M. KAPPLER	22.838
12	78	J. FORAY	22.901
13	44	T. BRAMICH	22.916
14	69	J. BUIS	22.929
15	35	F. DE BRUIN	22.951
16	39	J. PEREZ GONZALEZ	22.963
17	65	J. FACCO	23.046
18	3	M. PEDENEAU	23.060
19	58	T. FINOCCHIARO	23.085
20	12	R. DORE	23.241
21	76	L. VERWEY	23.261
22	77	V. SCHWARZ	23.302
23	32	A. PELIKANOVA	23.309
24	93	A. QUINET	23.610
25	9	S. NAUD	23.995

SEG. 2

1	18	M. GONZALEZ	27.020
2	25	A. VERDOÏA	27.159
3	42	M. GARCIA	27.196
4	64	H. DE CANCELLIS	27.201
5	95	S. DEROUE	27.247
6	20	D. LOUREIRO	27.299
7	72	V. STEEMAN	27.369
8	21	B. SANCHEZ	27.452
9	69	J. BUIS	27.547
10	97	M. KAPPLER	27.609
11	88	B. IERACI	27.626
12	46	S. DI SORA	27.678
13	65	J. FACCO	27.719
14	44	T. BRAMICH	27.770
15	3	M. PEDENEAU	27.829
16	35	F. DE BRUIN	27.898
17	78	J. FORAY	27.917
18	58	T. FINOCCHIARO	28.132
19	39	J. PEREZ GONZALEZ	28.223
20	76	L. VERWEY	28.280
21	77	V. SCHWARZ	28.326
22	12	R. DORE	28.612
23	93	A. QUINET	28.639
24	32	A. PELIKANOVA	28.840
25	9	S. NAUD	29.403

SEG. 3

1	25	A. VERDOÏA	26.038
2	20	D. LOUREIRO	26.071
3	18	M. GONZALEZ	26.086
4	72	V. STEEMAN	26.155
5	42	M. GARCIA	26.165
6	95	S. DEROUE	26.243
7	21	B. SANCHEZ	26.275
8	88	B. IERACI	26.309
9	64	H. DE CANCELLIS	26.316
10	69	J. BUIS	26.445
11	35	F. DE BRUIN	26.469
12	46	S. DI SORA	26.529
13	3	M. PEDENEAU	26.608
14	44	T. BRAMICH	26.764
15	78	J. FORAY	26.788
16	65	J. FACCO	26.822
17	97	M. KAPPLER	26.835
18	39	J. PEREZ GONZALEZ	26.977
19	76	L. VERWEY	27.231
20	58	T. FINOCCHIARO	27.234
21	12	R. DORE	27.271
22	77	V. SCHWARZ	27.288
23	32	A. PELIKANOVA	27.421
24	93	A. QUINET	27.470
25	9	S. NAUD	28.779

SEG. 4

1	25	A. VERDOÏA	26.390
2	42	M. GARCIA	26.566
3	20	D. LOUREIRO	26.774
4	18	M. GONZALEZ	26.783
5	72	V. STEEMAN	26.805
6	21	B. SANCHEZ	26.861
7	69	J. BUIS	26.900
8	88	B. IERACI	26.908
9	95	S. DEROUE	26.928
10	39	J. PEREZ GONZALEZ	26.954
11	64	H. DE CANCELLIS	26.996
12	46	S. DI SORA	27.017
13	97	M. KAPPLER	27.028
14	44	T. BRAMICH	27.120
15	35	F. DE BRUIN	27.140
16	65	J. FACCO	27.161
17	32	A. PELIKANOVA	27.212
18	3	M. PEDENEAU	27.436
19	58	T. FINOCCHIARO	27.441
20	78	J. FORAY	27.449
21	12	R. DORE	27.484
22	77	V. SCHWARZ	27.511
23	93	A. QUINET	27.934
24	76	L. VERWEY	27.975
25	9	S. NAUD	28.464

05/07/2019

These data/results cannot be reproduced, stored and/or transmitted in whole or in part by any manner of electronic, mechanical, photocopying, recording, broadcasting or otherwise now known or herein after developed without the previous express consent by the copyright owner, except for reproduction in daily press and regular printed publications on sale to the public within 60 days of the event related to those data/results and always provided that copyright symbol appears together as follows below.
© DORNA WSBK ORGANIZATION Srl 2019

Panta Racing Fuel — Official Fuel Supplier
Pirelli — Official Tyre Supplier
FICR PERUGIA TIMING
TISSOT SWISS WATCHES SINCE 1853 — Official Timekeeper

SUPERSPORT300 FIM WORLD CHAMPIONSHIP

2.3

WorldSSP300

116/07

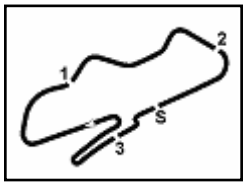

Donington Park 4.023 m

Prosecco DOC UK Round, 5-7 July 2019

Ideal Times Free Practice 1st Session Gr.B

	No.	Rider	Nat	Bike	Seg. 1 Diff. 1	Seg. 2 Diff. 2	Seg. 3 Diff. 3	Seg. 4 Diff. 4	Ideal Time Best Lap	Pos.	Diff.
1	**25**	A. **VERDOÏA**	FRA	Yamaha YZF-R3	22.532 +0.009	27.159	26.038	26.390	**1'42.119** 1'42.128	1	0.009
2	**18**	M. **GONZALEZ**	ESP	Kawasaki Ninja 400	22.500 +0.089	27.020	26.086 +0.136	26.783 +0.023	**1'42.389** 1'42.637	3	0.248
3	**42**	M. **GARCIA**	ESP	Kawasaki Ninja 400	22.588	27.196 +0.018	26.165	26.566 +0.085	**1'42.515** 1'42.618	2	0.103
4	**20**	D. **LOUREIRO**	RSA	Kawasaki Ninja 400	22.596	27.299 +0.044	26.071 +0.342	26.774 +0.068	**1'42.740** 1'43.194	6	0.454
5	**72**	V. **STEEMAN**	NED	KTM RC 390 R	22.445 +0.164	27.369 +0.112	26.155	26.805	**1'42.774** 1'43.050	4	0.276
6	**95**	S. **DEROUE**	NED	Kawasaki Ninja 400	22.638 +0.005	27.247	26.243 +0.038	26.928 +0.002	**1'43.056** 1'43.101	5	0.045
7	**21**	B. **SANCHEZ**	ESP	Kawasaki Ninja 400	22.690 +0.166	27.452 +0.020	26.275 +0.032	26.861 +0.027	**1'43.278** 1'43.523	7	0.245
8	**64**	H. **DE CANCELLIS**	FRA	Yamaha YZF-R3	22.833	27.201 +0.050	26.316 +0.208	26.996	**1'43.346** 1'43.604	8	0.258
9	**88**	B. **IERACI**	ITA	Kawasaki Ninja 400	22.744 +0.060	27.626	26.309	26.908	**1'43.587** 1'43.647	9	0.060
10	**69**	J. **BUIS**	NED	Kawasaki Ninja 400	22.929	27.547	26.445 +0.303	26.900	**1'43.821** 1'44.124	11	0.303
11	**46**	S. **DI SORA**	FRA	Kawasaki Ninja 400	22.759 +0.173	27.678	26.529	27.017 +0.266	**1'43.983** 1'44.422	12	0.439
12	**97**	M. **KAPPLER**	GER	KTM RC 390 R	22.838 +0.114	27.609 +0.128	26.835	27.028 +0.019	**1'44.310** 1'44.571	13	0.261
13	**35**	F. **DE BRUIN**	NED	Yamaha YZF-R3	22.951 +0.033	27.898 +0.043	26.469	27.140 +0.059	**1'44.458** 1'44.593	14	0.135
14	**44**	T. **BRAMICH**	AUS	Kawasaki Ninja 400	22.916 +0.156	27.770 +0.151	26.764 +0.133	27.120	**1'44.570** 1'45.010	16	0.440
15	**65**	J. **FACCO**	ITA	Yamaha YZF-R3	23.046 +0.132	27.719	26.822 +0.043	27.161	**1'44.748** 1'44.923	15	0.175
16	**3**	M. **PEDENEAU**	FRA	Yamaha YZF-R3	23.060 +0.129	27.829	26.608	27.436	**1'44.933** 1'45.062	17	0.129
17	**78**	J. **FORAY**	FRA	Kawasaki Ninja 400	22.901 +0.330	27.917	26.788 +0.043	27.449	**1'45.055** 1'45.428	19	0.373
18	**39**	J. **PEREZ GONZALEZ**	ESP	Kawasaki Ninja 400	22.963	28.223 +0.022	26.977 +0.141	26.954	**1'45.117** 1'45.280	18	0.163
19	**58**	T. **FINOCCHIARO**	GBR	KTM RC 390 R	23.085 +0.096	28.132	27.234 +0.322	27.441	**1'45.892** 1'46.310	20	0.418
20	**77**	V. **SCHWARZ**	CZE	Kawasaki Ninja 400	23.302	28.326	27.288 +0.069	27.511 +0.317	**1'46.427** 1'46.813	21	0.386
21	**12**	R. **DORE**	FRA	Yamaha YZF-R3	23.241 +0.078	28.612 +0.218	27.271	27.484 +0.022	**1'46.608** 1'46.926	22	0.318
22	**76**	L. **VERWEY**	GBR	Kawasaki Ninja 400	23.261 +0.269	28.280 +0.006	27.231 +0.186	27.975 +0.056	**1'46.747** 1'47.264	24	0.517
23	**32**	A. **PELIKANOVA**	CZE	Kawasaki Ninja 400	23.309 +0.069	28.840	27.421 +0.070	27.212 +0.278	**1'46.782** 1'47.199	23	0.417
24	**93**	A. **QUINET**	FRA	Honda CBR500R	23.610 +0.138	28.639	27.470	27.934 +0.187	**1'47.653** 1'47.978	25	0.325
25	**9**	S. **NAUD**	FRA	Kawasaki Ninja 400	23.995 +0.044	29.403	28.779 +0.253	28.464 +0.179	**1'50.641** 1'51.117	26	0.476
	36	B. **NEILA**	ESP	Yamaha YZF-R3	One or more sectors missing				1'44.090		
	54	B. **SOFUOGLU**	TUR	Kawasaki Ninja 400	One or more sectors missing						
		Overall Ideal Time			22.445	27.020	26.038	26.390	**1'41.893**		

05/07/2019

These data/results cannot be reproduced, stored and/or transmitted in whole or in part by any manner of electronic, mechanical, photocopying, recording, broadcasting or otherwise now known or herein after developed without the previous express consent by the copyright owner, except for reproduction in daily press and regular printed publications on sale to the public within 60 days of the event related to those data/results and always provided that copyright symbol appears together as follows below.
© DORNA WSBK ORGANIZATION Srl 2019

panta RACING FUEL
Official Fuel Supplier
PIRELLI
FICR PERUGIA TIMING
Official Tyre Supplier
TISSOT SWISS WATCHES SINCE 1853
Official Timekeeper

SUPERSPORT300 FIM WORLD CHAMPIONSHIP

2.4

WorldSSP300

116/07

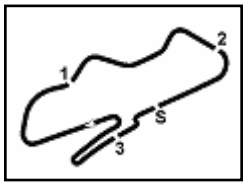

Donington Park 4.023 m

Prosecco DOC UK Round, 5-7 July 2019

Chronological Analysis Free Practice 1st Session Gr.B

1° 25 A. VERDOÏA (1'42.128)

Lap	Seg.1	Seg.2	Seg.3	Seg.4	Lap Time	km/h	Local Time
1							9:47'15.502
2	23.105	29.116	27.262	27.606	1'47.089	175,9	9:49'02.591
3	22.881	28.149	26.838	27.230	1'45.098	178,5	9:50'47.689
4	22.824	27.688	26.374	27.524	1'44.410	**180,6**	9:52'32.099
5	22.866	27.808	26.834	27.137	1'44.645	175,0	9:54'16.744
6	22.928	27.804	26.437	27.254	1'44.423	175,6	9:56'01.167
7	22.615	27.557	26.272	26.797	1'43.241	177,9	9:57'44.408
8	22.657	27.654	26.391	26.749	1'43.451	176,8	9:59'27.859
9	22.695	27.561	26.430	26.674	1'43.360	173,6	10:01'11.219
10	22.804	27.221	26.337	26.600	1'42.962	176,5	10:02'54.181
11	22.743	27.357	26.410	26.613	1'43.123	175,6	10:04'37.304
12	22.634	27.418	26.383	26.652	1'43.087	176,2	10:06'20.391
13	22.716	27.585	26.372	26.523	1'43.196	176,8	10:08'03.587
14	22.649	27.434	26.287	26.702	1'43.072	176,8	10:09'46.659
15	22.711	27.314	26.415	26.578	1'43.018	176,8	10:11'29.677
16	22.541	**27.159**	**26.038**	**26.390**	**1'42.128**	177,9	10:13'11.805
17	**22.532**	27.596	26.736	29.283	1'46.147	174,7	10:14'57.952
18	22.612	27.427	26.900	28.145	1'45.084	174,7	10:16'43.036

2° 42 M. GARCIA (1'42.618)

Lap	Seg.1	Seg.2	Seg.3	Seg.4	Lap Time	km/h	Local Time
1		29.998	28.467	28.932		166,9	9:47'42.634
2	23.391	28.395	26.979	27.368	1'46.133	177,6	9:49'28.767
3	22.936	28.076	26.518	27.139	1'44.669	180,6	9:51'13.436
4	22.734	27.591	26.501	27.044	1'43.870	**183,7**	9:52'57.306
5	22.831	27.730	26.473	27.007	1'44.041	177,6	9:54'41.347
6	22.710	27.548	26.241	26.577	1'43.076	179,4	9:56'24.423
7	22.628	27.426	26.216	26.658	1'42.928	179,4	9:58'07.351
8	22.897	27.626	26.851	32.008	1'49.382P	182,1	9:59'56.733
9	3'59.193	28.265	26.869	27.232	5'21.559P	177,3	10:05'18.292
10	22.801	27.304	26.199	**26.566**	1'42.870	179,7	10:07'01.162
11	22.804	**27.196**	26.528	27.382	1'43.910	182,7	10:08'45.072
12	22.952	27.198	26.174	28.049	1'44.373	180,6	10:10'29.445
13	**22.588**	27.214	**26.165**	26.651	**1'42.618**	181,8	10:12'12.063
14	28.512	29.940	27.435	27.670	1'53.557	173,6	10:14'05.620
15	22.642	27.389	26.173	26.754	1'42.958	181,5	10:15'48.578

3° 18 M. GONZALEZ (1'42.637)

Lap	Seg.1	Seg.2	Seg.3	Seg.4	Lap Time	km/h	Local Time
1		29.073	28.342	27.844		177,6	9:47'24.904
2	23.195	27.871	26.774	27.351	1'45.191	178,2	9:49'10.095
3	22.967	27.903	26.893	27.207	1'44.970	173,3	9:50'55.065
4	22.883	27.566	26.269	26.932	1'43.650	179,1	9:52'38.715
5	22.838	27.691	26.320	26.939	1'43.788	178,8	9:54'22.503
6	22.557	27.862	26.319	26.970	1'43.708	178,8	9:56'06.211
7	22.809	27.489	26.432	26.986	1'43.716	178,2	9:57'49.927
8	22.739	27.271	26.278	27.065	1'43.353C	180,9	9:59'33.280
9	22.668	27.295	26.195	26.914	1'43.072	178,8	10:01'16.352
10	22.614	27.241	26.226	**26.783**	1'42.864	178,8	10:02'59.216
11	22.750	27.829	28.510	27.838	1'46.927	170,3	10:04'46.143
12	22.589	**27.020**	26.222	26.806	**1'42.637**	**182,1**	10:06'28.780
13	22.812	27.934	26.986	31.832	1'49.564P	170,6	10:08'18.344
14	2'54.516	27.829	26.387	27.262	4'15.994P	178,8	10:12'34.338
15	**22.500**	27.269	**26.086**	26.881	1'42.736	179,1	10:14'17.074
16	22.674	27.280	26.435	29.563	1'45.952	178,5	10:16'03.026

4° 72 V. STEEMAN (1'43.050)

Lap	Seg.1	Seg.2	Seg.3	Seg.4	Lap Time	km/h	Local Time
1		31.243	28.242	28.298		174,7	9:50'33.054
2	23.750	28.930	27.642	27.361	1'47.683	178,8	9:52'20.737
3	22.976	28.129	27.159	27.337	1'45.601	179,1	9:54'06.338
4	23.320	28.208	27.281	27.509	1'46.318	177,3	9:55'52.656
5	22.752	27.821	26.732	27.066	1'44.371	183,4	9:57'37.027
6	22.852	27.797	26.753	33.308	1'50.710P	174,5	9:59'27.737
7	51.598	28.172	27.463	27.893	2'15.126P	177,9	10:01'42.863
8	22.609	27.481	**26.155**	**26.805**	**1'43.050**	**184,0**	10:03'25.913
9	22.667	28.020	26.360	27.187	1'44.234	183,1	10:05'10.147
10	**22.445**	**27.369**	26.775	26.809	1'43.398	178,8	10:06'53.545
11	22.629	27.483	26.478	26.948	1'43.538	178,2	10:08'37.083
12	23.096	28.783	28.541	33.716	1'54.136	177,3	10:10'31.219
13	22.596	27.749	26.476	27.048	1'43.869	182,7	10:12'15.088
14	22.501	27.560	26.288	26.875	1'43.224	181,2	10:13'58.312
15	22.813	28.247	26.544	33.682	1'51.286P	178,2	10:15'49.598

5° 95 S. DEROUE (1'43.101)

Lap	Seg.1	Seg.2	Seg.3	Seg.4	Lap Time	km/h	Local Time
1		30.906	28.522	28.476		176,8	9:47'06.007
2	23.429	28.711	27.219	27.663	1'47.022	183,1	9:48'53.029
3	23.087	28.580	26.893	27.092	1'45.652	178,5	9:50'38.681
4	22.674	28.337	26.672	27.071	1'44.754	180,3	9:52'23.435
5	22.949	28.369	27.184	34.766	1'53.268P	177,6	9:54'16.703
6	4'42.185	28.574	26.769	27.221	6'04.749P	177,9	10:00'21.452
7	22.889	27.624	26.699	27.304	1'44.516	179,4	10:02'05.968
8	22.758	27.588	26.691	27.057	1'44.094	180,3	10:03'50.062
9	22.683	27.537	26.440	27.305	1'43.965	180,0	10:05'34.027
10	22.734	27.692	27.582	27.420	1'45.428	173,9	10:07'19.455
11	22.995	27.549	26.565	27.047	1'44.156	179,1	10:09'03.611
12	22.721	27.573	26.589	27.981	1'44.864	178,5	10:10'48.475
13	22.643	**27.247**	26.281	26.930	**1'43.101**	184,3	10:12'31.576
14	**22.638**	27.921	27.107	27.954	1'45.620	174,2	10:14'17.196
15	22.655	27.543	**26.243**	**26.928**	1'43.369	**186,9**	10:16'00.565

6° 20 D. LOUREIRO (1'43.194)

Lap	Seg.1	Seg.2	Seg.3	Seg.4	Lap Time	km/h	Local Time
1		30.048	27.840	27.426		173,3	9:47'40.331
2	23.528	28.292	28.347	27.228	1'47.395	170,6	9:49'27.726
3	23.302	27.677	26.969	27.214	1'45.162	176,2	9:51'12.888
4	23.116	27.622	27.057	27.186	1'44.981	178,5	9:52'57.869
5	22.988	27.619	26.672	27.112	1'44.391	178,8	9:54'42.260
6	22.973	27.609	26.546	26.963	1'44.091	179,1	9:56'26.351
7	22.913	27.668	26.361	26.805	1'43.747	177,0	9:58'10.098
8	23.046	27.592	26.393	**26.774**	1'43.805	177,6	9:59'53.903
9	22.833	27.473	27.125	32.457	1'49.888	180,0	10:01'43.791
10	22.860	**27.299**	26.164	27.120	1'43.443	180,9	10:03'27.234
11	22.835	27.440	**26.071**	27.215	1'43.561	**183,1**	10:05'10.795
12	22.778	27.388	26.573	27.327	1'44.066	180,6	10:06'54.861
13	22.709	27.416	26.556	26.979	1'43.660	178,2	10:08'38.521
14	22.940	27.491	28.351	32.479	1'51.261	175,0	10:10'29.782
15	**22.596**	27.343	26.413	26.842	**1'43.194**	179,1	10:12'12.976
16	22.796	27.935	31.396	31.853	1'53.980	143,0	10:14'06.956
17	22.865	27.580	26.428	26.920	1'43.793	179,1	10:15'50.749

7° 21 B. SANCHEZ (1'43.523)

Lap	Seg.1	Seg.2	Seg.3	Seg.4	Lap Time	km/h	Local Time
1		31.180	28.222	28.334		175,0	9:47'15.708
2	23.009	28.856	28.601	27.724	1'48.190	175,3	9:49'03.898
3	23.251	28.027	27.039	27.189	1'45.506	175,0	9:50'49.404
4	22.929	27.874	26.712	27.032	1'44.547	178,8	9:52'33.951
5	22.700	27.899	26.824	26.920	1'44.343	177,3	9:54'18.294
6	22.813	27.700	26.518	**26.861**	1'43.892	178,2	9:56'02.186
7	22.931	27.582	26.712	26.980	1'44.205	**185,3**	9:57'46.391
8	23.010	**27.452**	26.593	27.069	1'44.124	175,9	9:59'30.515
9	22.865	27.517	**26.275**	26.924	1'43.581	179,1	10:01'14.096
10	23.472	28.642	26.909	26.985	1'46.008	178,8	10:03'00.104

05/07/2019 P = Pits In/Out - C = Lap Time Cancelled

These data/results cannot be reproduced, stored and/or transmitted in whole or in part by any manner of electronic, mechanical, photocopying, recording, broadcasting or otherwise now known or herein after developed without the previous express consent by the copyright owner, except for reproduction in daily press and regular printed publications on sale to the public within 60 days of the event related to those data/results and always provided that copyright symbol appears together as follows below.
© DORNA WSBK ORGANIZATION Srl 2019

Official Fuel Supplier
Official Tyre Supplier
Official Timekeeper

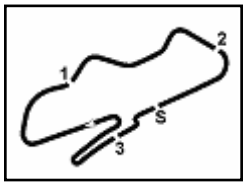

Donington Park 4.023 m

Prosecco DOC UK Round, 5-7 July 2019

Chronological Analysis Free Practice 1st Session Gr.B

11	22.795	27.646	26.364	27.072	1'43.877	180,6	10:04'43.981
12	23.154	28.132	27.593	27.144	1'46.023	171,7	10:06'30.004
13	**22.690**	27.508	26.482	26.963	1'43.643	180,6	10:08'13.647
14	22.943	27.736	28.990	32.170	1'51.839CP	172,5	10:10'05.486
15	1'45.136	28.531	26.571	27.012	3'07.250P	176,5	10:13'12.736
16	22.856	27.472	26.307	26.888	**1'43.523**	179,4	10:14'56.259
17	26.031	28.154	27.746	32.478	1'54.409P	167,2	10:16'50.668

8° 64 H. DE CANCELLIS (1'43.604)

Lap	Seg.1	Seg.2	Seg.3	Seg.4	Lap Time	km/h	Local Time
1		31.359	29.591	29.072		171,4	9:47'57.054
2	23.938	27.992	27.608	28.060	1'47.598	174,2	9:49'44.652
3	23.515	27.925	27.314	27.808	1'46.562	173,3	9:51'31.214
4	23.314	27.916	26.860	27.479	1'45.569	175,0	9:53'16.783
5	23.340	27.759	26.887	27.288	1'45.274	175,0	9:55'02.057
6	23.222	27.582	26.981	27.502	1'45.287	176,5	9:56'47.344
7	23.043	27.598	27.082	27.382	1'45.105	174,7	9:58'32.449
8	23.128	27.535	26.630	27.213	1'44.506	175,6	10:00'16.955
9	23.061	27.437	26.627	27.085	1'44.210	175,3	10:02'01.165
10	23.090	27.426	26.408	27.175	1'44.099	177,3	10:03'45.264
11	23.023	27.543	26.417	27.143	1'44.126	176,8	10:05'29.390
12	27.628	28.029	27.613	27.488	1'50.758	177,9	10:07'20.148
13	22.986	**27.201**	**26.316**	27.301	1'43.804	**180,9**	10:09'03.952
14	**22.833**	27.251	26.524	**26.996**	**1'43.604**	177,9	10:10'47.556
15	23.123	27.305	26.501	28.174	1'45.103	176,5	10:12'32.659
16	22.897	27.240	26.428	27.199	1'43.764	180,0	10:14'16.423
17	23.252	27.528	26.999	29.085	1'46.864	176,8	10:16'03.287

9° 88 B. IERACI (1'43.647)

Lap	Seg.1	Seg.2	Seg.3	Seg.4	Lap Time	km/h	Local Time
1		31.512	30.221	29.079		176,5	9:46'58.807
2	23.742	29.366	28.050	27.878	1'49.036	175,9	9:48'47.843
3	23.368	28.549	27.333	27.338	1'46.588	177,3	9:50'34.431
4	22.910	28.066	27.583	27.362	1'45.921	177,3	9:52'20.352
5	23.165	27.980	27.288	27.399	1'45.832	177,3	9:54'06.184
6	23.105	27.991	27.081	27.437	1'45.614	176,8	9:55'51.798
7	23.036	27.859	27.196	27.370	1'45.461	177,0	9:57'37.259
8	22.866	27.704	28.170	33.028	1'51.768P	151,0	9:59'29.027
9	7'19.132	29.033	28.486	27.573	8'44.224P	175,0	10:08'13.251
10	23.226	28.086	27.048	28.782	1'47.142	180,6	10:10'00.393
11	**22.744**	27.659	26.609	27.064	1'44.076	180,0	10:11'44.469
12	22.850	28.056	27.942	28.385	1'47.233	164,1	10:13'31.702
13	22.804	**27.626**	**26.309**	**26.908**	**1'43.647**	**185,9**	10:15'15.349

10° 36 B. NEILA (1'44.090)

Lap	Seg.1	Seg.2	Seg.3	Seg.4	Lap Time	km/h	Local Time
1							9:47'26.013
2					1'50.135		9:49'16.148
3					1'56.389P		9:51'12.537
4					3'16.663P		9:54'29.200
5					1'47.621		9:56'16.821
6					1'48.042		9:58'04.863
7					1'46.947		9:59'51.810
8					1'47.340		10:01'39.150
9					1'46.207		10:03'25.357
10					1'45.910		10:05'11.267
11					**1'44.090**		10:06'55.357
12					1'44.896		10:08'40.253
13					1'46.305		10:10'26.558
14					1'47.979		10:12'14.537
15					1'44.983		10:13'59.520
16					1'45.131		10:15'44.651

11° 69 J. BUIS (1'44.124)

Lap	Seg.1	Seg.2	Seg.3	Seg.4	Lap Time	km/h	Local Time
1		31.878	29.418	28.998		173,6	9:47'03.963
2	23.886	28.820	27.779	28.257	1'48.742	177,6	9:48'52.705
3	23.675	28.725	27.078	27.532	1'47.010	177,3	9:50'39.715
4	23.231	28.173	27.198	27.756	1'46.358	179,4	9:52'26.073
5	23.042	27.971	27.344	27.669	1'46.026	181,5	9:54'12.099
6	23.049	28.142	27.081	27.269	1'45.541	176,8	9:55'57.640
7	23.111	28.015	26.969	27.654	1'45.749	176,5	9:57'43.389
8	23.661	28.247	26.930	27.266	1'46.104	178,5	9:59'29.493
9	23.226	27.941	26.900	27.138	1'45.205	176,2	10:01'14.698
10	23.247	28.410	26.875	27.231	1'45.763	180,9	10:03'00.461
11	**22.929**	**27.547**	26.748	**26.900**	**1'44.124**	180,9	10:04'44.585
12	23.050	28.287	26.599	27.334	1'45.270	182,1	10:06'29.855
13	23.004	27.787	**26.445**	27.268	1'44.504	**186,2**	10:08'14.359
14	22.973	27.720	26.733	27.016	1'44.442	179,1	10:09'58.801
15	23.480	28.695	27.344	27.421	1'46.940	176,8	10:11'45.741
16	23.015	27.690	27.192	27.358	1'45.255	178,5	10:13'30.996
17	23.021	27.897	26.754	27.234	1'44.906	179,1	10:15'15.902

12° 46 S. DI SORA (1'44.422)

Lap	Seg.1	Seg.2	Seg.3	Seg.4	Lap Time	km/h	Local Time
1		33.599	29.029	28.835		176,8	9:47'17.799
2	24.650	30.222	28.067	28.231	1'51.170	177,3	9:49'08.969
3	24.136	29.021	27.450	28.040	1'48.647	181,8	9:50'57.616
4	23.565	28.784	27.415	27.892	1'47.656	178,8	9:52'45.272
5	23.602	29.235	27.240	27.250	1'47.327	177,3	9:54'32.599
6	23.474	28.590	27.334	27.248	1'46.646	178,2	9:56'19.245
7	23.295	28.668	26.930	27.248	1'46.141	180,0	9:58'05.386
8	23.060	28.435	27.733	27.839	1'47.067	182,7	9:59'52.453
9	23.227	28.220	27.089	27.231	1'45.767	179,7	10:01'38.220
10	23.173	28.267	26.720	27.487	1'45.647	180,0	10:03'23.867
11	23.201	28.338	26.863	27.235	1'45.637	182,7	10:05'09.504
12	23.208	27.837	26.787	27.762	1'45.594	179,4	10:06'55.098
13	**22.759**	27.818	27.711	28.158	1'46.446C	**184,0**	10:08'41.544
14	22.932	**27.678**	**26.529**	27.283	**1'44.422**	183,4	10:10'25.966
15	23.627	28.847	27.602	27.187	1'47.263	170,3	10:12'13.229
16	22.848	28.001	26.939	28.041	1'45.829	179,1	10:13'59.058
17	22.862	27.968	26.902	**27.017**	1'44.749	178,2	10:15'43.807

13° 97 M. KAPPLER (1'44.571)

Lap	Seg.1	Seg.2	Seg.3	Seg.4	Lap Time	km/h	Local Time
1		29.430	28.057	28.138		179,1	9:47'42.385
2	23.480	28.562	27.475	27.616	1'47.133	**181,2**	9:49'29.518
3	22.977	28.505	27.358	27.379	1'46.219	179,4	9:51'15.737
4	22.938	28.047	27.009	27.308	1'45.302	179,4	9:53'01.039
5	22.965	27.918	27.056	27.091	1'45.030	178,5	9:54'46.069
6	22.918	27.925	27.591	32.557	1'50.991P	174,2	9:56'37.060
7	2'43.258	28.376	27.105	27.273	4'06.012P	177,3	10:00'43.072
8	23.005	27.838	26.850	**27.028**	1'44.721	177,3	10:02'27.793
9	23.056	28.044	27.055	27.202	1'45.357	177,9	10:04'13.150
10	23.051	27.995	26.937	27.068	1'45.051	176,5	10:05'58.201
11	23.493	28.836	27.738	27.249	1'47.316	173,3	10:07'45.517
12	22.952	27.737	**26.835**	27.047	**1'44.571**	178,5	10:09'30.088
13	22.980	27.819	27.084	29.448	1'47.331	177,0	10:11'17.419
14	**22.838**	**27.609**	26.901	27.315	1'44.663	178,8	10:13'02.082
15	23.648	30.289	27.650	27.353	1'48.940	173,9	10:14'51.022
16	23.030	27.833	26.942	27.131	1'44.936	177,0	10:16'35.958

14° 35 F. DE BRUIN (1'44.593)

Lap	Seg.1	Seg.2	Seg.3	Seg.4	Lap Time	km/h	Local Time
1		30.321	28.686	29.593		173,1	9:47'46.556
2	23.954	29.473	27.478	28.126	1'49.031	174,5	9:49'35.587

05/07/2019 P = Pits In/Out - C = Lap Time Cancelled

These data/results cannot be reproduced, stored and/or transmitted in whole or in part by any manner of electronic, mechanical, photocopying, recording, broadcasting or otherwise now known or herein after developed without the previous express consent by the copyright owner, except for reproduction in daily press and regular printed publications on sale to the public within 60 days of the event related to those data/results and always provided that copyright symbol appears together as follows below.
© DORNA WSBK ORGANIZATION Srl 2019

panta RACING FUEL Official Fuel Supplier
PIRELLI Official Tyre Supplier
FICR PERUGIA TIMING
TISSOT SWISS WATCHES SINCE 1853 Official Timekeeper

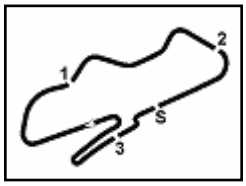

Donington Park 4.023 m

Prosecco DOC UK Round, 5-7 July 2019

Chronological Analysis Free Practice 1st Session Gr.B

3	23.613	28.868	27.075	27.860	1'47.416	175,3	9:51'23.003
4	23.411	29.105	27.054	27.690	1'47.260	175,6	9:53'10.263
5	23.328	28.298	26.810	27.382	1'45.818	174,7	9:54'56.081
6	23.210	28.109	26.652	27.172	1'45.143	175,6	9:56'41.224
7	23.191	28.692	27.516	29.176	1'48.575	172,5	9:58'29.799
8	23.207	28.585	28.649	27.641	1'48.082	138,4	10:00'17.881
9	23.143	28.265	26.552	27.378	1'45.338	176,2	10:02'03.219
10	23.265	28.337	26.799	27.518	1'45.919	176,2	10:03'49.138
11	23.126	28.382	26.660	27.516	1'45.684	177,6	10:05'34.822
12	23.048	28.188	26.672	27.918	1'45.826	180,6	10:07'20.648
13	23.356	28.194	26.515	27.367	1'45.432	176,8	10:09'06.080
14	**22.951**	27.996	26.604	27.410	1'44.961	176,2	10:10'51.041
15	22.972	**27.898**	26.815	27.434	1'45.119	**181,5**	10:12'36.160
16	22.984	27.941	**26.469**	27.199	**1'44.593**	180,6	10:14'20.753
17	23.027	28.011	26.565	**27.140**	1'44.743	177,9	10:16'05.496

15° 65 J. FACCO (1'44.923)

Lap	Seg.1	Seg.2	Seg.3	Seg.4	Lap Time	km/h	Local Time
1		31.051	30.383	29.857		175,0	9:47'01.635
2	24.133	29.346	27.728	27.691	1'48.898	175,6	9:48'50.533
3	23.302	28.463	27.665	27.966	1'47.396	175,3	9:50'37.929
4	23.126	28.883	26.904	27.274	1'46.187	**180,3**	9:52'24.116
5	23.260	27.807	27.008	27.378	1'45.453	176,5	9:54'09.569
6	23.322	28.067	27.399	27.339	1'46.127	173,1	9:55'55.696
7	23.119	28.111	27.607	30.401	1'49.238	173,3	9:57'44.934
8	23.353	28.043	27.869	31.015	1'50.280P	172,0	9:59'35.214
9	6'25.223	28.557	27.368	27.750	7'48.898P	172,5	10:07'24.112
10	23.199	27.855	26.875	27.402	1'45.331	175,0	10:09'09.443
11	23.259	27.724	26.834	27.320	1'45.137	176,8	10:10'54.580
12	23.170	27.798	**26.822**	27.253	1'45.043	175,0	10:12'39.623
13	23.178	**27.719**	26.865	**27.161**	**1'44.923**	175,3	10:14'24.546
14	**23.046**	27.911	26.962	27.271	1'45.190	174,5	10:16'09.736

16° 44 T. BRAMICH (1'45.010)

Lap	Seg.1	Seg.2	Seg.3	Seg.4	Lap Time	km/h	Local Time
1		32.334	29.859	29.266		176,2	9:47'04.620
2	24.583	29.435	27.973	28.559	1'50.550	178,8	9:48'55.170
3	23.892	29.021	27.622	28.043	1'48.578	177,6	9:50'43.748
4	23.151	28.754	27.470	27.719	1'47.094	176,2	9:52'30.842
5	23.667	28.688	26.939	27.387	1'46.681	180,0	9:54'17.523
6	23.190	28.328	**26.764**	28.314	1'46.596	180,9	9:56'04.119
7	23.589	28.658	27.202	27.753	1'47.202	175,6	9:57'51.321
8	23.531	28.316	27.189	29.920	1'48.956P	177,3	9:59'40.277
9	1'52.404	29.077	27.743	27.822	3'17.046P	175,3	10:02'57.323
10	23.470	28.916	27.229	27.443	1'47.058	175,6	10:04'44.381
11	23.008	28.091	26.962	27.154	1'45.215	179,1	10:06'29.596
12	23.072	27.921	26.897	**27.120**	**1'45.010**	**182,4**	10:08'14.606
13	**22.916**	27.823	26.836	27.585	1'45.160	181,2	10:09'59.766
14	23.053	27.797	27.011	27.234	1'45.095	173,6	10:11'44.861
15	23.007	**27.770**	27.095	27.142	1'45.014	175,0	10:13'29.875
16	23.267	28.131	26.950	27.473	1'45.821	175,9	10:15'15.696

17° 3 M. PEDENEAU (1'45.062)

Lap	Seg.1	Seg.2	Seg.3	Seg.4	Lap Time	km/h	Local Time
1		32.617	29.596	32.395		172,8	9:47'17.444
2	25.321	30.132	28.648	29.777	1'53.878	176,5	9:49'11.322
3	23.931	29.176	27.496	27.775	1'48.378	178,2	9:50'59.700
4	23.679	28.773	27.826	27.629	1'47.907	177,3	9:52'47.607
5	23.620	28.545	27.448	28.128	1'47.741	175,6	9:54'35.348
6	23.397	28.691	27.413	32.812	1'52.313	173,9	9:56'27.661
7	23.502	28.626	27.368	27.734	1'47.230	174,5	9:58'14.891
8	23.421	28.096	27.333	27.695	1'46.545	174,5	10:00'01.436
9	23.288	28.258	27.312	33.135	1'51.993P	175,6	10:01'53.429
10	1'48.500	36.222	27.777	28.083	3'20.582P	175,3	10:05'14.011
11	23.399	31.316	27.157	27.943	1'49.815	178,2	10:07'03.826
12	23.132	28.302	27.089	27.853	1'46.376	175,3	10:08'50.202
13	25.709	29.056	28.040	27.801	1'50.606	173,1	10:10'40.808
14	23.291	31.594	30.069	27.776	1'52.730	149,1	10:12'33.538
15	23.189	**27.829**	**26.608**	**27.436**	**1'45.062**	**179,4**	10:14'18.600
16	**23.060**	28.030	26.991	27.748	1'45.829	177,6	10:16'04.429

18° 39 J. PEREZ GONZALEZ (1'45.280)

Lap	Seg.1	Seg.2	Seg.3	Seg.4	Lap Time	km/h	Local Time
1		33.811	30.631	29.254		172,0	9:47'05.575
2	24.750	29.837	29.077	28.664	1'52.328	173,3	9:48'57.903
3	24.244	29.684	28.776	27.563	1'50.267	172,8	9:50'48.170
4	23.687	28.612	27.310	27.277	1'46.886	177,9	9:52'35.056
5	23.304	28.736	27.628	27.247	1'46.915	175,6	9:54'21.971
6	23.318	28.760	27.146	27.376	1'46.600	179,4	9:56'08.571
7	23.675	29.219	27.805	27.538	1'48.237	175,9	9:57'56.808
8	23.767	28.886	27.612	27.173	1'47.438	175,3	9:59'44.246
9	25.317	28.778	27.691	27.358	1'49.144	173,9	10:01'33.390
10	23.707	28.833	27.571	27.279	1'47.390	174,2	10:03'20.780
11	23.630	28.490	27.213	27.358	1'46.691	174,2	10:05'07.471
12	23.380	28.546	27.105	27.351	1'46.382	173,6	10:06'53.853
13	**22.963**	28.245	27.118	**26.954**	**1'45.280**	**180,9**	10:08'39.133
14	22.973	**28.223**	27.194	27.353	1'45.743	176,8	10:10'24.876
15	23.612	28.613	27.136	27.370	1'46.731	173,3	10:12'11.607
16	23.963	29.129	27.058	27.058	1'47.208	176,2	10:13'58.815
17	23.341	28.479	**26.977**	27.197	1'45.994	177,6	10:15'44.809

19° 78 J. FORAY (1'45.428)

Lap	Seg.1	Seg.2	Seg.3	Seg.4	Lap Time	km/h	Local Time
1		31.770	29.486	28.969		173,3	9:46'58.438
2	24.443	29.736	28.241	28.554	1'50.974	177,6	9:48'49.412
3	23.406	29.275	27.498	28.141	1'48.320	176,8	9:50'37.732
4	23.071	29.359	27.248	27.813	1'47.491	183,1	9:52'25.223
5	23.125	28.681	27.712	28.444	1'47.962	178,2	9:54'13.185
6	23.310	29.013	27.216	28.197	1'47.736	180,6	9:56'00.921
7	23.449	28.253	31.371	28.772	1'51.845	183,4	9:57'52.766
8	23.201	28.444	27.165	27.747	1'46.557	179,4	9:59'39.323
9	23.246	28.323	27.139	30.335	1'49.043P	178,2	10:01'28.366
10	2'05.805	28.923	34.211	29.614	3'38.553P	167,7	10:05'06.919
11	23.606	29.071	31.423	27.780	1'51.880	122,8	10:06'58.799
12	23.144	28.460	26.950	27.762	1'46.316	179,1	10:08'45.115
13	23.231	**27.917**	26.831	**27.449**	**1'45.428**	180,6	10:10'30.543
14	**22.901**	27.971	26.990	27.640	1'45.502	179,7	10:12'16.045
15	22.966	28.153	26.799	27.600	1'45.518	**183,7**	10:14'01.563
16	22.969	28.155	**26.788**	27.537	1'45.449	181,8	10:15'47.012

20° 58 T. FINOCCHIARO (1'46.310)

Lap	Seg.1	Seg.2	Seg.3	Seg.4	Lap Time	km/h	Local Time
1		31.405	29.413	29.424		170,3	9:46'58.699
2	24.376	29.153	28.084	28.656	1'50.269	177,3	9:48'48.968
3	23.331	28.366	27.836	28.633	1'48.166	175,6	9:50'37.134
4	23.336	28.978	27.587	27.980	1'47.881	174,7	9:52'25.015
5	23.117	28.143	27.440	29.527	1'48.227	174,2	9:54'13.242
6	23.337	28.777	27.451	27.959	1'47.524	176,8	9:56'00.766
7	23.181	**28.132**	27.556	**27.441**	**1'46.310**	177,0	9:57'47.076
8	23.137	28.353	27.299	27.778	1'46.567	**177,6**	9:59'33.643
9	**23.085**	28.395	27.554	27.916	1'46.950	174,7	10:01'20.593
10	23.406	28.569	27.475	34.259	1'53.709P	175,0	10:03'14.302
11	3'01.114	29.064	27.796	28.090	4'26.064P	174,2	10:07'40.366
12	23.307	28.605	27.490	27.921	1'47.323	174,5	10:09'27.689
13	23.273	28.381	27.495	27.675	1'46.824	173,6	10:11'14.513
14	23.409	28.382	27.715	27.762	1'47.268	172,2	10:13'01.781

05/07/2019 P = Pits In/Out - C = Lap Time Cancelled

These data/results cannot be reproduced, stored and/or transmitted in whole or in part by any manner of electronic, mechanical, photocopying, recording, broadcasting or otherwise now known or herein after developed without the previous express consent by the copyright owner, except for reproduction in daily press and regular printed publications on sale to the public within 60 days of the event related to those data/results and always provided that copyright symbol appears together as follows below.
© DORNA WSBK ORGANIZATION Srl 2019

panta RACING FUEL Official Fuel Supplier
PIRELLI Official Tyre Supplier
FICR PERUGIA TIMING
TISSOT SWISS WATCHES SINCE 1853 Official Timekeeper

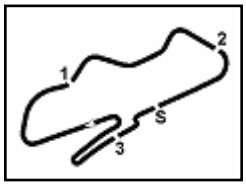

Donington Park 4.023 m

Prosecco DOC UK Round, 5-7 July 2019

Chronological Analysis Free Practice 1st Session Gr.B

15	23.743	29.206	27.818	30.731	1'51.498	174,2	10:14'53.279
16	23.346	28.270	**27.234**	27.773	1'46.623	175,3	10:16'39.902

21° 77 V. SCHWARZ (1'46.813)

Lap	Seg.1	Seg.2	Seg.3	Seg.4	Lap Time	km/h	Local Time
1		31.408	29.789	30.083		174,7	9:47'00.746
2	24.519	29.797	28.250	28.759	1'51.325	176,8	9:48'52.071
3	24.128	29.452	27.697	28.563	1'49.840	176,2	9:50'41.911
4	23.901	29.562	28.078	28.394	1'49.935	172,0	9:52'31.846
5	23.686	28.857	27.487	27.908	1'47.938	175,3	9:54'19.784
6	23.488	31.608	27.314	28.137	1'50.547	177,6	9:56'10.331
7	23.446	28.619	27.771	28.185	1'48.021	170,6	9:57'58.352
8	23.567	28.677	27.853	27.994	1'48.091	**177,9**	9:59'46.443
9	24.049	28.666	27.855	28.056	1'48.626	**177,9**	10:01'35.069
10	23.591	28.797	**27.288**	27.822	1'47.498	175,0	10:03'22.567
11	23.425	28.890	28.053	28.175	1'48.543	174,7	10:05'11.110
12	**23.302**	**28.326**	27.357	27.828	**1'46.813**	175,3	10:06'57.923
13	23.782	28.425	27.610	27.811	1'47.628	173,3	10:08'45.551
14	23.534	32.121	27.774	27.872	1'51.301	172,0	10:10'36.852
15	25.073	30.315	33.991	28.458	1'57.837C	158,6	10:12'34.689
16	23.409	28.592	28.070	28.007	1'48.078	172,5	10:14'22.767
17	23.824	28.811	27.452	**27.511**	1'47.598	171,7	10:16'10.365

22° 12 R. DORE (1'46.926)

Lap	Seg.1	Seg.2	Seg.3	Seg.4	Lap Time	km/h	Local Time
1		31.362	30.286	30.102		173,9	9:47'00.931
2	24.735	29.776	28.292	29.267	1'52.070	177,9	9:48'53.001
3	23.745	29.276	27.967	28.433	1'49.421	177,6	9:50'42.422
4	23.882	29.779	27.926	28.093	1'49.680	179,1	9:52'32.102
5	23.669	29.062	27.499	27.725	1'47.955	**179,7**	9:54'20.057
6	23.547	29.678	27.575	27.645	1'48.445	177,0	9:56'08.502
7	23.602	29.195	27.773	27.597	1'48.167	174,5	9:57'56.669
8	23.757	29.740	27.632	27.690	1'48.819	177,0	9:59'45.488
9	24.350	29.134	32.692	28.180	1'54.356C	175,9	10:01'39.844
10	23.530	28.892	27.427	27.987	1'47.836	177,0	10:03'27.680
11	23.319	28.830	**27.271**	27.506	**1'46.926**	178,2	10:05'14.606
12	23.281	29.098	28.351	27.597	1'48.327	172,5	10:07'02.933
13	23.522	28.946	27.407	28.262	1'48.137	177,0	10:08'51.070
14	24.092	29.001	34.467	30.395	1'57.955C	168,5	10:10'49.025
15	23.581	28.744	27.333	27.752	1'47.410	177,0	10:12'36.435
16	**23.241**	**28.612**	27.364	27.721	1'46.938	176,5	10:14'23.373
17	23.488	29.055	27.276	**27.484**	1'47.303	178,2	10:16'10.676

23° 32 A. PELIKANOVA (1'47.199)

Lap	Seg.1	Seg.2	Seg.3	Seg.4	Lap Time	km/h	Local Time
1		34.654	30.357	30.627		174,5	9:47'10.600
2	25.350	31.600	29.240	28.838	1'55.028	173,6	9:49'05.628
3	24.650	30.733	28.408	28.149	1'51.940	178,2	9:50'57.568
4	24.198	30.246	28.822	28.239	1'51.505	178,2	9:52'49.073
5	24.016	29.892	28.190	27.848	1'49.946	177,0	9:54'39.019
6	24.177	29.650	27.800	28.151	1'49.778	179,4	9:56'28.797
7	23.974	29.803	27.946	27.886	1'49.609	176,8	9:58'18.406
8	23.689	29.369	27.663	27.628	1'48.349	177,3	10:00'06.755
9	23.622	29.462	27.711	27.711	1'48.506	175,6	10:01'55.261
10	23.611	29.165	27.673	27.844	1'48.293	176,5	10:03'43.554
11	23.734	29.030	27.585	27.557	1'47.906	177,9	10:05'31.460
12	23.995	29.479	27.625	27.621	1'48.720	**179,7**	10:07'20.180
13	23.783	28.891	**27.421**	**27.212**	1'47.307	179,4	10:09'07.487
14	23.321	28.894	27.478	28.211	1'47.904	177,0	10:10'55.391
15	23.378	**28.840**	27.491	27.490	**1'47.199**	178,5	10:12'42.590
16	23.367	28.899	27.617	28.091	1'47.974	176,8	10:14'30.564
17	**23.309**	29.112	27.893	27.799	1'48.113	176,5	10:16'18.677

24° 76 L. VERWEY (1'47.264)

Lap	Seg.1	Seg.2	Seg.3	Seg.4	Lap Time	km/h	Local Time
1		31.480	30.066	32.822		177,0	9:47'03.957
2	24.327	29.262	28.432	32.749	1'54.770P	174,7	9:48'58.727
3	1'07.793	29.324	28.234	28.520	2'33.871P	172,5	9:51'32.598
4	23.738	29.111	28.053	28.172	1'49.074	173,3	9:53'21.672
5	23.659	28.736	27.822	28.026	1'48.243	173,9	9:55'09.915
6	23.597	28.672	27.659	28.121	1'48.049	174,2	9:56'57.964
7	24.075	29.032	27.715	31.743	1'52.565P	173,1	9:58'50.529
8	1'10.401	28.806	27.874	**27.975**	2'35.056P	173,6	10:01'25.585
9	23.577	28.808	27.900	28.151	1'48.436	172,8	10:03'14.021
10	23.739	28.688	27.717	28.250	1'48.394	174,5	10:05'02.415
11	23.590	29.861	28.767	28.103	1'50.321	164,1	10:06'52.736
12	23.706	28.411	**27.231**	28.010	1'47.358	**179,7**	10:08'40.094
13	23.530	28.286	27.417	28.031	**1'47.264**	177,3	10:10'27.358
14	23.474	28.400	27.595	27.997	1'47.466	174,2	10:12'14.824
15	**23.261**	**28.280**	27.542	28.214	1'47.297	176,8	10:14'02.121
16	23.382	28.676	27.722	28.044	1'47.824	174,7	10:15'49.945

25° 93 A. QUINET (1'47.978)

Lap	Seg.1	Seg.2	Seg.3	Seg.4	Lap Time	km/h	Local Time
1		31.602	29.728	29.902		168,5	9:46'59.953
2	24.482	29.819	28.528	28.981	1'51.810	170,1	9:48'51.763
3	24.185	29.542	28.041	28.635	1'50.403	171,7	9:50'42.166
4	24.195	29.540	28.313	28.775	1'50.823	175,6	9:52'32.989
5	**23.610**	28.744	27.658	28.143	1'48.155	174,2	9:54'21.144
6	23.646	29.012	27.636	28.379	1'48.673	175,3	9:56'09.817
7	23.748	**28.639**	**27.470**	28.121	**1'47.978**	175,0	9:57'57.795
8	23.634	29.113	27.581	28.220	1'48.548	**176,5**	9:59'46.343
9	24.280	28.756	27.849	31.755	1'52.640P	176,2	10:01'38.983
10	2'58.391	29.384	28.256	28.500	4'24.531P	169,3	10:06'03.514
11	23.914	28.970	27.884	28.159	1'48.927	170,6	10:07'52.441
12	23.782	29.406	28.009	28.484	1'49.681	168,7	10:09'42.122
13	23.922	28.955	28.319	28.018	1'49.214	167,2	10:11'31.336
14	23.746	28.689	28.097	**27.934**	1'48.466	170,1	10:13'19.802
15	23.807	28.773	27.775	28.035	1'48.390	171,4	10:15'08.192

26° 9 S. NAUD (1'51.117)

Lap	Seg.1	Seg.2	Seg.3	Seg.4	Lap Time	km/h	Local Time
1		33.624	32.146	32.511		168,7	9:47'11.176
2	25.291	31.966	30.616	30.437	1'58.310	172,8	9:49'09.486
3	24.815	30.929	29.852	29.465	1'55.061	173,1	9:51'04.547
4	24.956	31.323	31.325	35.373	2'02.977P	170,3	9:53'07.524
5	2'38.892	31.184	30.439	29.980	4'10.495P	172,0	9:57'18.019
6	24.836	30.447	30.043	29.709	1'55.035	171,7	9:59'13.054
7	24.580	30.085	29.904	29.065	1'53.634	170,9	10:01'06.688
8	24.368	29.893	30.118	28.960	1'53.339	176,5	10:03'00.027
9	24.039	**29.403**	29.032	28.643	**1'51.117**	174,5	10:04'51.144
10	24.011	29.515	29.151	31.833	1'54.510P	172,2	10:06'45.654
11	1'56.376	30.477	29.786	29.242	3'25.881P	168,7	10:10'11.535
12	24.450	30.030	29.340	29.008	1'52.828	172,0	10:12'04.363
13	**23.995**	29.838	29.115	29.009	1'51.957	172,0	10:13'56.320
14	24.431	29.920	**28.779**	**28.464**	1'51.594	**177,3**	10:15'47.914

05/07/2019 P = Pits In/Out - C = Lap Time Cancelled

These data/results cannot be reproduced, stored and/or transmitted in whole or in part by any manner of electronic, mechanical, photocopying, recording, broadcasting or otherwise now known or herein after developed without the previous express consent by the copyright owner, except for reproduction in daily press and regular printed publications on sale to the public within 60 days of the event related to those data/results and always provided that copyright symbol appears together as follows below.
© DORNA WSBK ORGANIZATION Srl 2019

panta RACING FUEL Official Fuel Supplier
PIRELLI Official Tyre Supplier
TISSOT SWISS WATCHES SINCE 1853 Official Timekeeper
FICR PERUGIA TIMING

SUPERSPORT300 FIM WORLD CHAMPIONSHIP

2.5

WorldSSP300

116/07

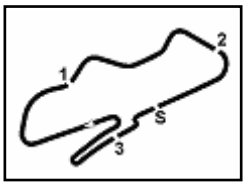

Donington Park 4.023 m

Prosecco DOC UK Round, 5-7 July 2019

Weather Report Free Practice 1st Session Gr.B

Session started 09:45 - Session ended 10:18

Air Temperature

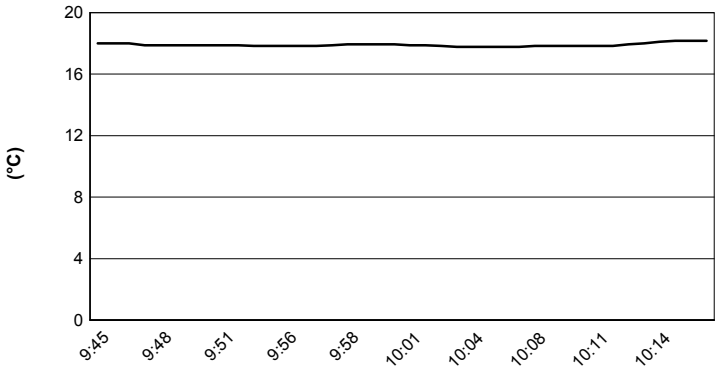

Track Temperature

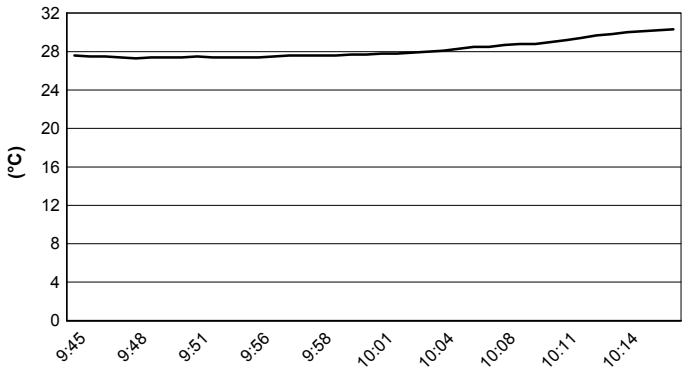

Air Pressure

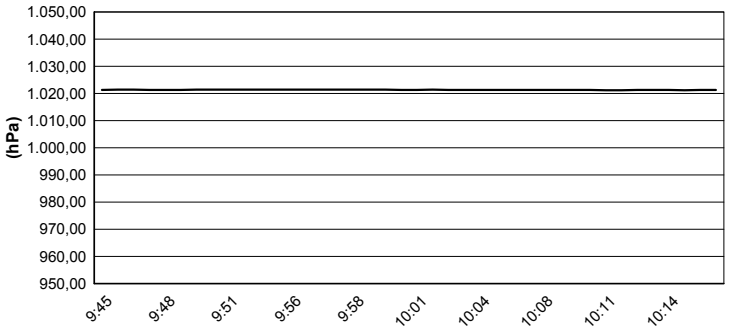

Humidity

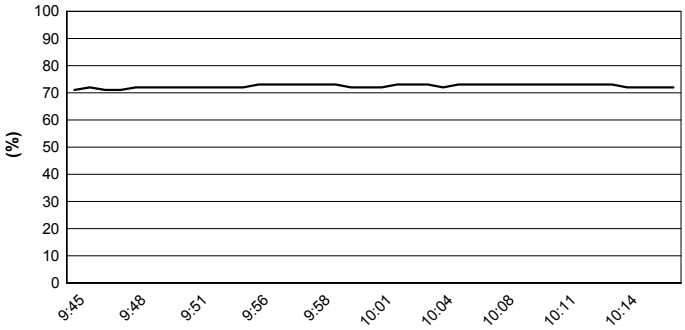

Wind Speed

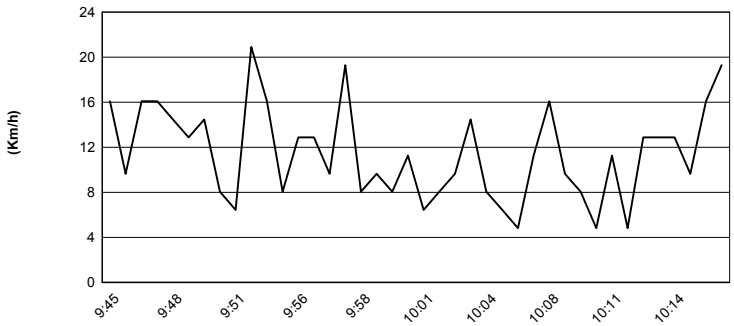

Wind Direction

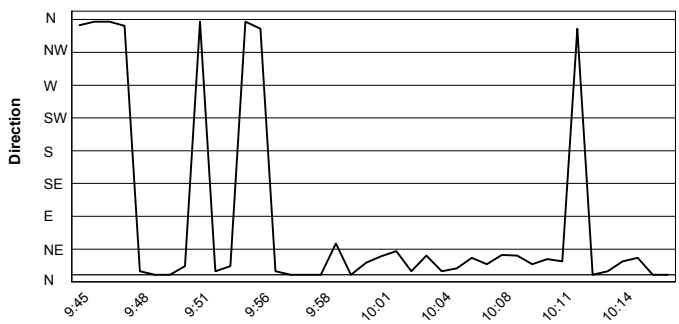

05/07/2019

These data/results cannot be reproduced, stored and/or transmitted in whole or in part by any manner of electronic, mechanical, photocopying, recording, broadcasting or otherwise now known or herein after developed without the previous express consent by the copyright owner, except for reproduction in daily press and regular printed publications on sale to the public within 60 days of the event related to those data/results and always provided that copyright symbol appears together as follows below.
© DORNA WSBK ORGANIZATION Srl 2019

Panta Racing Fuel — Official Fuel Supplier
Pirelli — Official Tyre Supplier
TISSOT Swiss Watches Since 1853 — Official Timekeeper
FKR Perugia Timing

SUPERSPORT300 FIM WORLD CHAMPIONSHIP

2.6

WorldSSP300

116/07

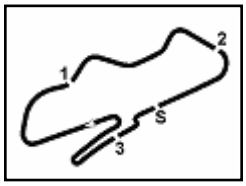

Prosecco DOC UK Round, 5-7 July 2019

Free Practices Combined Times after FP1

Donington Park 4.023 m

	No.	Rider	Nat	Team	Bike	Class		Time	Gap	Rel.	Avg	LL
1	25	A. **VERDOÏA**	FRA	BCD Yamaha MS Racing	Yamaha YZF-R3	B	1'42.128	1'42.128			141,810	17
2	42	M. **GARCIA**	ESP	DS Junior Team	Kawasaki Ninja 400	B	1'42.618	1'42.618	0.490	0.490	141,133	14
3	18	M. **GONZALEZ**	ESP	Kawasaki ParkinGO Team	Kawasaki Ninja 400	B	1'42.637	1'42.637	0.509	0.019	141,107	15
4	72	V. **STEEMAN**	NED	Freudenberg KTM Junior Team	KTM RC 390 R	B	1'43.050	1'43.050	0.922	0.413	140,541	14
5	95	S. **DEROUE**	NED	Kawasaki MOTOPORT	Kawasaki Ninja 400	B	1'43.101	1'43.101	0.973	0.051	140,472	14
6	20	D. **LOUREIRO**	RSA	Nutec - RT Motorsports by SKM - Kawasaki	Kawasaki Ninja 400	B	1'43.194	1'43.194	1.066	0.093	140,345	16
7	55	G. **HENDRA PRATAMA**	INA	Semakin Di Depan Biblion Motoxracing	Yamaha YZF-R3	A	1'43.347	1'43.347	1.219	0.153	140,138	12
8	21	B. **SANCHEZ**	ESP	Scuderia Maranga Racing	Kawasaki Ninja 400	B	1'43.523	1'43.523	1.395	0.176	139,899	16
9	64	H. **DE CANCELLIS**	FRA	Team Trasimeno Yamaha	Yamaha YZF-R3	B	1'43.604	1'43.604	1.476	0.081	139,790	16
10	88	B. **IERACI**	ITA	Kawasaki GP Project	Kawasaki Ninja 400	B	1'43.647	1'43.647	1.519	0.043	139,732	12
11	1	A. **CARRASCO**	ESP	Kawasaki Provec WorldSSP300	Kawasaki Ninja 400	A	1'43.706	1'43.706	1.578	0.059	139,652	12
12	22	N. **KALININ**	UKR	Nutec - RT Motorsports by SKM - Kawasaki	Kawasaki Ninja 400	A	1'43.744	1'43.744	1.616	0.038	139,601	14
13	6	R. **SCHOTMAN**	NED	Kawasaki MOTOPORT	Kawasaki Ninja 400	A	1'43.841	1'43.841	1.713	0.097	139,471	13
14	36	B. **NEILA**	ESP	BCD Yamaha MS Racing	Yamaha YZF-R3	B	1'44.090	1'44.090	1.962	0.249	139,137	15
15	41	J. **JAHNIG**	GER	Freudenberg KTM Junior Team	KTM RC 390 R	A	1'44.106	1'44.106	1.978	0.016	139,116	14
16	69	J. **BUIS**	NED	MTM Racing Team	Kawasaki Ninja 400	B	1'44.124	1'44.124	1.996	0.018	139,092	16
17	8	M. **PEREZ**	ESP	Scuderia Maranga Racing	Kawasaki Ninja 400	A	1'44.337	1'44.337	2.209	0.213	138,808	14
18	46	S. **DI SORA**	FRA	Flembbo Leader Team	Kawasaki Ninja 400	B	1'44.422	1'44.422	2.294	0.085	138,695	16
19	15	M. **BASTIANELLI**	ITA	Prodina IRCOS Kawasaki	Kawasaki Ninja 400	A	1'44.466	1'44.466	2.338	0.044	138,636	12
20	97	M. **KAPPLER**	GER	Freudenberg KTM WorldSSP Team	KTM RC 390 R	B	1'44.571	1'44.571	2.443	0.105	138,497	15
21	14	E. **DE LA VEGA**	FRA	Team MHP Racing-Patrick Pons	Yamaha YZF-R3	A	1'44.592	1'44.592	2.464	0.021	138,469	13
22	35	F. **DE BRUIN**	NED	Team Trasimeno Yamaha	Yamaha YZF-R3	B	1'44.593	1'44.593	2.465	0.001	138,468	16
23	47	F. **HERNANDEZ MOYANO**	ESP	BCD Yamaha MS Racing	Yamaha YZF-R3	A	1'44.680	1'44.680	2.552	0.087	138,353	16
24	65	J. **FACCO**	ITA	Semakin Di Depan Biblion Motoxracing	Yamaha YZF-R3	B	1'44.923	1'44.923	2.795	0.243	138,033	13
25	44	T. **BRAMICH**	AUS	Carl Cox-RT Motorsports by SKM-Kawasaki	Kawasaki Ninja 400	B	1'45.010	1'45.010	2.882	0.087	137,918	15
26	3	M. **PEDENEAU**	FRA	Team MHP Racing-Patrick Pons	Yamaha YZF-R3	B	1'45.062	1'45.062	2.934	0.052	137,850	15
27	52	O. **KÖNIG**	CZE	ACCR Czech Talent Team - Willi Race	Kawasaki Ninja 400	A	1'45.065	1'45.065	2.937	0.003	137,846	6
28	27	F. **ROVELLI**	ITA	Kawasaki ParkinGO Team	Kawasaki Ninja 400	A	1'45.090	1'45.090	2.962	0.025	137,813	12
29	28	O. **BONOLI**	ITA	Team Trasimeno Yamaha	Yamaha YZF-R3	A	1'45.091	1'45.091	2.963	0.001	137,812	15
30	71	T. **EDWARDS**	AUS	Kawasaki ParkinGO Team	Kawasaki Ninja 400	A	1'45.196	1'45.196	3.068	0.105	137,674	6
31	39	J. **PEREZ GONZALEZ**	ESP	DS Junior Team	Kawasaki Ninja 400	B	1'45.280	1'45.280	3.152	0.084	137,565	16
32	85	K. **SABATUCCI**	ITA	Team Trasimeno Yamaha	Yamaha YZF-R3	A	1'45.316	1'45.316	3.188	0.036	137,518	15
33	13	D. **IOZZO**	RSA	Nutec - RT Motorsports by SKM - Kawasaki	Kawasaki Ninja 400	A	1'45.426	1'45.426	3.298	0.110	137,374	13
34	78	J. **FORAY**	FRA	Prodina IRCOS Kawasaki	Kawasaki Ninja 400	B	1'45.428	1'45.428	3.300	0.002	137,371	15
35	7	T. **KAWAKAMI**	BRA	BCD Yamaha MS Racing	Yamaha YZF-R3	A	1'45.479	1'45.479	3.351	0.051	137,305	13
36	61	Y. **OKAYA**	JPN	DS Junior Team	Kawasaki Ninja 400	A	1'45.525	1'45.525	3.397	0.046	137,245	15
37	66	D. **OTTEN**	NED	MTM Racing Team	Kawasaki Ninja 400	A	1'45.570	1'45.570	3.442	0.045	137,187	15
38	94	E. **MCGLINCHEY**	GBR	Flembbo Leader Team	Kawasaki Ninja 400	A	1'45.730	1'45.730	3.602	0.160	136,979	14
39	23	P. **GIACOMINI**	ITA	Kawasaki GP Project	Kawasaki Ninja 400	A	1'45.852	1'45.852	3.724	0.122	136,821	14
40	74	K. **VERWEY**	GBR	Team XG Racing	Kawasaki Ninja 400	A	1'45.937	1'45.937	3.809	0.085	136,711	14
41	84	K. **ALOISI**	ITA	DS Junior Team	Kawasaki Ninja 400	A	1'45.997	1'45.997	3.869	0.060	136,634	16
42	16	M. **LUNA BAYEN**	ESP	Kawasaki GP Project	Kawasaki Ninja 400	A	1'46.089	1'46.089	3.961	0.092	136,516	14
43	58	T. **FINOCCHIARO**	GBR	Transmec KTM Racing Junior Team	KTM RC 390 R	B	1'46.310	1'46.310	4.182	0.221	136,232	15
44	57	L. **LOI**	BEL	2R Racing Team	Kawasaki Ninja 400	A	1'46.365	1'46.365	4.237	0.055	136,161	12
45	77	V. **SCHWARZ**	CZE	ACCR Czech Talent Team - Willi Race	Kawasaki Ninja 400	B	1'46.813	1'46.813	4.685	0.448	135,590	16
46	12	R. **DORE**	FRA	Team MHP Racing-Patrick Pons	Yamaha YZF-R3	B	1'46.926	1'46.926	4.798	0.113	135,447	16
47	32	A. **PELIKANOVA**	CZE	Kawasaki GP Project	Kawasaki Ninja 400	B	1'47.199	1'47.199	5.071	0.273	135,102	16
48	33	K. **HARTMANN**	FRA	Team MHP Racing-Patrick Pons	Yamaha YZF-R3	A	1'47.237	1'47.237	5.109	0.038	135,054	13
49	76	L. **VERWEY**	GBR	Team XG Racing	Kawasaki Ninja 400	B	1'47.264	1'47.264	5.136	0.027	135,020	15
50	17	K. **MEUFFELS**	NED	Freudenberg KTM WorldSSP Team	KTM RC 390 R	A	1'47.349	1'47.349	5.221	0.085	134,913	4
51	93	A. **QUINET**	FRA	TGP Racing	Honda CBR500R	B	1'47.978	1'47.978	5.850	0.629	134,127	14
52	19	B. **MOLINA**	CHI	Terra e Moto	Yamaha YZF-R3	A	1'49.928	1'49.928	7.800	1.950	131,748	14
53	9	S. **NAUD**	FRA	2R Racing Team	Kawasaki Ninja 400	B	1'51.117	1'51.117	8.989	1.189	130,338	13
54	54	B. **SOFUOGLU**	TUR	Turkish Puccetti Racing by TSM	Kawasaki Ninja 400	B						0

05/07/2019

These data/results cannot be reproduced, stored and/or transmitted in whole or in part by any manner of electronic, mechanical, photocopying, recording, broadcasting or otherwise now known or herein after developed without the previous express consent by the copyright owner, except for reproduction in daily press and regular printed publications on sale to the public within 60 days of the event related to those data/results and always provided that copyright symbol appears together as follows below.
© DORNA WSBK ORGANIZATION Srl 2019

panta MEMBER OF MOL GROUP RACING FUEL
Official Fuel Supplier

PIRELLI
FICR PERUGIA TIMING
Official Tyre Supplier

TISSOT SWISS WATCHES SINCE 1853
Official Timekeeper