SUPERSPORT FIM WORLD CHAMPIONSHIP

6.4

WorldSSP

102/04

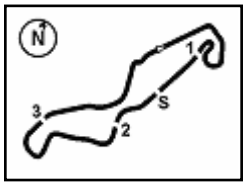

Motul Dutch Round, 12-14 April 2019

Chronological Analysis Race

TT Circuit Assen 4.542 m

Start at 12:15'44.279

1° 64 F. CARICASULO (1'38.682)

Lap	Seg.1	Seg.2	Seg.3	Seg.4	Lap Time	km/h	Local Time
1		15.223	28.510	23.349	1'45.332	**262,1**	12:17'29.611
2	33.060	15.088	**28.238**	22.844	1'39.230	260,9	12:19'08.841
3	32.603	15.137	28.288	**22.762**	1'38.790	261,5	12:20'47.631
4	32.566	15.174	28.516	23.009	1'39.265	260,9	12:22'26.896
5	32.676	15.138	28.626	22.814	1'39.254	260,2	12:24'06.150
6	32.457	15.144	28.487	22.961	1'39.049	255,9	12:25'45.199
7	32.521	15.209	28.382	22.981	1'39.093	255,9	12:27'24.292
8	**32.283**	15.123	28.424	22.978	1'38.808	254,1	12:29'03.100
9	32.472	15.149	28.390	22.898	1'38.909	256,5	12:30'42.009
10	32.530	15.221	28.338	22.911	1'39.000	256,5	12:32'21.009
11	32.425	15.141	28.317	22.844	1'38.727	252,9	12:33'59.736
12	32.516	15.082	28.476	22.790	1'38.864	255,3	12:35'38.600
13	32.482	15.269	28.457	22.809	1'39.017	250,0	12:37'17.617
14	32.524	15.204	28.608	22.860	1'39.196	257,1	12:38'56.813
15	32.483	15.129	28.563	22.784	1'38.959	256,5	12:40'35.772
16	32.374	15.062	28.392	22.857	1'38.685	257,8	12:42'14.457
17	32.352	15.176	28.469	**22.762**	1'38.759	254,7	12:43'53.216
18	32.329	**14.995**	28.480	22.878	**1'38.682**	258,4	12:45'31.898

Race Time 29'47.619

4° 16 J. CLUZEL (1'38.461)

Lap	Seg.1	Seg.2	Seg.3	Seg.4	Lap Time	km/h	Local Time
1		15.191	28.400	23.380	1'44.528	254,7	12:17'28.807
2	32.598	15.217	**28.252**	23.119	1'39.186	255,3	12:19'07.993
3	32.353	15.229	28.392	23.204	1'39.178	252,9	12:20'47.171
4	32.588	15.439	28.263	23.089	1'39.379	253,5	12:22'26.550
5	32.655	15.361	28.379	22.961	1'39.356	248,8	12:24'05.906
6	32.454	15.213	28.430	23.003	1'39.100	250,0	12:25'45.006
7	32.507	15.246	28.354	23.102	1'39.209	249,4	12:27'24.215
8	32.690	15.145	28.317	22.970	1'39.122	257,8	12:29'03.337
9	32.411	15.167	28.365	22.921	1'38.864	**260,9**	12:30'42.201
10	32.493	15.199	28.378	22.947	1'39.017	256,5	12:32'21.218
11	32.429	15.093	28.454	22.903	1'38.879	259,0	12:34'00.097
12	33.408	15.238	28.429	22.829	1'39.904	255,3	12:35'40.001
13	32.430	15.132	28.308	22.843	1'38.713	257,8	12:37'18.714
14	32.344	15.095	28.613	22.881	1'38.933	**260,9**	12:38'57.647
15	32.430	15.128	28.440	22.879	1'38.877	259,0	12:40'36.524
16	32.414	**15.062**	28.451	22.785	1'38.712	260,2	12:42'15.236
17	32.454	15.148	28.400	**22.779**	1'38.781	259,6	12:43'54.017
18	**32.273**	15.114	28.271	22.803	**1'38.461**	259,0	12:45'32.478

Race Time 29'48.199

2° 21 R. KRUMMENACHER (1'38.657)

Lap	Seg.1	Seg.2	Seg.3	Seg.4	Lap Time	km/h	Local Time
1		15.323	28.575	23.158	1'44.140	**254,7**	12:17'28.419
2	32.634	15.242	28.483	23.312	1'39.671	251,2	12:19'08.090
3	32.607	**15.092**	**28.305**	22.952	1'38.956	252,9	12:20'47.046
4	32.659	15.242	28.419	23.228	1'39.548	251,7	12:22'26.594
5	32.475	15.248	28.405	22.964	1'39.092	249,4	12:24'05.686
6	32.512	15.233	28.487	22.891	1'39.123	248,8	12:25'44.809
7	32.547	15.196	28.462	22.849	1'39.054	249,4	12:27'23.863
8	32.454	15.168	28.543	22.847	1'39.012	248,8	12:29'02.875
9	32.528	15.113	28.439	22.851	1'38.931	250,6	12:30'41.806
10	32.576	15.177	28.406	22.894	1'39.053	251,7	12:32'20.859
11	32.351	15.108	28.345	22.862	1'38.666	251,2	12:33'59.525
12	32.498	15.213	28.461	**22.766**	1'38.938	251,7	12:35'38.463
13	32.513	15.171	28.426	22.883	1'38.993	250,0	12:37'17.456
14	32.512	15.259	28.537	22.896	1'39.204	250,0	12:38'56.660
15	32.464	15.206	28.433	22.844	1'38.947	251,2	12:40'35.607
16	32.354	15.102	28.381	22.820	**1'38.657**	247,7	12:42'14.264
17	32.419	15.154	28.410	22.828	1'38.811	251,2	12:43'53.075
18	**32.270**	15.193	28.560	22.832	1'38.855	252,9	12:45'31.930

Race Time 29'47.651

5° 44 L. MAHIAS (1'38.417)

Lap	Seg.1	Seg.2	Seg.3	Seg.4	Lap Time	km/h	Local Time
1		15.203	28.441	23.518	1'45.194	255,9	12:17'29.473
2	32.809	15.166	28.259	**22.760**	1'38.994	250,6	12:19'08.467
3	32.694	15.482	28.431	22.868	1'39.475	254,7	12:20'47.942
4	32.610	15.127	28.301	23.524	1'39.562	253,5	12:22'27.504
5	32.621	15.062	28.381	22.966	1'39.030	254,1	12:24'06.534
6	32.884	15.445	28.528	22.974	1'39.831	251,2	12:25'46.365
7	**32.324**	15.084	28.333	22.838	1'38.579	251,7	12:27'24.944
8	32.516	15.079	28.434	22.858	1'38.887	254,1	12:29'03.831
9	32.959	15.087	28.377	23.008	1'39.431	254,7	12:30'43.262
10	32.393	**14.978**	**28.215**	22.831	**1'38.417**	253,5	12:32'21.679
11	32.653	15.044	28.346	22.868	1'38.911	256,5	12:34'00.590
12	32.768	14.997	28.430	22.779	1'38.974	255,9	12:35'39.564
13	32.450	15.100	28.356	22.950	1'38.856	252,9	12:37'18.420
14	32.390	15.167	28.401	22.800	1'38.758	**258,4**	12:38'57.178
15	32.636	15.106	28.388	22.948	1'39.078	253,5	12:40'36.256
16	32.443	15.018	28.495	22.845	1'38.801	255,9	12:42'15.057
17	32.503	15.353	28.498	22.838	1'39.192	255,3	12:43'54.249
18	32.395	15.054	28.430	23.047	1'38.926	251,2	12:45'33.175

Race Time 29'48.896

3° 36 T. GRADINGER (1'38.617)

Lap	Seg.1	Seg.2	Seg.3	Seg.4	Lap Time	km/h	Local Time
1		15.285	28.482	24.101	1'45.128	257,8	12:17'29.407
2	32.518	15.188	**28.136**	23.376	1'39.218	258,4	12:19'08.625
3	32.664	15.491	28.378	22.832	1'39.365	260,9	12:20'47.990
4	32.744	15.126	28.276	23.154	1'39.300	258,4	12:22'27.290
5	32.584	15.130	28.405	22.918	1'39.037	259,0	12:24'06.327
6	32.687	15.030	28.540	22.935	1'39.192	259,6	12:25'45.519
7	32.643	15.086	28.453	22.843	1'39.025	259,0	12:27'24.544
8	32.715	15.048	28.348	22.929	1'39.040	260,9	12:29'03.584
9	32.785	14.956	28.337	22.750	1'38.828	259,6	12:30'42.412
10	32.628	15.122	28.378	22.908	1'39.036	261,5	12:32'21.448
11	32.590	15.047	28.451	22.778	1'38.866	**262,1**	12:34'00.314
12	32.703	**14.955**	28.306	**22.680**	1'38.644	259,6	12:35'38.958
13	32.532	15.140	28.371	22.827	1'38.870	256,5	12:37'17.828
14	32.712	15.113	28.474	22.916	1'39.215	258,4	12:38'57.043
15	32.479	15.091	28.568	22.776	1'38.914	257,8	12:40'35.957
16	**32.440**	15.068	28.417	22.692	**1'38.617**	257,1	12:42'14.574
17	32.470	15.061	28.573	22.747	1'38.851	260,2	12:43'53.425
18	32.442	15.083	28.401	22.770	1'38.696	256,5	12:45'32.121

Race Time 29'47.842

6° 94 C. PEROLARI (1'38.883)

Lap	Seg.1	Seg.2	Seg.3	Seg.4	Lap Time	km/h	Local Time
1		15.260	28.347	23.872	1'45.313	255,3	12:17'29.592
2	32.926	15.162	28.788	22.958	1'39.834	**257,8**	12:19'09.426
3	**32.481**	15.283	28.499	22.829	1'39.092	253,5	12:20'48.518
4	32.546	15.229	28.728	23.045	1'39.548	251,7	12:22'28.066
5	32.552	**15.127**	**28.294**	22.949	1'38.922	256,5	12:24'06.988
6	32.651	15.390	28.533	23.074	1'39.648	255,9	12:25'46.636
7	32.514	15.174	28.647	23.190	1'39.525	255,3	12:27'26.161
8	32.748	15.297	28.488	22.966	1'39.499	252,3	12:29'05.660
9	32.714	15.266	28.363	**22.817**	1'39.160	252,9	12:30'44.820
10	32.518	15.158	28.328	22.879	**1'38.883**	251,7	12:32'23.703
11	32.559	15.270	28.528	23.407	1'39.764	255,3	12:34'03.467
12	32.851	15.477	28.722	23.262	1'40.312	245,5	12:35'43.779
13	32.689	15.435	28.619	23.392	1'40.135	246,6	12:37'23.914
14	32.827	15.469	28.866	23.395	1'40.557	248,3	12:39'04.471
15	32.725	15.365	28.566	23.317	1'39.973	251,2	12:40'44.444
16	32.699	15.509	28.811	23.519	1'40.538	248,8	12:42'24.982
17	32.936	15.469	28.637	23.363	1'40.405	250,0	12:44'05.387
18	32.888	15.574	28.624	23.173	1'40.259	251,7	12:45'45.646

Race Time 30'01.367

14/04/2019 P = Pits In/Out - C = Lap Time Cancelled

These data/results cannot be reproduced, stored and/or transmitted in whole or in part by any manner of electronic, mechanical, photocopying, recording, broadcasting or otherwise now known or herein after developed without the previous express consent by the copyright owner, except for reproduction in daily press and regular printed publications on sale to the public within 60 days of the event related to those data/results and always provided that copyright symbol appears together as follows below.
© DORNA WSBK ORGANIZATION Srl 2019

PIRELLI Official Tyre Supplier
TISSOT SWISS WATCHES SINCE 1853 Official Timekeeper

SUPERSPORT FIM WORLD CHAMPIONSHIP

6.4

WorldSSP

102/04

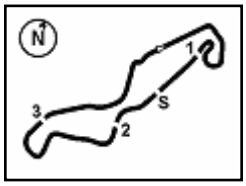

Motul Dutch Round, 12-14 April 2019

Chronological Analysis Race

TT Circuit Assen 4.542 m

Start at 12:15'44.279

7° 78 H. OKUBO (1'38.792)

Lap	Seg.1	Seg.2	Seg.3	Seg.4	Lap Time	km/h	Local Time
1		15.332	28.624	23.419	1'45.568	**259,6**	12:17'29.847
2	33.154	15.201	28.478	22.974	1'39.807	258,4	12:19'09.654
3	32.620	15.112	28.482	**22.876**	1'39.090	257,8	12:20'48.744
4	32.583	15.153	28.425	23.030	1'39.191	254,7	12:22'27.935
5	32.486	**15.094**	**28.269**	22.943	**1'38.792**	257,1	12:24'06.727
6	32.811	15.244	28.524	22.950	1'39.529	257,8	12:25'46.256
7	32.689	15.169	28.799	23.107	1'39.764	255,3	12:27'26.020
8	**32.465**	15.187	28.645	23.093	1'39.390	252,9	12:29'05.410
9	33.198	15.287	28.766	22.973	1'40.224	255,3	12:30'45.634
10	32.677	15.274	28.767	23.253	1'39.971	256,5	12:32'25.605
11	32.898	15.373	28.875	23.339	1'40.485	251,7	12:34'06.090
12	33.193	15.334	28.791	23.112	1'40.430	252,9	12:35'46.520
13	32.877	15.265	28.568	23.217	1'39.927	253,5	12:37'26.447
14	32.801	15.358	28.702	23.200	1'40.061	251,2	12:39'06.508
15	32.575	15.409	28.640	23.343	1'39.967	251,2	12:40'46.475
16	32.607	15.310	28.742	23.088	1'39.747	248,8	12:42'26.222
17	32.550	15.234	28.622	22.997	1'39.403	257,8	12:44'05.625
18	32.769	15.228	28.727	23.422	1'40.146	255,3	12:45'45.771

Race Time 30'01.492

10° 95 J. DANILO (1'39.620)

Lap	Seg.1	Seg.2	Seg.3	Seg.4	Lap Time	km/h	Local Time
1		15.739	28.878	23.251	1'46.754	255,3	12:17'31.033
2	32.840	15.364	28.508	23.369	1'40.081	**259,0**	12:19'11.114
3	32.598	**15.266**	28.677	**23.079**	**1'39.620**	256,5	12:20'50.734
4	32.759	15.453	28.548	23.132	1'39.892	254,1	12:22'30.626
5	32.801	15.393	28.646	23.324	1'40.164	254,7	12:24'10.790
6	32.645	15.420	28.701	23.269	1'40.035	251,7	12:25'50.825
7	32.739	15.456	28.840	23.414	1'40.449	252,3	12:27'31.274
8	**32.569**	15.395	28.659	23.136	1'39.759	251,7	12:29'11.033
9	32.938	15.436	28.893	23.178	1'40.445	253,5	12:30'51.478
10	32.579	15.361	28.858	23.149	1'39.947	253,5	12:32'31.425
11	32.625	15.315	28.646	23.174	1'39.760	255,3	12:34'11.185
12	32.879	15.403	28.591	23.237	1'40.110	254,7	12:35'51.295
13	32.835	15.361	**28.500**	23.431	1'40.127	254,7	12:37'31.422
14	32.818	15.344	28.543	23.423	1'40.128	254,1	12:39'11.550
15	32.839	15.457	28.596	23.495	1'40.387	251,7	12:40'51.937
16	32.703	15.496	28.946	23.695	1'40.840	251,2	12:42'32.777
17	32.845	15.391	29.005	23.357	1'40.598	252,3	12:44'13.375
18	32.614	15.445	28.586	23.510	1'40.155	252,3	12:45'53.530

Race Time 30'09.251

8° 32 I. VINALES (1'38.880)

Lap	Seg.1	Seg.2	Seg.3	Seg.4	Lap Time	km/h	Local Time
1		15.325	28.466	23.265	1'45.616	257,8	12:17'29.895
2	33.360	15.135	28.695	22.882	1'40.072	259,0	12:19'09.967
3	32.485	15.138	28.401	**22.856**	**1'38.880**	259,6	12:20'48.847
4	32.610	15.139	28.543	23.019	1'39.311	259,0	12:22'28.158
5	32.600	**15.122**	**28.369**	22.863	1'38.954	**261,5**	12:24'07.112
6	32.716	15.278	28.571	23.085	1'39.650	259,6	12:25'46.762
7	32.551	15.151	28.561	23.230	1'39.493	259,0	12:27'26.255
8	32.543	15.263	28.442	22.957	1'39.205	255,9	12:29'05.460
9	**32.345**	15.253	28.385	23.059	1'39.042	255,3	12:30'44.502
10	32.377	15.226	28.376	23.074	1'39.053	256,5	12:32'23.555
11	32.537	15.308	28.562	23.620	1'40.027	254,7	12:34'03.582
12	32.933	15.496	28.749	23.117	1'40.295	252,3	12:35'43.877
13	32.800	15.328	28.599	23.416	1'40.143	255,3	12:37'24.020
14	32.911	15.280	28.770	23.387	1'40.348	254,7	12:39'04.368
15	32.611	15.458	28.608	23.471	1'40.148	251,2	12:40'44.516
16	32.918	15.457	28.689	23.492	1'40.556	254,1	12:42'25.072
17	33.080	15.372	28.637	23.297	1'40.386	257,1	12:44'05.458
18	32.537	15.587	28.933	23.342	1'40.399	251,2	12:45'45.857

Race Time 30'01.578

11° 86 A. BADOVINI (1'39.477)

Lap	Seg.1	Seg.2	Seg.3	Seg.4	Lap Time	km/h	Local Time
1		15.679	28.924	23.396	1'47.202	249,4	12:17'31.481
2	33.380	15.459	28.741	22.953	1'40.533	252,3	12:19'12.014
3	32.846	**15.139**	28.472	23.100	1'39.557	**253,5**	12:20'51.571
4	33.123	15.561	28.600	23.018	1'40.302	248,8	12:22'31.873
5	32.602	15.293	**28.405**	23.177	**1'39.477**	249,4	12:24'11.350
6	32.625	15.341	28.517	23.157	1'39.640	248,8	12:25'50.990
7	32.888	15.369	28.731	23.363	1'40.351	249,4	12:27'31.341
8	32.722	15.363	28.584	23.119	1'39.788	249,4	12:29'11.129
9	32.753	15.525	28.699	**22.944**	1'39.921	249,4	12:30'51.050
10	**32.591**	15.344	28.761	23.079	1'39.775	252,3	12:32'30.825
11	32.924	15.317	28.607	23.079	1'39.927	251,7	12:34'10.752
12	32.673	15.432	28.833	23.129	1'40.067	248,8	12:35'50.819
13	32.634	15.414	28.572	23.362	1'39.982	248,3	12:37'30.801
14	32.821	15.462	28.724	23.341	1'40.348	247,1	12:39'11.149
15	32.773	15.585	28.853	23.677	1'40.888	246,6	12:40'52.037
16	32.893	15.444	28.783	23.769	1'40.889	248,3	12:42'32.926
17	33.093	15.351	28.836	23.284	1'40.564	252,9	12:44'13.490
18	33.022	15.418	28.674	23.356	1'40.470	250,0	12:45'53.960

Race Time 30'09.681

9° 30 G. VAN STRAALEN (1'39.756)

Lap	Seg.1	Seg.2	Seg.3	Seg.4	Lap Time	km/h	Local Time
1		15.311	28.717	23.100	1'45.859	**254,7**	12:17'30.138
2	33.233	15.318	28.708	**23.019**	1'40.278	252,3	12:19'10.416
3	32.810	15.318	28.817	23.162	1'40.107	250,6	12:20'50.523
4	32.684	15.434	28.526	23.112	**1'39.756**	247,7	12:22'30.279
5	32.819	15.396	28.598	23.123	1'39.936	246,6	12:24'10.215
6	32.733	15.465	28.685	23.327	1'40.210	244,3	12:25'50.425
7	32.790	15.493	28.896	23.084	1'40.263	244,9	12:27'30.688
8	32.710	15.442	28.572	23.268	1'39.992	243,2	12:29'10.680
9	32.755	15.490	28.568	23.116	1'39.929	244,9	12:30'50.609
10	32.754	15.418	28.733	23.213	1'40.118	246,6	12:32'30.727
11	32.744	15.375	28.547	23.248	1'39.914	247,1	12:34'10.641
12	33.182	15.374	28.730	23.146	1'40.432	247,1	12:35'51.073
13	32.816	15.353	**28.447**	23.484	1'40.100	247,7	12:37'31.173
14	32.769	15.368	29.036	23.188	1'40.361	249,4	12:39'11.534
15	33.002	15.442	29.116	23.136	1'40.696	250,6	12:40'52.230
16	32.891	15.385	28.713	23.467	1'40.456	251,7	12:42'32.686
17	33.048	**15.269**	28.675	23.134	1'40.126	254,1	12:44'12.812
18	**32.661**	15.442	28.605	23.162	1'39.870	247,7	12:45'52.682

Race Time 30'08.403

12° 56 P. SEBESTYEN (1'39.822)

Lap	Seg.1	Seg.2	Seg.3	Seg.4	Lap Time	km/h	Local Time
1		15.654	29.056	23.208	1'47.646	255,3	12:17'31.925
2	33.255	15.333	28.918	**23.001**	1'40.507	**257,1**	12:19'12.432
3	32.941	**15.226**	28.637	23.236	1'40.040	**257,1**	12:20'52.472
4	32.974	15.399	28.627	23.454	1'40.454	254,7	12:22'32.926
5	33.036	15.406	**28.557**	23.330	1'40.329	254,1	12:24'13.255
6	32.936	15.379	28.625	23.186	1'40.126	252,3	12:25'53.381
7	33.134	15.452	28.748	23.206	1'40.540	251,2	12:27'33.921
8	**32.694**	15.356	28.700	23.072	**1'39.822**	250,0	12:29'13.743
9	32.900	15.286	28.679	23.075	1'39.940	252,3	12:30'53.683
10	32.968	15.369	28.740	23.273	1'40.350	251,7	12:32'34.033
11	32.914	15.340	28.769	23.236	1'40.259	250,6	12:34'14.292
12	32.829	15.335	28.956	23.259	1'40.379	249,4	12:35'54.671
13	33.069	15.398	28.850	23.620	1'40.937	249,4	12:37'35.608
14	33.020	15.395	28.727	23.349	1'40.491	248,8	12:39'16.099
15	33.047	15.347	28.704	23.297	1'40.395	248,3	12:40'56.494
16	32.839	15.316	28.752	23.329	1'40.236	250,6	12:42'36.730
17	33.019	15.452	28.910	23.437	1'40.818	251,7	12:44'17.548
18	32.910	15.467	28.821	23.418	1'40.616	251,2	12:45'58.164

Race Time 30'13.885

14/04/2019 P = Pits In/Out - C = Lap Time Cancelled

These data/results cannot be reproduced, stored and/or transmitted in whole or in part by any manner of electronic, mechanical, photocopying, recording, broadcasting or otherwise now known or herein after developed without the previous express consent by the copyright owner, except for reproduction in daily press and regular printed publications on sale to the public within 60 days of the event related to those data/results and always provided that copyright symbol appears together as follows below.
© DORNA WSBK ORGANIZATION Srl 2019

PIRELLI Official Tyre Supplier

TISSOT SWISS WATCHES SINCE 1853 Official Timekeeper

SUPERSPORT FIM WORLD CHAMPIONSHIP

6.4

WorldSSP

102/04

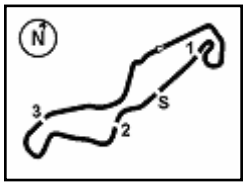

Motul Dutch Round, 12-14 April 2019

Chronological Analysis Race

TT Circuit Assen 4.542 m

Start at 12:15'44.279

13° 84 L. CRESSON (1'39.819)

Lap	Seg.1	Seg.2	Seg.3	Seg.4	Lap Time	km/h	Local Time
1		15.497	29.216	23.067	1'47.330	260,9	12:17'31.609
2	33.384	15.166	29.035	**22.960**	1'40.545	261,5	12:19'12.154
3	32.971	**15.097**	28.703	23.048	**1'39.819**	**262,1**	12:20'51.973
4	33.094	15.544	**28.636**	23.263	1'40.537	252,9	12:22'32.510
5	33.100	15.205	28.769	23.047	1'40.121	259,0	12:24'12.631
6	32.887	15.277	28.877	22.996	1'40.037	255,3	12:25'52.668
7	32.909	15.295	29.024	23.060	1'40.288	253,5	12:27'32.956
8	**32.746**	15.369	28.966	23.266	1'40.347	255,3	12:29'13.303
9	32.842	15.368	28.842	23.171	1'40.223	255,3	12:30'53.526
10	33.217	15.459	28.748	23.230	1'40.654	247,7	12:32'34.180
11	33.021	15.294	28.871	23.063	1'40.249	257,8	12:34'14.429
12	33.010	15.247	28.868	23.196	1'40.321	255,9	12:35'54.750
13	33.731	15.423	28.861	23.240	1'41.255	255,9	12:37'36.005
14	32.915	15.344	28.969	23.497	1'40.725	255,9	12:39'16.730
15	33.147	15.308	28.916	23.207	1'40.578	256,5	12:40'57.308
16	33.123	15.234	28.910	23.205	1'40.472	258,4	12:42'37.780
17	33.130	15.356	29.025	23.254	1'40.765	257,1	12:44'18.545
18	32.969	15.681	29.052	23.435	1'41.137	257,8	12:45'59.682

Race Time 30'15.403

16° 77 W. TESSELS (1'39.906)

Lap	Seg.1	Seg.2	Seg.3	Seg.4	Lap Time	km/h	Local Time
1		15.914	28.830	23.332	1'47.892	**248,3**	12:17'32.171
2	33.329	15.585	28.707	23.288	1'40.909	247,1	12:19'13.080
3	33.087	**15.380**	**28.467**	**22.972**	**1'39.906**	246,0	12:20'52.986
4	33.167	15.560	28.492	23.164	1'40.383	244,3	12:22'33.369
5	33.190	15.488	28.575	23.187	1'40.440	243,8	12:24'13.809
6	33.072	15.432	28.584	23.089	1'40.177	242,7	12:25'53.986
7	33.077	15.496	28.648	23.021	1'40.242	242,7	12:27'34.228
8	33.085	15.516	28.688	23.115	1'40.404	243,2	12:29'14.632
9	**33.034**	15.492	28.661	23.117	1'40.304	243,2	12:30'54.936
10	33.156	15.676	28.944	23.351	1'41.127	244,9	12:32'36.063
11	33.253	15.449	28.585	23.245	1'40.532	244,9	12:34'16.595
12	33.472	15.522	28.856	23.233	1'41.083	243,2	12:35'57.678
13	33.270	15.609	28.764	23.519	1'41.162	240,0	12:37'38.840
14	33.196	15.685	28.848	23.463	1'41.192	240,0	12:39'20.032
15	33.709	15.606	28.865	23.453	1'41.633	239,5	12:41'01.665
16	33.536	15.645	28.855	23.543	1'41.579	241,6	12:42'43.244
17	33.472	15.671	28.952	23.671	1'41.766	241,6	12:44'25.010
18	33.677	15.934	29.042	23.619	1'42.272	241,1	12:46'07.282

Race Time 30'23.003

14° 47 R. HARTOG (1'40.174)

Lap	Seg.1	Seg.2	Seg.3	Seg.4	Lap Time	km/h	Local Time
1		15.390	28.908	23.190	1'46.319	**256,5**	12:17'30.598
2	33.076	15.271	**28.574**	23.253	**1'40.174**	**256,5**	12:19'10.772
3	33.315	**15.245**	28.918	23.133	1'40.611	254,7	12:20'51.383
4	33.285	15.393	28.917	23.248	1'40.843	251,2	12:22'32.226
5	33.208	15.607	28.722	23.179	1'40.716	250,0	12:24'12.942
6	32.992	15.309	28.747	23.161	1'40.209	250,0	12:25'53.151
7	33.076	15.355	29.074	23.138	1'40.643	248,3	12:27'33.794
8	33.230	15.340	28.782	23.066	1'40.418	250,0	12:29'14.212
9	32.973	15.299	28.864	23.272	1'40.408	252,9	12:30'54.620
10	33.493	15.514	28.983	23.181	1'41.171	250,6	12:32'35.791
11	33.255	15.296	28.833	23.190	1'40.574	251,2	12:34'16.365
12	**32.924**	15.343	29.035	23.299	1'40.601	250,6	12:35'56.966
13	33.140	15.368	28.858	23.726	1'41.092	250,0	12:37'38.058
14	33.090	15.321	28.846	23.169	1'40.426	250,6	12:39'18.484
15	33.213	15.310	28.998	**23.036**	1'40.557	251,7	12:40'59.041
16	33.280	15.301	28.883	23.417	1'40.881	251,2	12:42'39.922
17	32.978	15.266	29.047	23.363	1'40.654	252,9	12:44'20.576
18	32.938	15.494	28.876	23.388	1'40.696	252,3	12:46'01.272

Race Time 30'16.993

17° 74 J. VAN SIKKELERUS (1'39.949)

Lap	Seg.1	Seg.2	Seg.3	Seg.4	Lap Time	km/h	Local Time
1		15.661	29.178	23.319	1'48.043	253,5	12:17'32.322
2	33.295	15.313	28.762	23.161	1'40.531	254,7	12:19'12.853
3	**32.921**	**15.261**	28.677	23.090	**1'39.949**	**255,3**	12:20'52.802
4	32.955	15.334	**28.642**	23.281	1'40.212	254,7	12:22'33.014
5	33.145	15.411	28.707	23.091	1'40.354	254,1	12:24'13.368
6	33.105	15.280	28.803	**22.975**	1'40.163	252,3	12:25'53.531
7	33.101	15.484	28.900	24.276	1'41.761	251,7	12:27'35.292
8	33.080	15.330	28.943	23.768	1'41.121	250,0	12:29'16.413
9	33.367	15.370	29.192	23.515	1'41.444	250,0	12:30'57.857
10	33.424	15.436	28.893	23.328	1'41.081	250,0	12:32'38.938
11	33.255	15.326	28.927	23.347	1'40.855	250,6	12:34'19.793
12	33.160	15.536	28.898	23.635	1'41.229	247,7	12:36'01.022
13	33.222	15.492	28.906	23.750	1'41.370	247,1	12:37'42.392
14	33.267	15.473	29.037	23.716	1'41.493	247,7	12:39'23.885
15	33.423	15.513	28.905	23.532	1'41.373	247,1	12:41'05.258
16	33.263	15.446	29.002	23.489	1'41.200	249,4	12:42'46.458
17	33.350	15.514	29.123	23.535	1'41.522	252,3	12:44'27.980
18	33.499	15.656	28.998	23.701	1'41.854	250,6	12:46'09.834

Race Time 30'25.555

15° 22 F. FULIGNI (1'39.653)

Lap	Seg.1	Seg.2	Seg.3	Seg.4	Lap Time	km/h	Local Time
1		16.047	29.179	23.541	1'49.053	246,0	12:17'33.332
2	33.343	15.329	28.966	23.270	1'40.908	**259,0**	12:19'14.240
3	32.910	15.412	28.960	23.185	1'40.467	257,8	12:20'54.707
4	32.945	15.660	28.772	23.120	1'40.497	248,3	12:22'35.204
5	32.836	15.322	28.754	23.085	1'39.997	253,5	12:24'15.201
6	32.861	15.230	28.813	**22.968**	1'39.872	252,9	12:25'55.073
7	32.792	15.590	29.046	23.079	1'40.507	246,0	12:27'35.580
8	33.139	15.244	28.782	23.736	1'40.901	255,3	12:29'16.481
9	33.512	15.199	28.895	23.025	1'40.631	255,3	12:30'57.112
10	32.720	15.223	28.952	23.106	1'40.001	255,9	12:32'37.113
11	**32.651**	**15.198**	28.767	23.037	**1'39.653**	255,9	12:34'16.766
12	32.703	15.312	29.070	23.403	1'40.488	253,5	12:35'57.254
13	33.017	15.364	28.800	23.554	1'40.735	255,9	12:37'37.989
14	32.791	15.262	29.000	23.344	1'40.397	252,3	12:39'18.386
15	33.061	15.423	28.909	23.138	1'40.531	249,4	12:40'58.917
16	33.233	15.336	28.879	23.593	1'41.041	252,9	12:42'39.958
17	33.453	15.248	28.903	23.318	1'40.922	257,8	12:44'20.880
18	32.948	15.430	**28.750**	23.656	1'40.784	256,5	12:46'01.664

Race Time 30'17.385

18° 4 C. STANGE (1'40.455)

Lap	Seg.1	Seg.2	Seg.3	Seg.4	Lap Time	km/h	Local Time
1		15.701	29.192	23.281	1'48.345	**254,7**	12:17'32.624
2	34.371	15.410	28.712	23.452	1'41.945	252,9	12:19'14.569
3	33.226	**15.312**	**28.667**	**23.250**	**1'40.455**	251,7	12:20'55.024
4	33.222	15.600	28.827	23.381	1'41.030	250,0	12:22'36.054
5	33.160	15.586	28.789	23.429	1'40.964	245,5	12:24'17.018
6	33.379	15.600	28.882	23.568	1'41.429	240,5	12:25'58.447
7	33.372	15.742	28.953	23.500	1'41.567	240,5	12:27'40.014
8	33.337	15.678	29.054	23.519	1'41.588	242,2	12:29'21.602
9	33.372	15.591	28.984	23.473	1'41.420	244,3	12:31'03.022
10	33.320	15.673	29.022	23.539	1'41.554	246,0	12:32'44.576
11	33.310	15.560	28.998	23.586	1'41.454	244,3	12:34'26.030
12	33.181	15.729	29.394	23.626	1'41.930	244,3	12:36'07.960
13	33.328	15.653	28.989	23.733	1'41.703	243,2	12:37'49.663
14	33.989	15.721	29.001	23.475	1'42.186	243,2	12:39'31.849
15	33.170	15.510	28.831	23.614	1'41.125	247,7	12:41'12.974
16	33.273	15.589	29.006	23.539	1'41.407	244,9	12:42'54.381
17	**33.154**	15.761	29.221	23.719	1'41.855	246,0	12:44'36.236
18	33.283	15.622	29.041	23.397	1'41.343	246,0	12:46'17.579

Race Time 30'33.300

14/04/2019 P = Pits In/Out - C = Lap Time Cancelled

These data/results cannot be reproduced, stored and/or transmitted in whole or in part by any manner of electronic, mechanical, photocopying, recording, broadcasting or otherwise now known or herein after developed without the previous express consent by the copyright owner, except for reproduction in daily press and regular printed publications on sale to the public within 60 days of the event related to those data/results and always provided that copyright symbol appears together as follows below.
© DORNA WSBK ORGANIZATION Srl 2019

PIRELLI Official Tyre Supplier
TISSOT SWISS WATCHES SINCE 1853 Official Timekeeper

SUPERSPORT FIM WORLD CHAMPIONSHIP

6.4

WorldSSP

102/04

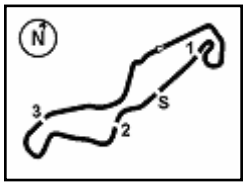

Motul Dutch Round, 12-14 April 2019

Chronological Analysis Race

TT Circuit Assen 4.542 m

Start at 12:15'44.279

19° — 6 M. HERRERA (1'41.120)

Lap	Seg.1	Seg.2	Seg.3	Seg.4	Lap Time	km/h	Local Time
1		16.031	29.228	**23.511**	1'48.830	255,9	12:17'33.109
2	33.280	**15.381**	28.957	23.662	1'41.280	**258,4**	12:19'14.389
3	33.550	15.533	28.732	23.590	1'41.405	247,1	12:20'55.794
4	**33.113**	15.582	**28.717**	23.708	**1'41.120**	254,7	12:22'36.914
5	33.329	15.703	28.990	23.839	1'41.861	251,2	12:24'18.775
6	33.249	15.705	28.980	23.887	1'41.821	250,0	12:26'00.596
7	33.201	15.803	29.022	23.799	1'41.825	248,3	12:27'42.421
8	33.324	15.818	28.858	23.790	1'41.790	248,8	12:29'24.211
9	33.336	15.662	28.964	23.742	1'41.704	250,6	12:31'05.915
10	33.205	15.718	28.943	23.656	1'41.522	251,7	12:32'47.437
11	33.324	15.664	29.062	23.703	1'41.753	250,6	12:34'29.190
12	33.348	15.652	29.229	23.738	1'41.967	250,6	12:36'11.157
13	33.383	15.777	29.151	24.194	1'42.505	250,0	12:37'53.662
14	33.761	15.834	29.367	23.892	1'42.854	248,8	12:39'36.516
15	33.498	15.765	29.190	24.125	1'42.578	248,8	12:41'19.094
16	33.727	15.814	29.287	23.977	1'42.805	251,7	12:43'01.899
17	33.620	15.892	29.244	23.897	1'42.653	251,2	12:44'44.552
18	33.557	15.944	29.229	23.851	1'42.581	251,2	12:46'27.133

Race Time 30'42.854

20° — 15 A. COPPOLA (1'41.738)

Lap	Seg.1	Seg.2	Seg.3	Seg.4	Lap Time	km/h	Local Time
1		15.901	29.427	23.918	1'49.829	**253,5**	12:17'34.108
2	33.522	15.619	**28.920**	**23.677**	**1'41.738**	251,7	12:19'15.846
3	**33.278**	**15.592**	29.139	23.854	1'41.863	251,2	12:20'57.709
4	33.428	15.752	29.004	23.884	1'42.068	247,7	12:22'39.777
5	33.619	15.810	28.955	23.911	1'42.295	246,0	12:24'22.072
6	33.437	15.829	29.160	23.973	1'42.399	244,3	12:26'04.471
7	33.560	15.896	29.245	23.931	1'42.632	242,7	12:27'47.103
8	33.387	15.791	29.266	24.096	1'42.540	243,2	12:29'29.643
9	33.524	15.766	29.277	24.252	1'42.819	244,9	12:31'12.462
10	33.701	16.060	29.510	24.250	1'43.521	243,8	12:32'55.983
11	33.645	15.941	29.264	24.377	1'43.227	244,3	12:34'39.210
12	33.696	15.938	29.212	24.323	1'43.169	244,9	12:36'22.379
13	34.137	16.064	29.629	24.385	1'44.215	244,3	12:38'06.594
14	33.859	15.936	29.356	24.322	1'43.473	243,8	12:39'50.067
15	33.647	15.907	29.595	24.358	1'43.507	243,2	12:41'33.574
16	33.843	15.904	29.481	24.606	1'43.834	246,6	12:43'17.408
17	33.899	15.948	29.463	24.407	1'43.717	247,1	12:45'01.125
18	33.722	15.855	29.433	24.352	1'43.362	245,5	12:46'44.487

Race Time 31'00.208

RET — 38 H. SOOMER (1'39.035)

Lap	Seg.1	Seg.2	Seg.3	Seg.4	Lap Time	km/h	Local Time
1		15.367	28.443	23.793	1'45.080	253,5	12:17'29.359
2	33.060	15.249	29.324	23.730	1'41.363	**254,7**	12:19'10.722
3	32.782	**15.154**	28.505	**22.807**	1'39.248	252,9	12:20'49.970
4	32.439	15.398	**28.323**	22.875	**1'39.035**	250,0	12:22'29.005
5	32.468	15.481	28.829	23.145	1'39.923	251,7	12:24'08.928
6	32.494	15.313	28.490	23.044	1'39.341	248,8	12:25'48.269
7	32.855	15.370	28.623	23.051	1'39.899	248,3	12:27'28.168
8	**32.257**	15.272	28.601	22.987	1'39.117	249,4	12:29'07.285
9	32.378	15.287	28.636	22.926	1'39.227	251,7	12:30'46.512
10	32.392	15.281	28.685	22.955	1'39.313	254,1	12:32'25.825
11	32.875	15.319	28.840	23.214	1'40.248	253,5	12:34'06.073
12	32.833	15.326	28.739	23.144	1'40.042	248,8	12:35'46.115
13	32.621	15.339	28.578	45.564	2'02.102	250,0	12:37'48.217
14	34.936	15.755	29.168	23.665	1'43.524	246,0	12:39'31.741
15	33.021	15.558	28.942	23.608	1'41.129	247,1	12:41'12.870
16	35.523	17.127	30.186	40.551	2'03.387P	217,3	12:43'16.257

Race Time 27'31.978

RET — 3 R. DE ROSA (1'38.711)

Lap	Seg.1	Seg.2	Seg.3	Seg.4	Lap Time	km/h	Local Time
1		15.351	28.684	23.458	1'44.382	251,2	12:17'28.661
2	32.689	15.413	28.426	23.155	1'39.683	255,3	12:19'08.344
3	32.617	15.082	**28.364**	22.983	1'39.046	256,5	12:20'47.390
4	32.620	15.261	28.515	23.039	1'39.435	256,5	12:22'26.825
5	32.624	15.168	28.583	22.864	1'39.239	**259,0**	12:24'06.064
6	32.802	15.082	28.456	23.003	1'39.343	257,8	12:25'45.407
7	32.529	15.161	28.487	22.884	1'39.061	256,5	12:27'24.468
8	32.615	15.088	28.425	23.054	1'39.182	258,4	12:29'03.650
9	**32.478**	15.043	28.440	**22.750**	**1'38.711**	256,5	12:30'42.361
10	32.559	15.105	28.410	22.951	1'39.025	**259,0**	12:32'21.386
11	**32.478**	15.065	28.434	22.839	1'38.816	256,5	12:34'00.202
12	32.605	**15.042**	1'00.241	26.182	2'14.070	255,9	12:36'14.272
13	37.716	18.122	34.441	37.548	2'07.827P	203,4	12:38'22.099

Race Time 22'37.820

RET — 11 K. SMITH (1'40.200)

Lap	Seg.1	Seg.2	Seg.3	Seg.4	Lap Time	km/h	Local Time
1		15.555	28.855	23.423	1'47.118	**257,1**	12:17'31.397
2	32.947	15.313	28.582	23.358	**1'40.200**	251,7	12:19'11.597
3	**32.860**	**15.262**	28.614	23.476	1'40.212	255,3	12:20'51.809
4	32.952	15.767	**28.524**	**23.254**	1'40.497	244,9	12:22'32.306

Race Time 6'48.027

RET — 43 D. RUBIN (1'40.484)

Lap	Seg.1	Seg.2	Seg.3	Seg.4	Lap Time	km/h	Local Time
1		15.904	29.132	23.273	1'48.508	251,7	12:17'32.787
2	33.194	15.417	28.735	**23.242**	1'40.588	**254,1**	12:19'13.375
3	**33.137**	**15.348**	**28.686**	23.313	**1'40.484**	251,7	12:20'53.859
4	33.748	23.530	31.225	35.185	2'03.688P	234,3	12:22'57.547

Race Time 7'13.268

RET — 48 X. NAVAND (1'42.327)

Lap	Seg.1	Seg.2	Seg.3	Seg.4	Lap Time	km/h	Local Time
1		16.024	29.515	**23.820**	1'50.453	**244,9**	12:17'34.732
2	33.867	15.861	29.180	23.969	1'42.877	243,8	12:19'17.609
3	**33.676**	**15.702**	**29.121**	23.828	**1'42.327**	241,1	12:20'59.936

Race Time 5'15.657

14/04/2019 P = Pits In/Out - C = Lap Time Cancelled

These data/results cannot be reproduced, stored and/or transmitted in whole or in part by any manner of electronic, mechanical, photocopying, recording, broadcasting or otherwise now known or herein after developed without the previous express consent by the copyright owner, except for reproduction in daily press and regular printed publications on sale to the public within 60 days of the event related to those data/results and always provided that copyright symbol appears together as follows below.
© DORNA WSBK ORGANIZATION Srl 2019

PIRELLI Official Tyre Supplier
TISSOT SWISS WATCHES SINCE 1853 Official Timekeeper