SUPERSPORT FIM WORLD CHAMPIONSHIP

6.4

WorldSSP
102/02

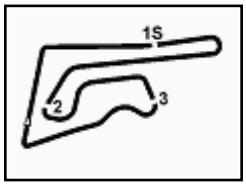

Pirelli Thai Round, 15-17 March 2019

World Supersport - Chronological Analysis Race

Buriram 4.554 m

Start at 14:15'57.161

1° 16 J. CLUZEL (1'38.185)

Lap	Seg.1	Seg.2	Seg.3	Seg.4	Lap Time	km/h	Local Time
1		28.757	22.411	26.174	1'39.872	255,3	14:17'37.033
2	21.471	28.541	22.285	26.257	1'38.554	256,5	14:19'15.587
3	21.406	28.454	22.232	26.190	1'38.282	257,8	14:20'53.869
4	21.346	28.579	22.230	26.203	1'38.358	257,8	14:22'32.227
5	21.356	28.554	22.208	26.163	1'38.281	259,0	14:24'10.508
6	21.431	28.620	**22.201**	26.194	1'38.446	259,0	14:25'48.954
7	21.307	28.621	22.213	26.267	1'38.408	259,0	14:27'27.362
8	21.378	28.577	22.271	26.201	1'38.427	257,8	14:29'05.789
9	21.310	28.608	22.323	26.143	1'38.384	258,4	14:30'44.173
10	21.404	28.814	22.326	26.222	1'38.766	255,3	14:32'22.939
11	**21.254**	28.452	22.254	26.225	**1'38.185**	**263,4**	14:34'01.124
12	21.316	28.728	22.234	26.115	1'38.393	258,4	14:35'39.517
13	21.310	28.504	22.327	26.167	1'38.308	257,1	14:37'17.825
14	21.306	28.564	22.433	26.319	1'38.622	258,4	14:38'56.447
15	21.376	28.413	22.283	26.178	1'38.250	257,8	14:40'34.697
16	21.344	28.622	22.336	**26.096**	1'38.398	258,4	14:42'13.095
17	21.322	**28.401**	22.411	26.173	1'38.307	258,4	14:43'51.402

Race Time 27'54.241

2° 21 R. KRUMMENACHER (1'37.852)

Lap	Seg.1	Seg.2	Seg.3	Seg.4	Lap Time	km/h	Local Time
1		29.724	22.512	26.071	1'41.720	255,9	14:17'38.881
2	21.358	28.895	22.149	**25.966**	1'38.368	264,1	14:19'17.249
3	21.288	28.931	22.096	26.168	1'38.483	266,7	14:20'55.732
4	21.245	28.947	22.130	26.053	1'38.375	267,3	14:22'34.107
5	**21.128**	28.824	22.081	26.445	1'38.478	**268,0**	14:24'12.585
6	21.552	28.563	22.286	26.130	1'38.531	262,8	14:25'51.116
7	21.376	28.848	22.193	26.112	1'38.529	266,7	14:27'29.645
8	21.230	28.545	22.710	26.125	1'38.610	265,4	14:29'08.255
9	21.411	28.470	22.055	26.529	1'38.465	260,9	14:30'46.720
10	21.527	28.426	22.147	26.098	1'38.198	260,9	14:32'24.918
11	21.426	28.472	**22.047**	26.026	1'37.971	261,5	14:34'02.889
12	21.330	28.494	22.106	26.154	1'38.084	262,8	14:35'40.973
13	21.289	**28.354**	22.076	26.133	**1'37.852**	267,3	14:37'18.825
14	21.232	28.453	22.064	26.586	1'38.335	267,3	14:38'57.160
15	21.262	28.359	22.176	26.163	1'37.960	267,3	14:40'35.120
16	21.363	28.468	22.230	26.392	1'38.453	262,1	14:42'13.573
17	21.404	28.900	22.179	26.285	1'38.768	260,2	14:43'52.341

Race Time 27'55.180

3° 64 F. CARICASULO (1'38.194)

Lap	Seg.1	Seg.2	Seg.3	Seg.4	Lap Time	km/h	Local Time
1		28.869	**22.132**	26.335	1'40.317	259,0	14:17'37.478
2	21.380	28.602	22.133	26.185	1'38.300	262,8	14:19'15.778
3	21.347	28.547	22.262	26.203	1'38.359	266,0	14:20'54.137
4	21.214	28.718	22.168	26.233	1'38.333	267,3	14:22'32.470
5	21.249	28.671	22.190	**26.093**	1'38.203	266,7	14:24'10.673
6	21.281	28.931	22.238	26.184	1'38.634	266,7	14:25'49.307
7	21.241	28.739	22.157	26.269	1'38.406	266,7	14:27'27.713
8	21.214	28.556	22.342	26.154	1'38.266	**270,7**	14:29'05.979
9	21.212	28.709	22.265	26.201	1'38.387	267,3	14:30'44.366
10	21.194	28.693	22.270	26.155	1'38.312	269,3	14:32'22.678
11	21.370	28.695	22.331	26.174	1'38.570	260,9	14:34'01.248
12	21.212	28.573	22.713	26.247	1'38.745	268,0	14:35'39.993
13	21.504	**28.340**	22.227	26.123	**1'38.194**	264,7	14:37'18.187
14	21.257	28.408	22.445	26.267	1'38.377	264,1	14:38'56.564
15	21.329	28.535	22.238	26.231	1'38.333	267,3	14:40'34.897
16	21.154	28.495	22.606	26.702	1'38.957	267,3	14:42'13.854
17	**21.149**	28.986	22.582	26.327	1'39.044	266,0	14:43'52.898

Race Time 27'55.737

4° 32 I. VINALES (1'38.195)

Lap	Seg.1	Seg.2	Seg.3	Seg.4	Lap Time	km/h	Local Time
1		29.172	22.302	**25.965**	1'40.643	252,9	14:17'37.804
2	21.326	28.660	**21.982**	26.261	1'38.229	262,1	14:19'16.033
3	21.286	28.595	22.117	26.263	1'38.261	262,8	14:20'54.294
4	**21.093**	28.802	22.137	26.311	1'38.343	263,4	14:22'32.637
5	21.159	28.777	22.100	26.159	**1'38.195**	**266,0**	14:24'10.832
6	21.257	28.651	22.119	26.191	1'38.218	264,1	14:25'49.050
7	21.354	28.742	22.070	26.308	1'38.474	262,8	14:27'27.524
8	21.367	28.804	22.222	26.228	1'38.621	260,2	14:29'06.145
9	21.314	28.603	22.250	26.237	1'38.404	262,1	14:30'44.549
10	21.224	28.802	22.257	26.243	1'38.526	264,1	14:32'23.075
11	21.199	28.752	22.181	26.229	1'38.361	265,4	14:34'01.436
12	21.151	28.774	22.198	26.409	1'38.532	263,4	14:35'39.968
13	21.552	28.756	22.094	26.276	1'38.678	262,8	14:37'18.646
14	21.304	28.708	22.124	26.322	1'38.458	260,9	14:38'57.104
15	21.321	28.640	22.136	26.236	1'38.333	260,2	14:40'35.437
16	21.299	**28.582**	22.270	26.404	1'38.555	262,8	14:42'13.992
17	21.198	28.964	22.370	26.450	1'38.982	264,1	14:43'52.974

Race Time 27'55.813

5° 3 R. DE ROSA (1'38.166)

Lap	Seg.1	Seg.2	Seg.3	Seg.4	Lap Time	km/h	Local Time
1		29.394	22.163	26.146	1'40.982	258,4	14:17'38.143
2	21.386	28.722	22.159	26.163	1'38.430	262,1	14:19'16.573
3	21.761	28.949	22.013	26.138	1'38.861	266,7	14:20'55.434
4	21.459	28.915	**21.964**	**26.020**	1'38.358	264,1	14:22'33.792
5	21.344	29.047	22.062	26.581	1'39.034	265,4	14:24'12.826
6	21.493	28.774	22.036	26.186	1'38.489	264,7	14:25'51.315
7	**21.223**	28.958	22.139	26.204	1'38.524	264,7	14:27'29.839
8	21.326	28.716	22.377	26.228	1'38.647	263,4	14:29'08.486
9	21.371	29.031	22.374	26.241	1'39.017	**267,3**	14:30'47.503
10	21.433	28.609	22.087	26.062	1'38.191	262,1	14:32'25.694
11	21.394	28.604	22.182	26.132	1'38.312	262,1	14:34'04.006
12	21.452	28.611	22.049	26.054	**1'38.166**	260,9	14:35'42.172
13	21.404	28.584	22.087	26.154	1'38.229	260,2	14:37'20.401
14	21.568	**28.446**	22.064	26.103	1'38.181	260,2	14:38'58.582
15	21.427	28.629	22.129	26.198	1'38.383	262,8	14:40'36.965
16	21.414	28.536	22.111	26.268	1'38.329	260,9	14:42'15.294
17	21.642	28.604	22.251	26.472	1'38.969	259,0	14:43'54.263

Race Time 27'57.102

6° 78 H. OKUBO (1'38.223)

Lap	Seg.1	Seg.2	Seg.3	Seg.4	Lap Time	km/h	Local Time
1		29.204	22.169	**25.956**	1'40.542	253,5	14:17'37.703
2	21.418	28.818	22.184	26.077	1'38.497	257,1	14:19'16.200
3	21.358	28.965	22.096	26.118	1'38.537	254,7	14:20'54.737
4	**21.313**	28.896	**22.043**	26.082	1'38.334	254,1	14:22'33.071
5	21.319	28.812	22.115	26.648	1'38.894	256,5	14:24'11.965
6	21.490	28.786	22.163	26.217	1'38.656	259,6	14:25'50.621
7	21.533	28.727	22.088	26.047	1'38.395	259,0	14:27'29.016
8	21.478	28.583	22.097	26.065	**1'38.223**	260,2	14:29'07.239
9	21.352	28.556	22.265	26.171	1'38.344	259,6	14:30'45.583
10	21.446	28.591	22.285	26.053	1'38.375	259,0	14:32'23.958
11	21.494	28.577	22.057	26.215	1'38.343	259,6	14:34'02.301
12	21.497	**28.555**	22.237	26.151	1'38.440	258,4	14:35'40.741
13	21.506	28.701	22.224	26.119	1'38.550	258,4	14:37'19.291
14	21.469	28.798	22.380	26.263	1'38.910	**260,9**	14:38'58.201
15	21.537	29.215	22.476	26.302	1'39.530	259,6	14:40'37.731
16	21.504	28.742	22.359	26.245	1'38.850	**260,9**	14:42'16.581
17	21.530	29.033	22.451	26.406	1'39.420	260,2	14:43'56.001

Race Time 27'58.840

7° 80 H. BARBERA (1'38.208)

Lap	Seg.1	Seg.2	Seg.3	Seg.4	Lap Time	km/h	Local Time
1		29.655	22.467	26.058	1'41.476	254,1	14:17'38.637
2	21.391	28.839	22.078	**25.900**	**1'38.208**	264,7	14:19'16.845
3	21.414	28.848	**22.021**	26.053	1'38.336	263,4	14:20'55.181
4	21.381	28.819	22.078	26.079	1'38.357	263,4	14:22'33.538

17/03/2019 P = Pits In/Out - C = Lap Time Cancelled

These data/results cannot be reproduced, stored and/or transmitted in whole or in part by any manner of electronic, mechanical, photocopying, recording, broadcasting or otherwise now known or herein after developed without the previous express consent by the copyright owner, except for reproduction in daily press and regular printed publications on sale to the public within 60 days of the event related to those data/results and always provided that copyright symbol appears together as follows below.
© DORNA WSBK ORGANIZATION Srl 2019

PIRELLI Official Tyre Supplier
TISSOT SWISS WATCHES SINCE 1853 Official Timekeeper

SUPERSPORT FIM WORLD CHAMPIONSHIP

6.4

WorldSSP
102/02

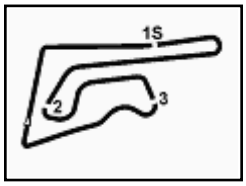

Pirelli Thai Round, 15-17 March 2019

World Supersport - Chronological Analysis Race

Buriram 4.554 m

Start at 14:15'57.161

5	21.306	28.871	22.153	26.414	1'38.744	264,1	14:24'12.282
6	21.413	28.821	22.057	26.074	1'38.365	264,1	14:25'50.647
7	21.633	28.861	22.064	26.025	1'38.583	260,2	14:27'29.230
8	21.355	28.819	22.589	26.205	1'38.968	263,4	14:29'08.198
9	21.455	29.186	22.624	26.202	1'39.467	259,6	14:30'47.665
10	**21.247**	**28.755**	22.086	26.127	1'38.215	262,8	14:32'25.880
11	21.265	28.835	22.186	26.104	1'38.390	**266,7**	14:34'04.270
12	21.292	28.835	22.362	26.236	1'38.725	263,4	14:35'42.995
13	21.366	28.766	22.110	26.137	1'38.379	262,8	14:37'21.374
14	21.512	28.846	22.469	26.252	1'39.079	261,5	14:39'00.453
15	21.464	29.141	22.766	26.314	1'39.685	260,9	14:40'40.138
16	21.482	29.219	22.412	26.445	1'39.558	260,2	14:42'19.696
17	21.594	29.426	22.766	26.967	1'40.753	258,4	14:44'00.449

Race Time 28'03.288

8° 44 L. MAHIAS (1'38.677)

Lap	Seg.1	Seg.2	Seg.3	Seg.4	Lap Time	km/h	Local Time
1		29.150	22.843	26.247	1'42.813	251,7	14:17'39.974
2	21.573	29.080	**22.019**	26.219	1'38.891	259,0	14:19'18.865
3	21.579	**28.834**	22.062	**26.202**	**1'38.677**	259,0	14:20'57.542
4	**21.471**	28.966	22.032	26.399	1'38.868	257,8	14:22'36.410
5	21.633	29.168	22.414	26.211	1'39.426	**260,2**	14:24'15.836
6	21.716	29.046	22.221	26.275	1'39.258	258,4	14:25'55.094
7	21.621	29.040	22.205	26.273	1'39.139	258,4	14:27'34.233
8	21.700	29.091	22.190	26.302	1'39.283	257,8	14:29'13.516
9	21.693	29.029	22.294	26.330	1'39.346	257,8	14:30'52.862
10	21.641	29.042	22.247	26.412	1'39.342	256,5	14:32'32.204
11	21.596	29.009	22.191	26.524	1'39.320	256,5	14:34'11.524
12	21.672	29.111	22.169	26.270	1'39.222	256,5	14:35'50.746
13	21.695	29.037	22.280	26.376	1'39.388	256,5	14:37'30.134
14	21.648	29.119	22.532	26.458	1'39.757	256,5	14:39'09.891
15	21.688	28.885	22.140	26.208	1'38.921	256,5	14:40'48.812
16	21.553	29.034	22.233	26.263	1'39.083	256,5	14:42'27.895
17	21.702	29.104	22.283	26.239	1'39.328	255,9	14:44'07.223

Race Time 28'10.062

9° 84 L. CRESSON (1'38.967)

Lap	Seg.1	Seg.2	Seg.3	Seg.4	Lap Time	km/h	Local Time
1		29.800	22.627	27.011	1'42.870	260,9	14:17'40.031
2	21.514	29.551	22.467	26.463	1'39.995	261,5	14:19'20.026
3	21.356	28.863	22.406	26.342	**1'38.967**	267,3	14:20'58.993
4	21.286	29.017	**22.359**	26.427	1'39.089	265,4	14:22'38.082
5	21.263	28.818	22.478	26.461	1'39.020	266,7	14:24'17.102
6	21.274	29.024	22.477	**26.301**	1'39.076	268,0	14:25'56.178
7	21.232	28.999	22.523	26.441	1'39.195	**270,0**	14:27'35.373
8	**21.188**	29.226	22.434	26.472	1'39.320	265,4	14:29'14.693
9	21.311	28.835	22.471	26.540	1'39.157	266,7	14:30'53.850
10	21.332	28.875	22.557	26.415	1'39.179	264,7	14:32'33.029
11	21.304	28.812	22.452	26.540	1'39.108	262,8	14:34'12.137
12	21.404	29.013	22.547	26.504	1'39.468	262,8	14:35'51.605
13	21.281	28.852	22.445	26.411	1'38.989	264,1	14:37'30.594
14	21.376	**28.756**	22.596	26.997	1'39.725	263,4	14:39'10.319
15	21.379	29.001	22.808	26.442	1'39.630	260,9	14:40'49.949
16	21.418	28.801	22.549	26.437	1'39.205	262,8	14:42'29.154
17	21.355	28.798	22.495	26.533	1'39.181	261,5	14:44'08.335

Race Time 28'11.174

10° 38 H. SOOMER (1'38.693)

Lap	Seg.1	Seg.2	Seg.3	Seg.4	Lap Time	km/h	Local Time
1		29.440	22.516	26.391	1'42.607	253,5	14:17'39.768
2	21.590	29.585	22.092	26.344	1'39.611	259,0	14:19'19.379
3	21.539	28.839	22.135	**26.321**	1'38.834	261,5	14:20'58.213
4	21.492	28.850	**21.978**	26.373	**1'38.693**	261,5	14:22'36.906
5	**21.440**	29.208	22.450	26.557	1'39.655	**263,4**	14:24'16.561
6	21.531	28.910	22.294	26.350	1'39.085	261,5	14:25'55.646
7	21.603	28.947	22.290	26.430	1'39.270	262,1	14:27'34.916
8	21.558	29.678	22.270	26.789	1'40.295	259,6	14:29'15.211
9	21.605	29.188	22.192	26.460	1'39.445	259,6	14:30'54.656
10	21.654	28.941	22.200	26.528	1'39.323	259,0	14:32'33.979
11	21.591	28.763	22.109	26.450	1'38.913	258,4	14:34'12.892
12	21.556	28.849	22.158	26.415	1'38.978	257,8	14:35'51.870
13	21.494	28.754	22.223	26.491	1'38.962	259,6	14:37'30.832
14	21.466	28.814	22.497	26.479	1'39.256	261,5	14:39'10.088
15	21.639	29.311	22.602	26.740	1'40.292	260,2	14:40'50.380
16	21.713	**28.748**	22.157	26.553	1'39.171	258,4	14:42'29.551
17	21.726	28.769	22.073	26.503	1'39.071	257,8	14:44'08.622

Race Time 28'11.461

11° 94 C. PEROLARI (1'38.688)

Lap	Seg.1	Seg.2	Seg.3	Seg.4	Lap Time	km/h	Local Time
1		29.293	22.610	26.462	1'46.713	247,1	14:17'43.874
2	21.587	**28.734**	22.424	26.338	1'39.083	**262,8**	14:19'22.957
3	21.469	28.801	**22.147**	26.271	**1'38.688**	258,4	14:21'01.645
4	21.431	28.949	22.195	26.407	1'38.982	260,2	14:22'40.627
5	21.407	28.901	22.234	**26.225**	1'38.767	260,9	14:24'19.394
6	21.553	28.913	22.225	26.251	1'38.942	259,0	14:25'58.336
7	21.411	28.899	22.378	26.316	1'39.004	**262,8**	14:27'37.340
8	21.642	29.028	22.432	26.383	1'39.485	256,5	14:29'16.825
9	21.508	28.829	22.300	26.327	1'38.964	257,8	14:30'55.789
10	21.450	28.900	22.440	26.417	1'39.207	258,4	14:32'34.996
11	21.484	28.813	22.325	26.297	1'38.919	258,4	14:34'13.915
12	21.481	28.822	22.276	26.322	1'38.901	257,1	14:35'52.816
13	21.541	28.948	22.377	26.321	1'39.187	259,0	14:37'32.003
14	21.512	28.758	22.475	26.932	1'39.677	257,8	14:39'11.680
15	21.541	28.769	22.489	26.338	1'39.137	255,9	14:40'50.817
16	21.441	28.962	22.448	26.309	1'39.160	262,1	14:42'29.977
17	**21.385**	29.181	22.424	26.595	1'39.585	262,1	14:44'09.562

Race Time 28'12.401

12° 56 P. SEBESTYEN (1'39.227)

Lap	Seg.1	Seg.2	Seg.3	Seg.4	Lap Time	km/h	Local Time
1		29.533	22.836	**26.413**	1'43.755	**260,2**	14:17'40.916
2	21.632	29.024	22.478	26.525	1'39.659	**260,2**	14:19'20.575
3	21.682	29.072	22.303	26.549	1'39.606	259,6	14:21'00.181
4	21.577	**28.905**	**22.261**	26.484	**1'39.227**	258,4	14:22'39.408
5	**21.510**	28.908	22.414	26.425	1'39.257	259,6	14:24'18.665
6	21.567	28.991	22.313	26.459	1'39.330	258,4	14:25'57.995
7	21.541	28.908	22.406	26.670	1'39.525	259,6	14:27'37.520
8	21.791	28.981	22.380	26.586	1'39.738	255,9	14:29'17.258
9	21.541	29.067	22.480	26.541	1'39.629	257,8	14:30'56.887
10	21.529	28.974	22.386	26.469	1'39.358	258,4	14:32'36.245
11	21.626	29.008	22.318	26.508	1'39.460	256,5	14:34'15.705
12	21.737	29.090	22.374	26.438	1'39.639	255,9	14:35'55.344
13	21.743	29.103	22.460	26.557	1'39.863	255,3	14:37'35.207
14	21.708	29.097	22.516	26.539	1'39.860	254,7	14:39'15.067
15	21.765	29.186	22.576	26.676	1'40.203	254,7	14:40'55.270
16	21.706	29.246	22.561	26.652	1'40.165	254,7	14:42'35.435
17	21.695	29.140	22.418	26.969	1'40.222	254,1	14:44'15.657

Race Time 28'18.496

13° 74 J. VAN SIKKELERUS (1'38.980)

Lap	Seg.1	Seg.2	Seg.3	Seg.4	Lap Time	km/h	Local Time
1		29.612	22.667	26.474	1'43.256	254,7	14:17'40.417
2	21.526	29.327	22.473	26.590	1'39.916	**262,8**	14:19'20.333
3	21.573	**28.845**	**22.140**	**26.437**	1'38.995	261,5	14:20'59.328
4	**21.398**	28.925	22.232	26.472	1'39.027	262,1	14:22'38.355
5	21.444	28.880	22.211	26.445	**1'38.980**	**262,8**	14:24'17.335
6	21.496	29.057	22.278	26.642	1'39.473	262,1	14:25'56.808
7	21.860	29.268	22.315	26.992	1'40.435	256,5	14:27'37.243
8	22.083	30.516	22.400	26.794	1'41.793	255,3	14:29'19.036
9	21.681	29.092	22.344	26.671	1'39.788	256,5	14:30'58.824
10	21.685	29.067	22.419	26.613	1'39.784	255,9	14:32'38.608

17/03/2019 P = Pits In/Out - C = Lap Time Cancelled

These data/results cannot be reproduced, stored and/or transmitted in whole or in part by any manner of electronic, mechanical, photocopying, recording, broadcasting or otherwise now known or herein after developed without the previous express consent by the copyright owner, except for reproduction in daily press and regular printed publications on sale to the public within 60 days of the event related to those data/results and always provided that copyright symbol appears together as follows below.
© DORNA WSBK ORGANIZATION Srl 2019

PIRELLI Official Tyre Supplier
TISSOT SWISS WATCHES SINCE 1853 Official Timekeeper

SUPERSPORT FIM WORLD CHAMPIONSHIP

6.4

WorldSSP
102/02

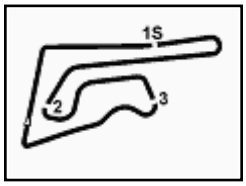

Pirelli Thai Round, 15-17 March 2019

World Supersport - Chronological Analysis Race

Buriram 4.554 m

Start at 14:15'57.161

11	21.636	29.122	22.415	26.676	1'39.849	254,7	14:34'18.457
12	21.680	28.982	22.488	26.606	1'39.756	255,3	14:35'58.213
13	21.780	28.987	22.281	26.461	1'39.509	254,7	14:37'37.722
14	21.708	29.201	22.411	26.483	1'39.803	255,3	14:39'17.525
15	21.701	29.137	22.381	26.617	1'39.836	254,7	14:40'57.361
16	21.627	29.070	22.301	26.524	1'39.522	254,1	14:42'36.883
17	21.665	29.060	22.407	26.575	1'39.707	254,7	14:44'16.590

Race Time 28'19.429

14° 47 R. HARTOG (1'39.471)

Lap	Seg.1	Seg.2	Seg.3	Seg.4	Lap Time	km/h	Local Time
1		29.492	23.174	26.500	1'43.981	257,1	14:17'41.142
2	21.614	29.200	22.432	26.513	1'39.759	**259,0**	14:19'20.901
3	21.604	29.027	22.319	26.544	1'39.494	**259,0**	14:21'00.395
4	21.694	28.998	22.365	26.805	1'39.862	**259,0**	14:22'40.257
5	21.778	29.392	**22.318**	26.507	1'39.995	257,1	14:24'20.252
6	21.740	29.194	22.563	26.662	1'40.159	257,8	14:26'00.411
7	21.781	28.990	22.711	26.515	1'39.997	256,5	14:27'40.408
8	21.682	29.067	22.434	26.531	1'39.714	256,5	14:29'20.122
9	21.717	29.080	22.724	26.470	1'39.991	257,8	14:31'00.113
10	21.695	29.014	22.538	26.507	1'39.754	256,5	14:32'39.867
11	21.673	29.075	22.456	26.328	1'39.532	256,5	14:34'19.399
12	21.769	29.075	22.492	26.322	1'39.658	256,5	14:35'59.057
13	21.782	**28.966**	22.362	26.361	**1'39.471**	256,5	14:37'38.528
14	21.737	29.029	22.427	**26.288**	1'39.481	256,5	14:39'18.009
15	21.677	28.976	22.419	26.508	1'39.580	258,4	14:40'57.589
16	**21.603**	29.159	22.831	26.687	1'40.280	258,4	14:42'37.869
17	21.764	29.849	22.669	27.015	1'41.297	255,9	14:44'19.166

Race Time 28'22.005

15° 6 M. HERRERA (1'39.617)

Lap	Seg.1	Seg.2	Seg.3	Seg.4	Lap Time	km/h	Local Time
1		30.106	22.760	27.123	1'45.414	246,6	14:17'42.575
2	21.696	29.607	22.958	26.842	1'41.103	260,9	14:19'23.678
3	21.623	29.436			1'44.637	**264,7**	14:21'08.315
4	21.776	29.108	22.476	26.582	1'39.942	258,4	14:22'48.257
5	21.728	29.277	22.587	26.499	1'40.091	259,0	14:24'28.348
6	21.799			26.714	1'44.500	259,0	14:26'12.848
7	21.771	29.216	22.486	26.606	1'40.079	257,1	14:27'52.927
8	21.743	29.317	22.587	26.637	1'40.284	256,5	14:29'33.211
9	21.617	29.110	22.590	26.593	1'39.910	257,1	14:31'13.121
10	21.611	**29.006**	**22.409**	26.591	**1'39.617**	258,4	14:32'52.738
11	**21.543**	29.195	22.433	26.523	1'39.694	259,6	14:34'32.432
12	21.590	29.215	22.470	26.509	1'39.784	260,2	14:36'12.216
13	21.799	29.017	22.516	**26.471**	1'39.803	255,3	14:37'52.019
14	21.809	29.230	22.617	26.566	1'40.222	255,3	14:39'32.241
15	21.818	29.223	22.700	26.590	1'40.331	255,3	14:41'12.572
16	21.775	29.186	22.591	26.657	1'40.209	254,7	14:42'52.781
17	21.917	29.316	22.726	26.805	1'40.764	254,1	14:44'33.545

Race Time 28'36.384

16° 30 G. VAN STRAALEN (1'40.254)

Lap	Seg.1	Seg.2	Seg.3	Seg.4	Lap Time	km/h	Local Time
1		30.023	22.834	26.707	1'44.845	262,8	14:17'42.006
2	21.806	29.691	23.060	26.838	1'41.395	259,0	14:19'23.401
3	**21.734**	**29.330**	22.486	26.704	**1'40.254**	**266,0**	14:21'03.655
4	21.811	29.547	22.466	**26.580**	1'40.404	258,4	14:22'44.059
5	22.204	29.763	22.539	26.608	1'41.114	256,5	14:24'25.173
6	21.882	29.643	22.664	26.670	1'40.859	254,7	14:26'06.032
7	21.964	29.645	**22.398**	26.696	1'40.703	253,5	14:27'46.735
8	21.983	29.813	22.857	26.949	1'41.602	252,9	14:29'28.337
9	22.037	29.631	22.747	26.817	1'41.232	252,9	14:31'09.569
10	22.050	29.599	22.635	26.932	1'41.216	251,7	14:32'50.785
11	22.052	29.630	22.615	26.682	1'40.979	250,0	14:34'31.764
12	21.970	29.659	22.802	26.899	1'41.330	250,6	14:36'13.094
13	21.969	29.507	22.744	26.782	1'41.002	252,3	14:37'54.096
14	21.970	29.652	22.736	26.814	1'41.172	250,0	14:39'35.268
15	22.018	29.590	22.679	26.804	1'41.091	250,6	14:41'16.359
16	21.985	29.799	23.091	27.057	1'41.932	251,2	14:42'58.291
17	22.047	29.625	22.718	26.759	1'41.149	252,9	14:44'39.440

Race Time 28'42.279

17° 15 A. COPPOLA (1'40.795)

Lap	Seg.1	Seg.2	Seg.3	Seg.4	Lap Time	km/h	Local Time
1		29.896	22.876	**26.750**	1'44.710	256,5	14:17'41.871
2	21.869	29.676	22.720	27.189	1'41.454	257,8	14:19'23.325
3	21.736	29.904	22.692	26.818	1'41.150	259,0	14:21'04.475
4	21.727	29.594	22.697	26.777	**1'40.795**	257,8	14:22'45.270
5	21.783	29.610	22.727	26.880	1'41.000	258,4	14:24'26.270
6	21.956	29.687	22.673	26.857	1'41.173	255,9	14:26'07.443
7	21.932	29.656	22.725	27.120	1'41.433	255,9	14:27'48.876
8	21.857	29.649	22.656	26.914	1'41.076	255,3	14:29'29.952
9	21.825	29.575	22.834	26.968	1'41.202	255,9	14:31'11.154
10	21.815	29.638	22.744	26.933	1'41.130	254,7	14:32'52.284
11	21.944	29.537	22.564	26.906	1'40.951	252,9	14:34'33.235
12	21.799	29.661	22.576	26.828	1'40.864	255,3	14:36'14.099
13	21.796	**29.343**	22.782	26.877	1'40.798	254,7	14:37'54.897
14	21.791	29.466	22.635	27.030	1'40.922	257,1	14:39'35.819
15	21.745	29.721	**22.512**	26.987	1'40.965	256,5	14:41'16.784
16	**21.643**	29.522	22.719	27.324	1'41.208	**260,9**	14:42'57.992
17	22.085	29.733	22.615	27.249	1'41.682	251,2	14:44'39.674

Race Time 28'42.513

18° 10 N. CALERO (1'40.247)

Lap	Seg.1	Seg.2	Seg.3	Seg.4	Lap Time	km/h	Local Time
1		30.718	23.024	27.208	1'47.085	250,6	14:17'44.246
2	22.304	29.517	22.653	26.785	1'41.259	258,4	14:19'25.505
3	21.853	29.526	22.845	27.157	1'41.381	**259,6**	14:21'06.886
4	22.144	31.225	22.743	26.698	1'42.810	257,1	14:22'49.696
5	21.879	29.642	22.764	26.796	1'41.081	257,8	14:24'30.777
6	21.931	30.068	22.906	26.919	1'41.824	256,5	14:26'12.601
7	22.053	29.630	**22.504**	26.821	1'41.008	252,9	14:27'53.609
8	21.760	29.315	22.570	**26.602**	**1'40.247**	257,8	14:29'33.856
9	21.775	**29.188**	22.566	26.730	1'40.259	257,8	14:31'14.115
10	**21.686**	29.203	22.708	27.081	1'40.678	257,8	14:32'54.793
11	22.084	29.741	22.885	26.892	1'41.602	255,3	14:34'36.395
12	21.807	29.442	22.921	27.032	1'41.202	255,3	14:36'17.597
13	21.865	29.432	22.751	26.816	1'40.864	254,7	14:37'58.461
14	21.902	29.539	22.917	27.031	1'41.389	256,5	14:39'39.850
15	21.790	29.600	22.919	26.935	1'41.244	255,3	14:41'21.094
16	21.781	29.377	23.419	27.206	1'41.783	255,3	14:43'02.877
17	21.922	29.401	22.799	26.900	1'41.022	253,5	14:44'43.899

Race Time 28'46.738

19° 46 R. NAKCHAROENSRI (1'43.152)

Lap	Seg.1	Seg.2	Seg.3	Seg.4	Lap Time	km/h	Local Time
1		31.174	23.973	27.571	1'48.756	**252,9**	14:17'45.917
2	22.239	30.148	23.494	27.854	1'43.735	251,2	14:19'29.652
3	22.323	30.266	23.646	27.795	1'44.030	249,4	14:21'13.682
4	22.370	30.288	23.695	27.626	1'43.979	249,4	14:22'57.661
5	22.283	30.237	23.599	27.686	1'43.805	248,8	14:24'41.466
6	22.329	30.439	23.572	27.619	1'43.959	248,8	14:26'25.425
7	22.302	30.224	23.580	27.674	1'43.780	248,3	14:28'09.205
8	22.236	30.213	23.798	27.567	1'43.814	248,8	14:29'53.019
9	22.199	30.244	23.663	**27.474**	1'43.580	248,3	14:31'36.599
10	22.227	30.264	24.250	27.621	1'44.362	248,3	14:33'20.961
11	22.232	30.261	23.762	27.607	1'43.862	248,3	14:35'04.823
12	22.285	30.245	23.638	27.642	1'43.810	248,3	14:36'48.633
13	22.242	30.200	23.865	27.623	1'43.930	248,3	14:38'32.563
14	22.217	30.259	23.705	27.568	1'43.749	247,7	14:40'16.312
15	22.240	30.111	23.608	27.531	1'43.490	248,3	14:41'59.802
16	**22.125**	**30.067**	**23.479**	27.481	**1'43.152**	248,8	14:43'42.954

17/03/2019 P = Pits In/Out - C = Lap Time Cancelled

These data/results cannot be reproduced, stored and/or transmitted in whole or in part by any manner of electronic, mechanical, photocopying, recording, broadcasting or otherwise now known or herein after developed without the previous express consent by the copyright owner, except for reproduction in daily press and regular printed publications on sale to the public within 60 days of the event related to those data/results and always provided that copyright symbol appears together as follows below.
© DORNA WSBK ORGANIZATION Srl 2019

PIRELLI Official Tyre Supplier
TISSOT SWISS WATCHES SINCE 1853 Official Timekeeper

SUPERSPORT FIM WORLD CHAMPIONSHIP

6.4

WorldSSP
102/02

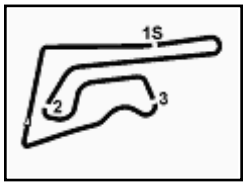

Buriram 4.554 m

Pirelli Thai Round, 15-17 March 2019

World Supersport - Chronological Analysis Race

Start at 14:15'57.161

17	22.319	30.355	24.143	27.843	1'44.660	246,0	14:45'27.614

Race Time 29'30.453

RET — **22 F. FULIGNI (1'39.039)**

Lap	Seg.1	Seg.2	Seg.3	Seg.4	Lap Time	km/h	Local Time
1		30.047	22.753	26.776	1'45.315	257,8	14:17'42.476
2	21.786	29.444	22.776	26.729	1'40.735	259,6	14:19'23.211
3	21.871	29.105	**22.233**	26.449	1'39.658	255,9	14:21'02.869
4	21.806	29.831	22.579	26.414	1'40.630	257,8	14:22'43.499
5	21.787	29.306	22.272	26.544	1'39.909	257,1	14:24'23.408
6	21.774	29.074	22.336	**26.293**	1'39.477	257,1	14:26'02.885
7	21.710	29.028	22.352	26.483	1'39.573	257,1	14:27'42.458
8	21.836	29.035	22.289	26.528	1'39.688	257,1	14:29'22.146
9	21.651	28.978	22.437	26.332	1'39.398	255,9	14:31'01.544
10	21.682	28.964	22.480	26.529	1'39.655	257,8	14:32'41.199
11	21.712	29.008	22.392	26.294	1'39.406	257,1	14:34'20.605
12	21.629	28.795	22.357	26.575	1'39.356	257,8	14:35'59.961
13	21.802	28.881	22.329	26.398	1'39.410	257,8	14:37'39.371
14	21.607	**28.775**	22.364	**26.293**	**1'39.039**	259,0	14:39'18.410
15	**21.497**	28.898	22.609	26.875	1'39.879	**262,8**	14:40'58.289

Race Time 25'01.128

RET — **95 J. DANILO (1'38.677)**

Lap	Seg.1	Seg.2	Seg.3	Seg.4	Lap Time	km/h	Local Time
1		29.209	22.509	26.679	1'42.656	255,3	14:17'39.817
2	21.584	28.936	22.422	26.339	1'39.281	259,6	14:19'19.098
3	21.491	28.993	22.140	**26.226**	1'38.850	**260,9**	14:20'57.948
4	**21.450**	**28.845**	**22.123**	26.259	**1'38.677**	**260,9**	14:22'36.625
5	21.519	29.222	22.486	26.456	1'39.683	258,4	14:24'16.308
6	21.504	28.963	22.348	26.291	1'39.106	**260,9**	14:25'55.414
7	21.517	29.072	22.332	26.354	1'39.275	**260,9**	14:27'34.689
8	21.868	35.159	27.845	42.069	2'06.941P	242,2	14:29'41.630

Race Time 13'44.469

RET — **4 C. STANGE (1'41.317)**

Lap	Seg.1	Seg.2	Seg.3	Seg.4	Lap Time	km/h	Local Time
1		30.658	22.979	26.903	1'45.927	**260,2**	14:17'43.088
2	22.112	29.879	**22.778**	**26.548**	**1'41.317**	255,9	14:19'24.405
3	**22.000**	29.908			1'43.526	255,3	14:21'07.931
4	22.245	**29.767**	24.338	26.737	1'43.087	254,1	14:22'51.018
5	22.017	29.799	23.068	26.824	1'41.708	253,5	14:24'32.726
6	22.170	30.270	22.908	52.488	2'07.836P	249,4	14:26'40.562

Race Time 10'43.401

RET — **36 T. GRADINGER (1'38.047)**

Lap	Seg.1	Seg.2	Seg.3	Seg.4	Lap Time	km/h	Local Time
1		29.481	22.269	**26.032**	1'41.167	260,2	14:17'38.328
2	21.171	**28.559**	22.230	26.087	**1'38.047**	266,0	14:19'16.375
3	21.215	28.671	**22.052**	26.190	1'38.128	265,4	14:20'54.503
4	21.138	28.697	22.156	26.298	1'38.289	**269,3**	14:22'32.792
5	**21.100**	28.823	22.155	26.163	1'38.241	267,3	14:24'11.033

Race Time 8'13.872

17/03/2019 P = Pits In/Out - C = Lap Time Cancelled

These data/results cannot be reproduced, stored and/or transmitted in whole or in part by any manner of electronic, mechanical, photocopying, recording, broadcasting or otherwise now known or herein after developed without the previous express consent by the copyright owner, except for reproduction in daily press and regular printed publications on sale to the public within 60 days of the event related to those data/results and always provided that copyright symbol appears together as follows below.
© DORNA WSBK ORGANIZATION Srl 2019

PIRELLI Official Tyre Supplier
TISSOT SWISS WATCHES SINCE 1853 Official Timekeeper