

Buriram 4.554 m

1 / 2

Pirelli Thai Round, 15-17 March 2019

World Superbike - Results Race 2

Laps 20 = 91,080 Km - Time of Race 31'05.590 - Avg. 175,756 km/h

Pos	Grid	No.	Rider	Nat	Team	Bike	Class	LL	Gap	Rel.	Fastest Lap	Speed	Qualifying	Speed
1	1	19	A. BAUTISTA	ESP	ARUBA.IT Racing - Ducati	Ducati Panigale V4 R		20			1'32.785	308,6	1'31.912	314,0
2	2	1	J. REA	GBR	Kawasaki Racing Team WorldSBK	Kawasaki ZX-10RR		20	10.053	10.053	1'33.128	300,0	1'32.341	303,4
3	3	22	A. LOWES	GBR	Pata Yamaha WorldSBK Team	Yamaha YZF R1		20	12.368	2.315	1'33.090	300,8	1'32.440	310,3
4	10	60	M. VAN DER MARK	NED	Pata Yamaha WorldSBK Team	Yamaha YZF R1		20	17.378	5.010	1'33.549	302,5	1'33.243	306,8
5	5	91	L. HASLAM	GBR	Kawasaki Racing Team WorldSBK	Kawasaki ZX-10RR		20	17.518	0.140	1'33.546	303,4	1'32.688	305,1
6	7	33	M. MELANDRI	ITA	GRT Yamaha WorldSBK	Yamaha YZF R1	IND	20	18.925	1.407	1'33.642	305,1	1'33.002	302,5
7	4	11	S. CORTESE	GER	GRT Yamaha WorldSBK	Yamaha YZF R1	IND	20	23.281	4.356	1'33.573	300,0	1'32.608	300,8
8	16	21	M. RINALDI	ITA	BARNI Racing Team	Ducati Panigale V4 R	IND	20	28.444	5.163	1'33.831	305,1	1'33.651	306,8
9	13	54	T. RAZGATLIOGLU	TUR	Turkish Puccetti Racing	Kawasaki ZX-10RR	IND	20	33.156	4.712	1'34.262	299,2	1'33.466	300,8
10	15	81	J. TORRES	ESP	Team Pedercini Racing	Kawasaki ZX-10RR	IND	20	33.224	0.068	1'34.519	302,5	1'33.535	298,3
11	11	28	M. REITERBERGER	GER	BMW Motorrad WorldSBK Team	BMW S1000 RR		20	40.164	6.940	1'34.480	297,5	1'33.257	299,2
12	17	23	R. KIYONARI	JPN	Moriwaki Althea Honda Team	Honda CBR1000RR		20	53.511	13.347	1'34.869	300,0	1'33.758	303,4
13	19	52	A. DELBIANCO	ITA	Althea Mie Racing Team	Honda CBR1000RR	IND	20	1'08.576	15.065	1'36.142	287,2	1'35.596	287,2
-----Not Classified-----														
RET	9	7	C. DAVIES	GBR	ARUBA.IT Racing - Ducati	Ducati Panigale V4 R		7	13 Laps		1'33.711	305,9	1'33.196	305,9
RET	6	66	T. SYKES	GBR	BMW Motorrad WorldSBK Team	BMW S1000 RR		3	17 Laps		1'34.514	298,3	1'32.909	295,9
RET	14	36	L. MERCADO	ARG	Orelac Racing VerdNatura	Kawasaki ZX-10RR	IND	0					1'33.529	296,7
RET	8	50	E. LAVERTY	IRL	Team Goeleven	Ducati Panigale V4 R	IND	0					1'33.037	307,7

AIR	Humidity:	37%	Temp:	36°C
TRACK	Condition:	Dry	Temp:	52°C

Records	Pole (SP)	2019	A.Bautista	1'31.912	178,37 Km/h
	Race (RC1)	2019	A.Bautista	1'32.724	176,81 Km/h
	All Times (SP)	2019	A.Bautista	1'31.912	178,37 Km/h
Race Fastest Lap		Lap 3	A.Bautista	1'32.785	176,69 Km/h

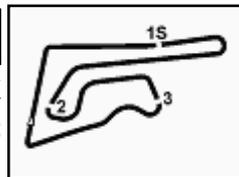
LAP LEADERS				
No.	Rider	From	To	Total
19	A. BAUTISTA	1	20	20

TOTAL LEADER LAPS		
No.	Rider	Laps
19	A. BAUTISTA	76
1	J. REA	8

Start 16:00 End 16:32 The results are provisional until the end of the time limit for protests and appeals and the completion of the technical checks.

17/03/2019 16:00 16:32 These data/results cannot be reproduced, stored and/or transmitted in whole or in part by any manner of electronic, mechanical, photocopying, recording, broadcasting or otherwise now known or herein after developed without the previous express consent by the copyright owner, except for reproduction in daily press and regular printed publications on sale to the public within 60 days of the event related to those data/results and always provided that copyright symbol appears together as follows below.

© DORNA WSBK ORGANIZATION Srl 2019



Pirelli Thai Round, 15-17 March 2019 World Superbike - Results Race 2

Race Highlights

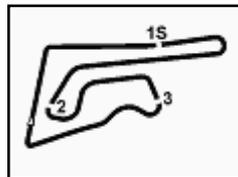
Time	No. Rider	Description
15.48.00	50 Laverty	Bike was brought in Pit Lane
15.50.51	50 Laverty	Will not start the race due to technical problems
15.57.54		Warm-up Lap Start
15.59.51	36 Mercado	Entered Pits
16.00.27		Start
16.02.49		No Jump Start
16.03.10	36 Mercado	Out
16.05.35	66 Sykes	On Asphalt - Re-Joined - Turn 1
16.06.08	66 Sykes	Technical Problem - Turn 2
16.07.47	66 Sykes	Not Actively Competing
16.12.22	7 Davies	Technical Problem - Turn 5
16.13.09	7 Davies	Not Actively Competing
16.23.25	23 Kiyonari	On Asphalt - Re-Joined - Turn 3
16.32.48		End Of Session

Start End The results are provisional until the end of the time limit for protests and appeals
17/03/2019 16:00 16:32 and the completion of the technical checks.

These data/results cannot be reproduced, stored and/or transmitted in whole or in part by any manner of electronic, mechanical, photocopying, recording, broadcasting or otherwise now known or herein after developed without the previous express consent by the copyright owner, except for reproduction in daily press and regular printed publications on sale to the public within 60 days of the event related to those data/results and always provided that copyright symbol appears together as follows below.

© DORNA WSBK ORGANIZATION Srl 2019





Buriram 4.554 m

1 / 4

Pirelli Thai Round, 15-17 March 2019
World Superbike - Lap Chart Race 2

		Lap																			
		1	2	3	4	5	6	7	8	9	10	11	12	13	14	15	16	17	18	19	20
1	19	19	19	19	19	19	19	19	19	19	19	19	19	19	19	19	19	19	19	19	19
2	1	1	1	1	1	1	1	1	1	1	1	1	1	1	1	1	1	1	1	1	1
3	22	22	22	22	22	22	22	22	22	22	22	22	22	22	22	22	22	22	22	22	22
4	91	91	91	91	91	60	60	60	60	60	60	60	60	60	60	60	60	60	60	60	60
5	60	60	7	60	33	91	91	91	91	91	91	33	33	91	91	91	91	91	91	91	91
6	33	33	33	33	60	33	33	33	33	33	33	91	91	33	33	33	33	33	33	33	33
7	7	7	60	11	11	11	7	11	11	11	11	11	11	11	11	11	11	11	11	11	11
8	66	11	11	7	7	7	11	21	21	21	21	21	21	21	21	21	21	21	21	21	21
9	11	66	66	54	21	21	21	54	54	54	81	81	81	81	81	81	81	81	54	54	54
10	54	54	54	21	54	54	81	81	81	81	54	54	54	54	54	54	54	54	81	81	81
11	28	28	21	28	81	81	81	28	28	28	28	28	28	28	28	28	28	28	28	28	28
12	81	21	28	81	28	28	28	23	23	23	23	23	23	23	23	23	23	23	23	23	23
13	21	81	81	23	23	23	23	52	52	52	52	52	52	52	52	52	52	52	52	52	52
14	23	23	23	52	52	52	52														
15	52	52	52																		

Final Result		
1	19 A. BAUTISTA	Laps 20
2	1 J. REA	10.053
3	22 A. LOWES	12.368
4	60 M. VAN DER MARK	17.378
5	91 L. HASLAM	17.518
6	33 M. MELANDRI	18.925
7	11 S. CORTESE	23.281
8	21 M. RINALDI	28.444
9	54 T. RAZGATLIOGLU	33.156
10	81 J. TORRES	33.224
11	28 M. REITERBERGER	40.164
12	23 R. KIYONARI	53.511
13	52 A. DELBIANCO	1'08.576
RET	50 E. LAVERTY	
RET	36 L. MERCADO	
RET	7 C. DAVIES	13 Laps
RET	66 T. SYKES	17 Laps

17/03/2019

These data/results cannot be reproduced, stored and/or transmitted in whole or in part by any manner of electronic, mechanical, photocopying, recording, broadcasting or otherwise now known or herein after developed without the previous express consent by the copyright owner, except for reproduction in daily press and regular printed publications on sale to the public within 60 days of the event related to those data/results and always provided that copyright symbol appears together as follows below.

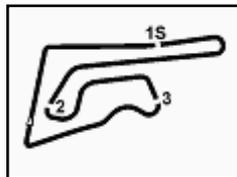
© DORNA WSBK ORGANIZATION Srl 2019

PIRELLI PERIGIA TIMING


Official Tyre Supplier



Official Timekeeper



Buriram 4.554 m

Pirelli Thai Round, 15-17 March 2019
World Superbike - Lap Chart Race 2
2 / 4
Lap 1

1	19	A.Bautista	1'34.733
2	1	J.Rea	0.233
3	22	A.Lowes	0.409
4	91	L.Haslam	1.075
5	60	M.van der Mark	1.171
6	33	M.Melandri	1.512
7	7	C.Davies	1.773
8	66	T.Sykes	2.089
9	11	S.Cortese	2.264
10	54	T.Razgatioglu	2.578
11	28	M.Reiterberger	2.981
12	81	J.Torres	3.151
13	21	M.Rinaldi	3.358
14	23	R.Kiyonari	3.994
15	52	A.Delbianco	4.244

Lap 2

1	19	A.Bautista	3'07.551
2	1	J.Rea	0.883
3	22	A.Lowes	1.188
4	91	L.Haslam	1.803
5	60	M.van der Mark	2.181
6	33	M.Melandri	2.336
7	7	C.Davies	2.666
8	11	S.Cortese	3.019
9	66	T.Sykes	3.806
10	54	T.Razgatioglu	4.059
11	28	M.Reiterberger	4.876
12	21	M.Rinaldi	5.308
13	81	J.Torres	5.370
14	23	R.Kiyonari	6.097
15	52	A.Delbianco	8.715

Lap 3

1	19	A.Bautista	4'40.336
2	1	J.Rea	1.281
3	22	A.Lowes	1.493
4	91	L.Haslam	2.855
5	7	C.Davies	3.750
6	33	M.Melandri	3.830
7	60	M.van der Mark	4.003
8	11	S.Cortese	4.210
9	66	T.Sykes	5.535
10	54	T.Razgatioglu	5.800
11	21	M.Rinaldi	6.869
12	28	M.Reiterberger	7.123
13	81	J.Torres	7.266
14	23	R.Kiyonari	8.245
15	52	A.Delbianco	13.031

Lap 4

1	19	A.Bautista	6'13.438
2	1	J.Rea	1.379
3	22	A.Lowes	1.706
4	91	L.Haslam	4.012
5	60	M.van der Mark	4.450
6	33	M.Melandri	4.703
7	11	S.Cortese	5.137
8	7	C.Davies	5.522
9	54	T.Razgatioglu	8.172
10	21	M.Rinaldi	8.281
11	28	M.Reiterberger	8.609
12	81	J.Torres	8.752
13	23	R.Kiyonari	10.250
14	52	A.Delbianco	16.878

Lap 5

1	19	A.Bautista	7'46.477
2	1	J.Rea	1.468
3	22	A.Lowes	2.040
4	91	L.Haslam	5.325
5	33	M.Melandri	5.485

6	60	M.van der Mark	5.628
7	11	S.Cortese	6.005
8	7	C.Davies	6.556
9	21	M.Rinaldi	9.073
10	54	T.Razgatioglu	9.517
11	81	J.Torres	10.447
12	28	M.Reiterberger	10.890
13	23	R.Kiyonari	12.696
14	52	A.Delbianco	20.548

Lap 6

1	19	A.Bautista	9'19.443
2	1	J.Rea	1.884
3	22	A.Lowes	2.207
4	60	M.van der Mark	7.140
5	91	L.Haslam	7.283
6	33	M.Melandri	7.403
7	11	S.Cortese	7.587
8	7	C.Davies	7.813
9	21	M.Rinaldi	10.256
10	54	T.Razgatioglu	10.813
11	81	J.Torres	12.081
12	28	M.Reiterberger	13.958
13	23	R.Kiyonari	14.625
14	52	A.Delbianco	24.364

Lap 7

1	19	A.Bautista	10'52.328
2	1	J.Rea	2.554
3	22	A.Lowes	2.852
4	60	M.van der Mark	8.230
5	91	L.Haslam	8.562
6	33	M.Melandri	8.694
7	7	C.Davies	9.197
8	11	S.Cortese	9.441
9	21	M.Rinaldi	11.226
10	54	T.Razgatioglu	12.500
11	81	J.Torres	13.946
12	28	M.Reiterberger	15.824
13	23	R.Kiyonari	16.609
14	52	A.Delbianco	28.203

Lap 8

1	19	A.Bautista	12'25.401
2	1	J.Rea	3.164
3	22	A.Lowes	3.423
4	60	M.van der Mark	9.160
5	91	L.Haslam	9.428
6	33	M.Melandri	9.705
7	11	S.Cortese	10.697
8	21	M.Rinaldi	12.233
9	54	T.Razgatioglu	14.178
10	81	J.Torres	15.392
11	28	M.Reiterberger	17.231
12	23	R.Kiyonari	18.817
13	52	A.Delbianco	31.864

Lap 9

1	19	A.Bautista	13'58.615
2	1	J.Rea	3.656
3	22	A.Lowes	4.104
4	60	M.van der Mark	9.939
5	91	L.Haslam	10.269
6	33	M.Melandri	10.456
7	11	S.Cortese	11.751
8	21	M.Rinaldi	12.953
9	54	T.Razgatioglu	16.113
10	81	J.Torres	16.741
11	28	M.Reiterberger	18.502
12	23	R.Kiyonari	21.525
13	52	A.Delbianco	35.441

Lap 10

1	19	A.Bautista	15'31.805
---	----	------------	-----------

2	1	J.Rea	4.065
3	22	A.Lowes	4.689
4	60	M.van der Mark	10.771
5	91	L.Haslam	11.043
6	33	M.Melandri	11.216
7	11	S.Cortese	12.382
8	21	M.Rinaldi	13.758
9	54	T.Razgatioglu	17.903
10	81	J.Torres	18.220
11	28	M.Reiterberger	20.409
12	23	R.Kiyonari	24.238
13	52	A.Delbianco	38.557

Lap 11

1	19	A.Bautista	17'05.008
2	1	J.Rea	4.513
3	22	A.Lowes	4.974
4	60	M.van der Mark	11.557
5	33	M.Melandri	11.847
6	91	L.Haslam	12.087
7	11	S.Cortese	13.122
8	21	M.Rinaldi	14.589
9	81	J.Torres	20.062
10	54	T.Razgatioglu	20.310
11	28	M.Reiterberger	22.823
12	23	R.Kiyonari	26.513
13	52	A.Delbianco	41.861

Lap 12

1	19	A.Bautista	18'38.221
2	1	J.Rea	5.100
3	22	A.Lowes	5.459
4	60	M.van der Mark	12.402
5	33	M.Melandri	12.579
6	91	L.Haslam	12.870
7	11	S.Cortese	14.285
8	21	M.Rinaldi	15.522
9	81	J.Torres	21.695
10	54	T.Razgatioglu	22.193
11	28	M.Reiterberger	24.677
12	23	R.Kiyonari	28.350
13	52	A.Delbianco	45.154

Lap 13

1	19	A.Bautista	20'11.471
2	1	J.Rea	5.903
3	22	A.Lowes	6.303
4	60	M.van der Mark	13.221
5	91	L.Haslam	13.823
6	33	M.Melandri	14.210
7	11	S.Cortese	15.217
8	21	M.Rinaldi	16.813
9	81	J.Torres	23.339
10	54	T.Razgatioglu	23.719
11	28	M.Reiterberger	26.359
12	23	R.Kiyonari	31.701
13	52	A.Delbianco	48.217

Lap 14

1	19	A.Bautista	21'44.775
2	1	J.Rea	6.379
3	22	A.Lowes	6.994
4	60	M.van der Mark	13.748
5	91	L.Haslam	14.377
6	33	M.Melandri	14.752
7	11	S.Cortese	15.664
8	21	M.Rinaldi	17.615
9	81	J.Torres	24.597
10	54	T.Razgatioglu	25.107
11	28	M.Reiterberger	27.988
12	23	R.Kiyonari	35.122
13	52	A.Delbianco	51.243

Lap 15
Lap 16

1	19	A.Bautista	24'51.110
2	1	J.Rea	7.187
3	22	A.Lowes	8.841
4	60	M.van der Mark	15.344
5	91	L.Haslam	15.898
6	33	M.Melandri	16.149
7	11	S.Cortese	17.079
8	21	M.Rinaldi	20.743
9	81	J.Torres	27.829
10	54	T.Razgatioglu	28.167
11	28	M.Reiterberger	32.031
12	23	R.Kiyonari	43.038
13	52	A.Delbianco	57.418

Lap 17

1	19	A.Bautista	26'24.456
2	1	J.Rea	7.864
3	22	A.Lowes	9.896
4	60	M.van der Mark	15.962
5	91	L.Haslam	16.345
6	33	M.Melandri	16.761
7	11	S.Cortese	18.016
8	21	M.Rinaldi	22.463
9	81	J.Torres	29.255
10	54	T.Razgatioglu	29.558
11	28	M.Reiterberger	33.825
12	23	R.Kiyonari	46.035
13	52	A.Delbianco	1'00.305

Lap 18

1	19	A.Bautista	27'57.798
2	1	J.Rea	8.722
3	22	A.Lowes	10.781
4	60	M.van der Mark	16.740
5	91	L.Haslam	16.932
6	33	M.Melandri	17.266
7	11	S.Cortese	20.030
8	21	M.Rinaldi	24.213
9	54	T.Razgatioglu	31.072
10	81	J.Torres	31.287
11	28	M.Reiterberger	36.003
12	23	R.Kiyonari	49.546
13	52	A.Delbianco	1'03.342

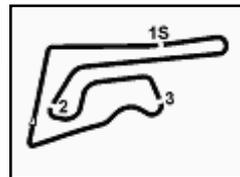
Lap 19

1	19	A.Bautista	29'30.876
2	1	J.Rea	10.333
3	22	A.Lowes	12.068
4	60	M.van der Mark	17.720
5	91	L.Haslam	18.019
6	33	M.Melandri	18.194
7	11	S.Cortese	21.891
8	21	M.Rinaldi	26.559
9	54	T.Razgatioglu	32.913
10	81	J.Torres	33.227
11	28	M.Reiterberger	39.037
12	23	R.Kiyonari	52.512
13	52	A.Delbianco	1'06.739

17/03/2019

These data/results cannot be reproduced, stored and/or transmitted in whole or in part by any manner of electronic, mechanical, photocopying, recording, broadcasting or otherwise now known or herein after developed without the previous express consent by the copyright owner, except for reproduction in daily press and regular printed publications on sale to the public within 60 days of the event related to those data/results and always provided that copyright symbol appears together as follows below.

© DORNA WSBK ORGANIZATION Srl 2019



Buriram 4.554 m

3 / 4

Pirelli Thai Round, 15-17 March 2019**World Superbike - Lap Chart Race 2****Lap 20**

1	19	A.Bautista	31'05.590
2	1	J.Rea	10.053
3	22	A.Lowes	12.368
4	60	M.van der Mark	17.378
5	91	L.Haslam	17.518
6	33	M.Melandri	18.925
7	11	S.Cortese	23.281
8	21	M.Rinaldi	28.444
9	54	T.Razgatioglu	33.156
10	81	J.Torres	33.224
11	28	M.Reiterberger	40.164
12	23	R.Kiyonari	53.511
13	52	A.Delbianco	1'08.576

17/03/2019

These data/results cannot be reproduced, stored and/or transmitted in whole or in part by any manner of electronic, mechanical, photocopying, recording, broadcasting or otherwise now known or herein after developed without the previous express consent by the copyright owner, except for reproduction in daily press and regular printed publications on sale to the public within 60 days of the event related to those data/results and always provided that copyright symbol appears together as follows below.

© DORNA WSBK ORGANIZATION Srl 2019

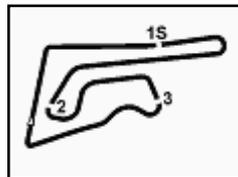
FICR PERUGIA TIMING



Official Tyre Supplier



Official Timekeeper


Race Pace Comparison

	19 Bau	1 Rea	22 Low	60 vdM	91 Has	33 Mel	11 Cor	21 Rin	54 Raz	81 Tor	28 Rei	23 Kiy	52 Del	7 Dav
1	1'34.733	1'34.966	1'35.142	1'35.904	1'35.808	1'36.245	1'36.997	1'38.091	1'37.311	1'37.884	1'37.714	1'38.727	1'38.977	1'36.506
2	1'32.818	1'33.468	1'33.597	1'33.828	1'33.546	1'33.642	1'33.573	1'34.768	1'34.299	1'35.037	1'34.713	1'34.921	1'37.289	1'33.711
3	1'32.785	1'33.183	1'33.090	1'34.607	1'33.837	1'34.279	1'33.976	1'34.346	1'34.526	1'34.681	1'35.032	1'34.933	1'37.101	1'33.869
4	1'33.102	1'33.200	1'33.315	1'33.549	1'34.259	1'33.975	1'34.029	1'34.514	1'35.474	1'34.588	1'34.588	1'35.107	1'36.949	1'34.874
5	1'33.039	1'33.128	1'33.373	1'34.217	1'34.352	1'33.821	1'33.907	1'33.831	1'34.384	1'34.734	1'35.320	1'35.485	1'36.709	1'34.073
6	1'32.966	1'33.382	1'33.133	1'34.478	1'34.924	1'34.884	1'34.548	1'34.149	1'34.262	1'34.600	1'36.034	1'34.895	1'36.782	1'34.223
7	1'32.885	1'33.555	1'33.530	1'33.975	1'34.164	1'34.176	1'34.739	1'33.855	1'34.572	1'34.750	1'34.751	1'34.869	1'36.724	1'34.269
8	1'33.073	1'33.683	1'33.644	1'34.003	1'33.939	1'34.084	1'34.329	1'34.080	1'34.751	1'34.519	1'34.480	1'35.281	1'36.734	
9	1'33.214	1'33.706	1'33.895	1'33.993	1'34.055	1'33.965	1'34.268	1'33.934	1'35.149	1'34.563	1'34.485	1'35.922	1'36.791	
10	1'33.190	1'33.599	1'33.775	1'34.022	1'33.964	1'33.950	1'33.821	1'33.995	1'34.980	1'34.669	1'35.097	1'35.903	1'36.306	
11	1'33.203	1'33.651	1'33.488	1'33.989	1'34.247	1'33.834	1'33.943	1'34.034	1'35.610	1'35.045	1'35.617	1'35.478	1'36.507	
12	1'33.213	1'33.800	1'33.698	1'34.058	1'33.996	1'33.945	1'34.376	1'34.146	1'35.096	1'34.846	1'35.067	1'35.050	1'36.506	
13	1'33.250	1'34.053	1'34.094	1'34.069	1'34.203	1'34.881	1'34.182	1'34.541	1'34.776	1'34.894	1'34.932	1'36.601	1'36.313	
14	1'33.304	1'33.780	1'33.995	1'33.831	1'33.858	1'33.846	1'33.751	1'34.106	1'34.692	1'34.562	1'34.933	1'36.725	1'36.330	
15	1'33.207	1'33.485	1'34.169	1'33.929	1'33.950	1'33.827	1'33.764	1'34.679	1'34.610	1'34.736	1'35.056	1'37.985	1'36.142	
16	1'33.128	1'33.658	1'34.013	1'34.002	1'33.906	1'33.905	1'33.986	1'34.784	1'34.785	1'34.831	1'35.322	1'36.266	1'36.368	
17	1'33.346	1'34.023	1'34.401	1'33.964	1'33.793	1'33.958	1'34.283	1'35.066	1'34.737	1'34.772	1'35.140	1'36.343	1'36.233	
18	1'33.342	1'34.200	1'34.227	1'34.120	1'33.929	1'33.847	1'35.356	1'35.092	1'34.856	1'35.374	1'35.520	1'36.853	1'36.379	
19	1'33.078	1'34.689	1'34.365	1'34.058	1'34.165	1'34.006	1'34.939	1'35.424	1'34.919	1'35.018	1'36.112	1'36.044	1'36.475	
20	1'34.714	1'34.434	1'35.014	1'34.372	1'34.213	1'35.445	1'36.104	1'36.599	1'34.957	1'34.711	1'35.841	1'35.713	1'36.551	

66 Syk	
1	1'36.822
2	1'34.535
3	1'34.514

17/03/2019

These data/results cannot be reproduced, stored and/or transmitted in whole or in part by any manner of electronic, mechanical, photocopying, recording, broadcasting or otherwise now known or herein after developed without the previous express consent by the copyright owner, except for reproduction in daily press and regular printed publications on sale to the public within 60 days of the event related to those data/results and always provided that copyright symbol appears together as follows below.

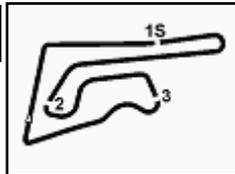
© DORNA WSBK ORGANIZATION Srl 2019

FIGR PERUGIA TIMING


Official Tyre Supplier



Official Timekeeper



Buriram 4.554 m

Pirelli Thai Round, 15-17 March 2019 World Superbike - Best Sectors & Speed Race 2

RESULTS

1	19 A. BAUTISTA	Ducati Panigale V4 R	Laps 20
2	1 J. REA	Kawasaki ZX-10RR	10.053
3	22 A. LOWES	Yamaha YZF R1	12.368
4	60 M. VAN DER MARK	Yamaha YZF R1	17.378
5	91 L. HASLAM	Kawasaki ZX-10RR	17.518
6	33 M. MELANDRI	Yamaha YZF R1	18.925
7	11 S. CORTESE	Yamaha YZF R1	23.281
8	21 M. RINALDI	Ducati Panigale V4 R	28.444
9	54 T. RAZGATLIOGLU	Kawasaki ZX-10RR	33.156
10	81 J. TORRES	Kawasaki ZX-10RR	33.224
11	28 M. REITERBERGER	BMW S1000 RR	40.164
12	23 R. KIYONARI	Honda CBR1000RR	53.511
13	52 A. DELBIANCO	Honda CBR1000RR	1'08.576
RET	36 L. MERCADO	Kawasaki ZX-10RR	
RET	50 E. LAVERTY	Ducati Panigale V4 R	
RET	7 C. DAVIES	Ducati Panigale V4 R	13 Laps
RET	66 T. SYKES	BMW S1000 RR	17 Laps

SPEED

1	19 A. BAUTISTA	Ducati Panigale V4 R	308,6
2	7 C. DAVIES	Ducati Panigale V4 R	305,9
3	33 M. MELANDRI	Yamaha YZF R1	305,1
4	21 M. RINALDI	Ducati Panigale V4 R	305,1
5	91 L. HASLAM	Kawasaki ZX-10RR	303,4
6	81 J. TORRES	Kawasaki ZX-10RR	302,5
7	60 M. VAN DER MARK	Yamaha YZF R1	302,5
8	22 A. LOWES	Yamaha YZF R1	300,8
9	1 J. REA	Kawasaki ZX-10RR	300,0
10	23 R. KIYONARI	Honda CBR1000RR	300,0
11	11 S. CORTESE	Yamaha YZF R1	300,0
12	54 T. RAZGATLIOGLU	Kawasaki ZX-10RR	299,2
13	66 T. SYKES	BMW S1000 RR	298,3
14	28 M. REITERBERGER	BMW S1000 RR	297,5
15	52 A. DELBIANCO	Honda CBR1000RR	287,2

SEG. 1

1	19 A. BAUTISTA	19.254
2	21 M. RINALDI	19.429
3	7 C. DAVIES	19.432
4	33 M. MELANDRI	19.432
5	91 L. HASLAM	19.534
6	11 S. CORTESE	19.552
7	22 A. LOWES	19.568
8	1 J. REA	19.571
9	54 T. RAZGATLIOGLU	19.690
10	60 M. VAN DER MARK	19.700
11	81 J. TORRES	19.709
12	23 R. KIYONARI	19.784
13	28 M. REITERBERGER	19.814
14	66 T. SYKES	19.860
15	52 A. DELBIANCO	20.238

SEG. 2

1	19 A. BAUTISTA	26.576
2	1 J. REA	26.695
3	22 A. LOWES	26.780
4	60 M. VAN DER MARK	26.898
5	33 M. MELANDRI	26.901
6	91 L. HASLAM	26.904
7	7 C. DAVIES	26.917
8	11 S. CORTESE	26.924
9	21 M. RINALDI	27.092
10	54 T. RAZGATLIOGLU	27.124
11	81 J. TORRES	27.187
12	28 M. REITERBERGER	27.201
13	66 T. SYKES	27.216
14	23 R. KIYONARI	27.427
15	52 A. DELBIANCO	27.734

SEG. 3

1	22 A. LOWES	21.564
2	11 S. CORTESE	21.602
3	60 M. VAN DER MARK	21.633
4	1 J. REA	21.639
5	19 A. BAUTISTA	21.665
6	33 M. MELANDRI	21.670
7	91 L. HASLAM	21.689
8	7 C. DAVIES	21.781
9	81 J. TORRES	21.811
10	28 M. REITERBERGER	21.843
11	21 M. RINALDI	21.852
12	54 T. RAZGATLIOGLU	21.855
13	66 T. SYKES	21.876
14	23 R. KIYONARI	21.902
15	52 A. DELBIANCO	22.166

SEG. 4

1	19 A. BAUTISTA	25.066
2	1 J. REA	25.066
3	22 A. LOWES	25.093
4	60 M. VAN DER MARK	25.155
5	91 L. HASLAM	25.199
6	33 M. MELANDRI	25.232
7	7 C. DAVIES	25.268
8	11 S. CORTESE	25.291
9	21 M. RINALDI	25.317
10	81 J. TORRES	25.347
11	54 T. RAZGATLIOGLU	25.390
12	66 T. SYKES	25.405
13	28 M. REITERBERGER	25.450
14	23 R. KIYONARI	25.589
15	52 A. DELBIANCO	25.729

17/03/2019

These data/results cannot be reproduced, stored and/or transmitted in whole or in part by any manner of electronic, mechanical, photocopying, recording, broadcasting or otherwise now known or herein after developed without the previous express consent by the copyright owner, except for reproduction in daily press and regular printed publications on sale to the public within 60 days of the event related to those data/results and always provided that copyright symbol appears together as follows below.

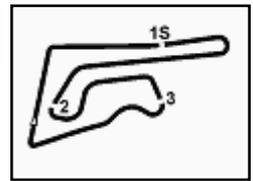
© DORNA WSBK ORGANIZATION Srl 2019

FICR PERUGIA TIMING


Official Tyre Supplier



Official Timekeeper



Pirelli Thai Round, 15-17 March 2019 World Superbike - Chronological Analysis Race 2

Buriram 4.554 m

Start at 16:00'22.397

1 / 3

1° 19 A. BAUTISTA (1'32.785)							
Lap	Seg.1	Seg.2	Seg.3	Seg.4	Lap Time	km/h	Local Time
1	27.190		21.810	25.066	1'34.733	305,1	16:01'57.130
2	19.299	26.616	21.816	25.087	1'32.818	306,8	16:03'29.948
3	19.335	26.576	21.685	25.189	1'32.785	306,8	16:05'02.733
4	19.304	26.858	21.712	25.228	1'33.102	306,8	16:06'35.835
5	19.428	26.681	21.726	25.204	1'33.039	306,8	16:08'08.874
6	19.263	26.776	21.665	25.262	1'32.966	307,7	16:09'41.840
7	19.273	26.657	21.764	25.191	1'32.885	308,6	16:11'14.725
8	19.342	26.719	21.817	25.195	1'33.073	308,6	16:12'47.798
9	19.279	26.786	21.929	25.220	1'33.214	307,7	16:14'21.012
10	19.254	26.854	21.860	25.222	1'33.190	308,6	16:15'54.202
11	19.322	26.764	21.872	25.245	1'33.203	307,7	16:17'27.405
12	19.313	26.697	21.929	25.274	1'33.213	307,7	16:19'00.618
13	19.359	26.672	21.869	25.350	1'33.250	307,7	16:20'33.868
14	19.344	26.706	21.932	25.322	1'33.304	307,7	16:22'07.172
15	19.380	26.657	21.847	25.323	1'33.207	307,7	16:23'40.379
16	19.295	26.703	21.846	25.284	1'33.128	307,7	16:25'13.507
17	19.296	26.878	21.917	25.255	1'33.346	307,7	16:26'46.853
18	19.343	26.841	21.886	25.272	1'33.342	307,7	16:28'20.195
19	19.306	26.652	21.855	25.265	1'33.078	307,7	16:29'53.273
20	19.320	26.887	22.099	26.408	1'34.714	307,7	16:31'27.987
Race Time 31'05.590							

16	19.650	27.044	21.895	25.424	1'34.013	295,9	16:25'22.348
17	19.676	27.334	21.965	25.426	1'34.401	295,1	16:26'56.749
18	19.780	27.131	21.976	25.340	1'34.227	294,3	16:28'30.976
19	19.665	27.312	21.959	25.429	1'34.365	295,9	16:30'05.341
20	19.714	27.197	22.399	25.704	1'35.014	294,3	16:31'40.355
Race Time 31'17.958							

2° 1 J. REA (1'33.128)							
Lap	Seg.1	Seg.2	Seg.3	Seg.4	Lap Time	km/h	Local Time
1		26.929	21.852	25.189	1'34.966	297,5	16:01'57.363
2	19.574	26.695	22.133	25.066	1'33.468	299,2	16:03'30.831
3	19.636	26.749	21.689	25.109	1'33.183	298,3	16:05'04.014
4	19.701	26.727	21.674	25.098	1'33.200	300,0	16:06'37.214
5	19.658	26.731	21.639	25.100	1'33.128	298,3	16:08'10.342
6	19.656	26.777	21.743	25.206	1'33.382	299,2	16:09'43.724
7	19.743	26.839	21.747	25.226	1'33.555	298,3	16:11'17.279
8	19.698	26.835	21.945	25.205	1'33.683	299,2	16:12'50.962
9	19.674	26.872	21.892	25.268	1'33.706	298,3	16:14'24.668
10	19.636	26.932	21.661	25.370	1'33.599	298,3	16:15'58.267
11	19.754	26.926	21.683	25.288	1'33.651	298,3	16:17'31.918
12	19.643	27.063	21.805	25.289	1'33.800	299,2	16:19'05.718
13	19.674	26.961	22.035	25.383	1'34.053	298,3	16:20'39.771
14	19.609	26.884	21.920	25.367	1'33.780	298,3	16:22'13.551
15	19.571	26.831	21.816	25.267	1'33.485	298,3	16:23'47.036
16	19.615	26.831	21.858	25.354	1'33.658	297,5	16:25'20.694
17	19.645	27.109	21.905	25.364	1'34.023	297,5	16:26'54.717
18	19.714	27.045	21.976	25.465	1'34.200	297,5	16:28'28.917
19	19.715	27.263	22.109	25.602	1'34.689	296,7	16:30'03.606
20	19.692	27.060	21.947	25.735	1'34.434	295,9	16:31'38.040
Race Time 31'15.643							

4° 60 M. VAN DER MARK (1'33.549)								
Lap	Seg.1	Seg.2	Seg.3	Seg.4	Lap Time	km/h	Local Time	
1			27.581	21.872	25.313	1'35.904	297,5	16:01'58.301
2	19.837	27.058	21.682	25.251	1'33.828	299,2	16:03'32.129	
3	19.740	27.444	22.164	25.259	1'34.607	296,7	16:05'06.736	
4	19.787	26.974	21.633	25.155	1'33.549	302,5	16:06'40.285	
5	19.757	27.361	21.883	25.216	1'34.217	298,3	16:08'14.502	
6	19.757	27.215	21.912	25.594	1'34.478	302,5	16:09'48.980	
7	19.824	27.000	21.801	25.350	1'33.975	294,3	16:11'22.955	
8	19.772	27.027	21.833	25.371	1'34.003	294,3	16:12'56.958	
9	19.813	27.069	21.860	25.251	1'33.993	294,3	16:14'30.951	
10	19.783	27.046	21.852	25.341	1'34.022	296,7	16:16'04.973	
11	19.845	27.055	21.818	25.271	1'33.989	295,1	16:17'38.962	
12	19.760	27.029	21.896	25.373	1'34.058	294,3	16:19'13.020	
13	19.805	26.994	21.878	25.392	1'34.069	293,5	16:20'47.089	
14	19.700	26.979	21.803	25.349	1'33.831	292,7	16:22'20.920	
15	19.706	26.898	21.908	25.417	1'33.929	293,5	16:23'54.849	
16	19.763	26.918	21.868	25.453	1'34.002	291,9	16:25'28.851	
17	19.752	27.003	21.903	25.306	1'33.964	292,7	16:27'02.815	
18	19.780	26.971	21.920	25.449	1'34.120	292,7	16:28'36.935	
19	19.792	26.935	21.915	25.416	1'34.058	294,3	16:30'10.993	
20	19.827	26.998	21.971	25.576	1'34.372	291,9	16:31'45.365	
Race Time 31'22.968								

3° 22 A. LOWES (1'33.090)							
Lap	Seg.1	Seg.2	Seg.3	Seg.4	Lap Time	km/h	Local Time
1		27.083	21.819	25.153	1'35.142	300,8	16:01'57.539
2	19.652	26.818	21.992	25.135	1'33.597	296,7	16:03'31.136
3	19.577	26.780	21.618	25.115	1'33.090	298,3	16:05'04.226
4	19.718	26.879	21.625	25.093	1'33.315	298,3	16:06'37.541
5	19.639	26.965	21.666	25.103	1'33.373	298,3	16:08'10.914
6	19.568	26.833	21.564	25.168	1'33.133	297,5	16:09'44.047
7	19.587	26.973	21.770	25.200	1'33.530	300,0	16:11'17.577
8	19.618	26.977	21.834	25.215	1'33.644	297,5	16:12'51.221
9	19.664	27.180	21.795	25.256	1'33.895	296,7	16:14'25.116
10	19.626	27.183	21.775	25.191	1'33.775	298,3	16:15'58.891
11	19.646	26.903	21.719	25.220	1'33.488	299,2	16:17'32.379
12	19.594	27.032	21.790	25.282	1'33.698	299,2	16:19'06.077
13	19.583	27.208	21.901	25.402	1'34.094	297,5	16:20'40.171
14	19.679	27.089	21.883	25.344	1'33.995	297,5	16:22'14.166
15	19.607	27.096	21.971	25.495	1'34.169	297,5	16:23'48.335

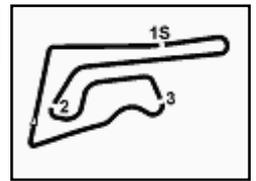
5° 91 L. HASLAM (1'33.546)							
Lap	Seg.1	Seg.2	Seg.3	Seg.4	Lap Time	km/h	Local Time
1		27.396	21.912	25.345	1'35.808	297,5	16:01'58.205
2	19.732	26.926	21.689	25.199	1'33.546	298,3	16:03'31.751
3	19.590	26.904	21.715	25.628	1'33.837	300,8	16:05'05.588
4	19.878	27.006	21.928	25.447	1'34.259	297,5	16:06'39.847
5	19.809	27.029	21.981	25.533	1'34.352	297,5	16:08'14.199
6	19.790	27.213	21.996	25.925	1'34.924	298,3	16:09'49.123
7	19.721	27.146	21.871	25.426	1'34.164	301,7	16:11'23.287
8	19.633	27.109	21.804	25.393	1'33.939	301,7	16:12'57.226
9	19.585	27.199	21.872	25.399	1'34.055	302,5	16:14'31.281
10	19.534	27.117	21.918	25.395	1'33.964	302,5	16:16'05.245
11	19.595	27.396	21.871	25.385	1'34.247	301,7	16:17'39.492
12	19.688	26.954	21.858	25.496	1'33.996	303,4	16:19'13.488
13	19.689	27.183	21.940	25.391	1'34.203	288,0	16:20'47.691
14	19.688	26.925	21.847	25.398	1'33.858	299,2	16:22'21.549
15	19.703	26.939	21.926	25.382	1'33.950	300,0	16:23'55.499
16	19.664	26.937	21.889	25.416	1'33.906	299,2	16:25'29.405
17	19.644	26.906	21.799	25.444	1'33.793	300,8	16:27'03.198
18	19.631	27.004	21.881	25.413	1'33.929	301,7	16:28'37.127
19	19.630	27.084	21.929	25.522	1'34.165	300,8	16:30'11.292
20	19.600	27.114	21.920	25.579	1'34.213	302,5	16:31'45.505
Race Time 31'23.108							

6° 33 M. MELANDRI (1'33.642)							
Lap	Seg.1	Seg.2	Seg.3	Seg.4	Lap Time	km/h	Local Time
1		27.530	22.170	25.256	1'36.245	294,3	16:01'58.642
2	19.543	27.153	21.714	25.232	1'33.642	301,7	16:03'32.284
3	19.583	27.335	21.801	25.560	1'34.279	300,0	16:05'06.563
4	19.828	26.901	21.670	25.576	1'33.975	300,8	16:06'40.538
5	19.529	27.235	21.770	25.287	1'33.821	302,5	16:08'14.359
6	19.676	27.354	21.901	25.953	1'34.884	300,8	16:09'49.243
7	19.651	27.291	21.838	25.396	1'34.176	295,9	16:11'23.419
8	19.621	27.215	21.852	25.396	1'34.084	305,1	16:12'57.503
9	19.519	27.161	21.858	25.427	1'33.965	304,2	16:14'31.468

17/03/2019 P = Pits In/Out - C = Lap Time Cancelled

These data/results cannot be reproduced, stored and/or transmitted in whole or in part by any manner of electronic, mechanical, photocopying, recording, broadcasting or otherwise now known or herein after developed without the previous express consent by the copyright owner, except for reproduction in daily press and regular printed publications on sale to the public within 60 days of the event related to those data/results and always provided that copyright symbol appears together as follows below.

© DORNA WSBK ORGANIZATION Srl 2019



Pirelli Thai Round, 15-17 March 2019 World Superbike - Chronological Analysis Race 2

Buriram 4.554 m

Start at 16:00'22.397

2 / 3

10	19.513	27.140	21.835	25.462	1'33.950	302,5	16:16'05.418	4	20.409	27.449	22.073	25.543	1'35.474	289,5	16:06'44.007
11	19.467	27.213	21.792	25.362	1'33.834	302,5	16:17'39.252	5	20.006	27.124	21.855	25.399	1'34.384	294,3	16:08'18.391
12	19.544	27.168	21.889	25.344	1'33.945	294,3	16:19'13.197	6	19.851	27.152	21.869	25.390	1'34.262	296,7	16:09'52.653
13	19.783	27.159	22.523	25.416	1'34.881	281,3	16:20'48.078	7	19.933	27.199	21.930	25.510	1'34.572	295,9	16:11'27.225
14	19.603	26.985	21.883	25.375	1'33.846	295,1	16:22'21.924	8	19.831	27.474	21.902	25.544	1'34.751	294,3	16:13'01.976
15	19.573	27.007	21.914	25.333	1'33.827	296,7	16:23'55.751	9	19.909	27.476	21.980	25.784	1'35.149	294,3	16:14'37.125
16	19.504	27.077	21.934	25.390	1'33.905	300,8	16:25'29.656	10	19.915	27.553	22.007	25.505	1'34.980	292,7	16:16'12.105
17	19.568	27.039	21.959	25.392	1'33.958	303,4	16:27'03.614	11	19.881	27.595	22.074	26.060	1'35.610	291,1	16:17'47.715
18	19.562	27.004	21.895	25.386	1'33.847	300,8	16:28'37.461	12	19.836	27.603	22.010	25.647	1'35.096	293,5	16:19'22.811
19	19.432	27.112	21.936	25.526	1'34.006	300,8	16:30'11.467	13	19.793	27.396	22.040	25.547	1'34.776	295,1	16:20'57.587
20	19.494	27.232	21.958	26.761	1'35.445	294,3	16:31'46.912	14	19.796	27.437	21.970	25.489	1'34.692	295,1	16:22'32.279
Race Time 31'24.515								15	19.877	27.252	21.904	25.577	1'34.610	295,1	16:24'06.889
								16	19.715	27.427	21.973	25.670	1'34.785	297,5	16:25'41.674
								17	19.740	27.393	21.981	25.623	1'34.737	296,7	16:27'16.411
								18	19.806	27.367	22.005	25.678	1'34.856	295,1	16:28'51.267
								19	19.910	27.345	21.992	25.672	1'34.919	291,1	16:30'26.186
								20	19.935	27.476	21.960	25.586	1'34.957	289,5	16:32'01.143
								Race Time 31'38.746							

7° 11 S. CORTESE (1'33.573)							
Lap	Seg.1	Seg.2	Seg.3	Seg.4	Lap Time	km/h	Local Time
1		27.709	21.902	25.545	1'36.997	290,3	16:01'59.394
2	19.678	26.991	21.613	25.291	1'33.573	295,9	16:03'32.967
3	19.552	27.052	21.726	25.646	1'33.976	300,0	16:05'06.943
4	19.673	27.114	21.682	25.560	1'34.029	300,0	16:06'40.972
5	19.729	27.093	21.729	25.356	1'33.907	295,9	16:08'14.879
6	19.774	27.103	21.857	25.814	1'34.548	297,5	16:09'49.427
7	19.678	27.483	21.915	25.663	1'34.739	295,9	16:11'24.166
8	19.729	27.008	21.749	25.843	1'34.329	298,3	16:12'58.495
9	20.006	27.029	21.767	25.466	1'34.268	292,7	16:14'32.763
10	19.773	26.957	21.715	25.376	1'33.821	292,7	16:16'06.584
11	19.721	27.075	21.678	25.469	1'33.943	293,5	16:17'40.527
12	19.798	27.237	21.879	25.462	1'34.376	294,3	16:19'14.903
13	19.821	27.168	21.736	25.457	1'34.182	292,7	16:20'49.085
14	19.744	26.948	21.602	25.457	1'33.751	292,7	16:22'22.836
15	19.684	26.924	21.683	25.473	1'33.764	294,3	16:23'56.600
16	19.770	27.049	21.693	25.474	1'33.986	294,3	16:25'30.586
17	19.772	27.175	21.830	25.506	1'34.283	291,9	16:27'04.869
18	19.837	27.679	22.092	25.748	1'35.356	291,1	16:28'40.225
19	19.915	27.300	21.964	25.760	1'34.939	289,5	16:30'15.164
20	19.970	27.672	22.238	26.224	1'36.104	288,8	16:31'51.268
Race Time 31'28.871							

10° 81 J. TORRES (1'34.519)							
Lap	Seg.1	Seg.2	Seg.3	Seg.4	Lap Time	km/h	Local Time
1		28.110	22.015	25.625	1'37.884	277,6	16:02'00.281
2	19.877	27.575	21.966	25.619	1'35.037	294,3	16:03'35.318
3	19.979	27.349	21.811	25.542	1'34.681	297,5	16:05'09.999
4	19.878	27.329	21.860	25.521	1'34.588	302,5	16:06'44.587
5	19.875	27.342	22.170	25.347	1'34.734	300,0	16:08'19.321
6	19.928	27.292	21.849	25.531	1'34.600	294,3	16:09'53.921
7	19.906	27.567	21.854	25.423	1'34.750	292,7	16:11'28.671
8	19.908	27.210	21.947	25.454	1'34.519	294,3	16:13'03.190
9	19.921	27.319	21.863	25.460	1'34.563	292,7	16:14'37.753
10	19.862	27.348	21.857	25.602	1'34.669	294,3	16:16'12.422
11	19.829	27.478	22.056	25.682	1'35.045	295,9	16:17'47.467
12	20.002	27.358	22.022	25.464	1'34.846	291,1	16:19'22.313
13	19.925	27.462	21.982	25.525	1'34.894	291,9	16:20'57.207
14	19.908	27.187	22.023	25.444	1'34.562	288,8	16:22'31.769
15	19.959	27.247	21.996	25.534	1'34.736	289,5	16:24'06.505
16	19.980	27.311	22.036	25.504	1'34.831	287,2	16:25'41.336
17	19.914	27.272	22.110	25.476	1'34.772	289,5	16:27'16.108
18	20.069	27.533	22.068	25.704	1'35.374	289,5	16:28'51.482
19	19.709	27.505	22.001	25.803	1'35.018	297,5	16:30'26.500
20	19.879	27.357	22.069	25.406	1'34.711	292,7	16:32'01.211
Race Time 31'38.814							

8° 21 M. RINALDI (1'33.831)							
Lap	Seg.1	Seg.2	Seg.3	Seg.4	Lap Time	km/h	Local Time
1		28.214	22.308	25.485	1'38.091	274,8	16:02'00.488
2	19.644	27.485	22.026	25.613	1'34.768	298,3	16:03'35.256
3	19.602	27.292	22.031	25.421	1'34.346	305,1	16:05'09.602
4	19.620	27.379	21.962	25.553	1'34.514	302,5	16:06'44.116
5	19.558	27.104	21.852	25.317	1'33.831	302,5	16:08'17.947
6	19.575	27.092	21.982	25.500	1'34.149	302,5	16:09'52.096
7	19.495	27.170	21.856	25.334	1'33.855	303,4	16:11'25.951
8	19.532	27.174	21.945	25.429	1'34.080	304,2	16:13'00.031
9	19.511	27.176	21.863	25.384	1'33.934	303,4	16:14'33.965
10	19.446	27.246	21.986	25.317	1'33.995	304,2	16:16'07.960
11	19.575	27.166	21.911	25.382	1'34.034	303,4	16:17'41.994
12	19.429	27.229	22.031	25.457	1'34.146	304,2	16:19'16.140
13	19.470	27.370	22.108	25.593	1'34.541	303,4	16:20'50.681
14	19.492	27.216	22.037	25.361	1'34.106	303,4	16:22'24.787
15	19.591	27.429	22.064	25.595	1'34.679	301,7	16:23'59.466
16	19.548	27.508	22.031	25.697	1'34.784	300,0	16:25'34.250
17	19.595	27.558	22.194	25.719	1'35.066	300,0	16:27'09.316
18	19.609	27.564	22.167	25.752	1'35.092	300,8	16:28'44.408
19	19.620	27.555	22.190	26.059	1'35.424	299,2	16:30'19.832
20	19.717	27.834	22.395	26.653	1'36.599	296,7	16:31'56.431
Race Time 31'34.034							

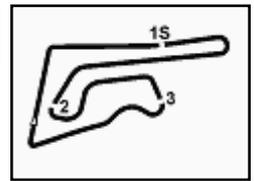
11° 28 M. REITERBERGER (1'34.480)							
Lap	Seg.1	Seg.2	Seg.3	Seg.4	Lap Time	km/h	Local Time
1		28.048	22.047	25.548	1'37.714	278,4	16:02'00.111
2	19.884	27.365	22.001	25.463	1'34.713	292,7	16:03'34.824
3	20.010	27.490	22.025	25.507	1'35.032	295,9	16:05'09.856
4	19.915	27.305	21.843	25.525	1'34.588	297,5	16:06'44.444
5	19.814	27.324	22.556	25.626	1'35.320	297,5	16:08'19.764
6	19.923	28.097	22.217	25.797	1'36.034	295,9	16:09'55.798
7	19.911	27.201	21.978	25.661	1'34.751	294,3	16:11'30.549
8	19.884	27.230	21.916	25.450	1'34.480	294,3	16:13'05.029
9	19.888	27.217	21.885	25.495	1'34.485	294,3	16:14'39.514
10	19.889	27.695	21.902	25.611	1'35.097	294,3	16:16'14.611
11	19.955	27.207	22.732	25.723	1'35.617	292,7	16:17'50.228
12	20.014	27.321	22.018	25.714	1'35.067	293,5	16:19'25.295
13	19.994	27.335	21.962	25.641	1'34.932	293,5	16:21'00.227
14	19.956	27.358	21.932	25.687	1'34.933	291,9	16:22'35.160
15	19.946	27.323	22.079	25.708	1'35.056	291,9	16:24'10.216
16	19.930	27.624	22.074	25.694	1'35.322	291,9	16:25'45.538
17	19.984	27.416	22.060	25.680	1'35.140	291,9	16:27'20.678
18	20.162	27.522	22.044	25.792	1'35.520	288,8	16:28'56.198
19	20.000	27.446	22.169	26.497	1'36.112	290,3	16:30'32.310
20	20.114	27.634	22.193	25.900	1'35.841	288,8	16:32'08.151

9° 54 T. RAZGATLIOGLU (1'34.262)							
Lap	Seg.1	Seg.2	Seg.3	Seg.4	Lap Time	km/h	Local Time
1		27.909	22.011	25.490	1'37.311	294,3	16:01'59.708
2	19.690	27.281	21.910	25.418	1'34.299	299,2	16:03'34.007
3	19.878	27.248	21.879	25.521	1'34.526	299,2	16:05'08.533

17/03/2019 P = Pits In/Out - C = Lap Time Cancelled

These data/results cannot be reproduced, stored and/or transmitted in whole or in part by any manner of electronic, mechanical, photocopying, recording, broadcasting or otherwise now known or herein after developed without the previous express consent by the copyright owner, except for reproduction in daily press and regular printed publications on sale to the public within 60 days of the event related to those data/results and always provided that copyright symbol appears together as follows below.

© D



Buriram 4.554 m

3 / 3

Race Time 4'45.871

Pirelli Thai Round, 15-17 March 2019 World Superbike - Chronological Analysis Race 2

Start at 16:00'22.397

Race Time 31'45.754

12° 23 R. KIYONARI (1'34.869)							
Lap	Seg.1	Seg.2	Seg.3	Seg.4	Lap Time	km/h	Local Time
1		28.224	22.332	25.706	1'38.727	282,0	16:02'01.124
2	19.868	27.427	22.031	25.595	1'34.921	295,9	16:03'36.045
3	19.849	27.437	21.902	25.745	1'34.933	300,0	16:05'10.978
4	19.831	27.556	21.995	25.725	1'35.107	295,9	16:06'46.085
5	19.945	27.602	22.257	25.681	1'35.485	296,7	16:08'21.570
6	19.892	27.498	21.916	25.589	1'34.895	298,3	16:09'56.465
7	19.800	27.550	21.927	25.592	1'34.869	297,5	16:11'31.334
8	19.887	27.748	21.928	25.718	1'35.281	292,7	16:13'06.615
9	19.924	27.593	22.330	26.075	1'35.922	294,3	16:14'42.537
10	19.895	28.080	22.130	25.798	1'35.903	297,5	16:16'18.440
11	19.833	27.609	22.195	25.841	1'35.478	295,9	16:17'53.918
12	19.835	27.430	22.102	25.683	1'35.050	295,1	16:19'28.968
13	19.840	27.714	23.047	26.000	1'36.601	290,3	16:21'05.569
14	19.784	28.783	22.274	25.884	1'36.725	298,3	16:22'42.294
15	19.784	29.569	22.540	26.092	1'37.985	296,7	16:24'20.279
16	19.932	27.897	22.419	26.018	1'36.266	293,5	16:25'56.545
17	19.941	28.103	22.275	26.024	1'36.343	290,3	16:27'32.888
18	19.895	28.113	22.826	26.019	1'36.853	295,1	16:29'09.741
19	19.848	27.983	22.371	25.842	1'36.044	291,9	16:30'45.785
20	19.833	27.678	22.294	25.908	1'35.713	295,9	16:32'21.498

Race Time 31'59.101

13° 52 A. DELBIANCO (1'36.142)							
Lap	Seg.1	Seg.2	Seg.3	Seg.4	Lap Time	km/h	Local Time
1		28.285	22.253	25.785	1'38.977	283,5	16:02'01.374
2	20.238	28.685	22.395	25.971	1'37.289	287,2	16:03'38.663
3	20.439	28.096	22.512	26.054	1'37.101	283,5	16:05'15.764
4	20.509	28.088	22.439	25.913	1'36.949	280,5	16:06'52.713
5	20.511	28.009	22.285	25.904	1'36.709	282,7	16:08'29.422
6	20.488	27.970	22.312	26.012	1'36.782	282,0	16:10'06.204
7	20.424	28.069	22.343	25.888	1'36.724	282,7	16:11'42.928
8	20.462	27.809	22.349	26.114	1'36.734	280,5	16:13'19.662
9	20.570	27.869	22.480	25.872	1'36.791	279,8	16:14'56.453
10	20.383	27.832	22.260	25.831	1'36.306	281,3	16:16'32.759
11	20.388	27.941	22.315	25.863	1'36.507	280,5	16:18'09.266
12	20.468	27.751	22.306	25.981	1'36.506	281,3	16:19'45.772
13	20.484	27.835	22.265	25.729	1'36.313	279,8	16:21'22.085
14	20.388	27.856	22.200	25.886	1'36.330	280,5	16:22'58.415
15	20.369	27.776	22.199	25.798	1'36.142	282,7	16:24'34.557
16	20.463	27.734	22.251	25.920	1'36.368	281,3	16:26'10.925
17	20.380	27.817	22.166	25.870	1'36.233	280,5	16:27'47.158
18	20.411	27.777	22.208	25.983	1'36.379	280,5	16:29'23.537
19	20.403	27.852	22.240	25.980	1'36.475	279,8	16:31'00.012
20	20.383	27.891	22.324	25.953	1'36.551	280,5	16:32'36.563

Race Time 32'14.166

RET 7 C. DAVIES (1'33.711)							
Lap	Seg.1	Seg.2	Seg.3	Seg.4	Lap Time	km/h	Local Time
1		27.410	22.214	25.378	1'36.506	282,0	16:01'58.903
2	19.469	27.193	21.781	25.268	1'33.711	293,5	16:03'32.614
3	19.432	27.038	21.858	25.541	1'33.869	294,3	16:05'06.483
4	19.637	26.917	21.875	26.445	1'34.874	302,5	16:06'41.357
5	19.515	27.240	21.927	25.391	1'34.073	305,1	16:08'15.430
6	19.524	27.068	22.164	25.467	1'34.223	305,9	16:09'49.653
7	19.496	27.346	21.836	25.591	1'34.269	301,7	16:11'23.922

Race Time 11'01.525

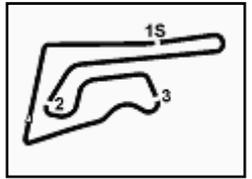
RET 66 T. SYKES (1'34.514)							
Lap	Seg.1	Seg.2	Seg.3	Seg.4	Lap Time	km/h	Local Time
1		27.420	22.121	25.510	1'36.822	298,3	16:01'59.219
2	19.860	27.394	21.876	25.405	1'34.535	295,9	16:03'33.754
3	19.883	27.216	21.998	25.417	1'34.514	295,1	16:05'08.268

17/03/2019

P = Pits In/Out - C = Lap Time Cancelled

These data/results cannot be reproduced, stored and/or transmitted in whole or in part by any manner of electronic, mechanical, photocopying, recording, broadcasting or otherwise now known or herein after developed without the previous express consent by the copyright owner, except for reproduction in daily press and regular printed publications on sale to the public within 60 days of the event related to those data/results and always provided that copyright symbol appears together as follows below.

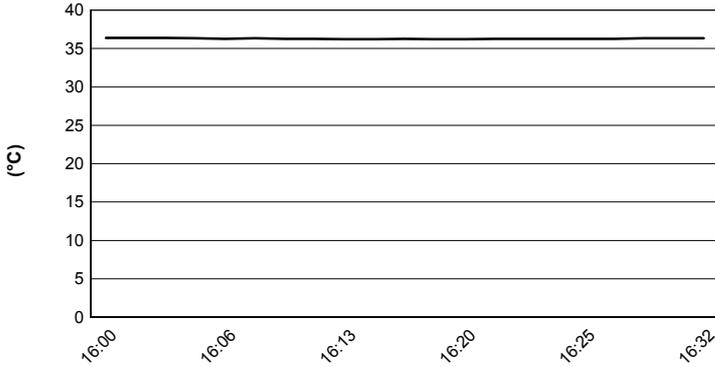
© DORNA WSBK ORGANIZATION Srl 2019



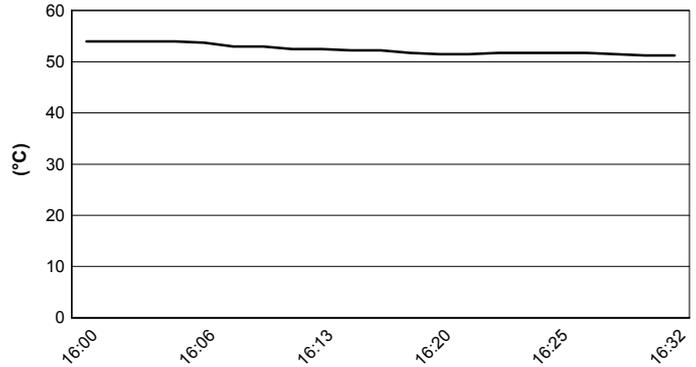
Buriram 4.554 m

Pirelli Thai Round, 15-17 March 2019
World Superbike - Weather Report Race 2
Session started 16:00 - Session ended 16:32

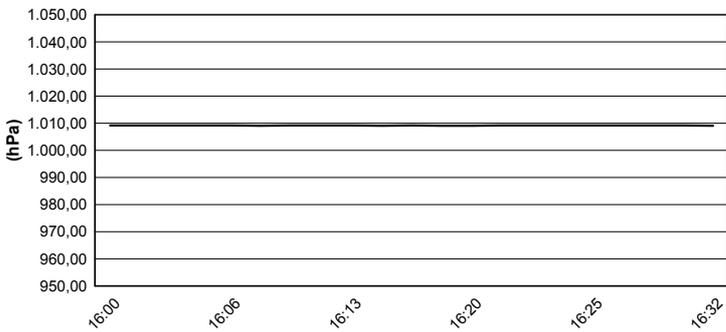
Air Temperature



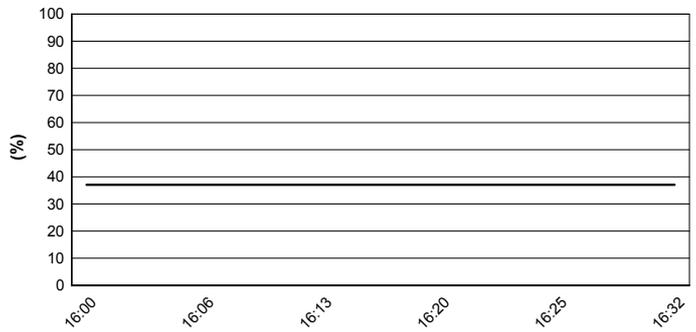
Track Temperature



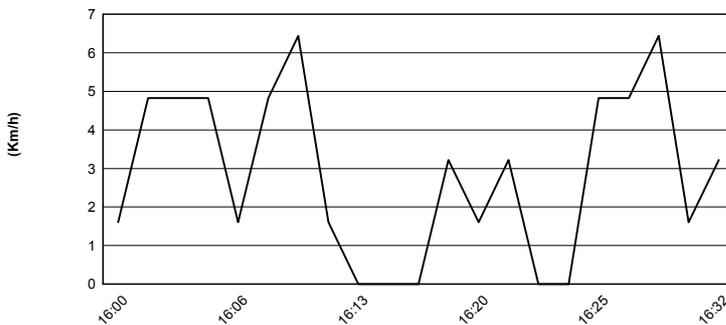
Air Pressure



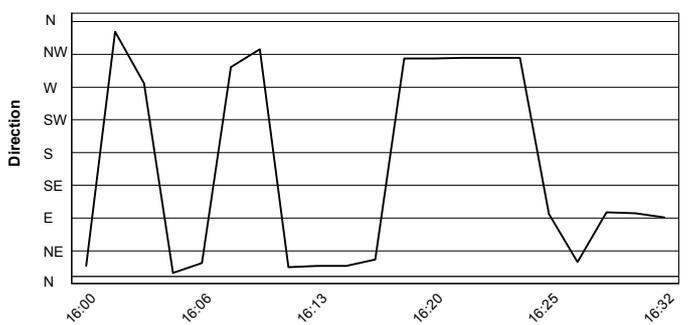
Humidity



Wind Speed



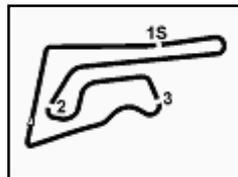
Wind Direction



17/03/2019

These data/results cannot be reproduced, stored and/or transmitted in whole or in part by any manner of electronic, mechanical, photocopying, recording, broadcasting or otherwise now known or herein after developed without the previous express consent by the copyright owner, except for reproduction in daily press and regular printed publications on sale to the public within 60 days of the event related to those data/results and always provided that copyright symbol appears together as follows below.

© DORNA WSBK ORGANIZATION Srl 2019



Buriram 4.554 m

1 / 2

Pirelli Thai Round, 15-17 March 2019
World Superbike - Championship Standings

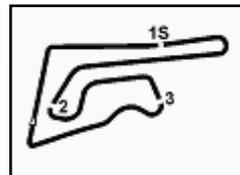
Points	Points From First	Points From Previous	February 24 PHILLIP ISLAND		March 17 BURIRAM		April 7 ARAGON	April 14 ASSEN	May 12 IMOLA	June 9 JEREZ	June 23 MISANO	July 7 DONINGTON PARK	July 14 LAGUNA SECA	September 8 PORTIMAO	September 24 MAGNY COURS	October 13 VILLICUM	October 26 LOSAIL			
			25	25	25	25														
1	BAUTISTA Alvaro (ESP)	124	25	25	25	25														
2	REA Jonathan (GBR)	98	26	12	12	9														
3	LOWES Alex (GBR)	69	55	29	13	11	16	16												
4	VAN DER MARK Michael (NED)	61	63	8	11	13	13	13												
5	MELANDRI Marco (ITA)	54	70	7	16	10	10	10												
6	HASLAM Leon (GBR)	51	73	3	1	16	11	11												
7	CORTESE Sandro (GER)	40	84	11	8	8	9	9												
8	RINALDI Michael Ruben (ITA)	25	99	15	7		8	8												
9	RAZGATLIOGLU Toprak (TUR)	24	100	1	10		6	7												
10	SYKES Tom (GBR)	19	105	5	9	3	7													
11	DAVIES Chaz (GBR)	18	106	1	6	9	1													
12	TORRES Jordi (ESP)	18	106	0	5	2	5	6												
13	REITERBERGER Markus (GER)	14	110	4	3	4	2	5												
14	LAVERTY Eugene (IRL)	12	112	2	4	7														
15	MERCADO Leandro (ARG)	11	113	1	2	5	4													
16	CAMIER Leon (GBR)	9	115	2	6	3														
17	KIYONARI Ryuichi (JPN)	5	119	4	1	4														
18	DELBIANCO Alessandro (ITA)	3	121	2		3														

17/03/2019 First Line: Race 1 & 2 - Second Line: Tissot Superpole Race

These data/results cannot be reproduced, stored and/or transmitted in whole or in part by any manner of electronic, mechanical, photocopying, recording, broadcasting or otherwise now known or herein after developed without the previous express consent by the copyright owner, except for reproduction in daily press and regular printed publications on sale to the public within 60 days of the event related to those data/results and always provided that copyright symbol appears together as follows below.

© DORNA WSBK ORGANIZATION Srl 2019





Buriram 4.554 m

Pirelli Thai Round, 15-17 March 2019
World Superbike - Championship Standings

2 / 2

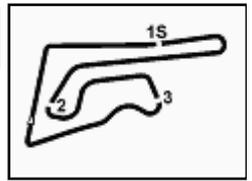
Points	Points From First	Points From Previous	Independent Riders														
			February 24 PHILLIP ISLAND	March 17 BURIRAM	April 7 ARAGON	April 14 ASSEN	May 12 IMOLA	June 9 JEREZ	June 23 MISANO	July 7 DONINGTON PARK	July 14 LAGUNA SECA	September 8 PORTIMAO	September 24 MAGNY COURS	October 13 VILLICUM	October 26 LOSAIL		
1 MELANDRI Marco (ITA)	54		16 10 4 4	10 10 4 4													
2 CORTESE Sandro (GER)	40 14		8 8 3 3	9 9 3 3													
3 RINALDI Michael Ruben (ITA)	25 29 15		7 2	8 8													
4 RAZGATLIOGLU Toprak (TUR)	24 30 1		10	6 7 1													
5 TORRES Jordi (ESP)	18 36 6		5 2	5 6													
6 LAVERTY Eugene (IRL)	12 42 6		4 7 1														
7 MERCADO Leandro (ARG)	11 43 1		2 5	4													
8 DELBIANCO Alessandro (ITA)	3 51 8			3													

17/03/2019 First Line: Race 1 & 2 - Second Line: Tissot Superpole Race

These data/results cannot be reproduced, stored and/or transmitted in whole or in part by any manner of electronic, mechanical, photocopying, recording, broadcasting or otherwise now known or herein after developed without the previous express consent by the copyright owner, except for reproduction in daily press and regular printed publications on sale to the public within 60 days of the event related to those data/results and always provided that copyright symbol appears together as follows below.

© DORNA WSBK ORGANIZATION Srl 2019





Buriram 4.554 m

Pirelli Thai Round, 15-17 March 2019
World Superbike - Manufacturers Standings

	Points	Points From First	Points From Previous	February 24 PHILLIP ISLAND		March 17 BURIRAM		April 7 ARAGON	April 14 ASSEN	May 12 IMOLA	June 9 JEREZ	June 23 MISANO	July 7 DONINGTON PARK	July 14 LAGUNA SECA	September 8 PORTIMAO	September 24 MAGNY COURS	October 13 VILLICUM	October 26 LOSAIL			
				25	25	25	25														
1 DUCATI	124			12	12	12	12														
2 KAWASAKI	98	26		9	9	9	9														
3 YAMAHA	74	50	24	6	6	6	6														
4 BMW	25	99	49	4	4	4	4														
5 HONDA	13	111	12																		

17/03/2019 First Line: Race 1 & 2 - Second Line: Tissot Superpole Race

These data/results cannot be reproduced, stored and/or transmitted in whole or in part by any manner of electronic, mechanical, photocopying, recording, broadcasting or otherwise now known or herein after developed without the previous express consent by the copyright owner, except for reproduction in daily press and regular printed publications on sale to the public within 60 days of the event related to those data/results and always provided that copyright symbol appears together as follows below.

© DORNA WSBK ORGANIZATION Srl 2019

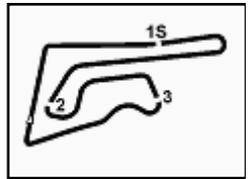
FIGR PERUGIA TIMING



Official Tyre Supplier



Official Timekeeper



Pirelli Thai Round, 15-17 March 2019 World Superbike - Team Standings

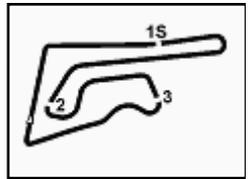
Buriram 4.554 m
1 / 2

		February 24 PHILLIP ISLAND	March 17 BURIRAM	April 7 ARAGON	April 14 ASSEN	May 12 IMOLA	June 9 JEREZ	June 23 MISANO	July 7 DONINGTON PARK	July 14 LAGUNA SECA	September 8 PORTIMAO	September 24 MAGNY COURS	October 13 VILLICUM	October 26 LOSAIL	
1 Kawasaki Racing Team WorldSBK		149													
REA Jonathan	98	20 9	20 9	20 9											
HASLAM Leon	51	1 7	16 5	11 5											
2 ARUBA.IT Racing - Ducati		142 (-7)													
BAUTISTA Alvaro	124	25 12	25 12	25 12											
DAVIES Chaz	18	6	9	1 2											
3 Pata Yamaha WorldSBK Team		130 (-19)													
LOWES Alex	69	13 6	11 7	16 7	16										
VAN DER MARK Michael	61	11 5	13 5	13 6	13										
4 GRT Yamaha WorldSBK*		94 (-55)													
MELANDRI Marco	54	16 4	10 4	10 4	10										
CORTESE Sandro	40	8 3	8 3	9 3	9										
5 BMW Motorrad WorldSBK Team		33 (-116)													
SYKES Tom	19	9	3	7											
REITERBERGER Markus	14	3	4	2	5										
6 BARNI Racing Team		25 (-124)													
RINALDI Michael Ruben	25	7 2	8	8											
7 Turkish Puccetti Racing*		24 (-125)													
RAZGATLIOGLU Toprak	24	10		6 1	7										
8 Team Pedercini Racing*		18 (-131)													
TORRES Jordi	18	5	2	5	6										
9 Moriwaki Althea Honda Team		14 (-135)													
CAMIER Leon	9		6	3											
KIYONARI Ryuichi	5		1	4											
10 Team Goeleven*		12 (-137)													
LAVERTY Eugene	12	4 1	7												
11 Orelac Racing VerdNatura*		11 (-138)													
MERCADO Leandro	11	2	5	4											
12 Althea Mie Racing Team*		3 (-146)													
DELBIANCO Alessandro	3			3											

17/03/2019 * Independent teams

These data/results cannot be reproduced, stored and/or transmitted in whole or in part by any manner of electronic, mechanical, photocopying, recording, broadcasting or otherwise now known or herein after developed without the previous express consent by the copyright owner, except for reproduction in daily press and regular printed publications on sale to the public within 60 days of the event related to those data/results and always provided that copyright symbol appears together as follows below.

© DORNA WSBK ORGANIZATION Srl 2019



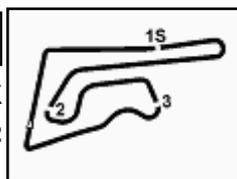
Pirelli Thai Round, 15-17 March 2019
World Superbike - Team Standings

Buriram 4.554 m
2 / 2

February 24 PHILLIP ISLAND	March 17 BURIRAM	April 7 ARAGON	April 14 ASSEN	May 12 IMOLA	June 9 JEREZ	June 23 MISANO	July 7 DONINGTON PARK	July 14 LAGUNA SECA	September 8 PORTIMAO	September 24 MAGNY COURS	October 13 VILLICUM	October 26 LOSAIL
-------------------------------	---------------------	-------------------	-------------------	-----------------	-----------------	-------------------	--------------------------	------------------------	-------------------------	-----------------------------	------------------------	----------------------

Independent Teams												
1 GRT Yamaha WorldSBK 94												
MELANDRI Marco	54	16 4	10 10	10 4								
CORTESE Sandro	40	8 3	8 3	9 3								
2 Turkish Puccetti Racing 24 (-70)												
RAZGATLIOGLU Toprak	24	10	6 1	7 1								
3 Team Pedercini Racing 18 (-76)												
TORRES Jordi	18	5 2	5 6									
4 Team Goeleven 12 (-82)												
LAVERTY Eugene	12	4 1	7 1									
5 Orelac Racing VerdNatura 11 (-83)												
MERCADO Leandro	11	2 5	4									
6 Althea Mie Racing Team 3 (-91)												
DELBIANCO Alessandro	3		3									

17/03/2019
These data/results cannot be reproduced, stored and/or transmitted in whole or in part by any manner of electronic, mechanical, photocopying, recording, broadcasting or otherwise now known or herein after developed without the previous express consent by the copyright owner, except for reproduction in daily press and regular printed publications on sale to the public within 60 days of the event related to those data/results and always provided that copyright symbol appears together as follows below.
© DORNA WSBK ORGANIZATION Srl 2019


Pirelli Thai Round, 15-17 March 2019
World Superbike - Race Winners

	2016	2017	2018	2019
01 Phillip Island	RC1: Rea J. (GBR) KAW RC2: Rea J. (GBR) KAW	RC1: Rea J. (GBR) KAW RC2: Rea J. (GBR) KAW	RC1: Melandri M. (ITA) DUC RC2: Melandri M. (ITA) DUC	RC1: Bautista A. (ESP) DUC SPRC: Bautista A. (ESP) DUC
02 Chang	RC1: Rea J. (GBR) KAW RC2: Sykes T. (GBR) KAW	RC1: Rea J. (GBR) KAW RC2: Rea J. (GBR) KAW	RC1: Rea J. (GBR) KAW RC2: Davies C. (GBR) DUC	RC1: Bautista A. (ESP) DUC SPRC: Bautista A. (ESP) DUC
03 Motorland Aragon	RC1: Davies C. (GBR) DUC RC2: Davies C. (GBR) DUC	RC1: Rea J. (GBR) KAW RC2: Davies C. (GBR) DUC	RC1: Rea J. (GBR) KAW RC2: Davies C. (GBR) DUC	
04 TT Circuit Assen	RC1: Rea J. (GBR) KAW RC2: Rea J. (GBR) KAW	RC1: Rea J. (GBR) KAW RC2: Rea J. (GBR) KAW	RC1: Rea J. (GBR) KAW RC2: Sykes T. (GBR) KAW	
05 Autodromo Imola	RC1: Davies C. (GBR) DUC RC2: Davies C. (GBR) DUC	RC1: Davies C. (GBR) DUC RC2: Davies C. (GBR) DUC	RC1: Rea J. (GBR) KAW RC2: Rea J. (GBR) KAW	
06 Jerez	RC1: Davies C. (GBR) DUC RC2: Davies C. (GBR) DUC	RC1: Rea J. (GBR) KAW RC2: Rea J. (GBR) KAW		
07 Misano World Circuit	RC1: Rea J. (GBR) KAW RC2: Rea J. (GBR) KAW	RC1: Sykes T. (GBR) KAW RC2: Melandri M. (ITA) DUC	RC1: Rea J. (GBR) KAW RC2: Rea J. (GBR) KAW	
08 Donington Park	RC1: Sykes T. (GBR) KAW RC2: Sykes T. (GBR) KAW	RC1: Sykes T. (GBR) KAW RC2: Rea J. (GBR) KAW	RC1: van der Mark M. (NED) YAM RC2: van der Mark M. (NED) YAM	
09 Laguna Seca	RC1: Rea J. (GBR) KAW RC2: Sykes T. (GBR) KAW	RC1: Davies C. (GBR) DUC RC2: Rea J. (GBR) KAW	RC1: Rea J. (GBR) KAW RC2: Rea J. (GBR) KAW	
10 Portimão		RC1: Rea J. (GBR) KAW RC2: Rea J. (GBR) KAW	RC1: Rea J. (GBR) KAW RC2: Rea J. (GBR) KAW	
11 Magny-Cours	RC1: Davies C. (GBR) DUC RC2: Davies C. (GBR) DUC	RC1: Rea J. (GBR) KAW RC2: Davies C. (GBR) DUC	RC1: Rea J. (GBR) KAW RC2: Rea J. (GBR) KAW	
12 Villicum Circuit			RC1: Rea J. (GBR) KAW RC2: Rea J. (GBR) KAW	
13 Losail	RC1: Davies C. (GBR) DUC RC2: Davies C. (GBR) DUC	RC1: Rea J. (GBR) KAW RC2: Rea J. (GBR) KAW	RC1: Rea J. (GBR) KAW RC2: Cancelled	

2019
6 A. Bautista
ALL TIMES

71 J. Rea	16 N. Hodgson	7 B. Bostrom	2 D. Chandler	1 A. Vieira
59 C. Fogarty	16 J. Toseland	6 A. Bautista	2 P. Goddard	1 A. Morillas
52 T. Bayliss	14 J. Kocinski	5 D. Tardozzi	2 M. Lucchinelli	1 G. Goodfellow
43 N. Haga	14 S. Russell	5 L. Haslam	2 M. Dowson	1 P. Picotte
34 T. Sykes	14 B. Spies	4 R. Phillis	2 K. Magee	1 T. Kipp
33 T. Corser	13 A. Slight	4 Y. Kagayama	2 H. Izutsu	1 A. Meklau
31 C. Edwards	13 E. Laverty	4 M. Fabrizio	2 S. Byrne	1 J. Reynolds
29 C. Davies	11 S. Mertens	3 M. Doohan	2 M. Neukirchner	1 C. Walker
27 D. Polen	11 R. Xaus	3 A. Yanagawa	2 L. Baz	1 N. Hayden
24 C. Checa	11 R. Laconi	3 M. Tamada	2 M. van der Mark	1 A. Pitt
23 R. Roche	10 F. Pirovano	3 L. Lanzi	1 A. Ryo	1 G. McCoy
22 M. Melandri	10 C. Vermeulen	3 R. Kiyonari	1 K. Kitagawa	1 F. Nieto
21 M. Biaggi	9 S. Guintoli	3 C. Crutchlow	1 Y. Takeda	1 A. Barros
17 P. Chili	8 F. Merkel	2 M. Lucchiari	1 T. Aoki	1 J. Torres
16 G. Falappa	8 A. Gobert	2 T. Rymer	1 J. Whitham	1 A. Lowes

17/03/2019

These data/results cannot be reproduced, stored and/or transmitted in whole or in part by any manner of electronic, mechanical, photocopying, recording, broadcasting or otherwise now known or herein after developed without the previous express consent by the copyright owner, except for reproduction in daily press and regular printed publications on sale to the public within 60 days of the event related to those data/results and always provided that copyright symbol appears together as follows below.

© DORNA WSBK ORGANIZATION Srl 2019

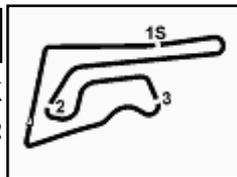
FICR PERUGIA TIMING



Official Tyre Supplier



Official Timekeeper



Buriram 4.554 m

Pirelli Thai Round, 15-17 March 2019 World Superbike - Best Laps & Speeds

No.	Rider Bike	Nat	Best Lap		FP1		FP2		FP3		SP		RC1		WUP		SPRC		RC2	
			LL	SPD	LL	SPD	LL	SPD	LL	SPD	LL	SPD	LL	SPD	LL	SPD	LL	SPD	LL	SPD
1	19 A. BAUTISTA Ducati Panigale V4 R	ESP	1'31.912		1'33.089	309,4	1'32.971	308,5	1'32.972	310,3	1'31.912	313,9	1'32.724	309,4	1'32.755	310,3	1'32.933	309,4	1'32.785	308,5
2	1 J. REA Kawasaki ZX-10RR	GBR	1'32.341		1'33.288	301,6	1'33.269	301,6	1'33.170	299,1	1'32.341	303,3	1'32.763	302,5	1'32.897	298,3	1'32.880	301,6	1'33.128	300,0
3	22 A. LOWES Yamaha YZF R1	GBR	1'32.440		1'34.150	299,1	1'33.550	303,3	1'33.349	299,1	1'32.440	310,3	1'33.167	304,2	1'33.041	295,0	1'33.097	299,1	1'33.090	300,8
4	11 S. CORTESE Yamaha YZF R1	GER	1'32.608		1'34.189	295,0	1'33.465	295,0	1'33.545	295,0	1'32.608	301,6	1'33.881	297,5	1'33.537	293,4	1'33.538	301,6	1'33.573	300,0
5	91 L. HASLAM Kawasaki ZX-10RR	GBR	1'32.688		1'34.556	298,3	1'33.797	302,5	1'33.549	302,5	1'32.688	305,0	1'33.272	304,2	1'33.256	299,1	1'33.646	303,3	1'33.546	303,3
6	66 T. SYKES BMW S1000 RR	GBR	1'32.909		1'34.029	295,8	1'34.022	294,2	1'33.603	295,0	1'32.909	300,0	1'33.767	300,0			1'34.130	297,5	1'34.514	298,3
7	60 M. VAN DER MARK Yamaha YZF R1	NED	1'32.923		1'33.911	298,3	1'33.562	295,0	1'33.583	299,1	1'33.243	306,8	1'33.493	298,3	1'32.923	302,5	1'33.467	301,6	1'33.549	302,5
8	33 M. MELANDRI Yamaha YZF R1	ITA	1'33.002		1'34.025	295,8	1'33.624	297,5	1'33.774	301,6	1'33.002	305,0	1'33.334	303,3	1'33.096	296,7	1'33.392	303,3	1'33.642	305,0
9	7 C. DAVIES Ducati Panigale V4 R	GBR	1'33.025		1'34.244	306,8	1'34.093	304,2	1'33.833	302,5	1'33.196	305,9	1'33.801	306,8	1'33.025	304,2	1'33.443	309,4	1'33.711	305,9
10	50 E. LAVERTY Ducati Panigale V4 R	IRL	1'33.037		1'34.291	301,6	1'33.899	300,0	1'34.087	302,5	1'33.037	307,6	1'34.173	304,2						
11	28 M. REITERBERGER BMW S1000 RR	GER	1'33.257		1'34.933	295,0	1'34.327	295,0	1'33.910	295,0	1'33.257	300,0	1'34.592	300,0	1'33.684	292,6	1'34.391	296,7	1'34.480	297,5
12	2 L. CAMIER Honda CBR1000RR	GBR	1'33.269		1'34.853	295,0	1'33.947	296,7	1'34.466	296,7	1'33.269	302,5	1'34.475	302,5	1'34.072	295,8	1'34.541	300,8		
13	21 M. RINALDI Ducati Panigale V4 R	ITA	1'33.410		1'35.688	300,8	1'34.550	299,1	1'34.482	302,5	1'33.651	306,8	1'33.892	305,9	1'33.410	300,8	1'34.252	302,5	1'33.831	305,0
14	54 T. RAZGATLIOGLU Kawasaki ZX-10RR	TUR	1'33.466		1'35.208	292,6	1'34.971	295,0	1'34.536	295,8	1'33.466	300,8	1'34.364	300,8	1'33.555	295,8	1'33.708	300,0	1'34.262	299,1
15	36 L. MERCADO Kawasaki ZX-10RR	ARG	1'33.529		1'35.199	291,8	1'34.666	292,6	1'34.407	296,7	1'33.529	296,7	1'34.302	296,7	1'34.299	289,5	1'34.558	295,0		
16	81 J. TORRES Kawasaki ZX-10RR	ESP	1'33.535		1'34.741	293,4	1'34.520	290,3	1'34.273	293,4	1'33.535	302,5	1'34.226	302,5	1'34.004	296,7	1'34.624	301,6	1'34.519	302,5
17	23 R. KIYONARI Honda CBR1000RR	JPN	1'33.758		1'34.967	297,5	1'34.783	300,0	1'34.271	300,0	1'33.758	303,3	1'35.111	300,8	1'33.966	297,5			1'34.869	300,0
18	99 T. WAROKORN Kawasaki ZX-10RR	THA	1'33.817		1'35.927	297,5	1'34.945	302,5	1'34.501	301,6	1'33.817	305,9	1'34.684	305,0	1'34.239	300,0	1'34.414	300,0		
19	52 A. DELBIANCO Honda CBR1000RR	ITA	1'35.596		1'36.972	281,9	1'35.727	283,4	1'35.757	285,7	1'35.596	287,2	1'36.626	287,2	1'35.810	284,2	1'35.948	284,2	1'36.142	287,2

17/03/2019

These data/results cannot be reproduced, stored and/or transmitted in whole or in part by any manner of electronic, mechanical, photocopying, recording, broadcasting or otherwise now known or herein after developed without the previous express consent by the copyright owner, except for reproduction in daily press and regular printed publications on sale to the public within 60 days of the event related to those data/results and always provided that copyright symbol appears together as follows below.

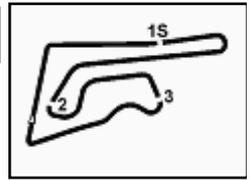
© DORNA WSBK ORGANIZATION Srl 2019

PIRELLI PERUGIA TIMING


Official Tyre Supplier



Official Timekeeper



Pirelli Thai Round, 15-17 March 2019
World Superbike - Pirelli Best Lap Award

Buriram 4.554 m

Points	Points From First	Points From Previous	February 24	March 17	April 7	April 14	May 12	June 9	June 23	July 7	July 14	September 8	September 24	October 13	October 26
			PHILLIP ISLAND	BURIRAM	ARAGON	ASSEN	IMOLA	JEREZ	MISANO	DONINGTON PARK	LAGUNA SECA	PORTIMAO	MAGNY COURS	VILLICUM	LOSAIL
1 BAUTISTA Alvaro (ESP)	4		1 1	1 1											

17/03/2019 First Line: Race 1 & 2 - Second Line: Tissot Superpole Race

These data/results cannot be reproduced, stored and/or transmitted in whole or in part by any manner of electronic, mechanical, photocopying, recording, broadcasting or otherwise now known or herein after developed without the previous express consent by the copyright owner, except for reproduction in daily press and regular printed publications on sale to the public within 60 days of the event related to those data/results and always provided that copyright symbol appears together as follows below.

© DORNA WSBK ORGANIZATION Srl 2019

