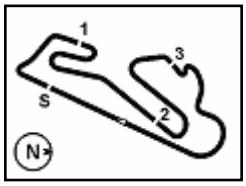

Pirelli Estoril Round, 16 - 18 October 2020

Chronological Analysis Tissot Superpole

Circuito Estoril 4.182 m

1° 54 T. RAZGATLIOGLU (1'36.154)

Lap	Seg.1	Seg.2	Seg.3	Seg.4	Lap Time	km/h	Local Time
1		25.089	24.245	31.668			11:02'54.937
2	20.573	24.359	24.398	31.300	1'40.630	264,8	11:04'35.567
3	19.735	23.341	22.897	47.895	1'53.868CP	265,4	11:06'29.435
4	6'36.477	24.857	24.041	31.623	7'56.998P		11:14'26.433
5	19.629	23.765	22.949	31.107	1'37.450	272,7	11:16'03.883
6	19.750	23.543	22.918	31.259	1'37.470	273,4	11:17'41.353
7	20.659	24.496	24.795	42.218	1'52.168P	280,3	11:19'33.521
8	6'57.277	25.169	23.903	31.992	8'18.341P		11:27'51.862
9	19.524	**23.294**	**22.679**	**30.657**	**1'36.154**	272,7	11:29'28.016
10	**19.422**	23.367	22.953	31.352	1'37.094	**286,1**	11:31'05.110
11	23.439	28.744	31.496	33.435	1'57.114	276,8	11:33'02.224

2° 91 L. HASLAM (1'36.856)

Lap	Seg.1	Seg.2	Seg.3	Seg.4	Lap Time	km/h	Local Time
1		28.019	27.058	34.873			11:02'04.366
2	19.868	36.228	24.695	32.984	1'53.775	261,0	11:03'58.141
3	**19.601**	23.721	23.104	31.226	1'37.652C	265,4	11:05'35.793
4	22.889	30.315	29.273	48.320	2'10.797CP	269,3	11:07'46.590
5	5'14.243	25.204	24.222	36.570	6'40.239P		11:14'26.829
6	19.689	23.741	23.967	34.833	1'42.230	259,8	11:16'09.059
7	19.711	23.771	23.174	31.444	1'38.100	264,8	11:17'47.159
8	19.716	23.806	23.160	31.432	1'38.114	**270,0**	11:19'25.273
9	20.318	26.034	25.910	44.502	1'56.764P	254,4	11:21'22.037
10	4'23.251	28.880	24.290	32.727	5'49.148P		11:27'11.185
11	19.742	**23.336**	**22.899**	**30.879**	**1'36.856**	261,0	11:28'48.041
12	19.650	23.508	23.077	31.691	1'37.926	262,9	11:30'25.967
13	26.373	30.750	27.517	1'35.560	3'00.200P	241,1	11:33'26.167

3° 31 G. GERLOFF (1'36.865)

Lap	Seg.1	Seg.2	Seg.3	Seg.4	Lap Time	km/h	Local Time
1		24.977	25.016	32.059			11:02'06.611
2	19.822	23.460	23.154	45.973	1'52.409	261,0	11:03'59.020
3	**19.562**	23.441	**22.823**	31.006	1'36.832C	265,4	11:05'35.852
4	23.070	27.356	26.157	42.147	1'58.730CP	256,2	11:07'34.582
5	5'57.813	24.265	23.599	31.195	7'16.872P		11:14'51.454
6	19.700	23.500	22.989	**30.876**	1'37.065	265,4	11:16'28.519
7	19.694	23.499	23.106	31.081	1'37.380	268,7	11:18'05.899
8	23.460	24.410	23.528	40.877	1'52.275P	259,8	11:19'58.174
9	9'43.718	24.520	29.579	31.166	11'08.983P		11:31'07.157
10	19.567	**23.347**	23.014	30.937	**1'36.865**	**270,7**	11:32'44.022

4° 7 C. DAVIES (1'36.891)

Lap	Seg.1	Seg.2	Seg.3	Seg.4	Lap Time	km/h	Local Time
1		24.933	23.949	31.341			11:02'31.982
2	19.782	23.754	25.666	46.256	1'55.458	264,8	11:04'27.440
3	19.691	24.454	23.247	47.504	1'54.896CP	270,0	11:06'22.336
4	6'50.096	24.768	23.822	31.744	8'10.430P		11:14'32.766
5	19.686	23.701	23.686	31.166	1'38.239	268,0	11:16'11.005
6	19.585	**23.448**	22.937	31.070	1'37.040	**277,5**	11:17'48.045
7	19.526	23.683	22.966	31.079	1'37.254	272,7	11:19'25.299
8	21.721	27.013	23.925	41.894	1'54.553P	266,7	11:21'19.852
9	4'02.031	25.160	24.525	31.821	5'23.537P		11:26'43.389
10	19.601	23.605	**22.727**	**30.958**	**1'36.891**	271,3	11:28'20.280
11	**19.489**	23.522	23.023	32.183	1'38.217	**277,5**	11:29'58.497
12	29.025	29.585	29.978	34.171	2'02.759	243,2	11:32'01.256

5° 21 M. RINALDI (1'36.911)

Lap	Seg.1	Seg.2	Seg.3	Seg.4	Lap Time	km/h	Local Time
1		24.478	23.589	31.476			11:02'34.320
2	19.953	23.685	30.839	37.172	1'51.649	260,4	11:04'25.969
3	20.057	23.830	23.322	45.958	1'53.167CP	253,2	11:06'19.136
4	6'37.550	24.791	25.607	41.792	8'09.740P		11:14'28.876
5	19.994	24.020	23.509	31.396	1'38.919	258,0	11:16'07.795
6	19.873	23.882	23.088	30.969	1'37.812	261,7	11:17'45.607
7	19.843	23.692	23.119	31.068	1'37.722	260,4	11:19'23.329
8	19.791	23.693	23.305	31.162	1'37.951	**264,2**	11:21'01.280
9	23.245	27.279	27.816	42.543	2'00.883P	242,1	11:23'02.163
10	4'23.056	26.194	28.291	38.547	5'56.088P		11:28'58.251
11	**19.778**	**23.376**	**23.068**	**30.689**	**1'36.911**	257,4	11:30'35.162
12	19.818	29.412	24.937	43.593	1'57.760P	261,7	11:32'32.922

6° 60 M. VAN DER MARK (1'36.947)

Lap	Seg.1	Seg.2	Seg.3	Seg.4	Lap Time	km/h	Local Time
1		24.404	23.369	30.926			11:02'37.975
2	**19.668**	23.684	24.176	42.342	1'49.870	267,4	11:04'27.845
3	19.778	23.530	23.068	43.032	1'49.408CP	263,5	11:06'17.253
4	7'12.609	24.654	23.231	34.341	8'34.835P		11:14'52.088
5	19.852	**23.523**	22.996	31.083	1'37.454	259,2	11:16'29.542
6	19.858	23.630	23.035	31.497	1'38.020	262,9	11:18'07.562
7	20.564	24.973	23.642	42.383	1'51.562P	270,0	11:19'59.124
8	6'39.939	25.099	23.909	31.092	8'00.039P		11:27'59.163
9	19.777	**23.523**	**22.744**	**30.903**	**1'36.947**	261,7	11:29'36.110
10	19.676	23.533	23.066	32.044	1'38.319	**271,3**	11:31'14.429
11	22.247	25.500	25.142	44.371	1'57.260P	249,2	11:33'11.689

7° 22 A. LOWES (1'37.028)

Lap	Seg.1	Seg.2	Seg.3	Seg.4	Lap Time	km/h	Local Time
1		25.210	29.215	31.952			11:02'08.359
2	19.847	24.131	23.161	31.405	1'38.544	255,0	11:03'46.903
3	**19.763**	23.591	23.000	31.063	1'37.417	270,7	11:05'24.320
4	20.022	30.245	26.540	45.368	2'02.175CP	264,8	11:07'26.495
5	6'09.066	24.733	23.521	31.358	7'28.678P		11:14'55.173
6	19.935	23.684	23.001	31.312	1'37.932	260,4	11:16'33.105
7	19.773	23.793	23.050	31.386	1'38.002	**274,0**	11:18'11.107
8	20.020	23.799	23.092	31.507	1'38.418	268,0	11:19'49.525
9	23.438	24.714	24.477	42.892	1'55.521P	253,2	11:21'45.046
10	5'50.981	25.186	24.509	31.573	7'12.249P		11:28'57.295
11	19.825	**23.519**	**22.727**	**30.957**	**1'37.028**	261,0	11:30'34.323
12	22.946	25.061	25.737	43.898	1'57.642P	252,7	11:32'31.965

8° 19 A. BAUTISTA (1'37.042)

Lap	Seg.1	Seg.2	Seg.3	Seg.4	Lap Time	km/h	Local Time
1		25.634	23.675	31.262			11:02'39.948
2	21.573	23.746	25.604	34.120	1'45.043	266,7	11:04'24.991
3	24.606	24.086	23.319	46.060	1'58.071CP	241,1	11:06'23.062
4	6'18.479	24.214	23.494	31.177	7'37.364P		11:14'00.426
5	19.726	23.754	23.186	31.188	1'37.854	260,4	11:15'38.280
6	19.733	23.820	23.453	40.739	1'47.745P	262,9	11:17'26.025
7	4'03.447	24.403	23.528	31.267	5'22.645P		11:22'48.670
8	19.772	23.742	23.171	31.265	1'37.950	268,7	11:24'26.620
9	19.790	23.696	23.243	31.190	1'37.919	264,2	11:26'04.539
10	19.837	23.892	24.197	40.557	1'48.483P	**270,7**	11:27'53.022
11	1'32.743	24.908	23.854	31.598	2'53.103P		11:30'46.125
12	**19.695**	**23.435**	**23.013**	**30.899**	**1'37.042**	269,3	11:32'23.167

9° 12 X. FORES (1'37.129)

Lap	Seg.1	Seg.2	Seg.3	Seg.4	Lap Time	km/h	Local Time
1		24.899	24.051	31.262			11:02'32.123
2	19.910	23.799	25.736	46.835	1'56.280	248,7	11:04'28.403
3	19.985	23.641	23.049	46.916	1'53.591CP	259,2	11:06'21.994
4	6'45.681	23.953	23.755	31.398	8'04.787P		11:14'26.781
5	20.021	23.800	23.713	31.222	1'38.756	244,3	11:16'05.537

17/10/2020 P = Pits In/Out - C = Lap Time Cancelled

These data/results cannot be reproduced, stored and/or transmitted in whole or in part by any manner of electronic, mechanical, photocopying, recording, broadcasting or otherwise now known or herein after developed without the previous express consent by the copyright owner, except for reproduction in daily press and regular printed publications on sale to the public within 60 days of the event related to those data/results and always provided that copyright symbol appears together as follows below.
© DORNA WSBK ORGANIZATION Srl 2020

PIRELLI
Official Tyre Supplier
TISSOT
SWISS WATCHES SINCE 1853
Official Timekeeper

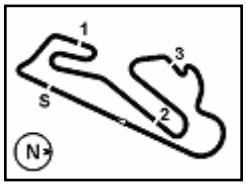

Pirelli Estoril Round, 16 - 18 October 2020

Chronological Analysis Tissot Superpole

Circuito Estoril 4.182 m

6	19.746	23.941	23.028	31.114	1'37.829		11:17'43.366
7	20.629	27.510	24.139	39.629	1'51.907P	262,3	11:19'35.273
8	6'19.263	30.193	39.809	38.501	8'07.766P		11:27'43.039
9	**19.704**	23.592	23.109	**30.724**	**1'37.129**	262,3	11:29'20.168
10	19.740	**23.505**	**22.980**	31.106	1'37.331	**267,4**	11:30'57.499
11	24.502	26.530	25.572	32.458	1'49.062	260,4	11:32'46.561

10° 66 T. SYKES (1'37.159)

Lap	Seg.1	Seg.2	Seg.3	Seg.4	Lap Time	km/h	Local Time
1		25.782	24.315	31.842			11:02'51.427
2	19.885	23.790	24.997	33.768	1'42.440	265,4	11:04'33.867
3	20.090	23.581	23.006	49.014	1'55.691CP	247,6	11:06'29.558
4	6'51.323	26.163	23.908	31.672	8'13.066P		11:14'42.624
5	19.876	23.554	22.983	31.242	1'37.655	259,8	11:16'20.279
6	19.873	23.631	22.974	31.197	1'37.675	262,3	11:17'57.954
7	21.324	24.321	23.991	40.940	1'50.576P	259,2	11:19'48.530
8	4'17.785	24.886	23.910	31.832	5'38.413P		11:25'26.943
9	19.742	**23.541**	**22.874**	**31.002**	**1'37.159**	266,1	11:27'04.102
10	**19.715**	23.693	23.193	31.852	1'38.453	**270,7**	11:28'42.555
11	28.852	25.597	24.538	49.023	2'08.010P	264,2	11:30'50.565

11° 94 J. FOLGER (1'37.175)

Lap	Seg.1	Seg.2	Seg.3	Seg.4	Lap Time	km/h	Local Time
1		26.288	25.287	40.829			11:02'09.236
2	20.571	25.490	23.588	37.485	1'47.134	246,4	11:03'56.370
3	19.811	**23.427**	23.113	31.299	1'37.650C	254,4	11:05'34.020
4	22.884	28.440	26.825	45.148	2'03.297CP	265,4	11:07'37.317
5	4'52.879	25.811	24.717	35.313	6'18.720P		11:13'56.037
6	19.818	23.521	**22.849**	**30.987**	**1'37.175**	255,6	11:15'33.212
7	19.679	23.559	23.026	31.095	1'37.359	**271,3**	11:17'10.571
8	22.620	24.328	23.755	41.306	1'52.009P	259,2	11:19'02.580
9	7'07.829	26.673	26.527	38.818	8'39.847P		11:27'42.427
10	19.688	27.464	24.625	31.408	1'43.185	258,0	11:29'25.612
11	**19.600**	23.527	23.195	31.084	1'37.406	269,3	11:31'03.018
12	19.919	28.416	24.373	32.577	1'45.285	265,4	11:32'48.303

12° 76 L. BAZ (1'37.307)

Lap	Seg.1	Seg.2	Seg.3	Seg.4	Lap Time	km/h	Local Time
1		25.053	24.158	31.737			11:02'13.702
2	20.045	23.735	24.839	31.601	1'40.220	259,8	11:03'53.922
3	19.874	23.739	22.953	31.144	1'37.710C	272,0	11:05'31.632
4	22.985	28.554	27.149	45.890	2'04.578CP	235,9	11:07'36.210
5	4'57.210	25.037	25.663	34.187	6'22.097P		11:13'58.307
6	19.810	23.686	23.024	31.274	1'37.794	268,0	11:15'36.101
7	**19.668**	**23.558**	22.920	1'28.837	2'34.983P	**276,1**	11:18'11.084
8	7'36.653	26.166	24.091	32.255	8'59.165P		11:27'10.249
9	19.814	23.578	**22.912**	**31.003**	**1'37.307**	267,4	11:28'47.556
10	19.720	23.682	23.058	31.556	1'38.016	274,7	11:30'25.572
11	23.615	25.376	24.685	44.533	1'58.209P	267,4	11:32'23.781

13° 64 F. CARICASULO (1'37.481)

Lap	Seg.1	Seg.2	Seg.3	Seg.4	Lap Time	km/h	Local Time
1		26.336	25.388	39.615			11:02'08.538
2	20.282	27.655	24.031	35.269	1'47.237	242,1	11:03'55.775
3	19.905	23.759	23.073	31.452	1'38.189C	252,1	11:05'33.964
4	23.796	28.729	28.209	44.300	2'05.034CP	258,6	11:07'38.998
5	5'25.789	25.937	24.641	31.976	6'48.343P		11:14'27.341
6	20.028	23.511	23.668	31.926	1'39.133	244,8	11:16'06.474
7	19.930	23.687	23.041	31.030	1'37.688	258,0	11:17'44.162
8	19.931	23.529	23.034	31.443	1'37.937	254,4	11:19'22.099
9	20.100	23.799	23.164	42.282	1'49.345P	**265,4**	11:21'11.444
10	4'56.763	27.044	27.589	37.888	6'29.284P		11:27'40.728
11	20.014	23.505	**23.025**	**30.937**	**1'37.481**	249,2	11:29'18.209

12	**19.846**	**23.395**	23.149	31.424	1'37.814	264,2	11:30'56.023
13	25.687	26.671	41.336	39.241	2'12.935	231,4	11:33'08.958

14° 50 E. LAVERTY (1'37.984)

Lap	Seg.1	Seg.2	Seg.3	Seg.4	Lap Time	km/h	Local Time
1		24.860	23.749	31.741			11:01'50.495
2	20.337	23.945	23.243	31.482	1'39.007	255,0	11:03'29.502
3	19.824	23.824	23.409	31.442	1'38.499	267,4	11:05'08.001
4	22.191	26.886	25.820	43.710	1'58.607CP	256,8	11:07'06.608
5	6'09.101	25.831	23.838	32.492	7'31.262P		11:14'37.870
6	19.855	23.927	23.343	31.390	1'38.515	266,7	11:16'16.385
7	19.762	24.197	23.335	31.520	1'38.814	**271,3**	11:17'55.199
8	19.991	23.950	23.347	31.417	1'38.705	258,6	11:19'33.904
9	22.116	24.654	23.595	42.937	1'53.302P	253,2	11:21'27.206
10	4'50.339	25.237	24.186	32.098	6'11.860P		11:27'39.066
11	**19.715**	**23.721**	**23.176**	**31.372**	**1'37.984**	**271,3**	11:29'17.050
12	19.747	23.748	23.237	31.572	1'38.304	262,3	11:30'55.354
13	23.022	25.052	25.940	32.972	1'46.986	265,4	11:32'42.340

15° 1 J. REA (1'38.192)

Lap	Seg.1	Seg.2	Seg.3	Seg.4	Lap Time	km/h	Local Time
1		24.821	24.292	**31.492**			11:02'55.399
2	**19.867**	**23.389**	**23.164**	31.772	**1'38.192**	**262,9**	11:04'33.591

16° 36 L. MERCADO (1'38.367)

Lap	Seg.1	Seg.2	Seg.3	Seg.4	Lap Time	km/h	Local Time
1		27.035	26.194	38.621			11:02'07.470
2	20.030	24.080	23.760	32.913	1'40.783	259,2	11:03'48.253
3	20.031	23.849	23.532	31.454	1'38.866	259,8	11:05'27.119
4	21.481	28.204	27.641	46.212	2'03.538CP	257,4	11:07'30.657
5	5'46.907	24.952	23.981	32.368	7'08.208P		11:14'38.865
6	19.997	23.813	23.510	**31.331**	1'38.651	259,2	11:16'17.516
7	19.968	23.849	23.478	31.540	1'38.835	270,0	11:17'56.351
8	20.099	23.955	23.602	31.817	1'39.473	**270,7**	11:19'35.824
9	22.921	25.027	23.994	42.378	1'54.320P	252,1	11:21'30.144
10	3'46.743	28.640	26.367	31.876	5'13.626P		11:26'43.770
11	19.881	23.856	**23.245**	31.385	**1'38.367**	265,4	11:28'22.137
12	**19.796**	**23.811**	23.327	31.751	1'38.685	266,7	11:30'00.822
13	25.928	29.432	32.122	34.977	2'02.459	224,8	11:32'03.281

17° 71 M. FERRARI (1'38.375)

Lap	Seg.1	Seg.2	Seg.3	Seg.4	Lap Time	km/h	Local Time
1		25.762	26.584	33.681			11:02'07.819
2	20.237	23.892	23.477	31.515	1'39.121	242,6	11:03'46.940
3	**20.107**	**23.776**	**23.451**	**31.041**	**1'38.375**	243,7	11:05'25.315
4	21.167	28.205	26.950	46.423	2'02.745CP	251,5	11:07'28.060
5	9'04.634	25.110	23.562	31.389	10'24.695P		11:17'52.755

18° 32 S. MORAIS (1'38.379)

Lap	Seg.1	Seg.2	Seg.3	Seg.4	Lap Time	km/h	Local Time
1		25.641	25.524	33.532			11:02'04.878
2	20.275	24.122	23.655	31.518	1'39.570	252,1	11:03'44.448
3	20.208	29.158	23.677	31.571	1'44.614C	247,0	11:05'29.062
4	20.995	28.797	26.932	47.236	2'03.960CP	**255,6**	11:07'33.022
5	5'53.739	24.773	23.944	33.289	7'15.745P		11:14'48.767
6	20.268	24.032	23.534	31.519	1'39.353	246,4	11:16'28.120
7	23.019	26.441	23.670	43.196	1'56.326P	249,2	11:18'24.446
8	7'31.932	26.961	27.213	31.939	8'58.045P		11:27'22.491
9	**20.133**	**23.863**	**23.220**	**31.163**	**1'38.379**	253,8	11:29'00.870
10	25.383	25.596	24.567	46.303	2'01.849P	252,7	11:31'02.719

17/10/2020 P = Pits In/Out - C = Lap Time Cancelled

These data/results cannot be reproduced, stored and/or transmitted in whole or in part by any manner of electronic, mechanical, photocopying, recording, broadcasting or otherwise now known or herein after developed without the previous express consent by the copyright owner, except for reproduction in daily press and regular printed publications on sale to the public within 60 days of the event related to those data/results and always provided that copyright symbol appears together as follows below.
© DORNA WSBK ORGANIZATION Srl 2020

PIRELLI
Official Tyre Supplier
TISSOT
SWISS WATCHES SINCE 1853
Official Timekeeper

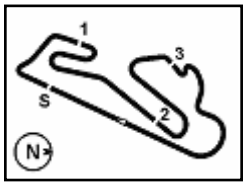

Circuito Estoril 4.182 m

Pirelli Estoril Round, 16 - 18 October 2020
Chronological Analysis Tissot Superpole

19° 13 T. TAKAHASHI (1'38.581)

Lap	Seg.1	Seg.2	Seg.3	Seg.4	Lap Time	km/h	Local Time
1		28.063	26.134	32.450			11:02'02.939
2	20.243	27.563	24.019	33.820	1'45.645	262,9	11:03'48.584
3	20.098	24.067	23.504	31.341	1'39.010	258,0	11:05'27.594
4	21.509	28.627	27.386	47.096	2'04.618CP	258,6	11:07'32.212
5	5'17.975	25.491	23.927	31.610	6'39.003P		11:14'11.215
6	20.130	24.024	23.566	**31.254**	1'38.974	262,9	11:15'50.189
7	**19.882**	24.086	23.431	31.644	1'39.043	274,0	11:17'29.232
8	20.418	26.762	25.498	31.641	1'44.319	**276,8**	11:19'13.551
9	20.330	24.524	24.312	42.913	1'52.079P	275,4	11:21'05.630
10	2'42.495	25.993	24.633	31.623	4'04.744P		11:25'10.374
11	20.104	**23.911**	**23.311**	31.255	**1'38.581**	269,3	11:26'48.955
12	20.806	25.119	23.853	42.199	1'51.977P	**276,8**	11:28'40.932
13	1'31.525	24.872	23.929	31.751	2'52.077P		11:31'33.009
14	20.163	24.103	23.786	31.514	1'39.566	272,7	11:33'12.575

20° 51 E. GRANADO (1'39.309)

Lap	Seg.1	Seg.2	Seg.3	Seg.4	Lap Time	km/h	Local Time
1		26.243	24.788	34.178			11:01'58.103
2	20.854	24.264	23.861	31.705	1'40.684	238,4	11:03'38.787
3	20.393	24.090	23.641	**31.596**	1'39.720	248,7	11:05'18.507
4	20.389	28.425	27.988	47.364	2'04.166CP	248,1	11:07'22.673
5	5'19.572	24.834	23.738	31.714	6'39.858P		11:14'02.531
6	20.277	24.005	23.541	31.653	1'39.476	253,8	11:15'42.007
7	20.155	24.061	**23.409**	31.714	1'39.339	254,4	11:17'21.346
8	28.692	27.000	31.496	39.539	2'06.727	243,2	11:19'28.073
9	20.343	24.175	23.811	31.881	1'40.210	258,6	11:21'08.283
10	20.343	24.078	23.600	32.078	1'40.099	249,2	11:22'48.382
11	20.674	24.110	24.242	46.979	1'56.005P	247,6	11:24'44.387
12	2'19.448	31.752	27.741	33.392	3'52.333P		11:28'36.720
13	20.333	24.117	23.537	31.896	1'39.883	248,1	11:30'16.603
14	**20.019**	**23.958**	23.632	31.700	**1'39.309**	**259,2**	11:31'55.912

21° 20 S. BARRIER (1'39.346)

Lap	Seg.1	Seg.2	Seg.3	Seg.4	Lap Time	km/h	Local Time
1		24.936	23.740	31.662			11:01'50.651
2	20.426	**23.909**	**23.356**	**31.655**	**1'39.346**	239,0	11:03'29.997

22° 84 L. CRESSON (1'40.967)

Lap	Seg.1	Seg.2	Seg.3	Seg.4	Lap Time	km/h	Local Time
1		25.738	24.736	33.082			11:01'56.192
2	21.108	26.181	24.801	32.547	1'44.637	249,8	11:03'40.829
3	20.587	24.766	24.875	32.460	1'42.688	**271,3**	11:05'23.517
4	20.839	29.096	26.638	45.972	2'02.545CP	258,0	11:07'26.062
5	5'33.855	26.948	25.135	32.715	6'58.653P		11:14'24.715
6	20.486	24.693	24.207	32.497	1'41.883	269,3	11:16'06.598
7	20.762	24.880	24.595	32.394	1'42.631	250,4	11:17'49.229
8	20.477	24.794	24.505	32.758	1'42.534	269,3	11:19'31.763
9	20.737	24.942	24.614	45.890	1'56.183P	266,7	11:21'27.946
10	4'28.927	26.912	27.284	32.443	5'55.566P		11:27'23.512
11	**20.394**	**24.442**	**24.020**	**32.111**	**1'40.967**	267,4	11:29'04.479
12	20.580	24.635	24.269	32.293	1'41.777	267,4	11:30'46.256
13	23.453	26.718	26.689	34.893	1'51.753	254,4	11:32'38.009

23° 45 S. REDDING

Lap	Seg.1	Seg.2	Seg.3	Seg.4	Lap Time	km/h	Local Time
1		24.440	**23.460**	**31.204**			11:02'30.483

17/10/2020 P = Pits In/Out - C = Lap Time Cancelled

These data/results cannot be reproduced, stored and/or transmitted in whole or in part by any manner of electronic, mechanical, photocopying, recording, broadcasting or otherwise now known or herein after developed without the previous express consent by the copyright owner, except for reproduction in daily press and regular printed publications on sale to the public within 60 days of the event related to those data/results and always provided that copyright symbol appears together as follows below.
© DORNA WSBK ORGANIZATION Srl 2020

PIRELLI
Official Tyre Supplier
TISSOT
SWISS WATCHES SINCE 1853
Official Timekeeper