SUPERSPORT FIM WORLD CHAMPIONSHIP

6.3

WorldSSP

102/07

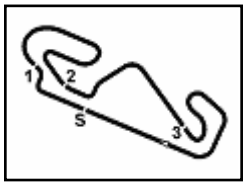

Hyundai N Catalunya Round, 17-19 September 2021

Chronological Analysis Free Practice 1st Session

Circuit de Barcelona 4.657 m

1° 5 P. OETTL (1'45.898)

Lap	Seg.1	Seg.2	Seg.3	Seg.4	Lap Time	km/h	Local Time
1		34.175	22.601	33.953		195,7	11:27'20.261
2	19.801	33.649	22.316	32.386	1'48.152	270,7	11:29'08.413
3	19.152	33.332	22.284	32.369	1'47.137	**279,1**	11:30'55.550
4	20.816	34.202	23.362	32.676	1'51.056	276,2	11:32'46.606
5	19.216	33.241	22.068	32.489	1'47.014	271,4	11:34'33.620
6	19.612	33.303	22.070	32.324	1'47.309	269,3	11:36'20.929
7	19.123	33.165	22.236	32.381	1'46.905	269,3	11:38'07.834
8	19.129	34.878	22.332	32.379	1'48.718	270,7	11:39'56.552
9	19.079	33.154	22.052	32.319	1'46.604	268,7	11:41'43.156
10	23.323	35.197	22.772	45.697	2'06.989P	266,7	11:43'50.145
11	6'25.117	33.972	22.415	32.535	7'54.039P	145,2	11:51'44.184
12	19.207	33.372	22.230	32.511	1'47.320	267,3	11:53'31.504
13	19.122	33.391	22.158	32.312	1'46.983	268,0	11:55'18.487
14	19.168	33.268	22.078	32.381	1'46.895	266,0	11:57'05.382
15	23.860	36.554	24.079	50.068	2'14.561P	264,7	11:59'19.943
16	15'12.925	42.013	23.087	38.812	16'56.837P	45,2	12:16'16.780
17	19.281	**32.816**	21.939	36.043	1'50.079	263,4	12:18'06.859
18	19.212	33.567	21.836	**32.038**	1'46.653	269,3	12:19'53.512
19	**19.028**	32.936	**21.828**	32.106	**1'45.898**	267,3	12:21'39.410

2° 21 R. KRUMMENACHER (1'45.945)

Lap	Seg.1	Seg.2	Seg.3	Seg.4	Lap Time	km/h	Local Time
1		34.383	22.884	33.885		187,5	11:26'56.765
2	19.504	33.356	22.242	32.349	1'47.451	266,0	11:28'44.216
3	19.181	32.925	22.247	32.560	1'46.913	267,3	11:30'31.129
4	20.794	34.860	22.763	46.203	2'04.620P	267,3	11:32'35.749
5	6'25.520	34.553	22.494	32.547	7'55.114P	103,3	11:40'30.863
6	19.284	33.162	22.151	32.298	1'46.895	267,3	11:42'17.758
7	19.245	33.087	21.986	32.160	1'46.478	266,0	11:44'04.236
8	19.114	33.107	22.058	32.217	1'46.496	266,0	11:45'50.732
9	19.160	32.945	22.080	32.179	1'46.364	264,7	11:47'37.096
10	19.070	32.905	22.029	32.137	1'46.141	266,0	11:49'23.237
11	19.002	32.973	22.326	32.692	1'46.993	267,3	11:51'10.230
12	**18.897**	33.070	22.123	45.857	1'59.947P	**272,7**	11:53'10.177
13	7'40.739	33.843	22.460	33.913	9'10.955P	113,0	12:02'21.132
14	22.906	43.673	27.568	55.550	2'29.697CP	268,7	12:04'50.829
15	11'38.839	34.261	22.469	39.029	13'14.598P	165,1	12:18'05.427
16	19.198	**32.890**	21.872	**31.985**	**1'45.945**	264,1	12:19'51.372
17	19.234	33.090	**21.870**	32.343	1'46.537	271,4	12:21'37.909

3° 3 R. DE ROSA (1'45.950)

Lap	Seg.1	Seg.2	Seg.3	Seg.4	Lap Time	km/h	Local Time
1		35.642	23.421	47.531		172,5	11:27'15.251
2	3'39.991	34.699	22.641	33.122	5'10.453P	135,8	11:32'25.704
3	19.595	33.511	22.268	32.568	1'47.942	265,4	11:34'13.646
4	19.743	33.291	22.188	32.389	1'47.611	263,4	11:36'01.257
5	19.330	33.411	22.098	32.312	1'47.151	263,4	11:37'48.408
6	19.377	33.393	22.047	32.440	1'47.257	265,4	11:39'35.665
7	19.397	33.185	22.029	32.206	1'46.817	263,4	11:41'22.482
8	19.451	33.252	22.126	32.225	1'47.054	262,1	11:43'09.536
9	19.694	34.337	23.203	47.563	2'04.797P	263,4	11:45'14.333
10	6'30.535	34.669	22.505	34.061	8'01.770P	149,4	11:53'16.103
11	19.237	33.406	22.200	32.371	1'47.214	266,0	11:55'03.317
12	19.270	33.284	22.084	32.248	1'46.886	263,4	11:56'50.203
13	19.190	33.203	22.083	32.494	1'46.970	266,0	11:58'37.173
14	19.868	34.488	23.339	47.807	2'05.502P	**270,0**	12:00'42.675
15	14'29.042	35.336	25.009	33.685	16'03.072P	69,5	12:16'45.747
16	19.246	32.817	21.939	33.706	1'47.708	262,8	12:18'33.455
17	19.457	**32.793**	**21.849**	**31.988**	1'46.087	264,7	12:20'19.542
18	**19.004**	32.849	21.979	32.118	**1'45.950**	264,1	12:22'05.492

4° 81 M. GONZALEZ (1'45.995)

Lap	Seg.1	Seg.2	Seg.3	Seg.4	Lap Time	km/h	Local Time
1		33.838	22.372	32.892		193,2	11:27'48.754
2	19.356	33.276	22.191	32.569	1'47.392	270,7	11:29'36.146
3	19.201	33.127	22.033	32.309	1'46.670	270,0	11:31'22.816
4	18.975	32.918	22.058	32.306	1'46.257	274,1	11:33'09.073
5	19.203	32.873	22.193	32.257	1'46.526	274,1	11:34'55.599
6	19.077	33.090	21.945	32.281	1'46.393	270,7	11:36'41.992
7	18.919	32.984	22.497	43.614	1'58.014P	272,0	11:38'40.006
8	8'18.723	33.620	22.326	32.818	9'47.487P	143,0	11:48'27.493
9	19.169	**32.862**	21.928	**32.036**	**1'45.995**	267,3	11:50'13.488
10	19.021	33.103	22.104	32.275	1'46.503	270,0	11:51'59.991
11	18.970	33.027	21.965	32.206	1'46.168	270,7	11:53'46.159
12	19.082	33.030	21.950	32.184	1'46.246	267,3	11:55'32.405
13	19.012	33.007	21.947	32.273	1'46.239	268,7	11:57'18.644
14	18.998	33.083	21.958	32.302	1'46.341	271,4	11:59'04.985
15	22.400	37.390	22.408	33.226	1'55.424	269,3	12:01'00.409
16	19.197	33.220	21.996	32.437	1'46.850C	268,7	12:02'47.259
17	23.966	37.246	23.851	47.007	2'12.070CP	236,3	12:04'59.329
18	10'21.744	33.797	22.325	32.655	11'50.521P	94,2	12:16'49.850
19	19.156	32.994	**21.890**	33.896	1'47.936	267,3	12:18'37.786
20	19.032	33.004	21.928	32.597	1'46.561	272,0	12:20'24.347
21	**18.737**	33.416	21.977	32.868	1'46.998	**274,8**	12:22'11.345

5° 61 C. ONCU (1'46.062)

Lap	Seg.1	Seg.2	Seg.3	Seg.4	Lap Time	km/h	Local Time
1		34.266	22.738	33.636		194,9	11:27'38.308
2	19.404	33.555	22.205	32.553	1'47.717	267,3	11:29'26.025
3	19.073	33.347	22.250	32.451	1'47.121	268,0	11:31'13.146
4	19.089	33.234	22.219	32.501	1'47.043C	268,0	11:33'00.189
5	19.098	33.210	22.182	32.452	1'46.942	268,7	11:34'47.131
6	19.307	33.392	22.874	32.922	1'48.495	267,3	11:36'35.626
7	19.210	33.216	22.266	32.582	1'47.274	268,0	11:38'22.900
8	**19.040**	33.412	22.172	32.541	1'47.165	268,7	11:40'10.065
9	19.057	33.318	22.191	32.498	1'47.064	267,3	11:41'57.129
10	19.071	33.331	22.275	32.535	1'47.212	266,7	11:43'44.341
11	19.248	33.531	24.888	46.256	2'03.923P	**271,4**	11:45'48.264
12	8'21.443	33.581	22.437	36.430	9'53.891P	147,7	11:55'42.155
13	19.123	33.165	22.218	37.134	1'51.640	265,4	11:57'33.795
14	19.184	33.310	22.320	32.713	1'47.527	265,4	11:59'21.322
15	19.178	33.352	22.243	45.197	1'59.970P	264,7	12:01'21.292
16	13'51.382	35.814	24.804	33.603	15'25.603P	75,7	12:16'46.895
17	19.235	32.919	22.060	32.515	1'46.729	263,4	12:18'33.624
18	19.055	33.162	22.067	**32.117**	1'46.401	269,3	12:20'20.025
19	19.075	**32.857**	**21.966**	32.164	**1'46.062**	268,7	12:22'06.087

6° 4 S. ODENDAAL (1'46.363)

Lap	Seg.1	Seg.2	Seg.3	Seg.4	Lap Time	km/h	Local Time
1		35.378	23.177	33.987		179,1	11:28'11.115
2	19.933	34.105	22.659	33.070	1'49.767	267,3	11:30'00.882
3	19.571	33.581	22.291	33.064	1'48.507	268,0	11:31'49.389
4	19.224	33.431	22.258	32.751	1'47.664	268,0	11:33'37.053
5	19.289	33.544	22.272	32.609	1'47.714	273,4	11:35'24.767
6	19.299	33.345	22.157	32.632	1'47.433	268,7	11:37'12.200
7	19.269	33.429	22.401	32.789	1'47.888	268,7	11:39'00.088
8	19.266	33.437	22.174	45.155	2'00.032P	268,7	11:41'00.120
9	13'35.004	33.993	22.500	32.918	15'04.415P	185,6	11:56'04.535
10	19.311	33.430	22.232	32.815	1'47.788	267,3	11:57'52.323
11	19.259	33.247	22.236	32.898	1'47.640	268,7	11:59'39.963
12	19.366	33.203	22.144	32.694	1'47.407	267,3	12:01'27.370
13	19.478	33.738	22.678	48.544	2'04.438CP	270,7	12:03'31.808
14	13'38.517	34.526	22.384	32.696	15'08.123P	180,9	12:18'39.931
15	**19.175**	**33.036**	**21.951**	**32.201**	**1'46.363**	271,4	12:20'26.294

17/09/2021 P = Pits In/Out - C = Lap Time Cancelled

These data/results cannot be reproduced, stored and/or transmitted in whole or in part by any manner of electronic, mechanical, photocopying, recording, broadcasting or otherwise now known or herein after developed without the previous express consent by the copyright owner, except for reproduction in daily press and regular printed publications on sale to the public within 60 days of the event related to those data/results and always provided that copyright symbol appears together as follows below.
© DORNA WSBK ORGANIZATION Srl 2021

PIRELLI Official Tyre Supplier
TISSOT SWISS WATCHES SINCE 1853 Official Timekeeper

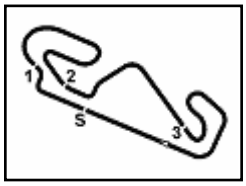

Hyundai N Catalunya Round, 17-19 September 2021

Chronological Analysis Free Practice 1st Session

Circuit de Barcelona 4.657 m

16	19.779	33.977	22.100	32.434	1'48.290C	**279,8**	12:22'14.584

7° 66 N. TUULI (1'46.418)

Lap	Seg.1	Seg.2	Seg.3	Seg.4	Lap Time	km/h	Local Time
1		35.349	23.298	33.477		162,4	11:27'48.044
2	19.883	33.680	22.391	32.812	1'48.766	268,0	11:29'36.810
3	19.291	33.121	22.304	32.386	1'47.102	269,3	11:31'23.912
4	19.157	33.071	22.322	32.413	1'46.963	270,7	11:33'10.875
5	19.080	33.181	22.282	32.340	1'46.883	272,0	11:34'57.758
6	18.985	33.222	22.432	39.693	1'54.332	**276,9**	11:36'52.090
7	19.271	33.413	22.405	32.668	1'47.757	270,7	11:38'39.847
8	19.313	33.272	22.198	32.665	1'47.448	268,0	11:40'27.295
9	19.299	33.191	22.291	32.530	1'47.311	266,0	11:42'14.606
10	19.447	33.306	22.549	46.178	2'01.480P	263,4	11:44'16.086
11	7'53.076	34.325	22.608	32.778	9'22.787P	170,3	11:53'38.873
12	19.359	33.354	22.365	32.629	1'47.707	262,8	11:55'26.580
13	19.191	33.228	22.174	32.912	1'47.505	263,4	11:57'14.085
14	19.341	33.306	22.308	45.956	2'00.911P	264,7	11:59'14.996
15	3'14.886	42.314	25.490	49.025	5'11.715CP	180,3	12:04'26.711
16	9'04.885	35.464	22.890	33.468	10'36.707P	183,4	12:15'03.418
17	**18.978**	33.182	22.278	32.341	1'46.779	270,7	12:16'50.197
18	19.174	33.022	**21.931**	**32.291**	**1'46.418**	265,4	12:18'36.615
19	18.982	**33.017**	22.017	32.625	1'46.641	268,0	12:20'23.256
20	19.123	33.113	22.040	32.349	1'46.625	266,0	12:22'09.881

8° 30 A. VERDOIA (1'46.430)

Lap	Seg.1	Seg.2	Seg.3	Seg.4	Lap Time	km/h	Local Time
1		35.997	23.325	33.759		100,2	11:27'15.542
2	20.044	34.988	22.612	32.803	1'50.447	263,4	11:29'05.989
3	19.326	33.675	22.570	32.750	1'48.321	267,3	11:30'54.310
4	19.206	33.447	22.179	32.513	1'47.345	**270,7**	11:32'41.655
5	19.278	34.449	22.479	34.436	1'50.642	266,7	11:34'32.297
6	19.167	33.333	22.146	32.414	1'47.060	266,7	11:36'19.357
7	19.104	35.301	22.206	32.479	1'49.090	**270,7**	11:38'08.447
8	18.989	33.266	22.032	32.479	1'46.766	**270,7**	11:39'55.213
9	19.138	33.392	22.182	32.763	1'47.475	267,3	11:41'42.688
10	**18.921**	33.495	22.259	46.836	2'01.511P	268,0	11:43'44.199
11	5'36.677	34.259	22.737	33.190	7'06.863P	137,6	11:50'51.062
12	19.363	33.519	22.358	32.665	1'47.905	264,1	11:52'38.967
13	19.216	33.490	22.139	32.656	1'47.501	265,4	11:54'26.468
14	19.278	33.558	22.329	32.736	1'47.901	264,1	11:56'14.369
15	19.329	33.615	22.289	32.812	1'48.045	264,1	11:58'02.414
16	19.287	33.662	22.380	44.896	2'00.225P	265,4	12:00'02.639
17	2'30.284	39.594	25.655	49.408	4'24.941CP	151,0	12:04'27.580
18	8'59.973	34.654	22.465	32.637	10'29.729P	168,5	12:14'57.309
19	19.237	32.992	22.054	32.359	1'46.642	261,5	12:16'43.951
20	19.133	33.063	21.978	34.785	1'48.959	260,9	12:18'32.910
21	19.265	33.142	**21.887**	32.272	1'46.566	260,9	12:20'19.476
22	19.305	**32.955**	21.942	**32.228**	**1'46.430**	263,4	12:22'05.906

9° 94 F. CARICASULO (1'46.568)

Lap	Seg.1	Seg.2	Seg.3	Seg.4	Lap Time	km/h	Local Time
1		35.287	23.114	33.547		156,5	11:28'00.910
2	19.715	33.751	22.564	32.819	1'48.849	262,8	11:29'49.759
3	19.381	33.282	22.448	32.680	1'47.791	263,4	11:31'37.550
4	19.262	33.250	22.283	32.584	1'47.379	264,7	11:33'24.929
5	19.420	33.675	22.350	32.795	1'48.240	267,3	11:35'13.169
6	**19.002**	33.180	22.251	32.523	1'46.956	**275,5**	11:37'00.125
7	19.259	33.763	23.030	46.220	2'02.272P	266,7	11:39'02.397
8	8'04.362	34.577	22.805	32.989	9'34.733P	138,1	11:48'37.130
9	19.328	33.321	22.353	32.853	1'47.855	264,1	11:50'24.985
10	19.234	33.445	22.258	32.628	1'47.565	264,7	11:52'12.550
11	19.116	33.491	22.293	32.638	1'47.538	263,4	11:54'00.088
12	19.189	34.050	23.398	46.196	2'02.833P	263,4	11:56'02.921
13	5'27.908	33.697	22.509	44.983	7'09.097CP	139,0	12:03'12.018
14	11'24.566	37.141	22.982	38.606	13'03.295P	51,1	12:16'15.313
15	19.167	**33.049**	**22.072**	32.375	1'46.663	268,0	12:18'01.976
16	19.219	33.270	22.292	**32.282**	1'47.063	261,5	12:19'49.039
17	19.062	33.080	22.080	32.346	**1'46.568**	262,8	12:21'35.607

10° 71 C. BERGMAN (1'46.606)

Lap	Seg.1	Seg.2	Seg.3	Seg.4	Lap Time	km/h	Local Time
1		35.438	23.352	33.676		170,3	11:27'17.309
2	20.343	34.298	23.185	33.072	1'50.898	266,0	11:29'08.207
3	19.768	33.563	22.348	33.067	1'48.746	270,7	11:30'56.953
4	19.590	33.547	22.145	32.487	1'47.769	273,4	11:32'44.722
5	19.422	33.286	22.044	34.855	1'49.607	**274,8**	11:34'34.329
6	19.399	33.476	22.132	32.915	1'47.922	271,4	11:36'22.251
7	19.204	33.311	22.309	32.655	1'47.479	271,4	11:38'09.730
8	19.939	33.508	22.197	45.748	2'01.392P	264,7	11:40'11.122
9	10'00.269	34.662	22.846	33.169	11'30.946P	135,2	11:51'42.068
10	19.577	33.508	22.160	32.625	1'47.870	265,4	11:53'29.938
11	19.369	33.377	22.226	32.574	1'47.546	266,7	11:55'17.484
12	19.315	33.332	22.221	32.496	1'47.364	266,0	11:57'04.848
13	**19.200**	**33.158**	22.252	32.551	1'47.161	269,3	11:58'52.009
14	19.914	36.845	22.806	33.124	1'52.689	265,4	12:00'44.698
15	19.439	33.351	25.402	37.630	1'55.822C	266,0	12:02'40.520
16	25.015	37.469	25.053	47.675	2'15.212CP	211,4	12:04'55.732
17	8'32.317	35.889	23.218	38.173	10'09.597P	158,4	12:15'05.329
18	19.284	33.181	26.212	32.863	1'51.540	268,0	12:16'56.869
19	19.218	33.230	22.148	32.912	1'47.508	266,0	12:18'44.377
20	19.207	33.199	**22.001**	**32.199**	**1'46.606**	266,7	12:20'30.983

11° 34 K. MANFREDI (1'46.820)

Lap	Seg.1	Seg.2	Seg.3	Seg.4	Lap Time	km/h	Local Time
1		34.292	23.003	33.516		180,3	11:26'56.936
2	19.724	33.216	22.405	32.719	1'48.064	268,0	11:28'45.000
3	19.378	33.286	22.368	32.635	1'47.667	266,0	11:30'32.667
4	19.590	33.976	22.644	45.119	2'01.329P	265,4	11:32'33.996
5	3'51.285	33.666	22.612	32.827	5'20.390P	190,1	11:37'54.386
6	19.498	33.572	22.285	32.796	1'48.151	264,7	11:39'42.537
7	19.427	33.537	23.124	44.717	2'00.805P	264,1	11:41'43.342
8	12'45.998	33.650	22.370	**32.273**	14'14.291P	177,6	11:55'57.633
9	19.226	33.161	22.068	32.628	1'47.083	265,4	11:57'44.716
10	**19.203**	35.345	22.625	32.872	1'50.045	266,0	11:59'34.761
11	19.245	33.278	22.273	32.786	1'47.582	266,7	12:01'22.343
12	23.413	35.392	23.359	47.427	2'09.591CP	247,7	12:03'31.934
13	9'55.013	35.423	22.573	32.562	11'25.571P	169,0	12:14'57.505
14	19.375	33.019	**21.997**	32.429	**1'46.820**	266,0	12:16'44.325
15	19.216	**33.006**	22.113	35.022	1'49.357	264,7	12:18'33.682
16	19.375	33.086	22.071	32.420	1'46.952	**272,7**	12:20'20.634
17	19.212	33.905	23.573	46.784	2'03.474P	268,7	12:22'24.108

12° 25 M. BRENNER (1'46.828)

Lap	Seg.1	Seg.2	Seg.3	Seg.4	Lap Time	km/h	Local Time
1		34.480	22.931	33.601		192,2	11:27'17.572
2	20.160	33.978	22.670	32.957	1'49.765	269,3	11:29'07.337
3	19.606	33.427	22.491	32.574	1'48.098	269,3	11:30'55.435
4	19.359	33.443	22.398	32.523	1'47.723	272,0	11:32'43.158
5	19.419	33.315	22.318	32.823	1'47.875	269,3	11:34'31.033
6	19.305	33.558	22.370	32.528	1'47.761	266,7	11:36'18.794
7	19.445	34.548	23.336	48.982	2'06.311P	268,0	11:38'25.105
8	6'12.619	34.410	23.278	35.137	7'45.444P	189,8	11:46'10.549
9	19.483	33.721	22.534	32.861	1'48.599	266,7	11:47'59.148
10	19.352	33.564	22.374	32.798	1'48.088	265,4	11:49'47.236
11	19.418	33.532	22.368	32.769	1'48.087	266,7	11:51'35.323

17/09/2021 P = Pits In/Out - C = Lap Time Cancelled

These data/results cannot be reproduced, stored and/or transmitted in whole or in part by any manner of electronic, mechanical, photocopying, recording, broadcasting or otherwise now known or herein after developed without the previous express consent by the copyright owner, except for reproduction in daily press and regular printed publications on sale to the public within 60 days of the event related to those data/results and always provided that copyright symbol appears together as follows below.
© DORNA WSBK ORGANIZATION Srl 2021

PIRELLI Official Tyre Supplier

TISSOT SWISS WATCHES SINCE 1853 Official Timekeeper

SUPERSPORT FIM WORLD CHAMPIONSHIP

6.3

WorldSSP

102/07

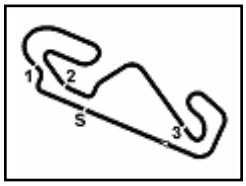

Hyundai N Catalunya Round, 17-19 September 2021

Chronological Analysis Free Practice 1st Session

Circuit de Barcelona 4.657 m

12	19.818	36.499	23.248	47.691	2'07.256P	266,0	11:53'42.579
13	3'59.094	34.095	22.951	32.835	5'28.975P	191,2	11:59'11.554
14	19.384	33.258	22.204	32.561	1'47.407	263,4	12:00'58.961
15	**19.229**	33.188	22.285	32.536	1'47.238C	264,7	12:02'46.199
16	25.444	37.568	23.511	48.579	2'15.102CP	213,0	12:05'01.301
17	8'28.209	34.132	22.621	32.712	9'57.674P	189,8	12:14'58.975
18	19.420	33.372	22.313	33.035	1'48.140	268,0	12:16'47.115
19	19.313	33.147	**22.121**	32.310	1'46.891	272,0	12:18'34.006
20	19.391	**33.106**	22.128	32.292	1'46.917	270,7	12:20'20.923
21	19.305	33.163	22.125	**32.235**	**1'46.828**	**273,4**	12:22'07.751

13° 40 U. ORRADRE (1'47.019)

Lap	Seg.1	Seg.2	Seg.3	Seg.4	Lap Time	km/h	Local Time
1		39.022	25.652	35.805		121,3	11:27'44.156
2	20.213	33.901	22.551	33.331	1'49.996	266,0	11:29'34.152
3	19.685	33.687	22.321	32.404	1'48.097	265,4	11:31'22.249
4	19.350	**33.279**	22.403	32.606	1'47.638	268,7	11:33'09.887
5	**19.114**	33.290	22.225	32.390	**1'47.019**	**278,4**	11:34'56.906
6	19.120	33.382	22.332	32.460	1'47.294	273,4	11:36'44.200
7	19.407	33.668	22.923	46.748	2'02.746P	270,7	11:38'46.946
8	9'23.422	34.981	23.689	33.299	10'55.391P	158,8	11:49'42.337
9	19.691	33.902	22.429	32.819	1'48.841	264,1	11:51'31.178
10	21.644	35.164	22.400	32.898	1'52.106	264,1	11:53'23.284
11	19.475	33.645	22.384	32.770	1'48.274	266,0	11:55'11.558
12	19.347	36.615	22.641	32.897	1'51.500	266,0	11:57'03.058
13	19.475	33.833	22.333	48.735	2'04.376P	266,0	11:59'07.434
14	14'43.095	39.705	25.174	33.926	16'21.900P	139,4	12:15'29.334
15	19.596	33.578	22.167	**32.362**	1'47.703	263,4	12:17'17.037
16	19.208	33.506	22.104	32.522	1'47.340	264,1	12:19'04.377
17	19.348	33.312	**22.051**	32.561	1'47.272	267,3	12:20'51.649

14° 56 P. SEBESTYEN (1'47.096)

Lap	Seg.1	Seg.2	Seg.3	Seg.4	Lap Time	km/h	Local Time
1		35.605	23.418	39.365		136,0	11:27'21.460
2	20.227	34.057	22.503	33.287	1'50.074	266,7	11:29'11.534
3	19.671	33.738	22.466	32.997	1'48.872	265,4	11:31'00.406
4	19.611	33.661	22.361	33.985	1'49.618	268,0	11:32'50.024
5	19.556	33.478	22.449	32.978	1'48.461	265,4	11:34'38.485
6	19.375	33.385	22.417	32.884	1'48.061	266,0	11:36'26.546
7	19.376	35.127	22.506	35.181	1'52.190	266,0	11:38'18.736
8	19.343	33.592	22.269	32.833	1'48.037	265,4	11:40'06.773
9	19.336	33.605	22.405	47.010	2'02.356P	267,3	11:42'09.129
10	6'39.032	33.592	22.534	32.904	8'08.062P	117,5	11:50'17.191
11	19.322	33.621	23.385	32.975	1'49.303	264,7	11:52'06.494
12	19.364	33.388	22.341	32.970	1'48.063	263,4	11:53'54.557
13	19.389	33.564	22.273	32.719	1'47.945	263,4	11:55'42.502
14	19.293	33.481	22.246	46.083	2'01.103P	268,7	11:57'43.605
15	15'48.853	35.166	22.947	33.635	17'20.601P	195,7	12:15'04.206
16	19.349	35.827	22.401	**32.517**	1'50.094	**278,4**	12:16'54.300
17	**19.197**	33.646	22.201	32.589	1'47.633	268,7	12:18'41.933
18	19.445	33.359	22.245	32.676	1'47.725	264,7	12:20'29.658
19	19.229	**33.151**	**22.090**	32.626	**1'47.096**	266,7	12:22'16.754

15° 38 H. SOOMER (1'47.099)

Lap	Seg.1	Seg.2	Seg.3	Seg.4	Lap Time	km/h	Local Time
1		34.770	22.730	33.295		172,5	11:27'49.638
2	19.890	33.667	22.286	32.926	1'48.769	270,7	11:29'38.407
3	19.595	33.414	22.314	32.686	1'48.009	268,7	11:31'26.416
4	19.416	33.712	22.507	32.846	1'48.481	270,7	11:33'14.897
5	19.620	33.431	22.382	32.769	1'48.202	269,3	11:35'03.099
6	19.511	33.420	22.143	32.628	1'47.702	268,7	11:36'50.801
7	19.571	34.004	22.614	43.721	1'59.910P	271,4	11:38'50.711
8	5'37.357	33.606	22.432	**32.400**	7'05.795P	164,1	11:45'56.506
9	19.225	**33.034**	22.271	32.673	1'47.203	266,0	11:47'43.709
10	19.234	33.178	22.232	32.455	**1'47.099**	266,0	11:49'30.808
11	19.274	33.245	22.242	43.462	1'58.223P	266,7	11:51'29.031
12	4'03.951	33.948	22.512	32.645	5'33.056P	110,3	11:57'02.087
13	19.584	33.190	**22.130**	32.675	1'47.579	266,0	11:58'49.666
14	19.252	33.168	22.197	32.585	1'47.202	265,4	12:00'36.868
15	20.004	34.397	22.891	44.105	2'01.397CP	257,1	12:02'38.265
16	10'53.421	35.588	22.794	33.660	12'25.463P	182,1	12:15'03.728
17	19.681	34.765	22.473	32.836	1'49.755	**275,5**	12:16'53.483
18	19.351	33.172	22.137	32.474	1'47.134	264,1	12:18'40.617
19	**19.175**	33.425	22.290	32.745	1'47.635	269,3	12:20'28.252
20	19.406	33.281	22.160	32.989	1'47.836	269,3	12:22'16.088

16° 84 M. FABRIZIO (1'47.148)

Lap	Seg.1	Seg.2	Seg.3	Seg.4	Lap Time	km/h	Local Time
1		36.114	23.475	49.914		170,3	11:27'35.394
2	3'00.832	35.160	22.928	33.768	4'32.688P	112,2	11:32'08.082
3	20.284	34.495	22.771	33.501	1'51.051	260,2	11:33'59.133
4	20.105	34.221	22.642	33.243	1'50.211	260,9	11:35'49.344
5	19.997	33.843	22.549	33.119	1'49.508	260,2	11:37'38.852
6	19.723	33.791	22.610	33.206	1'49.330	262,8	11:39'28.182
7	20.127	35.379	23.354	47.277	2'06.137P	260,2	11:41'34.319
8	7'17.386	38.718	22.930	36.082	8'55.116P	171,2	11:50'29.435
9	19.761	33.741	22.487	33.059	1'49.048	262,8	11:52'18.483
10	19.605	33.654	22.437	32.925	1'48.621	263,4	11:54'07.104
11	19.528	33.708	22.353	33.069	1'48.658	262,1	11:55'55.762
12	19.949	34.054	22.561	33.079	1'49.643	262,8	11:57'45.405
13	19.360	33.612	22.337	32.924	1'48.233	**266,7**	11:59'33.638
14	19.401	35.466	22.428	32.807	1'50.102	262,1	12:01'23.740
15	29.441	37.798	24.355	47.814	2'19.408CP	263,4	12:03'43.148
16	9'53.536	34.284	22.534	49.020	11'39.374P	173,4	12:15'22.522
17	19.552	34.580	23.189	37.971	1'55.292	260,9	12:17'17.814
18	19.440	33.327	22.192	32.530	1'47.489	260,2	12:19'05.303
19	**19.298**	**33.183**	**22.167**	**32.500**	**1'47.148**	262,8	12:20'52.451

17° 70 M. ALCOBA (1'47.263)

Lap	Seg.1	Seg.2	Seg.3	Seg.4	Lap Time	km/h	Local Time
1		36.722	23.664	34.329		135,7	11:27'41.454
2	20.125	34.127	22.695	33.078	1'50.025	264,7	11:29'31.479
3	19.612	33.769	22.424	32.727	1'48.532	266,0	11:31'20.011
4	19.278	33.581	22.398	32.852	1'48.109	272,7	11:33'08.120
5	19.292	33.534	22.472	32.689	1'47.987	265,4	11:34'56.107
6	**19.104**	**33.350**	22.298	32.511	**1'47.263**	270,7	11:36'43.370
7	19.109	34.117	22.574	44.366	2'00.166P	270,0	11:38'43.536
8	12'02.848	38.136	23.241	33.100	13'37.325P	143,8	11:52'20.861
9	19.410	33.546	22.337	32.632	1'47.925	265,4	11:54'08.786
10	19.188	33.481	**22.179**	**32.477**	1'47.325	268,7	11:55'56.111
11	19.666	33.574	22.431	32.901	1'48.572	**273,4**	11:57'44.683
12	19.424	33.554	22.297	32.666	1'47.941	264,1	11:59'32.624
13	19.369	36.029	22.314	32.727	1'50.439	264,7	12:01'23.063

18° 22 F. FULIGNI (1'47.344)

Lap	Seg.1	Seg.2	Seg.3	Seg.4	Lap Time	km/h	Local Time
1		34.726	22.927	33.262		159,1	11:28'58.374
2	20.087	33.614	22.567	32.962	1'49.230	261,5	11:30'47.604
3	19.609	33.523	22.395	32.640	1'48.167	262,8	11:32'35.771
4	19.262	33.232	22.377	32.896	1'47.767	264,7	11:34'23.538
5	19.711	33.786	22.708	33.094	1'49.299	265,4	11:36'12.837
6	19.371	33.329	22.424	32.871	1'47.995	**270,0**	11:38'00.832
7	19.262	33.433	22.432	32.715	1'47.842	263,4	11:39'48.674
8	**19.236**	33.438	22.604	32.855	1'48.133	262,8	11:41'36.807
9	19.319	33.421	22.522	32.905	1'48.167	260,9	11:43'24.974
10	19.563	33.588	22.495	45.387	2'01.033P	260,9	11:45'26.007

17/09/2021 P = Pits In/Out - C = Lap Time Cancelled

These data/results cannot be reproduced, stored and/or transmitted in whole or in part by any manner of electronic, mechanical, photocopying, recording, broadcasting or otherwise now known or herein after developed without the previous express consent by the copyright owner, except for reproduction in daily press and regular printed publications on sale to the public within 60 days of the event related to those data/results and always provided that copyright symbol appears together as follows below.
© DORNA WSBK ORGANIZATION Srl 2021

PIRELLI Official Tyre Supplier
TISSOT SWISS WATCHES SINCE 1853 Official Timekeeper

SUPERSPORT FIM WORLD CHAMPIONSHIP

6.3

WorldSSP

102/07

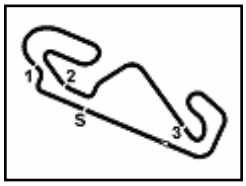

Hyundai N Catalunya Round, 17-19 September 2021

Chronological Analysis Free Practice 1st Session

Circuit de Barcelona 4.657 m

11	8'43.711	34.165	22.606	34.471	10'14.953P	106,4	11:55'40.960
12	19.463	34.460	23.215	33.623	1'50.761	260,9	11:57'31.721
13	19.437	33.177	22.475	32.778	1'47.867	262,1	11:59'19.588
14	19.311	**33.129**	22.341	32.563	**1'47.344**	262,1	12:01'06.932
15	19.260	33.263	**22.275**	46.566	2'01.364CP	262,1	12:03'08.296
16	11'21.165	34.546	22.650	32.920	12'51.281P	98,0	12:15'59.577
17	19.627	33.394	22.852	32.850	1'48.723	257,1	12:17'48.300
18	19.443	33.293	22.447	**32.547**	1'47.730	258,4	12:19'36.030
19	19.386	33.219	22.407	32.639	1'47.651	260,9	12:21'23.681

19° 52 P. HOBELSBERGER (1'47.434)

Lap	Seg.1	Seg.2	Seg.3	Seg.4	Lap Time	km/h	Local Time
1		36.510	23.663	34.095		157,2	11:35'10.590
2	20.128	33.769	22.575	34.482	1'50.954	266,7	11:37'01.544
3	19.876	33.621	22.573	34.135	1'50.205	**272,0**	11:38'51.749
4	19.545	33.535	22.564	33.491	1'49.135	266,7	11:40'40.884
5	19.478	33.436	22.465	33.174	1'48.553	268,0	11:42'29.437
6	19.784	33.423	22.450	45.553	2'01.210P	266,0	11:44'30.647
7	6'26.966	34.771	23.283	33.492	7'58.512P	132,7	11:52'29.159
8	19.736	35.026	22.547	33.181	1'50.490	268,0	11:54'19.649
9	19.352	33.465	22.386	33.230	1'48.433	266,0	11:56'08.082
10	19.433	33.358	22.336	33.160	1'48.287	268,0	11:57'56.369
11	19.449	33.366	22.416	33.277	1'48.508	266,7	11:59'44.877
12	19.455	33.633	23.026	47.219	2'03.333P	267,3	12:01'48.210
13	12'43.460	36.639	23.140	33.730	14'16.969P	107,7	12:16'05.179
14	19.650	33.239	22.553	32.785	1'48.227	262,8	12:17'53.406
15	19.496	33.253	22.167	**32.751**	1'47.667	263,4	12:19'41.073
16	**19.339**	**33.183**	**22.151**	32.761	**1'47.434**	266,7	12:21'28.507

20° 24 L. TACCINI (1'47.494)

Lap	Seg.1	Seg.2	Seg.3	Seg.4	Lap Time	km/h	Local Time
1		34.838	23.074	33.801		183,4	11:26'59.068
2	20.857	34.210	23.110	48.530	2'06.707	263,4	11:29'05.775
3	20.197	33.509	22.768	33.069	1'49.543C	260,2	11:30'55.318
4	19.920	33.531	22.752	32.896	1'49.099	265,4	11:32'44.417
5	20.053	33.435	22.552	32.863	1'48.903	266,7	11:34'33.320
6	20.072	33.627	22.355	32.737	1'48.791	266,0	11:36'22.111
7	19.608	33.476	22.412	32.799	1'48.295	267,3	11:38'10.406
8	19.711	33.560	22.549	45.994	2'01.814P	270,7	11:40'12.220
9	5'52.800	42.258	23.984	33.150	7'32.192P	135,8	11:47'44.412
10	19.844	33.708	22.676	32.966	1'49.194	263,4	11:49'33.606
11	19.884	33.663	22.486	32.960	1'48.993	263,4	11:51'22.599
12	19.962	35.473	22.967	35.001	1'53.403	262,1	11:53'16.002
13	19.623	33.490	22.403	32.835	1'48.351	261,5	11:55'04.353
14	19.833	33.592	22.458	33.044	1'48.927	263,4	11:56'53.280
15	19.595	34.406	23.054	45.887	2'02.942P	263,4	11:58'56.222
16	14'33.893	34.433	22.737	35.964	16'07.027P	197,1	12:15'03.249
17	19.600	33.409	22.296	**32.554**	1'47.859	263,4	12:16'51.108
18	19.355	33.286	**22.092**	32.761	**1'47.494**	270,7	12:18'38.602
19	**19.237**	**33.202**	22.296	32.776	1'47.511	**272,0**	12:20'26.113
20	19.349	33.361	22.342	32.800	1'47.852	271,4	12:22'13.965

21° 95 V. TAKALA (1'47.501)

Lap	Seg.1	Seg.2	Seg.3	Seg.4	Lap Time	km/h	Local Time
1		34.676	22.896	34.143		60,8	11:29'43.684
2	20.368	34.036	22.602	33.433	1'50.439	266,0	11:31'34.123
3	19.848	34.147	22.591	33.284	1'49.870	267,3	11:33'23.993
4	19.756	33.717	22.468	33.054	1'48.995	268,0	11:35'12.988
5	19.684	33.626	22.544	33.033	1'48.887	269,3	11:37'01.875
6	19.732	33.822	22.567	46.346	2'02.467P	**275,5**	11:39'04.342
7	4'48.425	33.814	22.543	33.045	6'17.827P	148,6	11:45'22.169
8	19.735	33.665	22.305	33.030	1'48.735	263,4	11:47'10.904
9	19.529	33.677	22.410	32.968	1'48.584	264,7	11:48'59.488
10	19.400	33.553	22.352	32.892	1'48.197	266,7	11:50'47.685
11	19.375	33.621	22.448	32.963	1'48.407	265,4	11:52'36.092
12	19.297	33.604	22.472	45.690	2'01.063P	266,7	11:54'37.155
13	4'03.471	33.570	22.390	32.783	5'32.214P	168,0	12:00'09.369
14	19.244	33.395	**22.213**	33.011	1'47.863	266,0	12:01'57.232
15	19.469	33.497	22.750	46.892	2'02.608CP	268,0	12:03'59.840
16	9'30.047	36.532	22.888	33.213	11'02.680P	191,8	12:15'02.520
17	19.436	33.359	22.508	33.065	1'48.368	265,4	12:16'50.888
18	19.204	33.395	22.252	**32.650**	**1'47.501**	269,3	12:18'38.389
19	**19.090**	**33.333**	22.325	32.822	1'47.570	272,0	12:20'25.959
20	20.678	33.764	22.471	32.982	1'49.895C	272,0	12:22'15.854

22° 85 L. ARBEL (1'47.572)

Lap	Seg.1	Seg.2	Seg.3	Seg.4	Lap Time	km/h	Local Time
1		36.267	23.524	33.633		141,7	11:27'39.646
2	20.079	34.175	22.728	33.152	1'50.134	265,4	11:29'29.780
3	20.036	34.156	22.779	33.092	1'50.063	265,4	11:31'19.843
4	19.688	33.578	22.384	32.800	1'48.450	266,0	11:33'08.293
5	19.650	33.591	22.449	32.766	1'48.456	265,4	11:34'56.749
6	19.539	33.423	22.460	32.789	1'48.211	266,0	11:36'44.960
7	**19.439**	33.719	22.548	33.005	1'48.711	**270,0**	11:38'33.671
8	19.652	33.935	22.878	46.288	2'02.753P	267,3	11:40'36.424
9	6'31.799	34.592	22.842	33.181	8'02.414P	171,7	11:48'38.838
10	19.678	33.911	22.441	32.941	1'48.971	267,3	11:50'27.809
11	19.652	33.924	22.574	33.000	1'49.150	267,3	11:52'16.959
12	19.686	33.935	22.465	33.079	1'49.165	266,0	11:54'06.124
13	19.752	33.822	22.467	33.085	1'49.126	264,7	11:55'55.250
14	19.794	33.970	23.737	46.913	2'04.414P	264,1	11:57'59.664
15	15'29.715	34.664	22.628	32.794	16'59.801P	168,2	12:14'59.465
16	19.594	**33.161**	22.251	33.077	1'48.083	268,0	12:16'47.548
17	19.705	33.527	22.351	**32.489**	1'48.072	268,7	12:18'35.620
18	19.478	33.228	22.252	32.614	**1'47.572**	266,7	12:20'23.192
19	19.563	33.326	**22.217**	32.915	1'48.021	269,3	12:22'11.213

23° 88 M. PATACCA (1'47.632)

Lap	Seg.1	Seg.2	Seg.3	Seg.4	Lap Time	km/h	Local Time
1		35.551	23.665	34.945		190,5	11:27'45.848
2	19.828	34.178	22.831	34.081	1'50.918	262,8	11:29'36.766
3	19.463	33.620	22.690	33.315	1'49.088	**266,7**	11:31'25.854
4	19.839	34.622	22.892	33.630	1'50.983	265,4	11:33'16.837
5	19.544	33.984	22.950	33.396	1'49.874	264,1	11:35'06.711
6	19.382	33.911	22.578	33.510	1'49.381	263,4	11:36'56.092
7	19.393	33.888	22.607	33.416	1'49.304	266,0	11:38'45.396
8	19.340	33.932	22.553	33.456	1'49.281	264,1	11:40'34.677
9	24.284	36.457	22.677	33.814	1'57.232	264,7	11:42'31.909
10	19.501	33.743	22.567	33.251	1'49.062	262,8	11:44'20.971
11	19.512	33.882	22.567	33.239	1'49.200	260,9	11:46'10.171
12	19.542	33.885	22.887	33.996	1'50.310	260,9	11:48'00.481
13	19.379	33.744	22.552	33.275	1'48.950	265,4	11:49'49.431
14	19.379	33.640	22.683	33.573	1'49.275	264,1	11:51'38.706
15	19.725	35.955	23.717	48.359	2'07.756P	263,4	11:53'46.462
16	8'03.663	34.330	22.874	46.028	9'46.895CP	180,3	12:03'33.357
17	11'00.245	39.441	23.281	38.677	12'41.644P	41,0	12:16'15.001
18	19.744	33.356	22.305	**32.753**	1'48.158	260,9	12:18'03.159
19	**19.321**	**33.353**	**22.184**	32.774	**1'47.632**	261,5	12:19'50.791
20	19.422	33.811	22.227	33.199	1'48.659	262,8	12:21'39.450

24° 2 L. MONTELLA (1'47.636)

Lap	Seg.1	Seg.2	Seg.3	Seg.4	Lap Time	km/h	Local Time
1		35.719	23.711	34.478		174,8	11:27'20.383
2	21.048	34.555	22.768	33.261	1'51.632	240,5	11:29'12.015
3	20.162	34.117	23.260	47.327	2'04.866P	268,0	11:31'16.881
4	2'01.949	34.904	23.030	33.487	3'33.370P	56,5	11:34'50.251

17/09/2021 P = Pits In/Out - C = Lap Time Cancelled

These data/results cannot be reproduced, stored and/or transmitted in whole or in part by any manner of electronic, mechanical, photocopying, recording, broadcasting or otherwise now known or herein after developed without the previous express consent by the copyright owner, except for reproduction in daily press and regular printed publications on sale to the public within 60 days of the event related to those data/results and always provided that copyright symbol appears together as follows below.
© DORNA WSBK ORGANIZATION Srl 2021

PIRELLI Official Tyre Supplier
TISSOT SWISS WATCHES SINCE 1853 Official Timekeeper

SUPERSPORT FIM WORLD CHAMPIONSHIP

6.3

WorldSSP

102/07

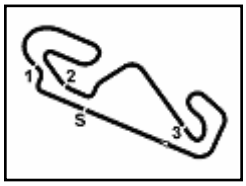

Hyundai N Catalunya Round, 17-19 September 2021

Chronological Analysis Free Practice 1st Session

Circuit de Barcelona 4.657 m

5	19.967	34.142	22.649	33.322	1'50.080	264,7	11:36'40.331
6	19.700	34.334	22.554	33.074	1'49.662	265,4	11:38'29.993
7	24.407	45.090	23.306	47.425	2'20.228P	266,7	11:40'50.221
8	4'22.585	34.641	22.934	33.586	5'53.746P	135,0	11:46'43.967
9	19.964	34.890	22.753	33.340	1'50.947	262,8	11:48'34.914
10	19.741	35.892	23.403	48.861	2'07.897P	264,7	11:50'42.811
11	4'04.143	33.884	22.439	32.817	5'33.283P	134,7	11:56'16.094
12	19.593	33.544	22.136	32.848	1'48.121	264,7	11:58'04.215
13	19.684	33.589	22.260	32.699	1'48.232	264,7	11:59'52.447
14	19.710	33.396	22.236	46.937	2'02.279P	263,4	12:01'54.726
15	11'33.490	34.895	22.527	32.810	13'03.722P	163,1	12:14'58.448
16	19.821	33.588	22.520	33.002	1'48.931	262,8	12:16'47.379
17	19.673	34.255	22.306	32.888	1'49.122	266,7	12:18'36.501
18	**19.457**	**33.309**	22.241	**32.629**	**1'47.636**	266,7	12:20'24.137
19	19.527	33.362	**22.128**	32.674	1'47.691	**269,3**	12:22'11.828

25° 14 L. CAUCHI (1'47.832)

Lap	Seg.1	Seg.2	Seg.3	Seg.4	Lap Time	km/h	Local Time
1		36.317	23.671	34.680		183,1	11:27'01.002
2	20.533	34.809	23.122	33.749	1'52.213	262,1	11:28'53.215
3	20.141	34.229	23.321	33.464	1'51.155	258,4	11:30'44.370
4	19.779	33.921	22.684	33.176	1'49.560	260,9	11:32'33.930
5	19.626	33.946	22.738	33.238	1'49.548	**265,4**	11:34'23.478
6	20.025	33.797	23.412	33.604	1'50.838	263,4	11:36'14.316
7	19.646	34.304	22.753	33.347	1'50.050	263,4	11:38'04.366
8	19.561	34.064	22.532	33.083	1'49.240	263,4	11:39'53.606
9	19.547	33.747	22.547	33.083	1'48.924	262,8	11:41'42.530
10	19.569	33.701	22.391	32.987	1'48.648	261,5	11:43'31.178
11	20.046	35.667	22.626	35.540	1'53.879	260,9	11:45'25.057
12	19.552	33.819	22.405	33.045	1'48.821	261,5	11:47'13.878
13	19.578	33.804	22.523	33.281	1'49.186	260,9	11:49'03.064
14	20.744	34.517	22.754	46.118	2'04.133P	261,5	11:51'07.197
15	6'21.148	35.421	23.357	34.424	7'54.350CP	145,4	11:59'01.547
16	19.613	33.781	22.354	33.627	1'49.375	260,9	12:00'50.922
17	19.441	33.600	22.467	32.852	1'48.360C	263,4	12:02'39.282
18	22.153	40.652	23.948	48.187	2'14.940CP	246,6	12:04'54.222
19	8'32.995	35.580	22.698	32.918	10'04.191P	172,2	12:14'58.413
20	19.667	33.551	22.485	33.139	1'48.842	258,4	12:16'47.255
21	**19.426**	**33.358**	22.370	**32.678**	**1'47.832**	263,4	12:18'35.087
22	19.456	33.400	22.358	32.792	1'48.006C	264,1	12:20'23.093
23	19.834	33.727	**22.307**	32.718	1'48.586	264,1	12:22'11.679

26° 31 D. VALLE (1'47.891)

Lap	Seg.1	Seg.2	Seg.3	Seg.4	Lap Time	km/h	Local Time
1		43.095	23.555	33.646		165,4	11:27'39.224
2	19.822	34.110	22.733	33.020	1'49.685	269,3	11:29'28.909
3	21.275	36.124	22.509	32.804	1'52.712	268,0	11:31'21.621
4	**19.294**	33.529	**22.246**	33.070	1'48.139	270,7	11:33'09.760
5	19.516	**33.367**	22.458	**32.550**	**1'47.891**	272,7	11:34'57.651
6	19.580	33.425	22.561	33.578	1'49.144	**273,4**	11:36'46.795
7	19.437	33.730	22.466	45.227	2'00.860P	270,7	11:38'47.655
8	9'25.018	34.087	23.218	32.600	10'54.923P	190,1	11:49'42.578
9	19.771	33.781	22.537	32.690	1'48.779	264,1	11:51'31.357
10	19.683	33.507	22.541	33.001	1'48.732	267,3	11:53'20.089
11	19.540	33.629	22.447	32.780	1'48.396	264,1	11:55'08.485
12	19.361	37.766	24.851	32.955	1'54.933	266,0	11:57'03.418
13	19.468	33.623	22.491	32.949	1'48.531C	270,7	11:58'51.949
14	19.406	33.549	22.499	32.816	1'48.270	268,7	12:00'40.219
15	20.573	37.379	23.270	46.650	2'07.872CP	266,7	12:02'48.091
16	13'34.767	38.413	22.832	42.302	15'18.314P	159,1	12:18'06.405
17	19.576	34.179	22.506	33.098	1'49.359	266,7	12:19'55.764
18	19.367	33.649	22.544	33.135	1'48.695	268,0	12:21'44.459

27° 9 S. JESPERSEN (1'47.989)

Lap	Seg.1	Seg.2	Seg.3	Seg.4	Lap Time	km/h	Local Time
1		35.646	23.353	34.331		182,1	11:27'18.321
2	19.742	34.039	22.655	**32.740**	1'49.176	268,7	11:29'07.497
3	**19.213**	34.315	22.480	33.134	1'49.142	**278,4**	11:30'56.639
4	19.487	33.747	22.316	32.956	1'48.506	271,4	11:32'45.145
5	19.452	**33.638**	22.410	32.955	1'48.455	272,7	11:34'33.600
6	19.325	33.762	**22.180**	32.830	1'48.097	273,4	11:36'21.697
7	19.272	33.669	22.291	32.757	**1'47.989**	270,0	11:38'09.686
8	19.549	33.674	22.231	32.906	1'48.360	266,0	11:39'58.046
9	19.231	33.678	22.285	33.106	1'48.300	268,7	11:41'46.346
10	19.449	33.884	22.328	32.937	1'48.598	266,7	11:43'34.944
11	19.616	34.614	22.414	32.928	1'49.572	264,7	11:45'24.516
12	19.479	33.658	22.261	48.868	2'04.266P	264,1	11:47'28.782
13	10'15.049	35.226	22.639	33.571	11'46.485P	170,9	11:59'15.267
14	19.538	33.766	22.426	46.543	2'02.273	264,1	12:01'17.540
15	19.646	33.855	22.581	48.074	2'04.156CP	264,1	12:03'21.696
16	10'10.906	34.722	23.000	33.700	11'42.328P	190,1	12:15'04.024
17	19.682	33.964	22.756	32.979	1'49.381	274,8	12:16'53.405
18	19.707	33.755	22.308	33.089	1'48.859	262,1	12:18'42.264
19	19.498	33.665	22.314	32.953	1'48.430	272,0	12:20'30.694

28° 28 G. VAN STRAALEN (1'48.080)

Lap	Seg.1	Seg.2	Seg.3	Seg.4	Lap Time	km/h	Local Time
1		35.746	24.181	34.428		178,5	11:27'01.437
2	20.435	34.594	23.327	33.771	1'52.127	267,3	11:28'53.564
3	20.276	33.812	23.047	33.350	1'50.485	256,5	11:30'44.049
4	19.867	33.816	22.657	33.213	1'49.553	264,1	11:32'33.602
5	19.644	33.797	22.760	33.408	1'49.609	265,4	11:34'23.211
6	19.746	33.849	22.609	33.213	1'49.417	262,8	11:36'12.628
7	19.839	33.771	22.578	46.011	2'02.199P	264,1	11:38'14.827
8	7'47.164	34.306	22.715	32.969	9'17.154P	120,7	11:47'31.981
9	19.740	33.712	22.521	33.148	1'49.121	262,1	11:49'21.102
10	19.580	33.830	22.559	32.866	1'48.835	262,8	11:51'09.937
11	19.407	33.362	22.566	32.745	**1'48.080**	262,8	11:52'58.017
12	19.511	33.497	22.481	32.889	1'48.378	263,4	11:54'46.395
13	19.435	33.554	22.571	33.526	1'49.086	262,1	11:56'35.481
14	19.580	33.672	22.873	33.478	1'49.603	262,1	11:58'25.084
15	**19.226**	33.452	22.586	32.840	1'48.104	266,0	12:00'13.188
16	19.423	34.383	31.712	34.142	1'59.660	**271,4**	12:02'12.848
17	21.342	38.357	26.117	49.318	2'15.134CP	263,4	12:04'27.982
18	9'26.823	33.941	22.529	32.777	10'56.070P	173,6	12:15'24.052
19	19.466	**33.292**	22.735	32.728	1'48.221	264,7	12:17'12.273
20	19.337	34.026	22.735	**32.710**	1'48.808	264,1	12:19'01.081
21	19.376	33.386	**22.436**	34.285	1'49.483	266,0	12:20'50.564

29° 50 O. VOSTATEK (1'48.581)

Lap	Seg.1	Seg.2	Seg.3	Seg.4	Lap Time	km/h	Local Time
1		35.673	23.795	34.628		115,6	11:30'53.852
2	22.716	35.801	23.351	45.582	2'07.450P	261,5	11:33'01.302
3	5'31.848	34.666	22.893	34.085	7'03.492P	186,5	11:40'04.794
4	19.571	34.359	22.661	33.305	1'49.896	262,1	11:41'54.690
5	19.655	33.912	22.478	33.229	1'49.274	262,8	11:43'43.964
6	19.418	34.072	22.621	33.995	1'50.106	262,1	11:45'34.070
7	19.391	34.031	22.463	33.512	1'49.397	260,2	11:47'23.467
8	19.751	35.194	23.279	43.615	2'01.839P	260,9	11:49'25.306
9	7'27.736	34.675	23.381	33.250	8'59.042P	173,6	11:58'24.348
10	19.379	**33.775**	**22.340**	**33.087**	**1'48.581**	262,1	12:00'12.929
11	**19.270**	33.849	23.025	33.259	1'49.403	262,1	12:02'02.332

30° 96 D. SANCHIS MARTINEZ (1'48.747)

Lap	Seg.1	Seg.2	Seg.3	Seg.4	Lap Time	km/h	Local Time
1		38.578	26.633	34.840		130,8	11:29'13.304

17/09/2021 P = Pits In/Out - C = Lap Time Cancelled

These data/results cannot be reproduced, stored and/or transmitted in whole or in part by any manner of electronic, mechanical, photocopying, recording, broadcasting or otherwise now known or herein after developed without the previous express consent by the copyright owner, except for reproduction in daily press and regular printed publications on sale to the public within 60 days of the event related to those data/results and always provided that copyright symbol appears together as follows below.
© DORNA WSBK ORGANIZATION Srl 2021

PIRELLI Official Tyre Supplier
TISSOT SWISS WATCHES SINCE 1853 Official Timekeeper

SUPERSPORT FIM WORLD CHAMPIONSHIP

6.3

WorldSSP

102/07

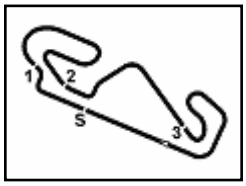

Hyundai N Catalunya Round, 17-19 September 2021

Chronological Analysis Free Practice 1st Session

Circuit de Barcelona 4.657 m

2	20.643	35.207	23.353	33.597	1'52.800	264,7	11:31'06.104
3	20.177	34.440	23.022	33.201	1'50.840	268,0	11:32'56.944
4	19.976	36.243	24.476	48.768	2'09.463P	267,3	11:35'06.407
5	13'30.325	35.032	23.154	33.401	15'01.912P	178,8	11:50'08.319
6	19.976	34.607	22.660	33.026	1'50.269	263,4	11:51'58.588
7	19.862	34.079	22.625	33.224	1'49.790	262,1	11:53'48.378
8	19.754	34.154	23.005	47.642	2'04.555P	264,1	11:55'52.933
9	3'50.577	34.257	23.020	33.365	5'21.219P	172,8	12:01'14.152
10	**19.571**	33.660	22.598	48.483	2'04.312CP	263,4	12:03'18.464
11	10'29.585	35.206	24.245	34.016	12'03.052P	153,8	12:15'21.516
12	19.820	33.835	**22.485**	**32.823**	1'48.963	**269,3**	12:17'10.479
13	19.825	33.779	22.532	32.881	1'49.017	262,1	12:18'59.496
14	19.609	**33.610**	22.487	33.041	**1'48.747**	261,5	12:20'48.243

31° 42 S. FROSSARD (1'48.890)

Lap	Seg.1	Seg.2	Seg.3	Seg.4	Lap Time	km/h	Local Time
1							11:28'04.518
2					1'52.868		11:29'57.386
3					1'51.841		11:31'49.227
4					1'50.257		11:33'39.484
5					2'02.735P		11:35'42.219
6	21'44.518	34.756	22.873	33.701	23'15.848P	152,1	11:58'58.067
7	20.372	34.310	22.648	33.382	1'50.712C	262,1	12:00'48.779
8	19.829	34.074	22.965	33.568	1'50.436C	**264,1**	12:02'39.215
9	22.978	40.368	24.039	46.338	2'13.723CP	217,3	12:04'52.938
10	8'53.713	34.833	22.685	33.010	10'24.241P	173,4	12:15'17.179
11	19.786	**33.545**	22.560	**32.999**	**1'48.890**	261,5	12:17'06.069
12	**19.678**	33.666	**22.487**	33.928	1'49.759	260,2	12:18'55.828
13	19.687	33.783	22.567	33.125	1'49.162	262,1	12:20'44.990

32° 55 G. HENDRA PRATAMA (1'48.941)

Lap	Seg.1	Seg.2	Seg.3	Seg.4	Lap Time	km/h	Local Time
1		40.296	23.299	34.591		110,5	11:27'22.478
2	20.293	34.307	22.672	33.683	1'50.955	**272,0**	11:29'13.433
3	19.907	34.022	22.657	33.835	1'50.421	270,7	11:31'03.854
4	20.061	34.167	22.556	34.120	1'50.904	270,7	11:32'54.758
5	20.124	34.217	23.110	47.518	2'04.969	270,0	11:34'59.727
6	19.674	34.011	22.473	33.419	1'49.577	270,7	11:36'49.304
7	19.674	34.019	22.540	33.351	1'49.584	**272,0**	11:38'38.888
8	20.359	38.426	22.760	33.769	1'55.314	267,3	11:40'34.202
9	19.624	35.160	22.752	48.543	2'06.079P	268,0	11:42'40.281
10	12'33.874	35.565	22.604	34.179	14'06.222P	156,3	11:56'46.503
11	19.833	34.322	22.671	33.483	1'50.309	265,4	11:58'36.812
12	19.748	35.172	23.419	33.729	1'52.068	265,4	12:00'28.880
13	19.830	34.091	**22.335**	33.549	1'49.805	265,4	12:02'18.685
14	21.416	42.705	22.977	48.148	2'15.246CP	268,0	12:04'33.931
15	9'10.992	37.799	22.868	35.676	10'47.335P	193,2	12:15'21.266
16	19.845	34.141	22.637	33.285	1'49.908	265,4	12:17'11.174
17	19.732	33.836	22.418	33.260	1'49.246	267,3	12:19'00.420
18	**19.535**	**33.729**	22.475	**33.202**	**1'48.941**	269,3	12:20'49.361

33° 45 S. KAWASAKI (1'48.966)

Lap	Seg.1	Seg.2	Seg.3	Seg.4	Lap Time	km/h	Local Time
1		36.171	24.295	48.028		155,8	11:27'31.831
2	2'39.594	35.851	23.277	34.141	4'12.863P	155,8	11:31'44.694
3	20.261	34.779	23.320	33.574	1'51.934	260,9	11:33'36.628
4	20.000	33.901	22.824	33.321	1'50.046	261,5	11:35'26.674
5	19.992	34.581	23.210	33.826	1'51.609	259,6	11:37'18.283
6	20.084	34.752	22.821	36.066	1'53.723	261,5	11:39'12.006
7	19.900	34.748	22.960	33.945	1'51.553	260,2	11:41'03.559
8	19.984	34.859	23.018	33.500	1'51.361	260,9	11:42'54.920
9	19.980	34.668	23.129	33.365	1'51.142	259,0	11:44'46.062
10	19.734	34.589	22.913	33.319	1'50.555	257,8	11:46'36.617

11	22.901	34.798	22.816	33.721	1'54.236	260,9	11:48'30.853
12	19.872	37.022	23.105	38.657	1'58.656	262,1	11:50'29.509
13	20.017	33.877	**22.521**	**32.928**	1'49.343	263,4	11:52'18.852
14	**19.506**	**33.830**	22.654	32.976	**1'48.966**	264,7	11:54'07.818
15	20.363	35.479	23.133	49.580	2'08.555P	**265,4**	11:56'16.373
16	6'33.696	50.961	24.619	47.678	8'36.954CP	169,0	12:04'53.327
17	8'52.765	35.628	23.076	33.330	10'24.799P	178,8	12:15'18.126
18	19.657	34.099	22.943	32.992	1'49.691	260,9	12:17'07.817
19	19.683	34.212	22.755	33.267	1'49.917	259,0	12:18'57.734
20	19.807	34.397	22.784	33.816	1'50.804	260,2	12:20'48.538

34° 92 B. VAN EERDE (1'50.184)

Lap	Seg.1	Seg.2	Seg.3	Seg.4	Lap Time	km/h	Local Time
1		36.824	24.152	35.499		131,1	11:30'58.697
2	21.713	36.061	23.591	46.378	2'07.743P	260,9	11:33'06.440
3	2'06.201	35.699	23.537	35.221	3'40.658P	153,6	11:36'47.098
4	21.171	36.387	23.685	46.342	2'07.585P	266,0	11:38'54.683
5	2'07.921	35.560	23.261	34.096	3'40.838P	134,0	11:42'35.521
6	22.198	35.651	23.165	34.181	1'55.195	257,8	11:44'30.716
7	20.618	34.682	23.076	33.773	1'52.149	256,5	11:46'22.865
8	21.808	36.137	23.390	46.963	2'08.298P	257,1	11:48'31.163
9	8'21.419	35.017	23.292	34.086	9'53.814P	159,1	11:58'24.977
10	20.029	34.427	23.368	33.670	1'51.494	260,2	12:00'16.471
11	21.320	34.938	23.136	33.650	1'53.044	258,4	12:02'09.515
12	20.727	35.304	23.237	47.473	2'06.741CP	260,2	12:04'16.256
13	9'14.905	34.962	23.201	33.845	10'46.913P	181,8	12:15'03.169
14	20.154	34.217	23.046	33.623	1'51.040	260,2	12:16'54.209
15	**19.825**	**34.049**	**22.789**	**33.521**	**1'50.184**	**266,7**	12:18'44.393
16	19.875	34.067	22.855	33.579	1'50.376	264,1	12:20'34.769

35° 44 B. SAHIN (1'50.320)

Lap	Seg.1	Seg.2	Seg.3	Seg.4	Lap Time	km/h	Local Time
1		36.664	24.235	35.219		107,6	11:27'18.810
2	20.381	34.931	23.394	33.966	1'52.672	261,5	11:29'11.482
3	20.306	34.367	23.258	33.668	1'51.599	251,7	11:31'03.081
4	**20.030**	34.217	23.090	33.882	1'51.219	260,9	11:32'54.300
5	20.394	34.124	23.227	**33.563**	1'51.308	260,9	11:34'45.608
6	20.051	34.091	22.918	34.065	1'51.125	256,5	11:36'36.733
7	20.049	**33.879**	**22.715**	33.677	**1'50.320**	257,8	11:38'27.053
8	20.338	34.619	23.196	47.085	2'05.238P	255,9	11:40'32.291
9	10'23.610	36.153	23.580	45.049	12'08.392P	101,8	11:52'40.683
10	6'22.802	35.410	23.234	34.492	7'55.938P	118,6	12:00'36.621
11	20.061	34.424	23.808	34.239	1'52.532	262,8	12:02'29.153
12	22.005	51.418	26.689	49.922	2'30.034CP	**263,4**	12:04'59.187

36° 69 E. MONTERO HUERTA (1'50.850)

Lap	Seg.1	Seg.2	Seg.3	Seg.4	Lap Time	km/h	Local Time
1		44.003	28.801	40.906		122,0	11:27'54.796
2	27.715	44.334	25.762	38.275	2'16.086	171,7	11:30'10.882
3	23.262	38.419	25.294	36.666	2'03.641	188,5	11:32'14.523
4	24.205	36.555	27.339	36.326	2'04.425	182,1	11:34'18.948
5	26.332	36.219	29.739	39.565	2'11.855	146,7	11:36'30.803
6	22.192	53.199	24.820	38.584	2'18.795	210,5	11:38'49.598
7	23.494	35.804	23.934	50.241	2'13.473P	198,5	11:41'03.071
8	15'44.119	35.620	23.636	40.315	17'23.690P	157,4	11:58'26.761
9	20.742	35.265	23.323	34.363	1'53.693	247,7	12:00'20.454
10	20.426	34.770	23.182	33.926	1'52.304	250,6	12:02'12.758
11	22.298	38.024	25.939	49.527	2'15.788CP	**251,7**	12:04'28.546
12	9'44.532	35.661	24.198	34.295	11'18.686P	166,7	12:15'47.232
13	20.689	34.699	23.159	33.936	1'52.483	249,4	12:17'39.715
14	20.311	34.413	22.975	33.680	1'51.379	247,1	12:19'31.094
15	**20.139**	**34.327**	**22.883**	**33.501**	**1'50.850**	250,6	12:21'21.944

17/09/2021 P = Pits In/Out - C = Lap Time Cancelled

These data/results cannot be reproduced, stored and/or transmitted in whole or in part by any manner of electronic, mechanical, photocopying, recording, broadcasting or otherwise now known or herein after developed without the previous express consent by the copyright owner, except for reproduction in daily press and regular printed publications on sale to the public within 60 days of the event related to those data/results and always provided that copyright symbol appears together as follows below.
© DORNA WSBK ORGANIZATION Srl 2021

PIRELLI Official Tyre Supplier
TISSOT SWISS WATCHES SINCE 1853 Official Timekeeper