

Pirelli Made in Italy Emilia-Romagna Round, 11-13 June 2021

Chronological Analysis Race 1

Misano Circuit Sic 58 4.226 m

Start at 12:46'03.923

1 / 6

1° 99 A. HUERTAS (1'50.151)							
Lap	Seg.1	Seg.2	Seg.3	Seg.4	Lap Time	km/h	Local Time
1		26.483	31.738	24.343	1'58.402	184,0	12:48'02.325
2	28.920	26.396	31.132	24.080	1'50.528	182,4	12:49'52.853
3	28.871	26.260	31.136	23.884	1'50.151	178,5	12:51'43.004
4	28.659	26.650	31.321	24.091	1'50.721	176,8	12:53'33.725
5	28.812	26.868	32.067	24.099	1'51.846	181,2	12:55'25.571
6	28.943	26.289	31.167	24.058	1'50.457	183,4	12:57'16.028
7	28.535	26.965	31.751	23.923	1'51.174	180,6	12:59'07.202
8	28.380	26.700	31.639	24.081	1'50.800	178,5	13:00'58.002
9	28.562	26.839	31.851	24.120	1'51.372	182,1	13:02'49.374
10	28.919	26.936	32.080	24.274	1'52.209	182,1	13:04'41.583
11	28.978	26.290	32.353	24.111	1'51.732	181,8	13:06'33.315
12	28.775	26.565	31.855	24.038	1'51.233	182,7	13:08'24.548
13	28.907	26.387	31.581	24.100	1'50.975	181,2	13:10'15.523
14	28.536	26.403	31.670	24.109	1'50.718	176,8	13:12'06.241
15	28.803	26.560	31.208	24.119	1'50.690	180,6	13:13'56.931
Race Time 27'53.008							

2° 69 T. BOOTH-AMOS (1'50.330)							
Lap	Seg.1	Seg.2	Seg.3	Seg.4	Lap Time	km/h	Local Time
1		26.411	31.668	24.217	1'57.784	180,9	12:48'01.707
2	28.547	26.538	31.260	24.189	1'50.534	180,0	12:49'52.241
3	28.417	26.580	31.451	24.171	1'50.619	172,5	12:51'42.860
4	28.517	26.948	31.694	24.115	1'51.274	176,2	12:53'34.134
5	28.783	26.472	32.001	24.137	1'51.393	181,2	12:55'25.527
6	28.694	26.322	31.698	24.128	1'50.842	172,5	12:57'16.369
7	28.681	26.475	32.154	24.227	1'51.537	181,5	12:59'07.906
8	28.551	26.343	31.420	24.016	1'50.330	177,9	13:00'58.236
9	28.745	26.697	31.977	24.231	1'51.650	181,8	13:02'49.886
10	28.929	26.601	32.183	24.195	1'51.908	180,6	13:04'41.794
11	28.975	26.421	31.907	24.102	1'51.405	177,0	13:06'33.199
12	28.751	26.558	31.595	24.145	1'51.049	176,8	13:08'24.248
13	28.737	26.406	31.639	24.056	1'50.838	172,5	13:10'15.086
14	28.359	26.600	31.970	24.147	1'51.076	172,5	13:12'06.162
15	28.720	26.913	31.278	24.044	1'50.955	178,5	13:13'57.117
Race Time 27'53.194							

3° 64 H. DE CANCELLIS (1'50.371)							
Lap	Seg.1	Seg.2	Seg.3	Seg.4	Lap Time	km/h	Local Time
1		26.407	31.851	24.347	1'57.481	176,8	12:48'01.404
2	28.479	26.762	31.696	24.200	1'51.137	172,8	12:49'52.541
3	28.451	26.308	31.675	23.981	1'50.415	176,2	12:51'42.956
4	28.587	26.597	31.644	23.979	1'50.807	170,9	12:53'33.763
5	29.014	26.553	32.230	24.233	1'52.030	172,5	12:55'25.793
6	28.581	26.237	31.512	24.041	1'50.371	177,3	12:57'16.164
7	28.691	26.342	31.874	24.096	1'51.003	172,2	12:59'07.167
8	28.747	26.317	31.855	24.027	1'50.946	172,2	13:00'58.113
9	28.715	26.614	31.656	24.197	1'51.182	173,6	13:02'49.295
10	29.382	26.434	32.057	24.276	1'52.149	176,2	13:04'41.444
11	28.996	26.549	31.997	24.143	1'51.685	173,1	13:06'33.129
12	28.682	26.359	32.027	24.075	1'51.143	172,0	13:08'24.272
13	28.540	26.915	31.522	24.092	1'51.069	179,4	13:10'15.341
14	28.515	26.353	31.638	24.249	1'50.755	176,2	13:12'06.096
15	28.630	26.598	31.636	24.201	1'51.065	172,0	13:13'57.161
Race Time 27'53.238							

4° 61 Y. OKAYA (1'50.253)							
Lap	Seg.1	Seg.2	Seg.3	Seg.4	Lap Time	km/h	Local Time
1		26.306	31.771	24.355	1'58.526	184,0	12:48'02.449
2	28.979	26.303	31.814	24.017	1'51.113	183,1	12:49'53.562
3	28.882	26.387	31.058	24.238	1'50.565	181,2	12:51'44.127
4	28.569	26.345	31.315	24.024	1'50.253	180,9	12:53'34.380
5	29.060	26.267	32.004	24.125	1'51.456	183,1	12:55'25.836
6	28.964	26.249	31.488	23.995	1'50.696	182,4	12:57'16.532
7	28.743	26.374	31.976	24.105	1'51.198	177,6	12:59'07.730

8	28.578	26.451	31.707	24.142	1'50.878	178,8	13:00'58.608
9	28.796	26.347	32.006	24.162	1'51.311	180,6	13:02'49.919
10	29.246	26.292	32.319	24.110	1'51.967	180,3	13:04'41.886
11	29.019	26.371	32.079	24.061	1'51.530	183,1	13:06'33.416
12	28.852	26.449	32.267	24.051	1'51.619	176,8	13:08'25.035
13	28.949	26.208	31.719	24.246	1'51.122	180,6	13:10'16.157
14	29.229	26.456	31.464	24.162	1'51.311	183,4	13:12'07.468
15	28.779	26.282	31.860	24.409	1'51.330	177,3	13:13'58.798
Race Time 27'54.875							

5° 83 M. KAWAKAMI (1'50.029)							
Lap	Seg.1	Seg.2	Seg.3	Seg.4	Lap Time	km/h	Local Time
1		26.737	31.824	23.948	2'00.121	175,6	12:48'04.044
2	29.402	26.292	31.242	24.229	1'51.165	180,0	12:49'55.209
3	28.824	26.184	31.388	24.192	1'50.588	178,5	12:51'45.797
4	28.781	26.445	31.294	24.082	1'50.602	179,4	12:53'36.399
5	28.649	26.734	31.242	24.072	1'50.697	180,3	12:55'27.096
6	28.901	26.262	31.298	25.448	1'51.909	181,2	12:57'19.005
7	28.840	26.425	31.589	24.169	1'51.023	174,8	12:59'10.028
8	28.447	26.210	31.302	24.070	1'50.029	179,1	13:01'00.057
9	29.219	26.223	31.605	24.934	1'51.981	179,7	13:02'52.038
10	29.069	26.059	31.490	24.635	1'51.253	181,5	13:04'43.291
11	28.927	27.113	31.265	24.541	1'51.846	180,3	13:06'35.137
12	28.789	26.150	31.516	24.194	1'50.649	182,1	13:08'25.786
13	29.321	26.265	31.303	24.131	1'51.020	180,0	13:10'16.806
14	28.956	26.177	31.777	24.558	1'51.468	180,0	13:12'08.274
15	28.614	26.064	31.577	24.352	1'50.607	179,7	13:13'58.881
Race Time 27'54.958							

6° 26 M. GENNAI (1'49.946)							
Lap	Seg.1	Seg.2	Seg.3	Seg.4	Lap Time	km/h	Local Time
1		26.422	31.263	24.460	1'59.572	179,1	12:48'03.495
2	29.428	26.640	31.096	24.357	1'51.521	180,3	12:49'55.016
3	29.228	26.160	31.112	24.690	1'51.190	184,9	12:51'46.206
4	29.079	26.172	31.033	24.353	1'50.637	182,7	12:53'36.843
5	28.733	26.199	30.999	24.015	1'49.946	180,6	12:55'26.789
6	28.834	25.936	31.315	24.662	1'50.747	183,7	12:57'17.536
7	28.752	26.164	31.592	24.164	1'50.672	184,6	12:59'08.208
8	28.855	26.272	31.262	24.281	1'50.670	183,4	13:00'58.878
9	28.723	26.249	31.627	24.231	1'50.830	183,1	13:02'49.708
10	29.250	26.400	32.366	24.325	1'52.341	180,3	13:04'42.049
11	29.022	26.261	32.142	24.107	1'51.532	183,7	13:06'33.581
12	28.844	26.368	31.930	24.047	1'51.189	175,9	13:08'24.770
13	28.870	26.292	31.587	24.404	1'51.153	179,1	13:10'15.923
14	29.080	26.379	31.754	24.228	1'51.441	173,9	13:12'07.364
15	28.674	26.485	31.741	24.745	1'51.645	175,0	13:13'59.009
Race Time 27'55.086							

7° 21 V. PEREZ SELFA (1'50.279)							
Lap	Seg.1	Seg.2	Seg.3	Seg.4	Lap Time	km/h	Local Time
1		26.901	31.703	24.407	1'57.705	177,0	12:48'01.628
2	28.803	26.571	31.206	24.295	1'50.875	182,7	12:49'52.503
3	29.094	26.348	31.415	25.097	1'51.954	177,3	12:51'44.457
4	28.728	26.482	31.015	24.433	1'50.658	181,2	12:53'35.115
5	28.600	26.675	31.485	24.796	1'51.556	182,7	12:55'26.671
6	28.773	26.380	31.147	24.449	1'50.749	180,6	12:57'17.420
7	28.685	26.315	31.651	24.653	1'51.304	182,4	12:59'08.724
8	28.524	26.364	31.156	24.235	1'50.279	181,2	13:00'59.003
9	29.209	26.500	31.881	24.454	1'52.044	177,9	13:02'51.047
10	28.917	26.544	31.588	24.440	1'51.489	180,0	13:04'42.536
11	28.947	26.292	32.263	24.281	1'51.783	178,2	13:06'34.319
12	28.794	26.351	31.768	24.216	1'51.129	176,8	13:08'25.448
13	28.737	26.338	31.547	24.273	1'50.895	178,8	13:10'16.343
14	28.845	26.606	31.565	24.695	1'51.711	181,2	13:12'08.054
15	28.554	26.423	31.725	24.622	1'51.324	179,4	13:13'59.378
Race Time 27'55.455							

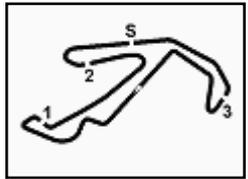
12/06/2021

P = Pits In/Out - C = Lap Time Cancelled

These data/results cannot be reproduced, stored and/or transmitted in whole or in part by any manner of electronic, mechanical, photocopying, recording, broadcasting or otherwise now known or herein after developed without the previous express consent by the copyright owner, except for reproduction in daily press and regular printed publications on sale to the public within 60 days of the event related to those data/results and always provided that copyright symbol appears together as follows below.

© DORNA WSBK ORGANIZATION Srl 2021





Pirelli Made in Italy Emilia-Romagna Round, 11-13 June 2021

Chronological Analysis Race 1

Misano Circuit Sic 58 4.226 m

Start at 12:46'03.923

2 / 6

8° 8 B. IERACI (1'50.084)							
Lap	Seg.1	Seg.2	Seg.3	Seg.4	Lap Time	km/h	Local Time
1		26.806	31.451	24.904	2'01.902	181,5	12:48'05.825
2	29.343	26.144	30.972	24.025	1'50.484	183,4	12:49'56.309
3	28.709	26.190	30.926	24.413	1'50.238	183,4	12:51'46.547
4	29.051	26.371	31.133	24.164	1'50.719	182,1	12:53'37.266
5	28.804	26.249	30.926	24.105	1'50.084	184,0	12:55'27.350
6	29.075	26.179	31.145	24.478	1'50.877	180,6	12:57'18.227
7	28.767	26.390	31.316	24.222	1'50.695	178,2	12:59'08.922
8	28.826	26.183	31.301	24.092	1'50.402	179,4	13:00'59.324
9	29.449	26.249	31.759	24.573	1'52.030	178,8	13:02'51.354
10	28.995	26.281	31.796	24.707	1'51.779	183,4	13:04'43.133
11	29.237	26.641	31.265	24.100	1'51.243	179,7	13:06'34.376
12	28.953	26.290	31.398	24.259	1'50.900	180,3	13:08'25.276
13	29.097	26.392	31.412	24.602	1'51.503	180,9	13:10'16.779
14	29.313	26.242	31.231	24.656	1'51.442	183,1	13:12'08.221
15	28.534	26.277	31.719	24.781	1'51.311	181,2	13:13'59.532
Race Time 27'55.609							

8	28.777	26.119	31.473	24.351	1'50.720	182,7	13:00'58.823
9	29.829	26.261	32.078	24.677	1'52.845	180,6	13:02'51.668
10	28.978	26.131	31.564	24.528	1'51.201	183,7	13:04'42.869
11	29.076	26.483	31.574	24.157	1'51.290	181,5	13:06'34.159
12	28.723	26.267	31.744	23.985	1'50.719	182,7	13:08'24.878
13	28.941	26.308	31.917	24.404	1'51.570	180,3	13:10'16.448
14	29.118	26.361	31.294	24.444	1'51.217	184,3	13:12'07.665
15	28.735	26.317	32.386	24.555	1'51.993	182,1	13:13'59.658
Race Time 27'55.735							

9° 97 F. PALAZZI (1'50.012)							
Lap	Seg.1	Seg.2	Seg.3	Seg.4	Lap Time	km/h	Local Time
1		27.181	31.698	25.345	2'02.174	183,4	12:48'06.097
2	29.528	26.596	31.358	24.260	1'51.742	180,0	12:49'57.839
3	29.009	26.541	31.274	24.143	1'50.967	183,4	12:51'48.806
4	28.843	26.492	31.426	24.122	1'50.883	180,3	12:53'39.689
5	28.563	26.311	31.071	24.067	1'50.012	183,1	12:55'29.701
6	29.089	26.315	31.437	24.344	1'51.185	181,5	12:57'20.886
7	28.512	26.184	31.433	24.125	1'50.254	182,4	12:59'11.140
8	28.785	26.184	31.217	24.223	1'50.409	180,9	13:01'01.549
9	28.598	26.415	31.192	24.443	1'50.648	181,5	13:02'52.197
10	29.397	26.075	31.299	24.735	1'51.506	181,2	13:04'43.703
11	29.189	26.511	31.488	24.326	1'51.514	183,4	13:06'35.217
12	29.006	26.544	31.146	24.281	1'50.977	181,5	13:08'26.194
13	29.252	26.252	31.448	24.300	1'51.252	179,4	13:10'17.446
14	29.233	26.186	31.217	24.781	1'51.417	184,6	13:12'08.863
15	28.781	26.052	31.313	24.553	1'50.699	182,1	13:13'59.562
Race Time 27'55.639							

12° 87 T. KAWAKAMI (1'50.299)							
Lap	Seg.1	Seg.2	Seg.3	Seg.4	Lap Time	km/h	Local Time
1		26.259	31.954	24.816	1'58.984	179,7	12:48'02.907
2	28.713	26.220	31.328	24.038	1'50.299	180,9	12:49'53.206
3	28.683	26.307	31.255	25.223	1'51.468	180,3	12:51'44.674
4	28.833	26.084	31.253	24.396	1'50.566	184,0	12:53'35.240
5	28.606	26.308	31.663	24.381	1'50.958	179,4	12:55'26.198
6	28.936	26.244	31.413	24.354	1'50.947	180,0	12:57'17.145
7	28.543	26.187	32.067	24.505	1'51.302	175,6	12:59'08.447
8	28.947	26.325	31.196	24.229	1'50.697	182,1	13:00'59.144
9	29.335	26.316	31.774	24.504	1'51.929	181,2	13:02'51.073
10	28.661	26.309	31.763	24.859	1'51.592	180,0	13:04'42.665
11	28.983	26.211	32.362	24.304	1'51.860	180,6	13:06'34.525
12	29.065	26.287	31.615	24.199	1'51.166	179,7	13:08'25.691
13	29.077	26.422	31.726	24.331	1'51.556	175,6	13:10'17.247
14	28.977	26.254	31.447	24.717	1'51.395	181,5	13:12'08.642
15	28.774	26.248	31.434	24.800	1'51.256	181,5	13:13'59.898
Race Time 27'55.975							

10° 19 V. RODRIGUEZ NUNEZ (1'50.029)							
Lap	Seg.1	Seg.2	Seg.3	Seg.4	Lap Time	km/h	Local Time
1		27.009	31.835	24.250	2'00.582	173,9	12:48'04.505
2	28.893	26.451	31.330	24.107	1'50.781	181,5	12:49'55.286
3	28.456	26.438	31.208	23.927	1'50.029	182,7	12:51'45.315
4	29.436	25.992	31.260	24.108	1'50.796	180,6	12:53'36.111
5	28.563	26.454	31.829	24.126	1'50.972	176,8	12:55'27.083
6	28.767	26.361	31.240	24.211	1'50.579	179,1	12:57'17.662
7	28.886	26.162	31.520	24.653	1'51.221	181,8	12:59'08.883
8	28.749	26.502	31.536	24.097	1'50.884	179,4	13:00'59.767
9	29.411	26.209	31.835	24.677	1'52.132	183,1	13:02'51.899
10	28.960	26.110	31.625	24.488	1'51.183	180,3	13:04'43.082
11	29.022	26.175	31.612	24.060	1'50.869	178,8	13:06'33.951
12	28.688	26.380	33.196	24.148	1'52.412	172,5	13:08'26.363
13	28.959	26.176	31.794	24.404	1'51.333	178,2	13:10'17.696
14	28.862	26.081	31.271	24.587	1'50.801	184,0	13:12'08.497
15	28.596	26.079	31.783	24.660	1'51.118	183,1	13:13'59.615
Race Time 27'55.692							

13° 41 M. GARCIA (1'50.270)							
Lap	Seg.1	Seg.2	Seg.3	Seg.4	Lap Time	km/h	Local Time
1		27.200	31.515	24.150	1'59.994	176,5	12:48'03.917
2	29.333	26.587	31.439	24.216	1'51.575	178,5	12:49'55.492
3	29.122	26.458	31.209	24.575	1'51.364	180,0	12:51'46.856
4	28.918	26.357	31.368	24.283	1'50.926	184,0	12:53'37.782
5	28.994	26.374	31.566	24.225	1'51.159	180,9	12:55'28.941
6	28.832	26.721	31.624	24.161	1'51.338	178,5	12:57'20.279
7	28.711	26.380	31.219	24.450	1'50.760	179,1	12:59'11.039
8	28.591	26.319	31.228	24.132	1'50.270	182,7	13:01'01.309
9	28.698	26.349	31.060	24.545	1'50.652	182,7	13:02'51.961
10	29.037	26.281	31.493	24.780	1'51.591	182,4	13:04'43.552
11	29.198	26.365	31.628	24.365	1'51.556	183,1	13:06'35.108
12	29.001	26.797	31.388	24.349	1'51.535	181,5	13:08'26.643
13	28.982	26.380	31.380	24.482	1'51.224	181,8	13:10'17.867
14	28.974	26.317	31.248	24.717	1'51.256	182,4	13:12'09.123
15	28.982	26.229	31.226	24.591	1'51.028	183,1	13:14'00.151
Race Time 27'56.228							

11° 17 K. MEUFFELS (1'49.776)							
Lap	Seg.1	Seg.2	Seg.3	Seg.4	Lap Time	km/h	Local Time
1		26.404	32.081	24.299	1'57.986	178,2	12:48'01.909
2	29.008	26.410	31.541	24.203	1'51.162	185,2	12:49'53.071
3	29.063	26.210	31.295	24.794	1'51.362	182,7	12:51'44.433
4	28.505	26.261	31.056	23.954	1'49.776	184,0	12:53'34.209
5	28.837	26.448	31.717	24.137	1'51.139	179,7	12:55'25.348
6	28.688	26.865	31.762	24.295	1'51.610	183,7	12:57'16.958
7	28.981	26.186	31.852	24.126	1'51.145	180,6	12:59'08.103
Race Time 27'56.487							

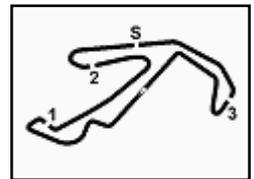
14° 72 V. STEEMAN (1'50.475)							
Lap	Seg.1	Seg.2	Seg.3	Seg.4	Lap Time	km/h	Local Time
1		26.394	31.396	24.360	1'57.852	184,0	12:48'01.775
2	28.886	26.547	31.323	24.115	1'50.871	183,7	12:49'52.646
3	28.671	26.228	31.745	24.122	1'50.766	177,0	12:51'43.412
4	28.524	26.401	31.599	24.130	1'50.654	176,8	12:53'34.066
5	29.221	26.506	31.912	24.420	1'52.059	180,6	12:55'26.125
6	28.875	26.298	31.481	24.013	1'50.667	182,1	12:57'16.792
7	28.747	26.168	32.149	24.180	1'51.244	174,2	12:59'08.036
8	28.669	26.174	31.461	24.171	1'50.475	180,9	13:00'58.511
9	28.704	26.370	31.796	24.193	1'51.063	175,0	13:02'49.574
10	28.983	26.553	32.288	24.086	1'51.910	171,7	13:04'41.484
11	28.857	26.824	31.666	24.169	1'51.516	180,3	13:06'33.000
12	28.610	26.930	31.814	24.080	1'51.434	177,3	13:08'24.434
13	28.843	26.463	31.947	24.252	1'51.505	176,2	13:10'15.939
14	28.901	26.578	31.871	25.779	1'53.129	176,5	13:12'09.068
15	29.229	26.445	31.308	24.360	1'51.342	180,3	13:14'00.410
Race Time 27'56.487							

12/06/2021 P = Pits In/Out - C = Lap Time Cancelled

These data/results cannot be reproduced, stored and/or transmitted in whole or in part by any manner of electronic, mechanical, photocopying, recording, broadcasting or otherwise now known or herein after developed without the previous express consent by the copyright owner, except for reproduction in daily press and regular printed publications on sale to the public within 60 days of the event related to those data/results and always provided that copyright symbol appears together as follows below.

© DORNA WSBK ORGANIZATION Srl 2021





Pirelli Made in Italy Emilia-Romagna Round, 11-13 June 2021

Chronological Analysis Race 1

Misano Circuit Sic 58 4.226 m

Start at 12:46'03.923

3 / 6

15° 11 A. CARRASCO (1'49.690)							
Lap	Seg.1	Seg.2	Seg.3	Seg.4	Lap Time	km/h	Local Time
1		26.535	31.495	24.706	1'59.399	182,7	12:48'03.322
2	29.425	26.269	31.181	24.364	1'51.239	181,8	12:49'54.561
3	28.830	26.396	31.303	24.051	1'50.580	183,4	12:51'45.141
4	29.993	26.429	31.485	24.153	1'52.060	184,0	12:53'37.201
5	29.322	26.119	31.292	24.185	1'50.918	187,2	12:55'28.119
6	29.148	27.058	31.701	23.947	1'51.854	179,7	12:57'19.973
7	28.598	26.084	31.080	23.928	1'49.690	183,4	12:59'09.663
8	28.517	26.247	31.145	23.943	1'49.852	182,4	13:00'59.515
9	29.398	26.238	31.636	24.437	1'51.709	182,1	13:02'51.224
10	28.962	26.031	31.843	24.140	1'50.976	182,1	13:04'42.200
11	29.089	26.211	32.180	24.099	1'51.579	185,2	13:06'33.779
12	29.680	26.273	31.737	24.089	1'51.779	181,8	13:08'25.558
13	29.038	26.177	31.594	24.209	1'51.018	183,4	13:10'16.576
14	29.331	26.182	31.991	25.177	1'52.681	178,8	13:12'09.257
15	29.153	26.243	31.155	24.604	1'51.155	185,9	13:14'00.412
Race Time 27'56.489							

16° 20 D. LOUREIRO (1'50.293)							
Lap	Seg.1	Seg.2	Seg.3	Seg.4	Lap Time	km/h	Local Time
1		26.493	31.489	24.608	1'59.131	180,9	12:48'03.054
2	29.177	26.231	31.455	24.217	1'51.080	180,3	12:49'54.134
3	28.896	26.529	31.269	24.224	1'50.918	180,6	12:51'45.052
4	29.268	26.329	31.519	24.029	1'51.145	181,2	12:53'36.197
5	28.646	27.068	31.828	24.313	1'51.855	176,8	12:55'28.052
6	29.088	27.106	32.212	24.078	1'52.484	177,3	12:57'20.536
7	28.661	26.338	31.218	24.076	1'50.293	180,6	12:59'10.829
8	28.475	26.531	31.643	24.222	1'50.871	178,2	13:01'01.700
9	28.756	26.452	31.225	24.215	1'50.648	179,4	13:02'52.348
10	28.968	26.172	31.277	24.678	1'51.095	180,9	13:04'43.443
11	29.184	26.414	31.505	24.303	1'51.406	182,7	13:06'34.849
12	28.962	26.562	31.391	24.301	1'51.216	178,8	13:08'26.065
13	28.892	26.584	31.513	24.183	1'51.172	178,5	13:10'17.237
14	29.165	26.389	31.412	24.629	1'51.595	182,4	13:12'08.832
15	29.117	26.259	31.782	24.537	1'51.695	177,3	13:14'00.527
Race Time 27'56.604							

17° 48 T. BRIANTI (1'50.476)							
Lap	Seg.1	Seg.2	Seg.3	Seg.4	Lap Time	km/h	Local Time
1		26.991	31.325	24.123	2'00.095	177,6	12:48'04.018
2	29.615	26.181	31.608	24.229	1'51.633	177,9	12:49'55.651
3	28.749	26.326	31.186	24.807	1'51.068	183,1	12:51'46.719
4	28.741	26.622	31.614	24.234	1'51.211	180,3	12:53'37.930
5	28.972	26.329	31.249	24.069	1'50.619	178,2	12:55'28.549
6	28.891	26.676	31.694	24.130	1'51.391	172,0	12:57'19.940
7	28.884	26.224	31.427	24.080	1'50.615	177,3	12:59'10.555
8	28.525	26.467	31.379	24.105	1'50.476	176,5	13:01'01.031
9	28.740	26.365	31.268	24.726	1'51.099	181,2	13:02'52.130
10	29.324	26.169	31.613	24.630	1'51.736	179,7	13:04'43.866
11	29.171	26.361	31.688	24.526	1'51.746	182,4	13:06'35.612
12	28.997	26.506	31.616	24.148	1'51.267	178,5	13:08'26.879
13	28.881	26.411	31.497	24.409	1'51.198	179,1	13:10'18.077
14	28.935	26.343	31.348	24.741	1'51.367	180,9	13:12'09.444
15	29.234	26.430	31.574	24.320	1'51.558	177,9	13:14'01.002
Race Time 27'57.079							

18° 58 I. IGLESIAS (1'50.843)							
Lap	Seg.1	Seg.2	Seg.3	Seg.4	Lap Time	km/h	Local Time
1		26.959	31.743	24.629	2'01.136	183,7	12:48'05.059
2	29.048	26.612	31.286	24.293	1'51.239	180,9	12:49'56.298
3	29.108	26.498	31.471	24.163	1'51.240	179,1	12:51'47.538
4	28.679	26.344	31.357	24.463	1'50.843	181,5	12:53'38.381
5	29.286	26.283	31.366	24.213	1'51.148	184,0	12:55'29.529
6	28.971	27.199	31.410	24.752	1'52.332	180,0	12:57'21.861
7	28.890	26.492	31.399	24.208	1'50.989	178,2	12:59'12.850

8	28.701	26.446	31.799	24.280	1'51.226	177,3	13:01'04.076
9	28.745	26.854	32.074	24.257	1'51.930	175,6	13:02'56.006
10	28.730	26.622	32.080	24.515	1'51.947	173,9	13:04'47.953
11	28.815	26.556	31.647	24.259	1'51.277	181,2	13:06'39.230
12	28.802	26.818	31.934	24.354	1'51.908	174,2	13:08'31.138
13	28.748	26.868	31.952	24.323	1'51.891	172,0	13:10'23.029
14	28.816	26.810	31.976	24.373	1'51.975	172,2	13:12'15.004
15	29.174	26.506	31.662	24.430	1'51.772	175,9	13:14'06.776
Race Time 28'02.853							

19° 93 M. GAGGI (1'50.401)							
Lap	Seg.1	Seg.2	Seg.3	Seg.4	Lap Time	km/h	Local Time
1		27.140	32.354	24.722	2'01.471	180,9	12:48'05.394
2	29.118	26.923	31.741	24.271	1'52.053	179,7	12:49'57.447
3	28.998	26.431	31.473	24.130	1'51.032	183,1	12:51'48.479
4	29.189	26.846	31.926	24.440	1'52.401	177,3	12:53'40.880
5	28.546	26.698	31.580	24.135	1'50.959	175,3	12:55'31.839
6	28.734	26.725	31.594	24.144	1'51.197	175,3	12:57'23.036
7	28.819	26.662	31.507	24.118	1'51.106	175,6	12:59'14.142
8	28.513	26.505	31.377	24.006	1'50.401	177,3	13:01'04.543
9	28.690	26.621	31.780	24.234	1'51.325	181,5	13:02'55.868
10	28.710	26.860	31.648	24.305	1'51.523	170,9	13:04'47.391
11	28.779	26.740	32.314	24.497	1'52.330	172,0	13:06'39.721
12	28.717	26.518	32.147	24.379	1'51.761	177,3	13:08'31.482
13	28.767	26.897	32.080	24.369	1'52.113	174,5	13:10'23.595
14	28.709	26.545	31.668	24.445	1'51.367	178,8	13:12'14.962
15	29.037	26.755	31.805	24.299	1'51.896	170,9	13:14'06.858
Race Time 28'02.935							

20° 77 R. BIJMAN (1'50.369)							
Lap	Seg.1	Seg.2	Seg.3	Seg.4	Lap Time	km/h	Local Time
1		27.309	31.286	24.972	2'02.300	182,1	12:48'06.223
2	29.129	26.402	31.181	24.435	1'51.147	182,7	12:49'57.370
3	28.957	26.580	31.075	24.150	1'50.762	183,4	12:51'48.132
4	28.876	26.338	30.966	24.189	1'50.369	181,5	12:53'38.501
5	29.027	26.172	31.453	24.453	1'51.105	180,0	12:55'29.606
6	28.932	26.785	31.320	24.934	1'51.971	180,6	12:57'21.577
7	28.681	26.499	31.318	24.529	1'51.027	178,2	12:59'12.604
8	28.618	26.665	31.417	24.468	1'51.168	176,2	13:01'03.772
9	28.934	27.037	32.274	24.296	1'52.541	180,6	13:02'56.313
10	28.895	26.551	31.876	24.509	1'51.831	181,2	13:04'48.144
11	28.936	26.413	31.621	24.267	1'51.237	181,8	13:06'39.381
12	28.930	26.873	31.764	24.319	1'51.886	180,0	13:08'31.267
13	28.873	26.877	32.055	24.389	1'52.194	179,1	13:10'23.461
14	29.114	26.628	31.667	24.373	1'51.782	176,5	13:12'15.243
15	29.191	26.686	31.576	24.165	1'51.618	177,3	13:14'06.861
Race Time 28'02.938							

21° 85 K. SABATUCCI (1'50.831)							
Lap	Seg.1	Seg.2	Seg.3	Seg.4	Lap Time	km/h	Local Time
1		27.112	31.721	24.570	2'01.630	179,1	12:48'05.553
2	29.212	26.524	31.362	24.235	1'51.333	179,7	12:49'56.886
3	28.774	26.518	31.534	24.241	1'51.067	175,0	12:51'47.953
4	28.870	26.664	31.394	24.137	1'51.065	178,8	12:53'39.018
5	28.875	26.223	31.629	24.104	1'50.831	177,9	12:55'29.849
6	29.114	26.522	31.442	24.704	1'51.782	175,9	12:57'21.631
7	29.010	26.689	31.515	24.158	1'51.372	176,5	12:59'13.003
8	28.754	26.344	31.823	24.205	1'51.126	176,5	13:01'04.129
9	28.953	26.888	31.864	24.257	1'51.962	177,9	13:02'56.091
10	28.941	26.580	31.654	24.976	1'52.151	176,2	13:04'48.242
11	29.031	26.338	31.629	24.541	1'51.539	177,0	13:06'39.781
12	28.889	26.621	31.897	24.458	1'51.865	179,7	13:08'31.646
13	28.851	26.703	32.030	24.642	1'52.226	175,6	13:10'23.872
14	29.177	26.627	32.017	24.430	1'52.251	173,1	13:12'16.123
15	28.891	26.587	32.106	24.407	1'51.991	172,5	13:14'08.114
Race Time 28'04.191							

12/06/2021

P = Pits In/Out - C = Lap Time Cancelled

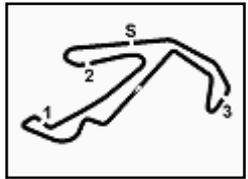
These data/results cannot be reproduced, stored and/or transmitted in whole or in part by any manner of electronic, mechanical, photocopying, recording, broadcasting or otherwise now known or herein after developed without the previous express consent by the copyright owner, except for reproduction in daily press and regular printed publications on sale to the public within 60 days of the event related to those data/results and always provided that copyright symbol appears together as follows below.

© DORNA WSBK ORGANIZATION Srl 2021



Official Fuel Supplier





Pirelli Made in Italy Emilia-Romagna Round, 11-13 June 2021

Chronological Analysis Race 1

Misano Circuit Sic 58 4.226 m

Start at 12:46'03.923

4 / 6

22° 59 A. ZANCA (1'50.438)							
Lap	Seg.1	Seg.2	Seg.3	Seg.4	Lap Time	km/h	Local Time
1		26.894	31.631	24.646	2'01.343	188.2	12:48'05.266
2	29.089	26.965	31.500	24.210	1'51.764	182,7	12:49'57.030
3	29.026	26.382	31.170	24.083	1'50.661	182,7	12:51'47.691
4	28.827	26.382	31.169	24.387	1'50.765	181,5	12:53'38.456
5	28.971	26.390	31.241	24.179	1'50.781	183,4	12:55'29.237
6	29.025	26.522	31.576	24.690	1'51.813	181,8	12:57'21.050
7	28.711	26.383	31.250	24.094	1'50.438	180,9	12:59'11.488
8	28.820	26.453	34.713	24.172	1'54.158	182,7	13:01'05.646
9	28.911	26.559	31.321	24.133	1'50.924	181,5	13:02'56.570
10	28.958	26.336	31.677	24.329	1'51.300	183,4	13:04'47.870
11	28.810	26.481	31.644	24.252	1'51.187	179,1	13:06'39.057
12	28.811	27.121	32.467	24.380	1'52.779	176,8	13:08'31.836
13	28.918	26.541	32.125	24.389	1'51.973	179,7	13:10'23.809
14	29.437	26.647	32.178	24.354	1'52.616	177,9	13:12'16.425
15	29.065	26.680	31.397	24.446	1'51.588	179,1	13:14'08.013
Race Time 28'04.090 + 6.000Pen							

8	29.347	26.539	32.181	24.691	1'52.758	171,7	13:01'15.697
9	29.329	26.816	32.113	24.459	1'52.717	172,8	13:03'08.414
10	28.928	26.673	31.995	24.523	1'52.119	172,0	13:05'00.533
11	28.921	26.762	32.169	24.560	1'52.412	171,7	13:06'52.945
12	28.994	26.703	32.115	24.596	1'52.408	172,5	13:08'45.353
13	28.925	26.791	32.163	24.640	1'52.519	172,0	13:10'37.872
14	29.036	26.828	32.040	24.759	1'52.663	172,0	13:12'30.535
15	29.088	26.771	32.282	24.791	1'52.932	172,0	13:14'23.467
Race Time 28'19.544							

23° 7 J. GIMBERT (1'51.073)							
Lap	Seg.1	Seg.2	Seg.3	Seg.4	Lap Time	km/h	Local Time
1		27.399	31.737	24.864	2'03.258	178,8	12:48'07.181
2	29.307	26.551	31.483	24.314	1'51.655	178,8	12:49'58.836
3	28.679	26.672	31.389	24.448	1'51.188	177,6	12:51'50.024
4	28.783	26.639	31.194	24.457	1'51.073	180,9	12:53'41.097
5	29.018	26.649	31.233	24.261	1'51.161	180,3	12:55'32.258
6	28.923	26.959	31.430	24.245	1'51.557	179,7	12:57'23.815
7	28.887	26.646	31.344	24.369	1'51.246	179,7	12:59'15.061
8	28.810	26.880	31.603	24.708	1'52.001	177,6	13:01'07.062
9	29.283	26.965	32.102	24.567	1'52.917	174,8	13:02'59.979
10	29.177	27.192	32.012	24.693	1'53.074	172,8	13:04'53.053
11	29.328	27.327	32.133	24.608	1'53.396	173,4	13:06'46.449
12	29.351	27.066	31.989	24.539	1'52.945	173,9	13:08'39.394
13	29.169	27.029	31.985	24.479	1'52.662	173,6	13:10'32.056
14	28.925	26.879	31.888	24.338	1'52.030	174,8	13:12'24.066
15	29.089	26.766	31.867	24.510	1'52.232	175,6	13:14'16.318
Race Time 28'12.395							

26° 55 A. FRAPPOLA (1'51.556)							
Lap	Seg.1	Seg.2	Seg.3	Seg.4	Lap Time	km/h	Local Time
1		26.643	32.402	24.844	2'04.487	176,5	12:48'08.410
2	29.490	26.949	31.958	24.448	1'52.845	180,6	12:50'01.255
3	28.970	26.950	31.758	24.357	1'52.035	177,6	12:51'53.290
4	28.899	26.637	31.474	24.546	1'51.556	177,0	12:53'44.846
5	29.310	26.837	31.637	24.413	1'52.197	176,2	12:55'37.043
6	29.120	26.782	31.792	24.590	1'52.284	179,4	12:57'29.327
7	29.349	27.291	32.205	24.597	1'53.442	174,8	12:59'22.769
8	29.188	27.340	31.876	24.721	1'53.125	173,9	13:01'15.894
9	29.443	27.622	32.189	24.397	1'53.651	180,3	13:03'09.545
10	29.018	26.733	31.661	24.738	1'52.150	174,5	13:05'01.695
11	29.014	26.990	32.374	24.412	1'52.790	175,9	13:06'54.485
12	29.176	26.789	31.947	24.683	1'52.595	173,9	13:08'47.080
13	29.488	26.916	31.833	24.495	1'52.732	174,5	13:10'39.812
14	28.971	26.704	31.895	24.512	1'52.082	175,3	13:12'31.894
15	28.845	26.905	32.221	24.674	1'52.645	175,0	13:14'24.539
Race Time 28'20.616							

24° 52 O. KONIG (1'51.230)							
Lap	Seg.1	Seg.2	Seg.3	Seg.4	Lap Time	km/h	Local Time
1		27.028	31.476	24.648	2'01.090	185,6	12:48'05.013
2	28.922	26.433	31.209	24.666	1'51.230	183,4	12:49'56.243
3	28.969	26.538	31.460	24.323	1'51.290	176,5	12:51'47.533
4	29.870	27.129	31.781	24.537	1'53.317	177,0	12:53'40.850
5	28.997	26.957	31.433	24.430	1'51.817	179,4	12:55'32.667
6	28.849	26.792	31.545	24.394	1'51.580	177,6	12:57'24.247
7	29.031	27.041	31.946	24.520	1'52.538	173,6	12:59'16.785
8	28.938	27.059	32.079	24.596	1'52.672	172,0	13:01'09.457
9	29.198	27.140	32.234	24.659	1'53.231	170,9	13:03'02.688
10	29.085	27.103	32.229	24.688	1'53.105	171,4	13:04'55.793
11	28.912	27.085	32.160	24.543	1'52.700	171,7	13:06'48.493
12	29.053	27.059	31.996	24.457	1'52.565	170,9	13:08'41.058
13	28.902	26.982	32.002	24.587	1'52.473	171,7	13:10'33.531
14	28.733	27.182	32.058	24.502	1'52.475	170,9	13:12'26.006
15	28.771	27.257	32.114	24.703	1'52.845	171,4	13:14'18.851
Race Time 28'14.928							

27° 2 A. CARRION (1'50.941)							
Lap	Seg.1	Seg.2	Seg.3	Seg.4	Lap Time	km/h	Local Time
1		27.037	31.751	25.011	2'02.284	181,2	12:48'06.207
2	29.250	26.613	31.288	24.250	1'51.401	180,0	12:49'57.608
3	29.073	26.673	31.126	24.163	1'51.035	179,4	12:51'48.643
4	28.912	26.901	31.411	24.117	1'51.341	179,4	12:53'39.984
5	28.867	27.524	31.502	24.118	1'52.011	179,4	12:55'31.995
6	28.930	26.955	31.462	24.080	1'51.427	177,0	12:57'23.422
7	28.796	26.700	31.455	23.990	1'50.941	176,8	12:59'14.363
8	28.686	26.673	31.534	24.109	1'51.002	175,6	13:01'05.365
9	28.732	26.804	31.649	24.112	1'51.297	177,9	13:02'56.662
10	29.071	26.515	31.550	24.589	1'51.725	180,6	13:04'48.387
11	29.110	27.483	32.393	24.430	1'53.416	173,6	13:06'41.803
12	29.083	27.160	35.180	24.781	1'56.204	174,8	13:08'38.007
13	29.206	27.088	32.310	24.487	1'53.091	173,1	13:10'31.098
14	28.974	26.963	32.104	24.530	1'52.571	172,8	13:12'23.669
15	29.073	27.022	32.204	24.458	1'52.757	172,8	13:14'16.426
Race Time 28'12.503 + 9.000Pen							

25° 25 D. BERTA VINALES (1'51.916)							
Lap	Seg.1	Seg.2	Seg.3	Seg.4	Lap Time	km/h	Local Time
1		27.319	31.871	25.159	2'04.346	177,9	12:48'08.269
2	29.342	26.947	31.844	24.475	1'52.608	175,9	12:50'00.877
3	29.010	26.622	31.882	24.500	1'52.014	174,8	12:51'52.891
4	28.951	26.691	31.942	24.332	1'51.916	173,9	12:53'44.807
5	29.059	26.734	31.764	24.390	1'51.947	175,3	12:55'36.754
6	29.133	26.646	32.725	24.341	1'52.845	172,8	12:57'29.599
7	29.425	26.783	32.532	24.600	1'53.340	172,8	12:59'22.939

28° 1 J. BUIS (1'50.391)							
Lap	Seg.1	Seg.2	Seg.3	Seg.4	Lap Time	km/h	Local Time
1		26.624	31.278	24.630	1'59.519	181,5	12:48'03.442
2	29.037	26.344	31.009	24.540	1'50.930	181,5	12:49'54.372
3	28.902	26.368	30.873	24.248	1'50.391	182,4	12:51'44.763
4	29.259	27.775	31.059	24.223	1'52.316	184,0	12:53'37.079
5	28.830	26.418	31.133	24.052	1'50.433	185,2	12:55'27.512
6	29.283	45.712	31.696	24.282	2'10.973	178,8	12:57'38.485
7	29.094	26.818	31.930	24.530	1'52.372	175,3	12:59'30.857
8	28.893	26.999	32.009	24.646	1'52.547	174,8	13:01'23.404
9	29.161	27.000	32.072	24.688	1'52.921	176,2	13:03'16.325
10	29.023	27.145	32.011	24.643	1'52.822	174,5	13:05'09.147
11	29.289	27.383	32.176	24.507	1'53.355	175,3	13:07'02.502
12	29.173	27.143	32.235	24.535	1'53.086	175,0	13:08'55.588
13	29.129	26.898	32.060	24.519	1'52.606	175,6	13:10'48.194
14	29.058	27.064	32.022	24.629	1'52.773	175,0	13:12'40.967
15	29.017	27.195	32.553	24.867	1'53.632	174,8	13:14'34.599
Race Time 28'30.676							

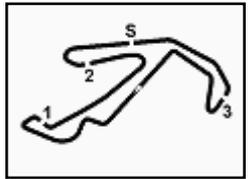
12/06/2021

P = Pits In/Out - C = Lap Time Cancelled

These data/results cannot be reproduced, stored and/or transmitted in whole or in part by any manner of electronic, mechanical, photocopying, recording, broadcasting or otherwise now known or herein after developed without the previous express consent by the copyright owner, except for reproduction in daily press and regular printed publications on sale to the public within 60 days of the event related to those data/results and always provided that copyright symbol appears together as follows below.

© DORNA WSBK ORGANIZATION Srl 2021





Pirelli Made in Italy Emilia-Romagna Round, 11-13 June 2021

Chronological Analysis Race 1

Misano Circuit Sic 58 4.226 m

Start at 12:46'03.923

5 / 6

29° 27 A. DIEZ RODRIGUEZ (1'52.774)							
Lap	Seg.1	Seg.2	Seg.3	Seg.4	Lap Time	km/h	Local Time
1		27.721	32.050	25.580	2'04.401	179,4	12:48'08.324
2	29.707	27.037	32.097	24.915	1'53.756	182,7	12:50'02.080
3	29.338	27.140	32.106	24.725	1'53.309	179,7	12:51'55.389
4	29.430	27.548	31.993	24.908	1'53.879	177,9	12:53'49.268
5	29.277	27.555	32.646	24.745	1'54.223	178,5	12:55'43.491
6	29.635	27.137	32.123	24.680	1'53.575	173,9	12:57'37.066
7	30.064	28.023	32.681	24.715	1'55.483	175,3	12:59'32.549
8	29.214	27.069	31.929	24.562	1'52.774	179,7	13:01'25.323
9	29.213	27.093	32.262	24.708	1'53.276	181,8	13:03'18.599
10	29.525	26.932	32.657	24.718	1'53.832	177,0	13:05'12.431
11	29.488	26.999	32.160	24.575	1'53.222	174,2	13:07'05.653
12	29.109	27.217	31.933	24.557	1'52.816	173,4	13:08'58.469
13	29.153	27.079	32.174	24.516	1'52.922	173,6	13:10'51.391
14	29.085	27.028	32.040	24.659	1'52.812	173,1	13:12'44.203
15	29.053	27.162	32.329	24.760	1'53.304	174,5	13:14'37.507
Race Time 28'33.584							

30° 18 I. OFFER (1'52.769)							
Lap	Seg.1	Seg.2	Seg.3	Seg.4	Lap Time	km/h	Local Time
1		27.530	32.082	24.824	2'05.720	177,3	12:48'09.643
2	29.540	27.399	31.797	24.872	1'53.608	180,3	12:50'03.251
3	29.131	27.241	32.336	25.140	1'53.848	175,3	12:51'57.099
4	29.269	27.636	31.924	25.144	1'53.973	175,6	12:53'51.072
5	29.495	27.197	31.970	24.895	1'53.557	175,6	12:55'44.629
6	29.413	26.947	31.763	24.646	1'52.769	178,8	12:57'37.398
7	29.484	27.394	32.452	24.567	1'53.897	180,6	12:59'31.295
8	29.119	27.375	31.998	24.818	1'53.310	178,2	13:01'24.605
9	29.582	27.281	31.955	24.848	1'53.666	177,9	13:03'18.271
10	30.762	27.232	31.922	24.649	1'54.565	180,3	13:05'12.836
11	29.323	27.261	31.979	24.773	1'53.336	178,2	13:07'06.172
12	29.382	27.011	31.943	25.041	1'53.377	173,4	13:08'59.549
13	29.503	27.164	32.151	24.776	1'53.594	173,6	13:10'53.143
14	29.336	27.286	32.527	25.031	1'54.180	169,3	13:12'47.323
15	29.326	27.289	32.657	25.262	1'54.534	169,8	13:14'41.857
Race Time 28'37.934							

31° 14 J. MCMANUS (1'52.820)							
Lap	Seg.1	Seg.2	Seg.3	Seg.4	Lap Time	km/h	Local Time
1		27.391	31.962	25.127	2'04.023	182,1	12:48'07.946
2	29.576	27.217	32.035	25.106	1'53.934	180,0	12:50'01.880
3	29.250	27.108	32.263	24.816	1'53.437	175,0	12:51'55.317
4	29.722	26.928	32.661	24.711	1'54.022	171,7	12:53'49.339
5	29.361	27.104	32.759	24.768	1'53.992	176,8	12:55'43.331
6	29.523	27.548	32.152	24.604	1'53.827	174,8	12:57'37.158
7	29.671	27.458	32.231	24.543	1'53.903	179,7	12:59'31.061
8	29.143	28.392	32.337	24.630	1'54.502	175,6	13:01'25.563
9	29.264	27.013	31.922	24.621	1'52.820	182,1	13:03'18.383
10	29.435	27.131	32.526	24.840	1'53.932	172,0	13:05'12.315
11	29.433	27.734	32.696	24.792	1'54.655	176,5	13:07'06.970
12	29.365	27.340	32.441	24.653	1'53.799	173,9	13:09'00.769
13	29.392	27.216	32.617	24.760	1'53.985	174,2	13:10'54.754
14	29.333	27.230	32.331	24.688	1'53.582	174,2	13:12'48.336
15	29.306	27.207	33.118	24.991	1'54.622	174,8	13:14'42.958
Race Time 28'39.035							

32° 70 M. DUARTE (1'53.273)							
Lap	Seg.1	Seg.2	Seg.3	Seg.4	Lap Time	km/h	Local Time
1		27.661	32.490	25.043	2'05.500	178,8	12:48'09.423
2	30.090	27.263	32.220	24.720	1'54.293	179,1	12:50'03.716
3	29.453	27.328	32.347	24.742	1'53.870	174,5	12:51'57.586
4	29.425	27.214	31.999	25.015	1'53.653	178,2	12:53'51.239
5	29.646	27.202	31.949	24.867	1'53.664	177,3	12:55'44.903
6	29.587	27.006	31.947	24.733	1'53.273	177,0	12:57'38.176
7	29.722	27.524	32.752	24.820	1'54.818	174,5	12:59'32.994

8	29.439	27.262	32.419	24.944	1'54.064	172,0	13:01'27.058
9	29.632	27.498	32.646	24.945	1'54.721	172,2	13:03'21.779
10	29.756	27.548	32.767	25.076	1'55.147	172,0	13:05'16.926
11	29.830	27.441	33.142	25.616	1'56.029	171,4	13:07'12.955
12	29.972	27.452	33.027	25.343	1'55.794	172,2	13:09'08.749
13	30.113	27.743	33.078	25.206	1'56.140	171,7	13:11'04.889
14	30.106	27.660	33.136	25.440	1'56.342	170,6	13:13'01.231
15	30.164	27.937	33.691	25.987	1'57.779	170,9	13:14'59.010
Race Time 28'55.087							

33° 9 I. CARRENO (1'54.164)							
Lap	Seg.1	Seg.2	Seg.3	Seg.4	Lap Time	km/h	Local Time
1		27.625	32.879	24.894	2'05.029	174,5	12:48'08.952
2	29.817	27.394	32.387	24.799	1'54.397	172,2	12:50'03.349
3	29.384	27.561	32.731	24.836	1'54.512	172,0	12:51'57.861
4	29.509	27.414	32.196	25.045	1'54.164	173,6	12:53'52.025
5	29.937	27.555	32.813	25.116	1'55.421	170,3	12:55'47.446
6	29.769	27.876	32.925	25.068	1'55.638	169,8	12:57'43.084
7	29.756	27.717	33.072	25.309	1'55.854	168,2	12:59'38.938
8	29.784	27.861	33.049	25.389	1'56.083	168,8	13:01'35.021
9	29.896	28.041	33.495	25.240	1'56.672	167,7	13:03'31.693
10	29.822	27.964	33.291	24.983	1'56.060	167,4	13:05'27.753
11	29.766	27.922	33.193	25.242	1'56.123	167,7	13:07'23.876
12	29.900	27.781	33.088	25.447	1'56.216	167,2	13:09'20.092
13	29.821	27.911	33.111	25.031	1'55.874	167,7	13:11'15.966
14	29.979	27.875	33.422	25.074	1'56.350	166,9	13:13'12.316
15	29.884	27.899	33.854	25.290	1'56.927	167,4	13:15'09.243
Race Time 29'05.320							

RET 53 P. SVOBODA (1'51.729)							
Lap	Seg.1	Seg.2	Seg.3	Seg.4	Lap Time	km/h	Local Time
1		27.833	32.072	24.539	2'03.219	180,6	12:48'07.142
2	29.127	26.999	31.648	24.379	1'52.153	179,1	12:49'59.295
3	28.915	26.759	31.735	24.547	1'51.956	175,3	12:51'51.251
4	28.932	26.802	31.901	24.604	1'52.239	173,6	12:53'43.490
5	29.164	26.983	32.045	24.853	1'53.045	173,1	12:55'36.535
6	28.997	27.021	32.562	24.271	1'52.851	171,7	12:57'29.386
7	29.448	27.070	32.270	24.648	1'53.436	177,9	12:59'22.822
8	29.289	27.354	31.980	24.497	1'53.120	177,9	13:01'15.942
9	29.512	27.512	32.017	24.365	1'53.406	174,5	13:03'09.348
10	28.867	26.772	31.946	24.922	1'52.507	173,1	13:05'01.855
11	29.046	26.664	32.317	24.524	1'52.551	172,0	13:06'54.406
12	29.083	26.897	32.460	24.289	1'52.729	171,2	13:08'47.135
13	28.854	26.783	32.360	24.567	1'52.564	173,1	13:10'39.699
14	28.828	26.654	31.908	24.339	1'51.729	172,8	13:12'31.428
Race Time 26'27.505							

RET 10 U. ORRADRE (1'50.172)							
Lap	Seg.1	Seg.2	Seg.3	Seg.4	Lap Time	km/h	Local Time
1		26.264	31.946	24.782	1'59.191	183,7	12:48'03.114
2	28.817	26.073	31.454	24.179	1'50.523	181,5	12:49'53.637
3	28.972	26.348	31.143	24.443	1'50.906	180,6	12:51'44.543
4	28.808	25.953	31.228	24.183	1'50.172	182,4	12:53'34.715
5	28.862	26.335	32.061	24.269	1'51.527	178,2	12:55'26.242
6	29.062	26.103	31.668	24.690	1'51.523	182,4	12:57'17.765
7	28.967	26.014	31.571	24.701	1'51.253	181,2	12:59'09.018
8	28.871	26.472	31.426	24.091	1'50.860	180,6	13:00'59.878
9	29.147	26.188	31.749	24.461	1'51.545	182,4	13:02'51.423
10	29.061	26.132	31.563	24.527	1'51.283	181,8	13:04'42.706
Race Time 18'38.783							

RET 22 J. ROMERO (1'53.181)							
Lap	Seg.1	Seg.2	Seg.3	Seg.4	Lap Time	km/h	Local Time
1		27.686	32.266	24.806	2'04.556	184,3	12:48'08.479
2	29.695	26.997	32.101	24.863	1'53.656	181,5	12:50'02.135
3	29.477	27.127	31.952	24.966	1'53.522	182,1	12:51'55.657
4	29.581	26.852	32.766	24.619	1'53.818	174,8	12:53'49.475

12/06/2021 P = Pits In/Out - C = Lap Time Cancelled

These data/results cannot be reproduced, stored and/or transmitted in whole or in part by any manner of electronic, mechanical, photocopying, recording, broadcasting or otherwise now known or herein after developed without the previous express consent by the copyright owner, except for reproduction in daily press and regular printed publications on sale to the public within 60 days of the event related to those data/results and always provided that copyright symbol appears together as follows below.

© DORNA WSBK ORGANIZATION Srl 2021



Official Fuel Supplier

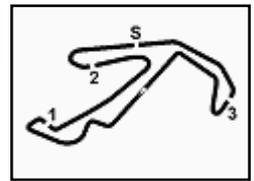


FKR PERUGIA TIMING

Official Tyre Supplier



Official Time



Pirelli Made in Italy Emilia-Romagna Round, 11-13 June 2021 Chronological Analysis Race 1

Misano Circuit Sic 58 4.226 m

6 / 6

Start at 12:46'03.923

5	29.426	27.092	32.960	24.714	1'54.192	173,1	12:55'43.667
6	29.565	27.249	32.523	24.446	1'53.783	174,8	12:57'37.450
7	29.838	27.301	32.378	24.459	1'53.976	180,9	12:59'31.426
8	29.290	26.897	32.482	24.512	1'53.181	173,4	13:01'24.607
9	29.396	27.327	32.746	24.646	1'54.115	173,9	13:03'18.722
10	30.143	27.219	32.545	24.529	1'54.436	175,3	13:05'13.158

Race Time 19'09.235

RET 46 S. DI SORA (1'50.271)							
Lap	Seg.1	Seg.2	Seg.3	Seg.4	Lap Time	km/h	Local Time
1		27.065	31.432	24.541	1'59.825	178,5	12:48'03.748
2	29.340	26.571	31.187	24.378	1'51.476	181,2	12:49'55.224
3	28.625	26.137	31.788	24.379	1'50.929	182,7	12:51'46.153
4	28.830	26.868	31.394	24.181	1'51.273	182,1	12:53'37.426
5	28.827	26.197	31.144	24.103	1'50.271	182,1	12:55'27.697
6	28.889	40.954	32.088	24.617	2'06.548	172,0	12:57'34.245

Race Time 11'30.322

RET 80 G. MASTROLUCA (1'50.860)							
Lap	Seg.1	Seg.2	Seg.3	Seg.4	Lap Time	km/h	Local Time
1		26.444	31.483	24.813	1'59.088	182,7	12:48'03.011
2	28.797	26.437	31.434	24.196	1'50.864	181,5	12:49'53.875
3	28.937	26.347	31.107	24.469	1'50.860	181,2	12:51'44.735
4	29.263	26.458	31.795	24.029	1'51.545	176,2	12:53'36.280
5	28.967	26.415	31.484	24.093	1'50.959	178,8	12:55'27.239

Race Time 9'23.316

RET 73 J. PEREZ GONZALEZ (1'51.120)							
Lap	Seg.1	Seg.2	Seg.3	Seg.4	Lap Time	km/h	Local Time
1		26.848	32.916	24.258	1'58.359	173,6	12:48'02.282
2	28.857	26.471	31.729	24.082	1'51.139	176,5	12:49'53.421
3	29.114	26.833	31.264	24.419	1'51.630	178,8	12:51'45.051
4	29.408	26.515	31.608	24.248	1'51.779	175,3	12:53'36.830
5	28.554	26.454	31.809	24.303	1'51.120	175,9	12:55'27.950

Race Time 9'24.027

RET 23 S. MARKARIAN (1'50.768)							
Lap	Seg.1	Seg.2	Seg.3	Seg.4	Lap Time	km/h	Local Time
1		26.872	31.500	24.713	2'00.888	180,9	12:48'04.811
2	29.024	26.361	31.346	24.390	1'51.121	182,4	12:49'55.932
3	28.883	26.584	31.258	24.342	1'51.067	179,4	12:51'46.999
4	28.995	26.407	31.409	24.180	1'50.991	181,5	12:53'37.990
5	29.148	26.246	31.222	24.152	1'50.768	182,4	12:55'28.758

Race Time 9'24.835

RET 15 A. COPPOLA (1'51.225)							
Lap	Seg.1	Seg.2	Seg.3	Seg.4	Lap Time	km/h	Local Time
1		27.003	31.650	24.792	2'01.690	182,4	12:48'05.613
2	29.304	26.272	31.325	24.324	1'51.225	178,5	12:49'56.838
3	28.992	26.489	31.825	24.164	1'51.470	177,0	12:51'48.308

Race Time 5'44.385

RET 54 B. SOFUOGLU (1'50.647)							
Lap	Seg.1	Seg.2	Seg.3	Seg.4	Lap Time	km/h	Local Time
1		26.587	32.813	24.285	1'58.207	170,3	12:48'02.130
2	28.643	26.345	31.536	24.123	1'50.647	182,7	12:49'52.777

Race Time 3'48.854

12/06/2021 P = Pits In/Out - C = Lap Time Cancelled

These data/results cannot be reproduced, stored and/or transmitted in whole or in part by any manner of electronic, mechanical, photocopying, recording, broadcasting or otherwise now known or herein after developed without the previous express consent by the copyright owner, except for reproduction in daily press and regular printed publications on sale to the public within 60 days of the event related to those data/results and always provided that copyright symbol appears together as follows below.

© DORNA WSBK ORGANIZATION Srl 2021

