

Prosecco DOC Dutch Round, 23-25 July 2021 Results Race 2

Laps 14 = 63,588 Km - Time of Race 25'52.145 - Avg. 147,484 km/h

1 / 2

Pos	Grid	No.	Rider	Nat	Team	Bike	LL	Gap	Rel.	Fastest Lap	Speed	Qualifying	Speed
1	14	69	T. BOOTH-AMOS	GBR	Fusport - Rt Motorsports by SKM Kawasaki	Kawasaki Ninja 400	14			1'49.660	191,2	1'49.135	188,5
2	5	64	H. DE CANCELLIS	FRA	Prodina Team WorldSSP300	Kawasaki Ninja 400	14	0.513	0.513	1'49.632	189,5	1'49.573	192,9
3	8	46	S. DI SORA	FRA	Leader Team Flembbo	Kawasaki Ninja 400	14	0.545	0.032	1'49.623	189,5	1'49.829	188,8
4	P 2	1	J. BUIS	NED	MTM Kawasaki	Kawasaki Ninja 400	14	0.547	0.002	1'49.806	189,5	1'48.937	195,3
5	P 12	99	A. HUERTAS	ESP	MTM Kawasaki	Kawasaki Ninja 400	14	0.550	0.003	1'49.657	190,1	1'49.024	198,5
6	4	61	Y. OKAYA	JPN	MTM Kawasaki	Kawasaki Ninja 400	14	0.557	0.007	1'49.773	192,2	1'49.418	194,6
7	9	26	M. GENNAI	ITA	Team BRcorse	Yamaha YZF-R3	14	0.572	0.015	1'49.481	191,2	1'49.943	194,2
8	1	72	V. STEEMAN	NED	Freudenberg KTM WorldSSP Team	KTM RC 390 R	14	0.862	0.290	1'50.087	187,8	1'48.767	194,2
9	P 20	17	K. MEUFFELS	NED	MTM Kawasaki	Kawasaki Ninja 400	14	0.863	0.001	1'49.055	192,5	1'49.593	197,8
10	6	83	M. KAWAKAMI	BRA	AD78 Team Brasil by MS Racing	Yamaha YZF-R3	14	1.015	0.152	1'50.013	189,5	1'49.680	191,5
11	10	20	D. LOUREIRO	RSA	Fusport - Rt Motorsports by SKM Kawasaki	Kawasaki Ninja 400	14	1.185	0.170	1'49.513	188,8	1'50.036	193,2
12	23	80	G. MASTROLUCA	ITA	ProGP Racing	Yamaha YZF-R3	14	1.270	0.085	1'49.808	189,5	1'49.781	194,9
13	22	53	P. SVOBODA	CZE	WRP Wepol Racing	Yamaha YZF-R3	14	1.430	0.160	1'49.423	191,2	1'50.498	184,3
14	3	87	T. KAWAKAMI	BRA	AD78 Team Brasil by MS Racing	Yamaha YZF-R3	14	1.667	0.237	1'49.649	189,8	1'49.116	195,3
15	P 7	11	A. CARRASCO	ESP	Kawasaki Provec WorldSSP300	Kawasaki Ninja 400	14	1.695	0.028	1'49.866	193,5	1'49.733	188,8
16	13	2	A. CARRION	ESP	Kawasaki GP Project	Kawasaki Ninja 400	14	2.031	0.336	1'49.508	189,5	1'50.207	194,6
17	P 15	19	V. RODRIGUEZ NUNEZ	ESP	Accolade Smrz Racing	Kawasaki Ninja 400	14	2.090	0.059	1'49.798	192,5	1'49.264	193,5
18	27	7	J. GIMBERT	FRA	OUTDO TPR Team Pedercini Racing	Kawasaki Ninja 400	14	3.221	1.131	1'49.705	188,8	1'50.669	193,9
19	18	85	K. SABATUCCI	ITA	Vinales Racing Team	Yamaha YZF-R3	14	3.323	0.102	1'49.920	190,1	1'50.245	194,6
20	11	58	I. IGLESIAS	ESP	SMW Racing	Kawasaki Ninja 400	14	3.421	0.098	1'49.996	188,8	1'50.207	193,9
21	16	48	T. BRIANTI	ITA	Prodina Team WorldSSP300	Kawasaki Ninja 400	14	3.610	0.189	1'50.317	192,5	1'50.241	190,1
22	26	59	A. ZANCA	ITA	Kawasaki GP Project	Kawasaki Ninja 400	14	7.976	4.366	1'50.163	190,8	1'50.564	190,8
23	38	52	O. KONIG	CZE	Movisio by MIE	Kawasaki Ninja 400	14	8.034	0.058	1'50.143	190,1	1'50.643	190,8
24	42	23	S. MARKARIAN	FRA	Leader Team Flembbo	Kawasaki Ninja 400	14	21.946	13.912	1'50.595	189,5	1'50.988	191,2
25	19	10	U. ORRADRE	ESP	Yamaha MS Racing	Yamaha YZF-R3	14	22.002	0.056	1'49.729	191,5	1'49.575	195,7
26	35	5	T. SMITS	NED	Vinales Racing Team	Yamaha YZF-R3	14	22.109	0.107	1'50.628	186,5	1'52.207	189,1
27	32	93	M. GAGGI	ITA	Biblion Yamaha Motoxacing	Yamaha YZF-R3	14	22.628	0.519	1'50.715	193,5	1'51.364	190,8
28	34	4	S. DOORNENBAL	NED	Molenaar Racing Team	KTM RC 390 R	14	22.944	0.316	1'51.031	192,2	1'52.044	187,8
29	31	81	T. MOLENAAR	NED	Molenaar Racing Team	KTM RC 390 R	14	23.837	0.893	1'50.797	186,9	1'51.287	192,2
30	30	97	F. PALAZZI	ITA	ProGP Racing	Yamaha YZF-R3	14	23.887	0.050	1'50.599	190,1	1'50.838	190,5
31	28	43	H. KHOURI	AUS	Fusport - Rt Motorsports by SKM Kawasaki	Kawasaki Ninja 400	14	27.626	3.739	1'50.858	186,2	1'50.743	190,5
32	17	54	B. SOFUOGLU	TUR	Biblion Yamaha Motoxacing	Yamaha YZF-R3	14	46.455	18.829	1'49.503	190,8	1'49.421	194,9
33	39	18	I. OFFER	GBR	SMW Racing	Kawasaki Ninja 400	14	50.405	3.950	1'53.254	182,4	1'53.318	189,8
34	40	22	J. ROMERO	ARG	SMW Racing	Kawasaki Ninja 400	14	50.455	0.050	1'53.344	189,1	1'54.412	186,9
35	36	14	J. MCMANUS	IRL	Team#109 Kawasaki	Kawasaki Ninja 400	14	53.554	3.099	1'52.981	188,5	1'52.433	187,8
36	41	70	M. DUARTE	POR	Yamaha MS Racing	Yamaha YZF-R3	14	1'02.972	9.418	1'53.747	183,1	1'55.564	182,1
37	37	55	A. FRAPPOLA	ITA	Chiodo Moto Racing	Kawasaki Ninja 400	14	1'06.286	3.314	1'51.056	184,9	1'52.989	182,7
-----Not Classified-----													
RET	29	73	J. PEREZ GONZALEZ	ESP	Accolade Smrz Racing	Kawasaki Ninja 400	6	8 Laps		1'50.264	189,5	1'50.827	189,1
RET	25	15	A. COPPOLA	ITA	Team Trasimeno	Yamaha YZF-R3	6	8 Laps		1'53.532	173,4	1'50.559	192,5
RET	24	44	C. STANGE	GER	2R Racing	Kawasaki Ninja 400	3	11 Laps		1'49.654	191,2	1'50.529	188,5
RET	21	21	V. PEREZ SELFA	ESP	Machado CAME SBK	Yamaha YZF-R3	3	11 Laps		1'50.394	190,8	1'50.341	188,2
RET	33	77	R. BIJMAN	NED	Machado CAME SBK	Yamaha YZF-R3	1	13 Laps			189,5	1'50.362	190,5

AIR	Humidity:	68%	Temp:	23°C
TRACK	Condition:	Dry	Temp:	33°C

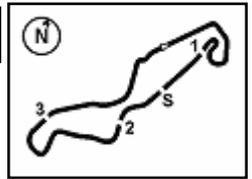
Records	Pole (SP)	2021	V.Steeman	1'48.767	150,33 Km/h
	Race (RC1)	2021	M.Kawakami	1'49.542	149,27 Km/h
	All Times (FP2)	2021	V.Steeman	1'48.710	150,41 Km/h
Race Fastest Lap	(New Record)	Lap 7	K.Meuffels	1'49.055	149,94 Km/h

25/07/2021 Start 15:16 End 15:50 The results are provisional until the end of the time limit for protests and appeals and the completion of the technical checks.

These data/results cannot be reproduced, stored and/or transmitted in whole or in part by any manner of electronic, mechanical, photocopying, recording, broadcasting or otherwise now known or herein after developed without the previous express consent by the copyright owner, except for reproduction in daily press and regular printed publications on sale to the public within 60 days of the event related to those data/results and always provided that copyright symbol appears together as follows below.

© DORNA WSBK ORGANIZATION Srl 2021





Prosecco DOC Dutch Round, 23-25 July 2021 Results Race 2

LAP LEADERS

No.	Rider	From	To	Laps	Total
1	J. BUIS	1	6	6	
69	T. BOOTH-AMOS	7	7	1	
10	U. ORRADRE	8	8	1	1
54	B. SOFUOGLU	9	9	1	1
99	A. HUERTAS	10	10	1	
1	J. BUIS	11	12	2	8
99	A. HUERTAS	13	13	1	2
69	T. BOOTH-AMOS	14	14	1	2

TOTAL LEADER LAPS

No.	Rider	Laps
69	T. BOOTH-AMOS	30
99	A. HUERTAS	13
1	J. BUIS	12
64	H. DE CANCELLIS	9
17	K. MEUFFELS	4
10	U. ORRADRE	3
72	V. STEEMAN	3

Race Highlights

Time	No. Rider	Description
15.13.00		Warm-up Lap Start
15.16.10		Start
15.16.51	15 Coppola	Crashed - Turn 5
15.16.59	43 Khouri	On the Gravel - Re-Joined - Turn 5
15.17.13	15 Coppola	Re-joined
15.18.22	77 Bijman	Crashed - Turn 1
15.18.28	77 Bijman	Not Actively Competing
15.18.46		No Jump Start
15.22.18	44 Stange	Crashed - Turn 3
15.22.28	44 Stange	Not Actively Competing
15.23.32	21 Perez Selfa	Crashed - Turn 16
15.23.47	21 Perez Selfa	Not Actively Competing
15.28.22	15 Coppola	Entered Pits
15.29.08	73 Perez Gonzalez	Crashed - Turn 16
15.29.22	73 Perez Gonzalez	Not Actively Competing
15.29.56	15 Coppola	Retired
15.32.46		2/3 of Race Distance Completed
15.35.18	54 Sofuoglu	Crashed - Turn 5
15.35.18	10 Orradre	Crashed - Turn 5
15.35.25	54 Sofuoglu	Re-joined
15.35.25	10 Orradre	Re-joined
15.41.57		Results to be confirmed by Photofinish
15.42.08		Results Under Review
15.49.26		11-19-17 drop 1 position due track limits
15.49.40		1-99 drop 2 position due track limits
15.50.28		End Of Session

25/07/2021 Start 15:16 End 15:50 The results are provisional until the end of the time limit for protests and appeals and the completion of the technical checks.

These data/results cannot be reproduced, stored and/or transmitted in whole or in part by any manner of electronic, mechanical, photocopying, recording, broadcasting or otherwise now known or herein after developed without the previous express consent by the copyright owner, except for reproduction in daily press and regular printed publications on sale to the public within 60 days of the event related to those data/results and always provided that copyright symbol appears together as follows below.

© DORNA WSBK ORGANIZATION Srl 2021



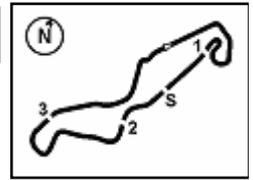
Official Fuel Supplier



Official Tyre Supplier



Official Timekeeper



Prosecco DOC Dutch Round, 23-25 July 2021 Championship Standings

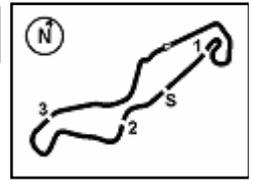
TT Circuit Assen 4.542 m

1 / 2

Points	Points From First	Points From Previous	May 23		June 13		July 25		September 5	September 5	September 19	September 26	October 3
			ARAGON	MISANO	ASSEN	MOST	MAGNY-COURS	BARCELONA					
1 HUERTAS Adrian (ESP)	108		25 16	25 6	25 11								
			1 2	1 1	1 1								
2 BOOTH-AMOS Tom (GBR)	90	18	20 25	20	25								
			2 1	2 2	2 2								
3 DI SORA Samuel (FRA)	64	44 26	11 8	16	13 16								
			5 5	8 6	3 3								
4 OKAYA Yuta (JPN)	52	56 12	16 13	13	10								
			3 4	3 3	4 4								
5 BUIS Jeffrey (NED)	52	56 0	10 4	9	16 13								
			6 8	11 9	6 4								
6 DE CANCELLIS Hugo (FRA)	49	59 3	4 9	16	20								
			12 9	5 8	11 6								
7 MEUFFELS Koen (NED)	44	64 5	8	5 4	20 7								
			8 11	12 12	8 7								
8 CARRASCO Ana (ESP)	43	65 1	5 11	1 25	1								
			11 7	9 3	4 8								
9 KAWAKAMI Meikon (BRA)	43	65 0	6	11 20	6								
			13	9 5	8 8								
10 ORRADRE Unai (ESP)	39	69 4	13 20	6									
			4 3	4 7	6 10								
11 KAWAKAMI Ton (BRA)	32	76 7	9 10	4	7 2								
			7 5	6 9	10 11								
12 LOUREIRO Dorren (RSA)	31	77 1	1 5	11	9 5								
			15 13	18 12	12 12								
13 STEEMAN Victor (NED)	25	83 6		2 7	8 8								
				21 18	15 13								
14 SOFUOGLU Bahattin (TUR)	21	87 4		10	11								
				15	13 14								
15 IERACI Bruno (ITA)	21	87 0	6 7	8									
			10 9	7 11	13 14								
16 GENNAI Mirko (ITA)	19	89 2		10	9								
				13 15	19 16								
17 MASTROLUCA Gabriele (ITA)	17	91 2		13	4								
				14	16 17								
18 KONIG Oliver (CZE)	11	97 6		8	3								
				20	17 18								
19 KHOURI Harry (AUS)	11	97 0	7	4									
			9 12	15 22	17 18								
20 SABATUCCI Kevin (ITA)	10	98 1		10									
				19 20									
21 PALAZZI Filippo Maria (ITA)	10	98 0		7 3									
				15 15	19 20								
22 PEREZ SELFA Vicente (ESP)	9	99 1		9									
				14 18	22 22								
23 PEREZ GONZALEZ Jose Luis (ESP)	8	100 1	3	5									
			16	20 20	23 23								
24 GARCIA Marc (ESP)	7	101 1	3 1	3									
			13 15	15 22	24 24								

25/07/2021 First Line: Championship Standings - Second Line: Ranking Progression
 These data/results cannot be reproduced, stored and/or transmitted in whole or in part by any manner of electronic, mechanical, photocopying, recording, broadcasting or otherwise now known or herein after developed without the previous express consent by the copyright owner, except for reproduction in daily press and regular printed publications on sale to the public within 60 days of the event related to those data/results and always provided that copyright symbol appears together as follows below.
 © DORNA WSBK ORGANIZATION Srl 2021





TT Circuit Assen 4.542 m

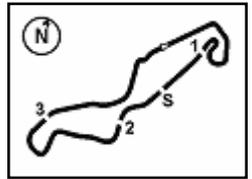
Prosecco DOC Dutch Round, 23-25 July 2021 Championship Standings

2 / 2

	Points	Points From First	Points From Previous	May 23 ARAGON	June 13 MISANO	July 25 ASSEN	September 5 MOST	September 5 MAGNY-COURS	September 19 BARCELONA	September 26 JEREZ	October 3 PORTIMAO									
25 RODRIGUEZ NUNEZ Victor (ESP)	6	102	1		6 18 24	25 25														
26 CARRION Alejandro (ESP)	5	103	1			5 26 26														
27 SVOBODA Petr (CZE)	3	105	2			3 27														
28 COPPOLA Alfonso (ITA)	2	106	1			2 27 28														
29 BRIANTI Thomas (ITA)	2	106	0		2 25	27 28														
30 MILLAN GOMEZ Alex (ESP)	2	106	0	2 17	21 25	27 28														
31 IGLESIAS Inigo (ESP)	2	106	0	2 14 17	21 25	27 28														
32 GIMBERT Johan (FRA)	1	107	1			1 31 32														
33 BIJMAN Ruben (NED)	1	107	0		1 28	31 32														

25/07/2021 First Line: Championship Standings - Second Line: Ranking Progression
 These data/results cannot be reproduced, stored and/or transmitted in whole or in part by any manner of electronic, mechanical, photocopying, recording, broadcasting or otherwise now known or herein after developed without the previous express consent by the copyright owner, except for reproduction in daily press and regular printed publications on sale to the public within 60 days of the event related to those data/results and always provided that copyright symbol appears together as follows below.
 © DORNA WSBK ORGANIZATION Srl 2021





TT Circuit Assen 4.542 m

1 / 4

Prosecco DOC Dutch Round, 23-25 July 2021

Lap Chart Race 2

	Lap													
	1	2	3	4	5	6	7	8	9	10	11	12	13	14
1	1	1	1	1	1	1	69	10	54	99	1	1	99	69
2	87	72	99	54	46	69	1	69	99	64	69	99	1	1
3	72	99	64	99	54	99	10	54	1	1	99	64	69	99
4	64	64	46	64	69	54	54	1	69	54	64	69	64	64
5	99	46	54	46	87	46	99	46	46	69	11	17	46	46
6	11	87	87	87	10	87	46	99	64	10	46	46	17	61
7	61	54	72	69	99	10	87	64	61	46	17	61	61	26
8	46	11	69	72	64	64	64	61	10	11	61	26	26	17
9	19	69	11	11	17	11	61	11	17	17	19	19	19	72
10	54	19	10	10	72	61	11	87	11	19	72	72	11	83
11	20	10	19	17	11	72	26	17	87	26	26	83	83	20
12	69	61	17	61	61	19	72	19	72	61	83	11	72	80
13	83	20	61	19	19	20	19	26	19	72	20	80	80	53
14	26	83	83	83	83	83	20	72	20	87	80	87	87	11
15	10	17	26	20	20	26	17	20	83	83	85	20	20	87
16	17	26	44	85	85	85	85	85	26	20	87	2	2	19
17	85	2	20	2	26	17	83	83	85	80	2	85	53	2
18	2	85	85	26	2	2	2	80	80	85	53	53	7	7
19	53	44	2	73	73	73	80	53	53	2	48	48	85	85
20	44	80	73	80	53	80	53	2	2	53	58	7	48	58
21	58	21	53	53	80	53	48	48	48	48	7	58	58	48
22	21	53	21	48	48	48	7	7	7	7	52	52	52	59
23	80	73	80	58	7	7	58	58	58	58	59	59	59	52
24	48	48	48	7	59	58	52	52	52	52	23	10	10	23
25	73	58	7	52	58	52	59	59	59	59	4	23	23	10
26	77	7	52	59	52	59	81	97	23	23	10	55	5	5
27	7	81	58	81	81	4	97	23	4	4	81	93	4	93
28	81	52	81	4	97	97	93	81	5	81	54	81	55	4
29	4	59	59	97	4	81	4	4	81	93	93	4	81	81
30	52	4	93	93	93	93	23	5	93	5	55	5	93	97
31	97	93	97	23	23	55	5	93	55	55	5	97	97	43
32	59	97	4	5	5	23	55	55	97	97	97	43	43	54
33	93	5	5	55	55	5	43	43	43	43	43	54	54	18
34	5	14	23	14	14	43	14	14	14	14	14	14	14	22
35	14	55	55	18	43	14	22	22	18	22	22	18	22	14
36	55	23	14	22	18	18	18	18	22	18	18	22	14	70
37	22	22	22	43	22	22	70	70	70	70	70	70	70	55
38	18	18	18	70	70	70								
39	23	70	70	15	15	15								
40	70	43	43											
41	43	15	15											
42	15													

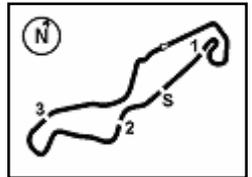
Final Result		
1	69 T. BOOTH-AMOS	Laps 14
2	64 H. DE CANCELLIS	0.513
3	46 S. DI SORA	0.545
4	1 J. BUIS (P)	0.547
5	99 A. HUERTAS (P)	0.550
6	61 Y. OKAYA	0.557
7	26 M. GENNAI	0.572
8	72 V. STEEMAN	0.862
9	17 K. MEUFFELS (P)	0.863
10	83 M. KAWAKAMI	1.015
11	20 D. LOUREIRO	1.185
12	80 G. MASTROLUCA	1.270
13	53 P. SVOBODA	1.430
14	87 T. KAWAKAMI	1.667
15	11 A. CARRASCO (P)	1.695
16	2 A. CARRION	2.031
17	19 V. RODRIGUEZ NUNE	2.090
18	7 J. GIMBERT	3.221
19	85 K. SABATUCCI	3.323
20	58 I. IGLESIAS	3.421
21	48 T. BRIANTI	3.610
22	59 A. ZANCA	7.976
23	52 O. KONIG	8.034
24	23 S. MARKARIAN	21.946
25	10 U. ORRADRE	22.002
26	5 T. SMITS	22.109
27	93 M. GAGGI	22.628
28	4 S. DOORNENBAL	22.944
29	81 T. MOLENAAR	23.837
30	97 F. PALAZZI	23.887
31	43 H. KHOURI	27.626
32	54 B. SOFUOGLU	46.455
33	18 I. OFFER	50.405
34	22 J. ROMERO	50.455
35	14 J. MCMANUS	53.554
36	70 M. DUARTE	1'02.972
37	55 A. FRAPPOLA	1'06.286
RET	73 J. PEREZ GONZALEZ	8 Laps
RET	15 A. COPPOLA	8 Laps
RET	44 C. STANGE	11 Laps
RET	21 V. PEREZ SELFA	11 Laps
RET	77 R. BIJMAN	13 Laps

25/07/2021

These data/results cannot be reproduced, stored and/or transmitted in whole or in part by any manner of electronic, mechanical, photocopying, recording, broadcasting or otherwise now known or herein after developed without the previous express consent by the copyright owner, except for reproduction in daily press and regular printed publications on sale to the public within 60 days of the event related to those data/results and always provided that copyright symbol appears together as follows below.

© DORNA WSBK ORGANIZATION Srl 2021





Prosecco DOC Dutch Round, 23-25 July 2021

Lap Chart Race 2

TT Circuit Assen 4.542 m

2 / 4

Lap 1

1	1	J.Buis	1'55.088
2	87	T.Kawakami	0.301
3	72	V.Steeman	0.599
4	64	H.De Cancellis	0.777
5	99	A.Huertas	0.894
6	11	A.Carrasco	1.277
7	61	Y.Okaya	1.360
8	46	S.Di Sora	1.450
9	19	V.Rodriguez Nunez	1.465
10	54	B.Sofuoglu	1.674
11	20	D.Loureiro	1.883
12	69	T.Booth-Amos	2.001
13	83	M.Kawakami	2.070
14	26	M.Gennai	2.169
15	10	U.Orradre	2.288
16	17	K.Meuffels	2.483
17	85	K.Sabatucci	2.677
18	2	A.Carrion	2.911
19	53	P.Svoboda	3.052
20	44	C.Stange	3.261
21	58	I.Iglesias	3.400
22	21	V.Perez Selifa	3.426
23	80	G.Mastroluca	3.541
24	48	T.Brianti	3.691
25	73	J.Perez Gonzalez	3.888
26	77	R.Bijman	4.582
27	7	J.Gimbert	4.617
28	81	T.Molenaar	4.634
29	4	S.Doornebal	4.829
30	52	O.Konig	5.037
31	97	F.Palazzi	5.047
32	59	A.Zanca	5.285
33	93	M.Gaggi	5.412
34	5	T.Smits	5.524
35	14	J.McManus	5.860
36	55	A.Frappola	6.916
37	22	J.Romero	7.115
38	18	I.Offer	7.305
39	23	S.Markarian	8.553
40	70	M.Duarte	9.068
41	43	H.Khoury	16.601
42	15	A.Coppola	53.804

31	93	M.Gaggi	6.308
32	97	F.Palazzi	6.527
33	5	T.Smits	7.972
34	14	J.McManus	8.609
35	55	A.Frappola	8.805
36	23	S.Markarian	9.185
37	22	J.Romero	10.628
38	18	I.Offer	10.749
39	70	M.Duarte	13.049
40	43	H.Khoury	17.712
41	15	A.Coppola	57.303

Lap 3

1	1	J.Buis	5'35.423
2	99	A.Huertas	0.079
3	64	H.De Cancellis	0.332
4	46	S.Di Sora	0.433
5	54	B.Sofuoglu	0.668
6	87	T.Kawakami	0.999
7	72	V.Steeman	1.206
8	69	T.Booth-Amos	1.339
9	11	A.Carrasco	1.516
10	10	U.Orradre	1.573
11	19	V.Rodriguez Nunez	1.860
12	17	K.Meuffels	1.879
13	61	Y.Okaya	2.038
14	83	M.Kawakami	2.597
15	26	M.Gennai	2.659
16	44	C.Stange	2.930
17	20	D.Loureiro	3.243
18	85	K.Sabatucci	3.386
19	2	A.Carrion	3.495
20	73	J.Perez Gonzalez	4.281
21	53	P.Svoboda	4.459
22	21	V.Perez Selifa	4.601
23	80	G.Mastroluca	4.672
24	48	T.Brianti	4.842
25	7	J.Gimbert	5.670
26	52	O.Konig	5.937
27	58	I.Iglesias	6.230
28	81	T.Molenaar	6.490
29	59	A.Zanca	6.626
30	93	M.Gaggi	7.231
31	97	F.Palazzi	7.419
32	4	S.Doornebal	7.724
33	5	T.Smits	9.512
34	23	S.Markarian	9.962
35	55	A.Frappola	10.227
36	14	J.McManus	11.532
37	22	J.Romero	14.299
38	18	I.Offer	14.561
39	70	M.Duarte	17.443
40	43	H.Khoury	19.118
41	15	A.Coppola	1'00.927

Lap 4

1	1	J.Buis	7'26.127
2	54	B.Sofuoglu	0.052
3	99	A.Huertas	0.067
4	64	H.De Cancellis	0.075
5	46	S.Di Sora	0.161
6	87	T.Kawakami	0.227
7	69	T.Booth-Amos	0.295
8	72	V.Steeman	0.589
9	11	A.Carrasco	0.678
10	10	U.Orradre	0.819
11	17	K.Meuffels	0.940
12	61	Y.Okaya	1.107
13	19	V.Rodriguez Nunez	1.325
14	83	M.Kawakami	2.088
15	20	D.Loureiro	2.711
16	85	K.Sabatucci	2.810
17	2	A.Carrion	2.967
18	26	M.Gennai	3.120
19	73	J.Perez Gonzalez	3.841

20	80	G.Mastroluca	4.151
21	53	P.Svoboda	4.183
22	48	T.Brianti	4.670
23	58	I.Iglesias	5.574
24	7	J.Gimbert	5.747
25	52	O.Konig	5.887
26	59	A.Zanca	6.256
27	81	T.Molenaar	6.922
28	4	S.Doornebal	8.232
29	97	F.Palazzi	8.464
30	93	M.Gaggi	8.531
31	23	S.Markarian	10.448
32	5	T.Smits	10.659
33	55	A.Frappola	11.008
34	14	J.McManus	14.621
35	18	I.Offer	17.899
36	22	J.Romero	18.146
37	43	H.Khoury	19.739
38	70	M.Duarte	21.171
39	15	A.Coppola	1'03.833

Lap 5

1	1	J.Buis	9'16.711
2	46	S.Di Sora	0.102
3	54	B.Sofuoglu	0.271
4	69	T.Booth-Amos	0.346
5	87	T.Kawakami	0.401
6	10	U.Orradre	0.439
7	99	A.Huertas	0.611
8	64	H.De Cancellis	0.806
9	17	K.Meuffels	0.877
10	72	V.Steeman	1.131
11	11	A.Carrasco	1.355
12	61	Y.Okaya	1.428
13	19	V.Rodriguez Nunez	1.577
14	83	M.Kawakami	1.601
15	20	D.Loureiro	2.116
16	85	K.Sabatucci	2.577
17	26	M.Gennai	2.806
18	2	A.Carrion	3.152
19	73	J.Perez Gonzalez	3.595
20	53	P.Svoboda	4.151
21	80	G.Mastroluca	4.233
22	48	T.Brianti	4.403
23	7	J.Gimbert	5.925
24	59	A.Zanca	5.942
25	58	I.Iglesias	6.024
26	52	O.Konig	6.122
27	81	T.Molenaar	8.011
28	97	F.Palazzi	8.479
29	4	S.Doornebal	8.679
30	93	M.Gaggi	8.774
31	23	S.Markarian	11.393
32	5	T.Smits	11.499
33	55	A.Frappola	11.734
34	14	J.McManus	18.046
35	43	H.Khoury	20.182
36	18	I.Offer	21.349
37	22	J.Romero	21.719
38	70	M.Duarte	24.453
39	15	A.Coppola	1'06.781

Lap 6

1	1	J.Buis	11'07.261
2	69	T.Booth-Amos	0.077
3	99	A.Huertas	0.118
4	54	B.Sofuoglu	0.273
5	46	S.Di Sora	0.478
6	87	T.Kawakami	0.662
7	10	U.Orradre	0.665
8	64	H.De Cancellis	0.795
9	11	A.Carrasco	0.961
10	61	Y.Okaya	1.091
11	72	V.Steeman	1.296
12	19	V.Rodriguez Nunez	1.427

Lap 7

1	69	T.Booth-Amos	12'57.644
2	1	J.Buis	0.184
3	10	U.Orradre	0.428
4	54	B.Sofuoglu	0.634
5	99	A.Huertas	0.661
6	46	S.Di Sora	0.906
7	87	T.Kawakami	1.079
8	64	H.De Cancellis	1.294
9	61	Y.Okaya	1.348
10	11	A.Carrasco	1.350
11	26	M.Gennai	1.418
12	72	V.Steeman	1.558
13	19	V.Rodriguez Nunez	1.837
14	20	D.Loureiro	1.924
15	17	K.Meuffels	1.961
16	85	K.Sabatucci	2.144
17	83	M.Kawakami	2.217
18	2	A.Carrion	3.674
19	80	G.Mastroluca	3.956
20	53	P.Svoboda	4.304
21	48	T.Brianti	4.590
22	7	J.Gimbert	6.088
23	58	I.Iglesias	6.174
24	52	O.Konig	6.297
25	59	A.Zanca	7.087
26	81	T.Molenaar	11.803
27	97	F.Palazzi	11.858
28	93	M.Gaggi	12.069
29	4	S.Doornebal	12.659
30	23	S.Markarian	12.823
31	5	T.Smits	12.980
32	55	A.Frappola	13.204
33	43	H.Khoury	22.322
34	14	J.McManus	24.438
35	22	J.Romero	27.740
36	18	I.Offer	27.867
37	70	M.Duarte	31.245

Lap 8

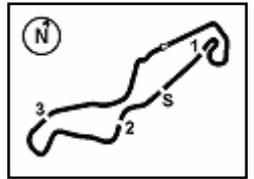
1	10	U.Orradre	14'48.350
2	69	T.Booth-Amos	0.006
3	54	B.Sofuoglu	0.063
4	1	J.Buis	0.147
5	46	S.Di Sora	0.321
6	99	A.Huertas	0.379
7	64	H.De Cancellis	0.533

25/07/2021

These data/results cannot be reproduced, stored and/or transmitted in whole or in part by any manner of electronic, mechanical, photocopying, recording, broadcasting or otherwise now known or herein after developed without the previous express consent by the copyright owner, except for reproduction in daily press and regular printed publications on sale to the public within 60 days of the event related to those data/results and always provided that copyright symbol appears together as follows below.

© DORNA WSBK ORGANIZATION Srl 2021





TT Circuit Assen 4.542 m

3 / 4

Prosecco DOC Dutch Round, 23-25 July 2021

Lap Chart Race 2

8	61	Y.Okaya	0.588	5	69	T.Booth-Amos	0.754	2	99	A.Huertas	0.254
9	11	A.Carrasco	0.710	6	10	U.Orradre	0.915	3	64	H.De Cancellis	0.363
10	87	T.Kawakami	0.872	7	46	S.Di Sora	0.921	4	69	T.Booth-Amos	0.448
11	17	K.Meuffels	0.956	8	11	A.Carrasco	1.089	5	17	K.Meuffels	0.704
12	19	V.Rodriguez Nunez	1.219	9	17	K.Meuffels	1.152	6	46	S.Di Sora	0.988
13	26	M.Gennai	1.237	10	19	V.Rodriguez Nunez	1.264	7	61	Y.Okaya	1.282
14	72	V.Steeman	1.470	11	26	M.Gennai	1.458	8	26	M.Gennai	1.322
15	20	D.Loureiro	1.616	12	61	Y.Okaya	1.489	9	19	V.Rodriguez Nunez	1.458
16	85	K.Sabatucci	1.799	13	72	V.Steeman	1.546	10	72	V.Steeman	1.840
17	83	M.Kawakami	1.948	14	87	T.Kawakami	1.634	11	83	M.Kawakami	1.965
18	80	G.Mastroluca	3.235	15	83	M.Kawakami	1.754	12	11	A.Carrasco	1.998
19	53	P.Svoboda	3.587	16	20	D.Loureiro	1.828	13	80	G.Mastroluca	2.462
20	2	A.Carrion	3.630	17	80	G.Mastroluca	2.336	14	87	T.Kawakami	3.431
21	48	T.Brianti	4.383	18	85	K.Sabatucci	2.524	15	20	D.Loureiro	3.611
22	7	J.Gimbert	6.086	19	2	A.Carrion	3.645	16	2	A.Carrion	3.770
23	58	I.Iglesias	6.156	20	53	P.Svoboda	3.952	17	85	K.Sabatucci	3.828
24	52	O.Konig	6.440	21	48	T.Brianti	4.362	18	53	P.Svoboda	4.121
25	59	A.Zanca	6.770	22	7	J.Gimbert	5.891	19	48	T.Brianti	4.795
26	97	F.Palazzi	13.232	23	58	I.Iglesias	5.974	20	7	J.Gimbert	5.298
27	23	S.Markarian	13.306	24	52	O.Konig	6.104	21	58	I.Iglesias	5.420
28	81	T.Molenaar	13.490	25	59	A.Zanca	6.747	22	52	O.Konig	5.893
29	4	S.Doornebal	13.701	26	23	S.Markarian	17.175	23	59	A.Zanca	6.504
30	5	T.Smits	13.809	27	4	S.Doornebal	17.352	24	10	U.Orradre	21.320
31	93	M.Gaggi	13.871	28	81	T.Molenaar	17.600	25	23	S.Markarian	21.560
32	55	A.Frappola	14.088	29	81	T.Molenaar	17.707	26	55	A.Frappola	21.598
33	43	H.Khouri	23.023	30	5	T.Smits	17.893	27	93	M.Gaggi	21.945
34	14	J.McManus	27.603	31	55	A.Frappola	18.070	28	81	T.Molenaar	21.992
35	22	J.Romero	30.868	32	97	F.Palazzi	18.194	29	4	S.Doornebal	22.037
36	18	I.Offer	31.159	33	43	H.Khouri	25.096	30	5	T.Smits	22.113
37	70	M.Duarte	34.512	34	14	J.McManus	35.254	31	97	F.Palazzi	22.227
				35	22	J.Romero	37.648	32	43	H.Khouri	27.588
				36	18	I.Offer	37.855	33	54	B.Sofuoglu	32.550
				37	70	M.Duarte	42.288	34	14	J.McManus	43.930
								35	18	I.Offer	44.095
								36	22	J.Romero	44.393
								37	70	M.Duarte	51.367

Lap 9		
1	54	B.Sofuoglu 16'38.957
2	99	A.Huertas 0.033
3	1	J.Buis 0.290
4	69	T.Booth-Amos 0.388
5	46	S.Di Sora 0.614
6	64	H.De Cancellis 0.678
7	61	Y.Okaya 1.006
8	10	U.Orradre 1.065
9	17	K.Meuffels 1.092
10	11	A.Carrasco 1.211
11	87	T.Kawakami 1.325
12	72	V.Steeman 1.422
13	19	V.Rodriguez Nunez 1.585
14	20	D.Loureiro 1.666
15	83	M.Kawakami 1.754
16	26	M.Gennai 1.770
17	85	K.Sabatucci 2.014
18	80	G.Mastroluca 2.670
19	53	P.Svoboda 3.435
20	2	A.Carrion 3.550
21	48	T.Brianti 4.430
22	7	J.Gimbert 5.963
23	58	I.Iglesias 6.160
24	52	O.Konig 6.393
25	59	A.Zanca 6.733
26	23	S.Markarian 15.106
27	4	S.Doornebal 15.461
28	5	T.Smits 15.584
29	81	T.Molenaar 15.622
30	93	M.Gaggi 15.673
31	55	A.Frappola 15.824
32	97	F.Palazzi 15.944
33	43	H.Khouri 23.881
34	14	J.McManus 31.230
35	18	I.Offer 34.144
36	22	J.Romero 34.173
37	70	M.Duarte 38.645

Lap 10		
1	99	A.Huertas 18'29.489
2	64	H.De Cancellis 0.304
3	1	J.Buis 0.531
4	54	B.Sofuoglu 0.717

Lap 11		
1	1	J.Buis 20'19.826
2	69	T.Booth-Amos 0.093
3	99	A.Huertas 0.158
4	64	H.De Cancellis 0.459
5	11	A.Carrasco 1.404
6	46	S.Di Sora 1.632
7	17	K.Meuffels 1.653
8	61	Y.Okaya 1.739
9	19	V.Rodriguez Nunez 1.968
10	72	V.Steeman 2.053
11	26	M.Gennai 2.149
12	83	M.Kawakami 2.260
13	20	D.Loureiro 2.853
14	80	G.Mastroluca 2.962
15	85	K.Sabatucci 3.170
16	87	T.Kawakami 3.222
17	2	A.Carrion 3.295
18	53	P.Svoboda 3.448
19	48	T.Brianti 4.485
20	58	I.Iglesias 5.716
21	7	J.Gimbert 5.868
22	52	O.Konig 6.058
23	59	A.Zanca 6.649
24	23	S.Markarian 18.993
25	4	S.Doornebal 19.051
26	10	U.Orradre 19.228
27	81	T.Molenaar 19.459
28	54	B.Sofuoglu 19.533
29	93	M.Gaggi 19.616
30	55	A.Frappola 19.763
31	5	T.Smits 19.974
32	97	F.Palazzi 20.394
33	43	H.Khouri 26.254
34	14	J.McManus 39.372
35	22	J.Romero 41.023
36	18	I.Offer 41.149
37	70	M.Duarte 46.790

Lap 12		
1	1	J.Buis 22'10.134

Lap 13		
1	99	A.Huertas 24'00.706
2	1	J.Buis 0.262
3	69	T.Booth-Amos 0.327
4	64	H.De Cancellis 0.513
5	46	S.Di Sora 0.648
6	17	K.Meuffels 0.735
7	61	Y.Okaya 0.846
8	26	M.Gennai 0.956
9	19	V.Rodriguez Nunez 1.259
10	11	A.Carrasco 1.339
11	83	M.Kawakami 1.462
12	72	V.Steeman 1.520
13	80	G.Mastroluca 2.033
14	87	T.Kawakami 2.508
15	20	D.Loureiro 2.552
16	2	A.Carrion 2.706
17	53	P.Svoboda 2.972
18	7	J.Gimbert 4.431
19	85	K.Sabatucci 4.527
20	48	T.Brianti 4.610
21	58	I.Iglesias 4.844
22	52	O.Konig 6.818
23	59	A.Zanca 7.280
24	10	U.Orradre 22.109
25	23	S.Markarian 22.207
26	5	T.Smits 22.765
27	4	S.Doornebal 22.976
28	55	A.Frappola 22.987
29	81	T.Molenaar 23.224
30	93	M.Gaggi 23.352
31	97	F.Palazzi 23.678
32	43	H.Khouri 27.874
33	54	B.Sofuoglu 42.816
34	18	I.Offer 47.968
35	22	J.Romero 48.238
36	14	J.McManus 48.417
37	70	M.Duarte 56.038

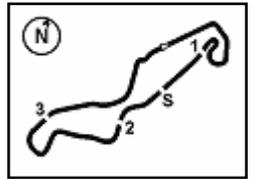
Lap 14		
1	69	T.Booth-Amos 25'52.145
2	1	J.Buis 0.380
3	99	A.Huertas 0.476
4	64	H.De Cancellis 0.513
5	46	S.Di Sora 0.545
6	61	Y.Okaya 0.557
7	26	M.Gennai 0.572
8	17	K.Meuffels 0.639
9	72	V.Steeman 0.862
10	83	M.Kawakami 1.015
11	20	D.Loureiro 1.185
12	80	G.Mastroluca 1.270
13	53	P.Svoboda 1.430
14	11	A.Carrasco 1.495
15	87	T.Kawakami 1.667
16	19	V.Rodriguez Nunez 1.890
17	2	A.Carrion 2.031
18	7	J.Gimbert 3.221
19	85	K.Sabatucci 3.323
20	58	I.Iglesias 3.421
21	48	T.Brianti 3.610
22	59	A.Zanca 7.976
23	52	O.Konig 8.034
24	23	S.Markarian 21.946
25	10	U.Orradre 22.002
26	5	T.Smits 22.109
27	93	M.Gaggi 22.628
28	4	S.Doornebal 22.944
29	81	T.Molenaar 23.837
30	97	F.Palazzi 23.887
31	43	H.Khouri 27.626
32	54	B.Sofuoglu 46.455
33	18	I.Offer 50.405
34	22	J.Romero 50.455
35	14	J.McManus 53.554
36	70	M.Duarte 1'02.972
37	55	A.Frappola 1'06.286

25/07/2021

These data/results cannot be reproduced, stored and/or transmitted in whole or in part by any manner of electronic, mechanical, photocopying, recording, broadcasting or otherwise now known or herein after developed without the previous express consent by the copyright owner, except for reproduction in daily press and regular printed publications on sale to the public within 60 days of the event related to those data/results and always provided that copyright symbol appears together as follows below.

© DORNA WSBK ORGANIZATION Srl 2021





TT Circuit Assen 4.542 m

4 / 4

Prosecco DOC Dutch Round, 23-25 July 2021

Lap Chart Race 2

Race Pace Comparison

	69 Boo	64 DeC	46 DiS	1 Bui	99 Her	61 Oka	26 Gen	72 Ste	17 Meu	83 KaM	20 Lou	80 Mas	53 Svo	87 KaT
1	1'57.089	1'55.865	1'56.538	1'55.088	1'55.982	1'56.448	1'57.257	1'55.687	1'57.571	1'57.158	1'56.971	1'58.629	1'58.140	1'55.389
2	1'49.918	1'50.258	1'49.695	1'50.277	1'49.863	1'50.901	1'50.529	1'50.130	1'50.083	1'50.455	1'50.510	1'50.209	1'51.047	1'50.998
3	1'49.755	1'49.632	1'49.623	1'50.058	1'49.657	1'50.112	1'50.296	1'50.812	1'49.648	1'50.407	1'51.185	1'51.257	1'50.695	1'50.035
4	1'49.660	1'50.447	1'50.432	1'50.704	1'50.692	1'49.773	1'51.165	1'50.087	1'49.765	1'50.195	1'50.172	1'50.183	1'50.428	1'49.932
5	1'50.635	1'51.315	1'50.525	1'50.584	1'51.128	1'50.905	1'50.270	1'51.126	1'50.521	1'50.097	1'49.989	1'50.666	1'50.552	1'50.758
6	1'50.281	1'50.539	1'50.926	1'50.550	1'50.057	1'50.213	1'49.553	1'50.715	1'52.962	1'50.649	1'50.028	1'50.638	1'50.927	1'50.811
7	1'50.306	1'50.882	1'50.811	1'50.567	1'50.926	1'50.640	1'49.992	1'50.645	1'49.055	1'50.900	1'50.713	1'50.018	1'50.159	1'50.800
8	1'50.712	1'49.945	1'50.121	1'50.669	1'50.424	1'49.946	1'50.525	1'50.618	1'49.701	1'50.437	1'50.398	1'49.985	1'49.989	1'50.499
9	1'50.989	1'50.752	1'50.900	1'50.750	1'50.261	1'51.025	1'51.140	1'50.559	1'50.743	1'50.413	1'50.657	1'50.042	1'50.455	1'51.060
10	1'50.898	1'50.158	1'50.839	1'50.773	1'50.499	1'51.015	1'50.220	1'50.656	1'50.592	1'50.532	1'50.694	1'50.198	1'51.049	1'50.841
11	1'49.676	1'50.492	1'51.048	1'49.806	1'50.495	1'50.587	1'51.028	1'50.844	1'50.838	1'50.843	1'51.362	1'50.963	1'49.833	1'51.925
12	1'50.663	1'50.212	1'49.664	1'50.308	1'50.404	1'49.851	1'49.481	1'50.095	1'49.359	1'50.013	1'51.066	1'49.808	1'50.981	1'50.517
13	1'50.451	1'50.722	1'50.232	1'50.834	1'50.318	1'50.136	1'50.206	1'50.252	1'50.603	1'50.069	1'49.513	1'50.143	1'49.423	1'49.649
14	1'51.112	1'51.439	1'51.336	1'51.557	1'51.915	1'51.150	1'51.055	1'50.781	1'51.343	1'50.992	1'50.072	1'50.676	1'49.897	1'50.598

	11 CaA	2 Car	19 Rod	7 Gim	85 Sab	58 Igl	48 Bri	59 Zan	52 Kon	23 Mar	10 Orr	5 Smi	93 Gag	4 Doo
1	1'56.365	1'57.999	1'56.553	1'59.705	1'57.765	1'58.488	1'58.779	2'00.373	2'00.125	2'03.641	1'57.376	2'00.612	2'00.500	1'59.917
2	1'50.528	1'50.449	1'50.531	1'50.741	1'50.730	1'51.753	1'50.778	1'50.757	1'50.546	1'50.909	1'49.729	1'52.725	1'51.173	1'51.672
3	1'50.046	1'50.470	1'50.199	1'50.647	1'50.314	1'51.412	1'50.708	1'50.919	1'50.689	1'50.835	1'49.891	1'51.598	1'50.981	1'51.558
4	1'49.866	1'50.176	1'50.169	1'50.781	1'50.128	1'50.048	1'50.532	1'50.334	1'50.654	1'51.190	1'49.950	1'51.851	1'52.004	1'51.212
5	1'51.261	1'50.769	1'50.836	1'50.762	1'50.351	1'51.034	1'50.317	1'50.270	1'50.819	1'51.529	1'50.204	1'51.424	1'50.827	1'51.031
6	1'50.156	1'51.070	1'50.400	1'50.601	1'49.920	1'50.596	1'50.743	1'51.095	1'50.583	1'51.768	1'50.776	1'51.786	1'51.602	1'51.351
7	1'50.772	1'50.385	1'50.793	1'50.495	1'50.580	1'50.487	1'50.377	1'50.983	1'50.525	1'50.595	1'50.146	1'50.628	1'52.626	1'53.562
8	1'50.066	1'50.662	1'50.088	1'50.704	1'50.361	1'50.688	1'50.499	1'50.389	1'50.849	1'51.189	1'50.278	1'51.535	1'52.508	1'51.748
9	1'51.108	1'50.527	1'50.973	1'50.484	1'50.822	1'50.611	1'50.654	1'50.570	1'50.560	1'52.407	1'51.672	1'52.382	1'52.409	1'52.367
10	1'50.410	1'50.627	1'50.211	1'50.460	1'51.042	1'50.346	1'50.464	1'50.546	1'50.243	1'52.601	1'50.382	1'52.841	1'52.566	1'52.423
11	1'50.652	1'49.987	1'51.041	1'50.314	1'50.983	1'50.079	1'50.460	1'50.239	1'50.291	1'52.155	2'08.650	1'52.418	1'52.246	1'52.036
12	1'50.902	1'50.783	1'49.798	1'49.738	1'50.966	1'50.012	1'50.618	1'50.163	1'50.143	1'52.875	1'52.400	1'52.447	1'52.637	1'53.294
13	1'49.913	1'49.508	1'50.373	1'49.705	1'51.271	1'49.996	1'50.387	1'51.348	1'51.497	1'51.219	1'51.361	1'51.224	1'51.979	1'51.511
14	1'51.595	1'50.764	1'52.070	1'50.229	1'50.235	1'50.016	1'50.439	1'52.135	1'52.655	1'51.178	1'51.332	1'50.783	1'50.715	1'51.407

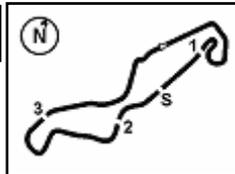
	81 Mol	97 Pal	43 Kho	54 Sof	18 Off	22 Rom	14 McM	70 Dua	55 Fra	73 PeG	15 Cop	44 Sta	21 PeS	77 Bij
1	1'59.722	2'00.135	2'11.689	1'56.762	2'02.393	2'02.203	2'00.948	2'04.156	2'02.004	1'58.976	2'48.892	1'58.349	1'58.514	1'59.670
2	1'50.797	1'51.757	1'51.388	1'49.826	1'53.721	1'53.790	1'53.026	1'54.258	1'52.166	1'50.309	1'53.776	1'50.350	1'50.394	
3	1'51.394	1'50.950	1'51.464	1'49.503	1'53.870	1'53.729	1'52.981	1'54.452	1'51.480	1'50.419	1'53.682	1'49.654	1'51.116	
4	1'51.136	1'51.749	1'51.325	1'50.088	1'54.042	1'54.551	1'53.793	1'54.432	1'51.485	1'50.264	1'53.610			
5	1'51.673	1'50.599	1'51.027	1'50.803	1'54.034	1'54.157	1'54.009	1'53.866	1'51.310	1'50.338	1'53.532			
6	1'52.280	1'51.768	1'51.556	1'50.552	1'53.532	1'53.344	1'54.250	1'53.978	1'51.347	1'50.890	2'17.656			
7	1'52.445	1'52.544	1'51.517	1'50.744	1'53.919	1'53.610	1'53.075	1'53.747	1'51.056					
8	1'52.393	1'52.080	1'51.407	1'50.135	1'53.998	1'53.834	1'53.871	1'53.973	1'51.590					
9	1'52.739	1'53.319	1'51.465	1'50.544	1'53.592	1'53.912	1'54.234	1'54.740	1'52.343					
10	1'52.510	1'52.782	1'51.747	1'51.249	1'54.243	1'54.007	1'54.556	1'54.175	1'52.778					
11	1'52.196	1'52.537	1'51.495	2'09.153	1'53.631	1'53.712	1'54.455	1'54.839	1'52.030					
12	1'52.841	1'52.141	1'51.642	2'03.325	1'53.254	1'53.678	1'54.866	1'54.885	1'52.143					
13	1'51.804	1'52.023	1'50.858	2'00.838	1'54.445	1'54.417	1'55.059	1'55.243	1'51.961					
14	1'52.052	1'51.648	1'51.191	1'55.078	1'53.876	1'53.656	1'56.576	1'58.373	2'34.738					

25/07/2021

These data/results cannot be reproduced, stored and/or transmitted in whole or in part by any manner of electronic, mechanical, photocopying, recording, broadcasting or otherwise now known or herein after developed without the previous express consent by the copyright owner, except for reproduction in daily press and regular printed publications on sale to the public within 60 days of the event related to those data/results and always provided that copyright symbol appears together as follows below.

© DORNA WSBK ORGANIZATION Srl 2021





Prosecco DOC Dutch Round, 23-25 July 2021

Best Sectors & Speed Race 2

RESULTS

1	69 T. BOOTH-AMOS	Kawasaki Ninja 400	Laps 14
2	64 H. DE CANCELLIS	Kawasaki Ninja 400	0.513
3	46 S. DI SORA	Kawasaki Ninja 400	0.545
4	1 J. BUIS	Kawasaki Ninja 400	0.547
5	99 A. HUERTAS	Kawasaki Ninja 400	0.550
6	61 Y. OKAYA	Kawasaki Ninja 400	0.557
7	26 M. GENNAI	Yamaha YZF-R3	0.572
8	72 V. STEEMAN	KTM RC 390 R	0.862
9	17 K. MEUFFELS	Kawasaki Ninja 400	0.863
10	83 M. KAWAKAMI	Yamaha YZF-R3	1.015
11	20 D. LOUREIRO	Kawasaki Ninja 400	1.185
12	80 G. MASTROLUCA	Yamaha YZF-R3	1.270
13	53 P. SVOBODA	Yamaha YZF-R3	1.430
14	87 T. KAWAKAMI	Yamaha YZF-R3	1.667
15	11 A. CARRASCO	Kawasaki Ninja 400	1.695
16	2 A. CARRION	Kawasaki Ninja 400	2.031
17	19 V. RODRIGUEZ NUNEZ	Kawasaki Ninja 400	2.090
18	7 J. GIMBERT	Kawasaki Ninja 400	3.221
19	85 K. SABATUCCI	Yamaha YZF-R3	3.323
20	58 I. IGLESIAS	Kawasaki Ninja 400	3.421
21	48 T. BRIANTI	Kawasaki Ninja 400	3.610
22	59 A. ZANCA	Kawasaki Ninja 400	7.976
23	52 O. KONIG	Kawasaki Ninja 400	8.034
24	23 S. MARKARIAN	Kawasaki Ninja 400	21.946
25	10 U. ORRADRE	Yamaha YZF-R3	22.002
26	5 T. SMITS	Yamaha YZF-R3	22.109
27	93 M. GAGGI	Yamaha YZF-R3	22.628
28	4 S. DOORNENBAL	KTM RC 390 R	22.944
29	81 T. MOLENAAR	KTM RC 390 R	23.837
30	97 F. PALAZZI	Yamaha YZF-R3	23.887
31	43 H. KHOURI	Kawasaki Ninja 400	27.626
32	54 B. SOFUOGLU	Yamaha YZF-R3	46.455
33	18 I. OFFER	Kawasaki Ninja 400	50.405
34	22 J. ROMERO	Kawasaki Ninja 400	50.455
35	14 J. MCMANUS	Kawasaki Ninja 400	53.554
36	70 M. DUARTE	Yamaha YZF-R3	1'02.972
37	55 A. FRAPPOLA	Kawasaki Ninja 400	1'06.286
RET	73 J. PEREZ GONZALEZ	Kawasaki Ninja 400	8 Laps
RET	15 A. COPPOLA	Yamaha YZF-R3	8 Laps
RET	44 C. STANGE	Kawasaki Ninja 400	11 Laps
RET	21 V. PEREZ SELFA	Yamaha YZF-R3	11 Laps
RET	77 R. BIJMAN	Yamaha YZF-R3	13 Laps

SPEED

1	11 A. CARRASCO	Kawasaki Ninja 400	193,5
2	93 M. GAGGI	Yamaha YZF-R3	193,5
3	48 T. BRIANTI	Kawasaki Ninja 400	192,5
4	19 V. RODRIGUEZ NUNEZ	Kawasaki Ninja 400	192,5
5	17 K. MEUFFELS	Kawasaki Ninja 400	192,5
6	4 S. DOORNENBAL	KTM RC 390 R	192,2
7	61 Y. OKAYA	Kawasaki Ninja 400	192,2
8	10 U. ORRADRE	Yamaha YZF-R3	191,5
9	69 T. BOOTH-AMOS	Kawasaki Ninja 400	191,2
10	26 M. GENNAI	Yamaha YZF-R3	191,2
11	44 C. STANGE	Kawasaki Ninja 400	191,2
12	53 P. SVOBODA	Yamaha YZF-R3	191,2
13	54 B. SOFUOGLU	Yamaha YZF-R3	190,8
14	21 V. PEREZ SELFA	Yamaha YZF-R3	190,8
15	59 A. ZANCA	Kawasaki Ninja 400	190,8
16	52 O. KONIG	Kawasaki Ninja 400	190,1
17	99 A. HUERTAS	Kawasaki Ninja 400	190,1
18	85 K. SABATUCCI	Yamaha YZF-R3	190,1
19	97 F. PALAZZI	Yamaha YZF-R3	190,1
20	87 T. KAWAKAMI	Yamaha YZF-R3	189,8
21	73 J. PEREZ GONZALEZ	Kawasaki Ninja 400	189,5
22	46 S. DI SORA	Kawasaki Ninja 400	189,5
23	80 G. MASTROLUCA	Yamaha YZF-R3	189,5
24	64 H. DE CANCELLIS	Kawasaki Ninja 400	189,5
25	23 S. MARKARIAN	Kawasaki Ninja 400	189,5
26	83 M. KAWAKAMI	Yamaha YZF-R3	189,5
27	1 J. BUIS	Kawasaki Ninja 400	189,5
28	2 A. CARRION	Kawasaki Ninja 400	189,5
29	77 R. BIJMAN	Yamaha YZF-R3	189,5
30	22 J. ROMERO	Kawasaki Ninja 400	189,1
31	58 I. IGLESIAS	Kawasaki Ninja 400	188,8
32	20 D. LOUREIRO	Kawasaki Ninja 400	188,8
33	7 J. GIMBERT	Kawasaki Ninja 400	188,8
34	14 J. MCMANUS	Kawasaki Ninja 400	188,5
35	72 V. STEEMAN	KTM RC 390 R	187,8
36	81 T. MOLENAAR	KTM RC 390 R	186,9
37	5 T. SMITS	Yamaha YZF-R3	186,5
38	43 H. KHOURI	Kawasaki Ninja 400	186,2
39	55 A. FRAPPOLA	Kawasaki Ninja 400	184,9
40	70 M. DUARTE	Yamaha YZF-R3	183,1
41	18 I. OFFER	Kawasaki Ninja 400	182,4
42	15 A. COPPOLA	Yamaha YZF-R3	173,4

25/07/2021

These data/results cannot be reproduced, stored and/or transmitted in whole or in part by any manner of electronic, mechanical, photocopying, recording, broadcasting or otherwise now known or herein after developed without the previous express consent by the copyright owner, except for reproduction in daily press and regular printed publications on sale to the public within 60 days of the event related to those data/results and always provided that copyright symbol appears together as follows below.

© DORNA WSBK ORGANIZATION Srl 2021



Official Fuel Supplier



FICR PERUGIA TIMING

Official Tyre Supplier



Official Timekeeper

Prosecco DOC Dutch Round, 23-25 July 2021

Best Sectors & Speed Race 2

TT Circuit Assen 4.542 m

2 / 2

SEG. 1			SEG. 2			SEG. 3			SEG. 4						
1	20	D. LOUREIRO	35.412	1	17	K. MEUFFELS	17.676	1	11	A. CARRASCO	30.041	1	17	K. MEUFFELS	25.216
2	99	A. HUERTAS	35.423	2	11	A. CARRASCO	17.744	2	53	P. SVOBODA	30.166	2	54	B. SOFUOGLU	25.251
3	58	I. IGLESIAS	35.452	3	10	U. ORRADRE	17.756	3	46	S. DI SORA	30.201	3	99	A. HUERTAS	25.281
4	85	K. SABATUCCI	35.466	4	61	Y. OKAYA	17.764	4	54	B. SOFUOGLU	30.218	4	80	G. MASTROLUCA	25.384
5	69	T. BOOTH-AMOS	35.473	5	19	V. RODRIGUEZ NUNEZ	17.766	5	83	M. KAWAKAMI	30.225	5	21	V. PEREZ SELFA	25.416
6	87	T. KAWAKAMI	35.478	6	99	A. HUERTAS	17.782	6	87	T. KAWAKAMI	30.230	6	52	O. KONIG	25.427
7	17	K. MEUFFELS	35.496	7	80	G. MASTROLUCA	17.807	7	26	M. GENNAI	30.239	7	61	Y. OKAYA	25.430
8	46	S. DI SORA	35.520	8	54	B. SOFUOGLU	17.827	8	17	K. MEUFFELS	30.250	8	46	S. DI SORA	25.447
9	26	M. GENNAI	35.530	9	44	C. STANGE	17.831	9	2	A. CARRION	30.261	9	1	J. BUIS	25.456
10	7	J. GIMBERT	35.535	10	46	S. DI SORA	17.833	10	19	V. RODRIGUEZ NUNEZ	30.286	10	87	T. KAWAKAMI	25.460
11	1	J. BUIS	35.548	11	83	M. KAWAKAMI	17.835	11	21	V. PEREZ SELFA	30.292	11	83	M. KAWAKAMI	25.474
12	64	H. DE CANCELLIS	35.555	12	59	A. ZANCA	17.839	12	72	V. STEEMAN	30.299	12	26	M. GENNAI	25.474
13	53	P. SVOBODA	35.559	13	1	J. BUIS	17.868	13	7	J. GIMBERT	30.300	13	58	I. IGLESIAS	25.477
14	61	Y. OKAYA	35.600	14	2	A. CARRION	17.868	14	64	H. DE CANCELLIS	30.321	14	69	T. BOOTH-AMOS	25.479
15	11	A. CARRASCO	35.605	15	26	M. GENNAI	17.878	15	58	I. IGLESIAS	30.342	15	64	H. DE CANCELLIS	25.479
16	2	A. CARRION	35.606	16	87	T. KAWAKAMI	17.895	16	20	D. LOUREIRO	30.364	16	11	A. CARRASCO	25.508
17	10	U. ORRADRE	35.620	17	53	P. SVOBODA	17.903	17	69	T. BOOTH-AMOS	30.365	17	48	T. BRIANTI	25.510
18	52	O. KONIG	35.633	18	69	T. BOOTH-AMOS	17.909	18	85	K. SABATUCCI	30.383	18	2	A. CARRION	25.510
19	44	C. STANGE	35.648	19	64	H. DE CANCELLIS	17.925	19	80	G. MASTROLUCA	30.418	19	20	D. LOUREIRO	25.516
20	54	B. SOFUOGLU	35.654	20	48	T. BRIANTI	17.940	20	10	U. ORRADRE	30.422	20	10	U. ORRADRE	25.519
21	72	V. STEEMAN	35.655	21	72	V. STEEMAN	17.947	21	44	C. STANGE	30.432	21	85	K. SABATUCCI	25.534
22	83	M. KAWAKAMI	35.681	22	73	J. PEREZ GONZALEZ	17.953	22	61	Y. OKAYA	30.454	22	19	V. RODRIGUEZ NUNEZ	25.557
23	73	J. PEREZ GONZALEZ	35.685	23	20	D. LOUREIRO	17.961	23	23	S. MARKARIAN	30.459	23	72	V. STEEMAN	25.575
24	80	G. MASTROLUCA	35.705	24	21	V. PEREZ SELFA	17.971	24	59	A. ZANCA	30.486	24	53	P. SVOBODA	25.578
25	21	V. PEREZ SELFA	35.708	25	77	R. BIJMAN	18.017	25	99	A. HUERTAS	30.492	25	5	T. SMITS	25.585
26	4	S. DOORNENBAL	35.740	26	7	J. GIMBERT	18.017	26	52	O. KONIG	30.515	26	7	J. GIMBERT	25.597
27	48	T. BRIANTI	35.742	27	85	K. SABATUCCI	18.040	27	1	J. BUIS	30.521	27	73	J. PEREZ GONZALEZ	25.609
28	19	V. RODRIGUEZ NUNEZ	35.758	28	52	O. KONIG	18.048	28	73	J. PEREZ GONZALEZ	30.528	28	97	F. PALAZZI	25.638
29	43	H. KHOURI	35.768	29	58	I. IGLESIAS	18.069	29	5	T. SMITS	30.530	29	55	A. FRAPPOLA	25.665
30	59	A. ZANCA	35.794	30	97	F. PALAZZI	18.111	30	48	T. BRIANTI	30.538	30	44	C. STANGE	25.676
31	5	T. SMITS	35.795	31	23	S. MARKARIAN	18.143	31	93	M. GAGGI	30.582	31	93	M. GAGGI	25.705
32	55	A. FRAPPOLA	35.818	32	81	T. MOLENAAR	18.166	32	55	A. FRAPPOLA	30.633	32	23	S. MARKARIAN	25.764
33	23	S. MARKARIAN	35.851	33	5	T. SMITS	18.171	33	4	S. DOORNENBAL	30.661	33	4	S. DOORNENBAL	25.765
34	97	F. PALAZZI	35.875	34	55	A. FRAPPOLA	18.189	34	43	H. KHOURI	30.668	34	59	A. ZANCA	25.765
35	81	T. MOLENAAR	35.923	35	4	S. DOORNENBAL	18.190	35	97	F. PALAZZI	30.719	35	43	H. KHOURI	25.851
36	93	M. GAGGI	35.986	36	93	M. GAGGI	18.227	36	81	T. MOLENAAR	30.751	36	81	T. MOLENAAR	25.899
37	14	J. MCMANUS	36.395	37	43	H. KHOURI	18.378	37	18	I. OFFER	31.092	37	14	J. MCMANUS	26.066
38	18	I. OFFER	36.423	38	14	J. MCMANUS	18.388	38	14	J. MCMANUS	31.162	38	77	R. BIJMAN	26.157
39	70	M. DUARTE	36.432	39	22	J. ROMERO	18.405	39	22	J. ROMERO	31.221	39	18	I. OFFER	26.393
40	22	J. ROMERO	36.435	40	18	I. OFFER	18.485	40	15	A. COPPOLA	31.229	40	70	M. DUARTE	26.493
41	15	A. COPPOLA	36.514	41	70	M. DUARTE	18.835	41	70	M. DUARTE	31.478	41	15	A. COPPOLA	26.508
42	77	R. BIJMAN	43.997	42	15	A. COPPOLA	19.115	42	77	R. BIJMAN	31.499	42	22	J. ROMERO	26.697

25/07/2021

These data/results cannot be reproduced, stored and/or transmitted in whole or in part by any manner of electronic, mechanical, photocopying, recording, broadcasting or otherwise now known or herein after developed without the previous express consent by the copyright owner, except for reproduction in daily press and regular printed publications on sale to the public within 60 days of the event related to those data/results and always provided that copyright symbol appears together as follows below.

© DORNA WSBK ORGANIZATION Srl 2021



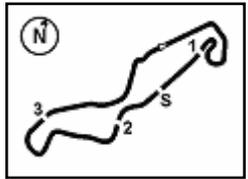
Official Fuel Supplier



Official Tyre Supplier



Official Timekeeper



Prosecco DOC Dutch Round, 23-25 July 2021

Chronological Analysis Race 2

Start at 15:15'58.534

1 / 6

1° 69 T. BOOTH-AMOS (1'49.660)							
Lap	Seg.1	Seg.2	Seg.3	Seg.4	Lap Time	km/h	Local Time
1		17.940	30.880	25.780	1'57.089	187,5	15:17'55.623
2	35.936	17.940	30.469	25.573	1'49.918	189,1	15:19'45.541
3	35.714	17.952	30.365	25.724	1'49.755	186,9	15:21'35.296
4	35.616	18.171	30.370	25.503	1'49.660	189,1	15:23'24.956
5	36.267	17.971	30.474	25.923	1'50.635	186,5	15:25'15.591
6	35.879	18.009	30.914	25.479	1'50.281	187,5	15:27'05.872
7	35.584	18.494	30.517	25.711	1'50.306	178,8	15:28'56.178
8	35.473	18.515	30.562	26.162	1'50.712	178,5	15:30'46.890
9	35.995	18.256	30.579	26.159	1'50.989	183,1	15:32'37.879
10	35.647	18.028	30.759	26.464	1'50.898	187,2	15:34'28.777
11	35.554	17.909	30.712	25.501	1'49.676	191,2	15:36'18.453
12	35.857	18.156	30.638	26.012	1'50.663	185,2	15:38'09.116
13	35.506	18.175	30.773	25.997	1'50.451	186,5	15:39'59.567
14	35.596	18.250	31.597	25.669	1'51.112	183,7	15:41'50.679
Race Time 25'52.145							

11	35.692	17.868	30.665	25.581	1'49.806	189,5	15:36'18.360
12	35.792	18.225	30.542	25.749	1'50.308	182,1	15:38'08.668
13	35.746	18.637	30.797	25.654	1'50.834	180,9	15:39'59.502
14	35.572	18.241	31.491	26.253	1'51.557	183,7	15:41'51.059
Race Time 25'52.525 + 0.167Pen							

2° 64 H. DE CANCELLIS (1'49.632)							
Lap	Seg.1	Seg.2	Seg.3	Seg.4	Lap Time	km/h	Local Time
1		18.701	30.608	25.718	1'55.865	182,7	15:17'54.399
2	35.752	18.176	30.603	25.727	1'50.258	186,9	15:19'44.657
3	35.613	18.100	30.321	25.598	1'49.632	183,4	15:21'34.289
4	35.951	18.388	30.463	25.645	1'50.447	179,7	15:23'24.736
5	36.855	17.984	30.642	25.834	1'51.315	186,9	15:25'16.051
6	36.051	18.001	31.008	25.479	1'50.539	188,8	15:27'06.590
7	36.099	17.962	31.171	25.650	1'50.882	186,2	15:28'57.472
8	35.555	17.925	30.411	26.054	1'49.945	189,5	15:30'47.417
9	36.353	18.108	30.452	25.839	1'50.752	185,9	15:32'38.169
10	35.743	18.198	30.648	25.569	1'50.158	186,9	15:34'28.327
11	35.632	18.406	30.660	25.794	1'50.492	180,9	15:36'18.819
12	35.765	18.290	30.453	25.704	1'50.212	185,9	15:38'09.031
13	35.869	18.391	30.657	25.805	1'50.722	183,1	15:39'59.753
14	35.575	18.186	31.182	26.496	1'51.439	187,5	15:41'51.192
Race Time 25'52.658							

5° 99 A. HUERTAS (1'49.657)							
Lap	Seg.1	Seg.2	Seg.3	Seg.4	Lap Time	km/h	Local Time
1		17.961	30.715	25.405	1'55.982	185,6	15:17'54.516
2	35.423	18.130	30.569	25.741	1'49.863	184,6	15:19'44.379
3	35.497	18.210	30.573	25.377	1'49.657	182,7	15:21'34.036
4	35.890	18.298	30.672	25.832	1'50.692	182,4	15:23'24.728
5	36.397	17.882	30.988	25.861	1'51.128	185,6	15:25'15.856
6	35.975	17.782	31.019	25.281	1'50.057	190,1	15:27'05.913
7	36.108	18.086	30.829	25.903	1'50.926	186,5	15:28'56.839
8	35.684	17.978	30.742	26.020	1'50.424	186,9	15:30'47.263
9	36.157	18.094	30.705	25.305	1'50.261	188,2	15:32'37.524
10	35.775	18.503	30.626	25.595	1'50.499	177,3	15:34'28.023
11	35.580	18.420	30.690	25.805	1'50.495	179,1	15:36'18.518
12	35.905	18.340	30.492	25.667	1'50.404	185,2	15:38'08.922
13	35.624	18.432	30.813	25.449	1'50.318	181,8	15:39'59.240
14	35.617	18.372	31.880	26.046	1'51.915	179,7	15:41'51.155
Race Time 25'52.621 + 0.074Pen							

3° 46 S. DI SORA (1'49.623)							
Lap	Seg.1	Seg.2	Seg.3	Seg.4	Lap Time	km/h	Local Time
1		18.343	30.694	26.117	1'56.538	184,0	15:17'55.072
2	35.820	18.061	30.201	25.613	1'49.695	184,3	15:19'44.767
3	35.683	18.023	30.303	25.614	1'49.623	187,5	15:21'34.390
4	35.801	18.460	30.343	25.828	1'50.432	180,9	15:23'24.822
5	36.205	18.102	30.499	25.719	1'50.525	185,6	15:25'15.347
6	35.522	18.591	31.005	25.808	1'50.926	177,0	15:27'06.273
7	36.025	18.196	30.815	25.775	1'50.811	189,5	15:28'57.084
8	35.707	17.833	30.890	25.691	1'50.121	187,8	15:30'47.205
9	36.405	17.908	30.576	26.011	1'50.900	186,2	15:32'38.105
10	35.655	18.264	30.651	26.269	1'50.839	185,2	15:34'28.944
11	36.690	18.392	30.519	25.447	1'51.048	183,7	15:36'19.992
12	35.846	17.936	30.327	25.555	1'49.664	187,2	15:38'09.656
13	35.520	18.176	30.677	25.859	1'50.232	187,2	15:39'59.888
14	35.607	18.095	31.292	26.342	1'51.336	187,5	15:41'51.224
Race Time 25'52.690							

6° 61 Y. OKAYA (1'49.773)							
Lap	Seg.1	Seg.2	Seg.3	Seg.4	Lap Time	km/h	Local Time
1		18.277	30.643	26.429	1'56.448	187,8	15:17'54.982
2	35.961	18.224	30.585	26.131	1'50.901	183,4	15:19'45.883
3	35.872	18.200	30.454	25.586	1'50.112	184,6	15:21'35.995
4	35.749	17.806	30.545	25.673	1'49.773	191,8	15:23'25.768
5	36.368	18.252	30.462	25.823	1'50.905	191,2	15:25'16.673
6	35.943	17.764	31.076	25.430	1'50.213	192,2	15:27'06.886
7	36.103	17.898	30.779	25.860	1'50.640	189,1	15:28'57.526
8	35.699	17.841	30.821	25.585	1'49.946	189,8	15:30'47.472
9	36.389	17.948	30.699	25.989	1'51.025	186,9	15:32'38.497
10	35.935	17.960	30.765	26.355	1'51.015	190,1	15:34'29.512
11	36.378	18.042	30.529	25.638	1'50.587	184,6	15:36'20.099
12	35.600	18.072	30.482	25.697	1'49.851	189,8	15:38'09.950
13	35.818	17.860	30.718	25.740	1'50.136	191,2	15:40'00.086
14	35.865	17.941	31.278	26.066	1'51.150	186,9	15:41'51.236
Race Time 25'52.702							

4° 1 J. BUIS (1'49.806)							
Lap	Seg.1	Seg.2	Seg.3	Seg.4	Lap Time	km/h	Local Time
1		18.252	30.523	25.742	1'55.088	182,7	15:17'53.622
2	35.699	18.312	30.569	25.697	1'50.277	181,5	15:19'43.899
3	35.548	18.333	30.521	25.656	1'50.058	181,5	15:21'33.957
4	35.785	18.291	30.631	25.997	1'50.704	181,8	15:23'24.661
5	35.654	18.331	30.911	25.688	1'50.584	181,5	15:25'15.245
6	35.844	18.213	31.037	25.456	1'50.550	184,0	15:27'05.795
7	36.010	18.237	30.789	25.531	1'50.567	183,4	15:28'56.362
8	35.645	18.221	30.839	25.964	1'50.669	184,6	15:30'47.031
9	35.756	18.416	30.568	26.010	1'50.750	181,8	15:32'37.781
10	36.200	17.905	30.645	26.023	1'50.773	188,2	15:34'28.554

7° 26 M. GENNAI (1'49.481)							
Lap	Seg.1	Seg.2	Seg.3	Seg.4	Lap Time	km/h	Local Time
1		18.118	31.206	25.677	1'57.257	187,5	15:17'55.791
2	36.351	18.102	30.242	25.834	1'50.529	188,8	15:19'46.320
3	36.043	18.139	30.516	25.598	1'50.296	189,1	15:21'36.616
4	35.530	18.151	30.706	26.778	1'51.165	185,2	15:23'27.781
5	35.856	17.878	30.596	25.940	1'50.270	189,8	15:25'18.051
6	35.545	18.144	30.310	25.554	1'49.553	185,9	15:27'07.604
7	35.731	17.979	30.793	25.489	1'49.992	188,8	15:28'57.596
8	36.300	18.111	30.394	25.720	1'50.525	185,9	15:30'48.121
9	36.940	17.988	30.709	25.503	1'51.140	188,5	15:32'39.261
10	36.070	17.924	30.444	25.782	1'50.220	190,8	15:34'29.481
11	37.341	17.937	30.276	25.474	1'51.028	189,1	15:36'20.509
12	35.710	17.897	30.239	25.635	1'49.481	191,2	15:38'09.990
13	35.553	17.973	30.634	26.046	1'50.206	187,2	15:40'00.196
14	35.993	17.955	31.199	25.908	1'51.055	186,5	15:41'51.251
Race Time 25'52.717							

8° 72 V. STEEMAN (1'50.087)							
Lap	Seg.1	Seg.2	Seg.3	Seg.4	Lap Time	km/h	Local Time
1		18.789	30.798	25.720	1'55.687	177,3	15:17'54.221
2	35.666	18.280	30.585	25.599	1'50.130	185,6	15:19'44.351
3	35.837	18.449	30.466	26.060	1'50.812	181,8	15:21'35.163
4	35.672	18.251	30.544	25.620	1'50.087	187,8	15:23'25.250

25/07/2021 P = Pits In/Out - C = Lap Time Cancelled

These data/results cannot be reproduced, stored and/or transmitted in whole or in part by any manner of electronic, mechanical, photocopying, recording, broadcasting or otherwise now known or herein after developed without the previous express consent by the copyright owner, except for reproduction in daily press and regular printed publications on sale to the public within 60 days of the event related to those data/results and always provided that copyright symbol appears together as follows below.

© DORNA WSBK ORGANIZATION Srl 2021

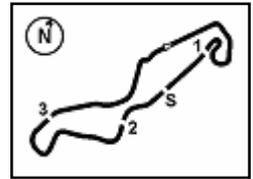


Official Fuel Supplier

FKR PERUGIA TIMING

Official Tyre Supplier

Official Timekeeper



Prosecco DOC Dutch Round, 23-25 July 2021 Chronological Analysis Race 2

TT Circuit Assen 4.542 m

Start at 15:15'58.534

2 / 6

9° 17 K. MEUFFELS (1'49.055)							
Lap	Seg.1	Seg.2	Seg.3	Seg.4	Lap Time	km/h	Local Time
1		18.142	30.878	25.747	1'57.571	189,8	15:17'56.105
2	36.106	17.676	30.448	25.853	1'50.083	191,2	15:19'46.188
3	36.018	17.889	30.377	25.364	1'49.648	187,8	15:21'35.836
4	35.599	17.923	30.634	25.609	1'49.765	191,5	15:23'25.601
5	36.394	17.863	30.443	25.821	1'50.521	189,5	15:25'16.122
6	36.040	17.817	33.734	25.371	1'52.962	191,2	15:27'09.084
7	35.496	17.928	30.261	25.370	1'49.055	187,2	15:28'58.139
8	36.127	18.005	30.353	25.216	1'49.701	192,5	15:30'47.840
9	36.505	18.088	30.250	25.900	1'50.743	184,9	15:32'38.583
10	35.692	17.910	30.693	26.297	1'50.592	192,5	15:34'29.175
11	36.453	18.066	30.484	25.835	1'50.838	184,6	15:36'20.013
12	35.565	18.090	30.257	25.447	1'49.359	185,9	15:38'09.372
13	35.904	17.929	30.902	25.868	1'50.603	189,8	15:39'59.975
14	35.636	18.069	31.577	26.061	1'51.343	186,5	15:41'51.318
Race Time 25'52.784 + 0.224Pen							

10° 83 M. KAWAKAMI (1'50.013)							
Lap	Seg.1	Seg.2	Seg.3	Seg.4	Lap Time	km/h	Local Time
1		18.472	31.487	25.911	1'57.158	182,4	15:17'55.692
2	36.009	18.080	30.620	25.746	1'50.455	184,0	15:19'46.147
3	36.154	18.217	30.562	25.474	1'50.407	184,6	15:21'36.554
4	35.783	18.170	30.578	25.664	1'50.195	183,1	15:23'26.749
5	35.681	18.129	30.451	25.836	1'50.997	184,0	15:25'16.846
6	36.187	18.154	30.784	25.524	1'50.649	185,2	15:27'07.495
7	36.116	18.170	30.982	25.632	1'50.900	184,9	15:28'58.395
8	36.146	18.053	30.618	25.620	1'50.437	186,9	15:30'48.832
9	36.201	18.161	30.408	25.643	1'50.413	183,1	15:32'39.245
10	36.442	17.835	30.492	25.763	1'50.532	189,5	15:34'29.777
11	36.692	18.038	30.460	25.653	1'50.843	184,9	15:36'20.620
12	35.743	18.191	30.335	25.744	1'50.013	184,3	15:38'10.633
13	35.918	18.146	30.225	25.780	1'50.069	183,7	15:40'00.702
14	35.917	18.068	30.984	26.023	1'50.992	186,2	15:41'51.694
Race Time 25'53.160							

11° 20 D. LOUREIRO (1'49.513)							
Lap	Seg.1	Seg.2	Seg.3	Seg.4	Lap Time	km/h	Local Time
1		18.147	30.912	25.946	1'56.971	184,9	15:17'55.505
2	35.970	18.133	30.685	25.722	1'50.510	187,5	15:19'46.015
3	36.107	18.440	30.876	25.762	1'51.185	183,4	15:21'37.200
4	35.807	18.028	30.459	25.878	1'50.172	186,2	15:23'27.372
5	35.447	18.109	30.709	25.724	1'49.989	184,3	15:25'17.361
6	35.750	17.988	30.774	25.516	1'50.028	186,5	15:27'07.389
7	35.879	18.156	30.895	25.783	1'50.713	187,2	15:28'58.102
8	36.116	18.170	30.559	25.553	1'50.398	188,5	15:30'48.500
9	36.339	17.983	30.711	25.624	1'50.657	188,2	15:32'39.157
10	36.300	17.961	30.888	25.545	1'50.694	188,8	15:34'29.851
11	36.715	18.341	30.700	25.606	1'51.362	184,0	15:36'21.213
12	36.436	18.331	30.460	25.839	1'51.066	184,3	15:38'12.279
13	35.515	18.043	30.364	25.591	1'49.513	186,9	15:40'01.792
14	35.412	18.040	30.744	25.876	1'50.072	184,3	15:41'51.864
Race Time 25'53.330							

12° 80 G. MASTROLUCA (1'49.808)								
Lap	Seg.1	Seg.2	Seg.3	Seg.4	Lap Time	km/h	Local Time	
1			17.957	31.019	25.735	1'58.629	188,5	15:17'57.163
2	36.218	17.872		30.418	25.701	1'50.209	188,8	15:19'47.372
3	36.121	18.234		30.775	26.127	1'51.257	183,1	15:21'38.629
4	36.097	18.043		30.509	25.534	1'50.183	186,5	15:23'28.812
5	36.190	18.104		30.543	25.829	1'50.666	182,7	15:25'19.478
6	36.048	18.288		30.776	25.526	1'50.638	183,1	15:27'10.116
7	36.213	17.807		30.498	25.500	1'50.018	189,5	15:29'00.134
8	35.843	18.132		30.626	25.384	1'49.985	182,1	15:30'50.119
9	35.778	17.961		30.799	25.504	1'50.042	185,9	15:32'40.161
10	35.860	17.871		30.712	25.755	1'50.198	188,2	15:34'30.359
11	36.347	18.193		30.591	25.832	1'50.963	189,1	15:36'21.322
12	35.710	18.045		30.472	25.581	1'49.808	184,3	15:38'11.130
13	35.705	18.044		30.688	25.706	1'50.143	186,9	15:40'01.273
14	36.049	17.850		30.668	26.109	1'50.676	185,9	15:41'51.949
Race Time 25'53.415								

13° 53 P. SVOBODA (1'49.423)							
Lap	Seg.1	Seg.2	Seg.3	Seg.4	Lap Time	km/h	Local Time
1		18.148	30.887	25.636	1'58.140	188,2	15:17'56.674
2	36.847	17.903	30.451	25.846	1'51.047	190,1	15:19'47.721
3	36.252	17.994	30.682	25.767	1'50.695	188,2	15:21'38.416
4	36.087	18.133	30.280	25.928	1'50.428	184,6	15:23'28.844
5	36.056	18.309	30.592	25.595	1'50.552	180,9	15:25'19.396
6	36.279	18.216	30.793	25.639	1'50.927	187,8	15:27'10.323
7	35.771	18.317	30.332	25.739	1'50.159	182,7	15:29'00.482
8	35.586	18.262	30.495	25.646	1'49.989	184,0	15:30'50.471
9	36.068	17.972	30.764	25.651	1'50.455	189,1	15:32'40.926
10	36.156	18.188	30.691	26.014	1'51.049	185,9	15:34'31.975
11	35.688	18.096	30.336	25.713	1'49.833	186,9	15:36'21.808
12	36.236	18.094	30.841	25.810	1'50.981	191,2	15:38'12.789
13	35.562	18.117	30.166	25.578	1'49.423	184,9	15:40'02.212
14	35.559	17.953	30.387	25.998	1'49.897	186,9	15:41'52.109
Race Time 25'53.575							

14° 87 T. KAWAKAMI (1'49.649)							
Lap	Seg.1	Seg.2	Seg.3	Seg.4	Lap Time	km/h	Local Time
1		18.496	30.613	25.828	1'55.389	177,3	15:17'53.923
2	35.773	18.522	30.588	26.115	1'50.998	177,9	15:19'44.921
3	35.644	18.193	30.510	25.688	1'50.035	188,2	15:21'34.956
4	35.661	18.230	30.317	25.724	1'49.932	186,5	15:23'24.888
5	35.659	18.377	30.879	25.843	1'50.758	181,8	15:25'15.646
6	35.931	18.316	30.878	25.686	1'50.811	184,6	15:27'06.457
7	36.072	18.057	30.802	25.869	1'50.800	185,9	15:28'57.257
8	35.627	17.895	30.972	26.005	1'50.499	189,8	15:30'47.756
9	36.727	18.148	30.382	25.803	1'51.060	187,2	15:32'38.816
10	36.254	18.300	30.442	25.845	1'50.841	185,9	15:34'29.657
11	37.185	18.293	30.656	25.791	1'51.925	186,9	15:36'21.582
12	36.147	18.332	30.488	25.550	1'50.517	186,2	15:38'12.099
13	35.478	18.386	30.325	25.460	1'49.649	182,1	15:40'01.748
14	35.781	18.076	30.230	26.511	1'50.598	184,9	15:41'52.346
Race Time 25'53.812							

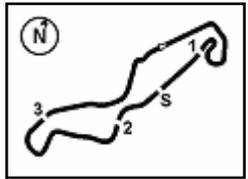
15° 11 A. CARRASCO (1'49.866)							
Lap	Seg.1	Seg.2	Seg.3	Seg.4	Lap Time	km/h	Local Time
1		18.225	30.533	26.151	1'56.365	186,9	15:17'54.899
2	35.798	17.987	30.344	26.399	1'50.528	187,2	15:19'45.427
3	35.605	17.838	30.635	25.968	1'50.046	188,5	15:21'35.473
4	35.735	17.996	30.490	25.645	1'49.866	189,8	15:23'25.339
5	36.603	18.038	30.566	26.054	1'51.261	188,5	15:25'16.600
6	35.922	17.766	30.895	25.573	1'50.156	188,2	15:27'06.756
7	36.008	18.089	30.871	25.804	1'50.772	187,2	15:28'57.528
8	36.017	17.949	30.526	25.574	1'50.066	188,8	15:30'47.594
9	36.768	18.151	30.303	25.886	1'51.108	184,9	15:32'38.702
10	35.849	17.767	30.679	26.115	1'50.410	193,5	15:34'29.112

25/07/2021 P = Pits In/Out - C = Lap Time Cancelled

These data/results cannot be reproduced, stored and/or transmitted in whole or in part by any manner of electronic, mechanical, photocopying, recording, broadcasting or otherwise now known or herein after developed without the previous express consent by the copyright owner, except for reproduction in daily press and regular printed publications on sale to the public within 60 days of the event related to those data/results and always provided that copyright symbol appears together as follows below.

© DORNA WSBK ORGANIZATION Srl 2021





Prosecco DOC Dutch Round, 23-25 July 2021

Chronological Analysis Race 2

TT Circuit Assen 4.542 m

Start at 15:15'58.534

3 / 6

11	36.505	18.205	30.434	25.508	1'50.652	186,2	15:36'19.764	6	35.753	18.235	30.383	25.549	1'49.920	184,9	15:27'07.742
12	37.405	17.861	30.041	25.598	1'50.902	188,2	15:38'10.666	7	36.014	18.147	30.690	25.729	1'50.580	188,8	15:28'58.322
13	35.670	17.782	30.345	26.116	1'49.913	189,8	15:40'00.579	8	36.043	18.182	30.544	25.592	1'50.361	190,1	15:30'48.683
14	36.000	17.744	31.388	26.463	1'51.595	192,9	15:41'52.174	9	36.370	18.278	30.640	25.534	1'50.822	181,8	15:32'39.505
Race Time 25'53.640 + 0.200Pen															

16° 2.A. CARRION (1'49.508)

Lap	Seg.1	Seg.2	Seg.3	Seg.4	Lap Time	km/h	Local Time
1		18.417	31.096	25.764	1'57.999	187,8	15:17'56.533
2	36.196	17.964	30.581	25.708	1'50.449	187,8	15:19'46.982
3	35.728	18.237	30.700	25.805	1'50.470	188,2	15:21'37.452
4	35.792	18.049	30.469	25.866	1'50.176	185,9	15:23'27.628
5	35.871	18.136	30.657	26.105	1'50.769	186,9	15:25'18.397
6	36.437	18.252	30.749	25.632	1'51.070	181,8	15:27'09.467
7	35.832	18.261	30.539	25.753	1'50.385	183,1	15:28'59.852
8	35.830	18.248	30.615	25.969	1'50.662	183,4	15:30'50.514
9	35.809	18.259	30.601	25.858	1'50.527	186,5	15:32'41.041
10	35.908	18.391	30.718	25.610	1'50.627	183,7	15:34'31.668
11	35.657	18.121	30.489	25.720	1'49.987	188,2	15:36'21.655
12	36.238	18.280	30.493	25.772	1'50.783	188,2	15:38'12.438
13	35.606	18.131	30.261	25.510	1'49.508	185,9	15:40'01.946
14	35.978	17.868	30.408	26.510	1'50.764	189,5	15:41'52.710
Race Time 25'54.176							

17° 19.V. RODRIGUEZ NUNEZ (1'49.798)

Lap	Seg.1	Seg.2	Seg.3	Seg.4	Lap Time	km/h	Local Time
1		18.095	30.446	25.849	1'56.553	190,5	15:17'55.087
2	36.123	18.059	30.553	25.796	1'50.531	188,5	15:19'45.618
3	36.091	18.116	30.286	25.706	1'50.199	186,2	15:21'35.817
4	35.803	17.970	30.773	25.623	1'50.169	188,8	15:23'25.986
5	36.288	17.766	30.761	26.021	1'50.836	190,5	15:25'16.822
6	36.038	17.877	30.928	25.557	1'50.400	188,8	15:27'07.222
7	36.233	18.016	30.926	25.618	1'50.793	192,5	15:28'58.015
8	36.041	18.060	30.399	25.588	1'50.088	190,8	15:30'48.103
9	36.923	17.901	30.474	25.675	1'50.973	189,5	15:32'39.076
10	36.082	17.824	30.469	25.836	1'50.211	190,1	15:34'29.287
11	36.413	18.420	30.556	25.652	1'51.041	183,7	15:36'20.328
12	35.758	18.102	30.287	25.651	1'49.798	187,8	15:38'10.126
13	36.108	18.042	30.339	25.884	1'50.373	186,2	15:40'00.499
14	35.913	18.049	31.304	26.804	1'52.070	189,1	15:41'52.569
Race Time 25'54.035 + 0.200Pen							

18° 7.J. GIMBERT (1'49.705)

Lap	Seg.1	Seg.2	Seg.3	Seg.4	Lap Time	km/h	Local Time
1		18.405	30.939	26.138	1'59.705	184,0	15:17'58.239
2	36.375	18.041	30.611	25.714	1'50.741	186,5	15:19'48.980
3	35.863	18.156	30.754	25.874	1'50.647	184,6	15:21'39.627
4	35.705	18.313	30.553	26.210	1'50.781	183,7	15:23'30.408
5	35.677	18.404	30.641	26.040	1'50.762	184,3	15:25'21.170
6	35.985	18.282	30.490	25.844	1'50.601	184,0	15:27'11.771
7	35.825	18.166	30.639	25.865	1'50.495	184,0	15:29'02.266
8	35.770	18.491	30.709	25.734	1'50.704	182,4	15:30'52.970
9	35.832	18.199	30.608	25.845	1'50.484	184,0	15:32'43.454
10	35.745	18.488	30.469	25.758	1'50.460	183,1	15:34'33.914
11	35.677	18.232	30.515	25.890	1'50.314	183,1	15:36'24.228
12	35.535	18.181	30.425	25.597	1'49.738	183,7	15:38'13.966
13	35.721	18.017	30.300	25.667	1'49.705	188,8	15:40'03.671
14	35.586	18.331	30.485	25.827	1'50.229	182,4	15:41'53.900
Race Time 25'55.366							

19° 85.K. SABATUCCI (1'49.920)

Lap	Seg.1	Seg.2	Seg.3	Seg.4	Lap Time	km/h	Local Time
1		18.320	30.929	25.810	1'57.765	188,8	15:17'56.299
2	36.228	18.082	30.709	25.711	1'50.730	184,9	15:19'47.029
3	35.741	18.269	30.690	25.614	1'50.314	185,9	15:21'37.343
4	35.466	18.318	30.417	25.927	1'50.128	183,4	15:23'27.471
5	35.739	18.207	30.798	25.607	1'50.351	183,1	15:25'17.822

20° 58.I. IGLESIAS (1'49.996)

Lap	Seg.1	Seg.2	Seg.3	Seg.4	Lap Time	km/h	Local Time
1		18.401	31.143	26.419	1'58.488	184,6	15:17'57.022
2	36.735	18.069	31.048	25.901	1'51.753	188,8	15:19'48.775
3	36.853	18.204	30.792	25.563	1'51.412	186,9	15:21'40.187
4	35.543	18.075	30.540	25.890	1'50.048	184,6	15:23'30.235
5	35.985	18.150	30.733	26.166	1'51.034	187,2	15:25'21.269
6	35.962	18.251	30.561	25.822	1'50.596	185,6	15:27'11.865
7	35.927	18.094	30.585	25.881	1'50.487	185,9	15:29'02.352
8	35.785	18.195	30.693	26.015	1'50.688	185,2	15:30'53.040
9	35.827	18.244	30.673	25.867	1'50.611	184,9	15:32'43.651
10	35.643	18.172	30.492	26.039	1'50.346	184,9	15:34'33.997
11	35.764	18.147	30.543	25.625	1'50.079	186,5	15:36'24.076
12	35.885	18.093	30.424	25.610	1'50.012	184,6	15:38'14.088
13	35.452	18.259	30.342	25.943	1'49.996	183,7	15:40'04.084
14	35.727	18.088	30.724	25.477	1'50.016	187,5	15:41'54.100
Race Time 25'55.566							

21° 48.T. BRIANTI (1'50.317)

Lap	Seg.1	Seg.2	Seg.3	Seg.4	Lap Time	km/h	Local Time
1		18.116	31.336	26.101	1'58.779	190,5	15:17'57.313
2	36.373	18.052	30.807	25.546	1'50.778	190,8	15:19'48.091
3	36.163	17.967	30.812	25.766	1'50.708	189,5	15:21'38.799
4	36.037	18.148	30.565	25.782	1'50.532	188,8	15:23'29.331
5	35.824	18.179	30.538	25.776	1'50.317	188,5	15:25'19.648
6	36.129	18.012	31.092	25.510	1'50.743	192,5	15:27'10.391
7	36.025	18.132	30.581	25.639	1'50.377	187,5	15:29'00.768
8	35.821	18.108	30.762	25.808	1'50.499	185,2	15:30'51.267
9	35.825	18.144	30.901	25.784	1'50.654	185,2	15:32'41.921
10	35.801	18.179	30.671	25.813	1'50.464	184,0	15:34'32.385
11	35.780	18.124	30.739	25.817	1'50.460	185,9	15:36'22.845
12	35.915	18.254	30.758	25.691	1'50.618	183,7	15:38'13.463
13	35.742	18.208	30.645	25.792	1'50.387	183,4	15:40'03.850
14	35.912	17.940	30.632	25.955	1'50.439	186,9	15:41'54.289
Race Time 25'55.755							

22° 59.A. ZANCA (1'50.163)

Lap	Seg.1	Seg.2	Seg.3	Seg.4	Lap Time	km/h	Local Time
1		18.069	31.091	26.282	2'00.373	188,8	15:17'58.907
2	36.439	17.839	30.486	25.993	1'50.757	188,5	15:19'49.664
3	36.052	18.270	30.739	25.858	1'50.919	186,9	15:21'40.583
4	35.918	17.947	30.572	25.897	1'50.334	184,9	15:23'30.917
5	35.860	17.946	30.517	25.947	1'50.270	188,2	15:25'21.187
6	36.536	18.149	30.645	25.765	1'51.095	190,8	15:27'12.282
7	36.011	17.974	30.855	26.143	1'50.983	187,8	15:29'03.265
8	35.921	18.018	30.588	25.862	1'50.389	186,2	15:30'53.654
9	35.825	18.014	30.782	25.949	1'50.570	188,2	15:32'44.224
10	36.059	18.145	30.533	25.809	1'50.546	185,2	15:34'34.770
11	35.794	18.030	30.522	25.893	1'50.239	184,6	15:36'25.009
12	35.806	17.971	30.560	25.826	1'50.163	185,6	15:38'15.172
13	35.903	18.289	30.847	26.309	1'51.348	184,6	15:40'06.520
14	36.108	18.332	31.302	26.393	1'52.135	182,7	15:41'58.655
Race Time 26'00.121							

23° 52.O. KONIG (1'50.143)

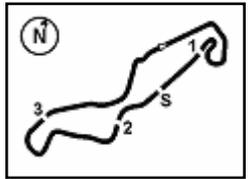
Lap	Seg.1	Seg.2	Seg.3	Seg.4	Lap Time	km/h	Local Time
-----	-------	-------	-------	-------	----------	------	------------

25/07/2021 P = Pits In/Out - C = Lap Time Cancelled

These data/results cannot be reproduced, stored and/or transmitted in whole or in part by any manner of electronic, mechanical, photocopying, recording, broadcasting or otherwise now known or herein after developed without the previous express consent by the copyright owner, except for reproduction in daily press and regular printed publications on sale to the public within 60 days of the event related to those data/results and always provided that copyright symbol appears together as follows below.

© DORNA WSBK ORGANIZATION Srl 2021





Prosecco DOC Dutch Round, 23-25 July 2021

Chronological Analysis Race 2

TT Circuit Assen 4.542 m

Start at 15:15'58.534

4 / 6

Lap	Seg.1	Seg.2	Seg.3	Seg.4	Lap Time	km/h	Local Time
1	18.234	30.940	25.896	2'00.125	186,5	15:17'58.659	13 36.031 18.377 30.702 26.114 1'51.224 181,8 15:40'22.005
2	36.233	18.051	30.680	25.582	1'50.546	190,1	15:19'49.205 14 35.795 18.491 30.629 25.868 1'50.783 180,0 15:42'12.788
3	36.324	18.220	30.718	25.427	1'50.689	185,6	15:21'39.894 Race Time 26'14.254
4	35.633	18.048	30.608	26.365	1'50.654	186,5	15:23'30.548
5	36.016	18.291	30.718	25.794	1'50.819	183,7	15:25'21.367
6	36.110	18.234	30.659	25.580	1'50.583	185,9	15:27'11.950
7	35.993	18.061	30.674	25.797	1'50.525	187,2	15:29'02.475
8	35.885	18.320	30.887	25.757	1'50.849	186,9	15:30'53.324
9	35.819	18.113	30.728	25.900	1'50.560	184,9	15:32'43.884
10	35.812	18.226	30.515	25.690	1'50.243	183,7	15:34'34.127
11	35.846	18.105	30.630	25.710	1'50.291	186,2	15:36'24.418
12	35.784	18.050	30.575	25.734	1'50.143	185,9	15:38'14.561
13	36.182	18.462	31.119	25.734	1'51.497	180,3	15:40'06.058
14	36.033	18.682	31.336	26.604	1'52.655	179,4	15:41'58.713
							Race Time 26'00.179

24° 23 S. MARKARIAN (1'50.595)							
Lap	Seg.1	Seg.2	Seg.3	Seg.4	Lap Time	km/h	Local Time
1		18.686	31.055	26.242	2'03.641	180,6	15:18'02.175
2	36.128	18.143	30.767	25.871	1'50.909	187,2	15:19'53.084
3	35.851	18.253	30.772	25.959	1'50.835	186,2	15:21'43.919
4	35.925	18.521	30.703	26.041	1'51.190	184,6	15:23'35.109
5	36.052	18.692	30.799	25.986	1'51.529	179,4	15:25'26.638
6	35.937	18.627	31.025	26.179	1'51.768	180,0	15:27'18.406
7	35.900	18.453	30.478	25.764	1'50.595	182,7	15:29'09.001
8	36.114	18.172	30.985	25.918	1'51.189	189,5	15:31'00.190
9	36.150	18.831	31.186	26.240	1'52.407	178,5	15:32'52.597
10	36.127	19.186	31.124	26.164	1'52.601	175,9	15:34'45.198
11	36.485	18.396	30.816	26.458	1'52.155	185,6	15:36'37.353
12	36.502	18.459	31.084	26.830	1'52.875	183,7	15:38'30.228
13	35.863	18.422	30.609	26.325	1'51.219	182,4	15:40'21.447
14	35.904	18.598	30.459	26.217	1'51.178	182,4	15:42'12.625
							Race Time 26'14.091

25° 10 U. ORRADRE (1'49.729)							
Lap	Seg.1	Seg.2	Seg.3	Seg.4	Lap Time	km/h	Local Time
1		17.893	30.882	25.667	1'57.376	189,1	15:17'55.910
2	35.933	17.802	30.422	25.572	1'49.729	189,8	15:19'45.639
3	35.781	17.910	30.430	25.770	1'49.891	189,5	15:21'35.530
4	35.781	17.916	30.645	25.608	1'49.950	189,5	15:23'25.480
5	36.190	17.761	30.613	25.640	1'50.204	189,1	15:25'15.684
6	35.923	18.181	31.153	25.519	1'50.776	184,9	15:27'06.460
7	35.934	17.964	30.633	25.615	1'50.146	190,5	15:28'56.606
8	35.620	18.105	30.595	25.958	1'50.278	186,9	15:30'46.884
9	36.303	18.127	30.509	26.733	1'51.672	189,8	15:32'38.556
10	36.114	17.756	30.817	25.695	1'50.382	191,5	15:34'28.938
11	53.924	18.321	30.551	25.854	2'08.650	187,2	15:36'37.588
12	35.976	18.617	31.228	26.579	1'52.400	179,1	15:38'29.988
13	35.792	18.539	30.808	26.222	1'51.361	180,3	15:40'21.349
14	35.752	18.473	30.656	26.451	1'51.332	180,0	15:42'12.681
							Race Time 26'14.147

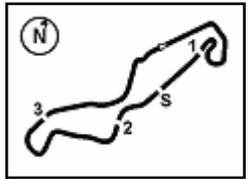
26° 5 T. SMITS (1'50.628)							
Lap	Seg.1	Seg.2	Seg.3	Seg.4	Lap Time	km/h	Local Time
1		18.447	31.150	25.996	2'00.612	184,0	15:17'59.146
2	37.004	18.673	31.012	26.036	1'52.725	180,9	15:19'51.871
3	36.243	18.506	30.887	25.962	1'51.598	180,6	15:21'43.469
4	36.081	18.887	30.810	26.073	1'51.851	179,7	15:23'35.320
5	36.169	18.461	30.851	25.943	1'51.424	183,4	15:25'26.744
6	36.427	18.235	31.292	25.832	1'51.786	185,9	15:27'18.530
7	36.256	18.257	30.530	25.585	1'50.628	184,0	15:29'09.158
8	36.285	18.171	30.838	26.241	1'51.535	184,6	15:31'00.693
9	36.308	18.282	31.339	26.453	1'52.382	186,5	15:32'53.075
10	36.837	18.213	31.292	26.499	1'52.841	185,9	15:34'45.916
11	36.890	18.247	30.865	26.416	1'52.418	186,5	15:36'38.334
12	36.407	18.520	31.072	26.448	1'52.447	184,3	15:38'30.781
							Race Time 26'15.982

27° 93 M. GAGGI (1'50.715)							
Lap	Seg.1	Seg.2	Seg.3	Seg.4	Lap Time	km/h	Local Time
1		18.374	31.496	25.977	2'00.500	193,5	15:17'59.034
2	36.433	18.227	30.768	25.745	1'51.173	188,2	15:19'50.207
3	36.063	18.362	30.760	25.796	1'50.981	183,4	15:21'41.188
4	35.986	18.590	30.889	26.539	1'52.004	182,7	15:23'33.192
5	36.086	18.253	30.757	25.731	1'50.827	184,9	15:25'24.019
6	36.081	18.298	31.096	26.127	1'51.602	184,6	15:27'15.621
7	36.317	19.021	31.065	26.223	1'52.626	179,4	15:29'08.247
8	36.575	18.422	31.574	25.937	1'52.508	186,9	15:31'00.755
9	36.449	18.382	31.334	26.244	1'52.409	186,9	15:32'53.164
10	36.339	18.543	31.232	26.452	1'52.566	184,9	15:34'45.730
11	36.504	18.375	31.077	26.290	1'52.246	184,9	15:36'37.976
12	36.508	18.442	30.908	26.779	1'52.637	184,3	15:38'30.613
13	36.881	18.336	30.692	26.070	1'51.979	183,4	15:40'22.592
14	36.013	18.415	30.582	25.705	1'50.715	184,6	15:42'13.307
							Race Time 26'14.773

28° 4 S. DOORNENBAL (1'51.031)							
Lap	Seg.1	Seg.2	Seg.3	Seg.4	Lap Time	km/h	Local Time
1		18.306	31.142	25.888	1'59.917	192,2	15:17'58.451
2	36.229	18.245	31.383	25.815	1'51.672	187,8	15:19'50.123
3	36.565	18.517	30.711	25.765	1'51.558	182,4	15:21'41.681
4	35.740	18.232	31.085	26.155	1'51.212	185,9	15:23'32.893
5	35.896	18.501	30.857	25.777	1'51.031	180,6	15:25'23.924
6	35.832	18.190	31.212	26.117	1'51.351	185,2	15:27'15.275
7	38.066	18.409	31.046	26.041	1'53.562	183,1	15:29'08.837
8	36.211	18.354	30.965	26.218	1'51.748	187,5	15:31'00.585
9	36.217	18.252	31.416	26.482	1'52.367	186,9	15:32'52.952
10	35.874	18.927	31.214	26.408	1'52.423	178,5	15:34'45.375
11	36.048	18.721	31.192	26.075	1'52.036	179,1	15:36'37.411
12	36.554	18.681	30.901	27.158	1'53.294	182,4	15:38'30.705
13	36.373	18.403	30.661	26.074	1'51.511	186,5	15:40'22.216
14	36.104	18.413	30.724	26.166	1'51.407	180,3	15:42'13.623
							Race Time 26'15.089

29° 81 T. MOLENAAR (1'50.797)							
Lap	Seg.1	Seg.2	Seg.3	Seg.4	Lap Time	km/h	Local Time
1		18.507	30.989	25.969	1'59.722	184,9	15:17'58.256
2	35.981	18.166	30.751	25.899	1'50.797	186,5	15:19'49.053
3	36.239	18.311	30.767	26.077	1'51.394	184,0	15:21'40.447
4	35.923	18.392	30.853	25.968	1'51.136	182,4	15:23'31.583
5	36.101	18.432	31.126	26.014	1'51.673	182,1	15:25'23.256
6	36.177	18.511	31.173	26.419	1'52.280	181,2	15:27'15.536
7	36.885	18.358	31.028	26.174	1'52.445	186,2	15:29'07.981
8	36.658	18.402	31.116	26.217	1'52.393	183,4	15:31'00.374
9	36.225	18.512	31.187	26.815	1'52.739	185,9	15:32'53.113
10	36.081	18.479	31.208	26.742	1'52.510	185,6	15:34'45.623
11	36.361	18.263	31.197	26.375	1'52.196	185,2	15:36'37.819
12	36.332	18.339	31.005	27.165	1'52.841	186,9	15:38'30.660
13	36.462	18.424	30.751	26.167	1'51.804	183,1	15:40'22.464
14	36.574	18.264	30.885	26.329	1'52.052	185,6	15:42'14.516
							Race Time 26'15.982

30° 97 F. PALAZZI (1'50.599)							
Lap	Seg.1	Seg.2	Seg.3	Seg.4	Lap Time	km/h	Local Time
1		18.111	31.009	26.606	2'00.135	189,5	15:17'58.669
2	36.481	18.319					



Prosecco DOC Dutch Round, 23-25 July 2021

Chronological Analysis Race 2

TT Circuit Assen 4.542 m

Start at 15:15'58.534

5 / 6

8	36.086	18.644	30.967	26.383	1'52.080	179,1	15:31'00.116
9	37.344	18.205	31.357	26.413	1'53.319	187,5	15:32'53.435
10	36.677	18.280	31.392	26.433	1'52.782	189,1	15:34'46.217
11	36.694	18.722	30.988	26.133	1'52.537	185,9	15:36'38.754
12	36.184	18.207	31.055	26.695	1'52.141	190,1	15:38'30.895
13	36.665	18.567	30.899	25.892	1'52.023	182,7	15:40'22.918
14	36.298	18.321	31.049	25.980	1'51.648	188,5	15:42'14.566

3	36.785	18.677	31.543	26.724	1'53.729	185,2	15:21'48.256
4	36.688	19.097	31.774	26.992	1'54.551	176,8	15:23'42.807
5	36.718	18.934	31.455	27.050	1'54.157	177,6	15:25'36.964
6	36.450	18.799	31.398	26.697	1'53.344	178,5	15:27'30.308
7	36.774	18.804	31.221	26.811	1'53.610	177,6	15:29'23.918
8	36.654	18.994	31.428	26.758	1'53.834	176,5	15:31'17.752
9	36.565	19.070	31.396	26.881	1'53.912	175,0	15:33'11.664
10	36.622	19.144	31.407	26.834	1'54.007	173,9	15:35'05.671
11	36.603	19.111	31.265	26.733	1'53.712	174,2	15:36'59.383
12	36.553	18.986	31.276	26.863	1'53.678	176,5	15:38'53.061
13	36.654	19.270	31.328	27.165	1'54.417	175,6	15:40'47.478
14	36.435	18.918	31.428	26.875	1'53.656	177,0	15:42'41.134

Race Time 26'16.032

Race Time 26'42.600

31° 43 H. KHOURI (1'50.858)							
Lap	Seg.1	Seg.2	Seg.3	Seg.4	Lap Time	km/h	Local Time
1		19.019	31.013	26.025	2'11.689	177,3	15:18'10.223
2	35.970	18.534	30.846	26.038	1'51.388	180,0	15:20'01.611
3	35.945	18.511	30.923	26.085	1'51.464	180,9	15:21'53.075
4	35.872	18.474	31.027	25.952	1'51.325	183,1	15:23'44.400
5	35.768	18.460	30.948	25.851	1'51.027	186,2	15:25'35.427
6	35.953	18.507	30.932	26.164	1'51.556	180,9	15:27'26.983
7	36.139	18.487	30.911	25.980	1'51.517	180,6	15:29'18.500
8	35.972	18.554	30.871	26.010	1'51.407	180,3	15:31'09.907
9	35.990	18.476	31.000	25.999	1'51.465	181,2	15:33'01.372
10	36.038	18.640	31.026	26.043	1'51.747	180,0	15:34'53.119
11	36.201	18.498	30.773	26.023	1'51.495	180,9	15:36'44.614
12	36.036	18.614	30.889	26.103	1'51.642	180,6	15:38'36.256
13	35.876	18.378	30.694	25.910	1'50.858	181,8	15:40'27.114
14	35.979	18.436	30.668	26.108	1'51.191	181,5	15:42'18.305

Race Time 26'19.771

35° 14 J. MCMANUS (1'52.981)							
Lap	Seg.1	Seg.2	Seg.3	Seg.4	Lap Time	km/h	Local Time
1					2'00.948	188,5	15:17'59.482
2	36.735	18.456	31.565	26.270	1'53.026	183,1	15:19'52.508
3	36.936	18.449	31.332	26.264	1'52.981	182,1	15:21'45.489
4	36.714	18.780	31.611	26.688	1'53.793	180,0	15:23'39.282
5	36.606	18.882	31.859	26.662	1'54.009	179,1	15:25'33.291
6	36.572	19.076	31.828	26.774	1'54.250	178,5	15:27'27.541
7	36.395	18.560	31.447	26.673	1'53.075	181,8	15:29'20.616
8	36.705	18.841	31.568	26.757	1'53.871	178,5	15:31'14.487
9	36.776	18.895	31.794	26.769	1'54.234	179,1	15:33'08.721
10	36.632	19.001	31.831	27.092	1'54.556	177,6	15:35'03.277
11	36.825	19.022	31.922	26.686	1'54.455	177,9	15:36'57.732
12	36.852	19.104	31.993	26.917	1'54.866	177,6	15:38'52.598
13	37.823	18.924	31.570	26.742	1'55.059	179,7	15:40'47.657
14	36.818	18.569	31.391	29.798	1'56.576	181,2	15:42'44.233

Race Time 26'45.699

32° 54 B. SOFUOGLU (1'49.503)							
Lap	Seg.1	Seg.2	Seg.3	Seg.4	Lap Time	km/h	Local Time
1		18.002	30.905	25.310	1'56.762	184,9	15:17'55.296
2	36.018	17.827	30.218	25.763	1'49.826	190,8	15:19'45.122
3	35.654	18.135	30.463	25.251	1'49.503	183,1	15:21'34.625
4	35.764	17.914	30.423	25.987	1'50.088	188,5	15:23'24.713
5	36.003	17.943	30.707	26.150	1'50.803	187,2	15:25'15.516
6	35.725	18.072	30.844	25.911	1'50.552	183,7	15:27'06.068
7	36.073	18.083	30.920	25.668	1'50.744	184,9	15:28'56.812
8	35.797	17.950	30.735	25.653	1'50.135	189,5	15:30'46.947
9	36.082	18.398	30.489	25.575	1'50.544	184,9	15:32'37.491
10	35.893	18.222	30.578	26.556	1'51.249	181,2	15:34'28.740
11	47.294	19.216	34.114	28.529	2'09.153	174,8	15:36'37.893
12	38.373	26.685	31.868	26.399	2'03.325	124,7	15:38'41.218
13	38.331	24.343	31.662	26.502	2'00.838	130,3	15:40'42.056
14	38.085	18.906	31.589	26.498	1'55.078	175,9	15:42'37.134

Race Time 26'38.600

36° 70 M. DUARTE (1'53.747)							
Lap	Seg.1	Seg.2	Seg.3	Seg.4	Lap Time	km/h	Local Time
1					2'04.156	183,1	15:18'02.690
2	36.956	19.057	31.561	26.684	1'54.258	178,8	15:19'56.948
3	36.700	19.217	31.765	26.770	1'54.452	177,6	15:21'51.400
4	36.795	19.315	31.574	26.748	1'54.432	176,2	15:23'45.832
5	36.609	19.073	31.478	26.706	1'53.866	177,9	15:25'39.698
6	36.442	19.098	31.601	26.837	1'53.978	177,0	15:27'33.676
7	36.570	19.095	31.589	26.493	1'53.747	177,3	15:29'27.423
8	36.432	19.075	31.607	26.859	1'53.973	177,0	15:31'21.396
9	36.690	19.173	31.956	26.921	1'54.740	176,5	15:33'16.136
10	36.617	19.250	31.576	26.732	1'54.175	175,6	15:35'10.311
11	36.825	19.332	31.705	26.977	1'54.839	174,8	15:37'05.150
12	36.968	19.327	31.768	26.822	1'54.885	174,8	15:39'00.035
13	36.943	19.329	31.692	27.279	1'55.243	175,9	15:40'55.278
14	37.870	20.027	32.387	28.089	1'58.373	170,3	15:42'53.651

Race Time 26'55.117

33° 18 I. OFFER (1'53.254)							
Lap	Seg.1	Seg.2	Seg.3	Seg.4	Lap Time	km/h	Local Time
1		18.681	31.281	26.642	2'02.393	181,2	15:18'00.927
2	37.213	18.485	31.167	26.856	1'53.721	182,4	15:19'54.648
3	36.477	19.007	31.448	26.938	1'53.870	180,0	15:21'48.518
4	36.720	18.957	31.553	26.812	1'54.042	181,8	15:23'42.560
5	36.840	19.228	31.573	26.393	1'54.034	175,0	15:25'36.594
6	36.423	19.030	31.494	26.585	1'53.532	175,3	15:27'30.126
7	36.804	19.136	31.385	26.594	1'53.919	173,9	15:29'24.045
8	36.931	18.843	31.549	26.675	1'53.998	178,2	15:31'18.043
9	36.696	18.818	31.433	26.645	1'53.592	179,4	15:33'11.635
10	37.163	18.800	31.681	26.599	1'54.243	177,3	15:35'05.878
11	36.819	18.807	31.224	26.781	1'53.631	177,3	15:36'59.509
12	36.995	18.734	31.092	26.433	1'53.254	178,5	15:38'52.763
13	36.972	19.260	31.574	26.639	1'54.445	178,8	15:40'47.208
14	36.629	18.935	31.342	26.970	1'53.876	176,5	15:42'41.084

Race Time 26'42.550

37° 55 A. FRAPPOLA (1'51.056)							
Lap	Seg.1	Seg.2	Seg.3	Seg.4	Lap Time	km/h	Local Time
1					2'02.004	180,6	15:18'00.538
2	36.113	18.547	31.284	26.222	1'52.166	180,9	15:19'52.704
3	35.987	18.550	30.872	26.071	1'51.480	180,3	15:21'44.184
4	35.818	18.589	30.812	26.266	1'51.485	180,9	15:23'35.669
5	35.936	18.442	31.058	25.874	1'51.310	183,4	15:25'26.979
6	35.989	18.437	30.994	25.927	1'51.347	180,0	15:27'18.326
7	36.569	18.189	30.633	25.665	1'51.056	184,9	15:29'09.382
8	36.238	18.265	31.116	25.971	1'51.590	183,7	15:31'00.972
9	36.614	18.351	31.282	26.096	1'52.343	184,6	15:32'53.315
10	36.373	18.338	31.192	26.875	1'52.778	183,7	15:34'46.093
11	36.495	18.800	30.711	26.024	1'52.030	181,2	15:36'38.123
12	36.499	18.303	30.706	26.635	1'52.143	183,1	15:38'30.266
13	36.097	18.730	30.960	26.174	1'51.961	178,8	15:40'22.227
14	35.969	18.557	1'10.456	29.756	2'34.738	178,2	15:42'56.965

25/07/2021

P = Pits In/Out - C = Lap Time Cancelled

These data/results cannot be reproduced, stored and/or transmitted in whole or in part by any manner of electronic, mechanical, photocopying, recording, broadcasting or otherwise now known or herein after developed without the previous express consent by the copyright owner, except for reproduction in daily press and regular printed publications on sale to the public within 60 days of the event related to those data/results and always provided that copyright symbol appears together as follows below.

© DORNA WSBK ORGANIZATION Srl 2021

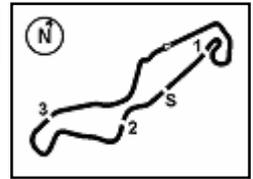


Official Fuel Supplier

FKR PERGOIA TIMING

Official Tyre Supplier

Official Timekeeper



TT Circuit Assen 4.542 m

Prosecco DOC Dutch Round, 23-25 July 2021 Chronological Analysis Race 2

Start at 15:15'58.534

Race Time 26'58.431

RET 73 J. PEREZ GONZALEZ (1'50.264)							
Lap	Seg.1	Seg.2	Seg.3	Seg.4	Lap Time	km/h	Local Time
1		18.254	31.120	25.853	1'58.976	184,9	15:17'57.510
2	36.074	17.988	30.638	25.609	1'50.309	189,5	15:19'47.819
3	35.963	17.953	30.679	25.824	1'50.419	184,9	15:21'38.238
4	35.701	18.313	30.528	25.722	1'50.264	181,2	15:23'28.502
5	35.685	18.193	30.612	25.848	1'50.338	182,4	15:25'18.840
6	35.954	18.359	30.759	25.818	1'50.890	181,2	15:27'09.730
Race Time 11'11.196							

RET 15 A. COPPOLA (1'53.532)							
Lap	Seg.1	Seg.2	Seg.3	Seg.4	Lap Time	km/h	Local Time
1		20.987	32.056	26.787	2'48.892	164,1	15:18'47.426
2	36.681	19.239	31.348	26.508	1'53.776	172,5	15:20'41.202
3	36.595	19.196	31.346	26.545	1'53.682	173,1	15:22'34.884
4	36.538	19.251	31.229	26.592	1'53.610	172,5	15:24'28.494
5	36.514	19.115	31.331	26.572	1'53.532	173,4	15:26'22.026
6	39.405	19.941	33.493	44.817	2'17.656P	167,4	15:28'39.682
Race Time 12'41.148							

RET 44 C. STANGE (1'49.654)							
Lap	Seg.1	Seg.2	Seg.3	Seg.4	Lap Time	km/h	Local Time
1		18.061	31.199	25.979	1'58.349	189,5	15:17'56.883
2	36.065	17.831	30.647	25.807	1'50.350	188,5	15:19'47.233
3	35.648	17.898	30.432	25.676	1'49.654	191,2	15:21'36.887
Race Time 5'38.353							

RET 21 V. PEREZ SELFA (1'50.394)							
Lap	Seg.1	Seg.2	Seg.3	Seg.4	Lap Time	km/h	Local Time
1		18.147	31.197	25.811	1'58.514	189,1	15:17'57.048
2	36.233	18.244	30.501	25.416	1'50.394	186,5	15:19'47.442
3	36.670	17.971	30.617	25.858	1'51.116	190,8	15:21'38.558
Race Time 5'40.024							

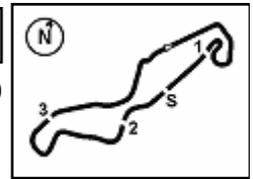
RET 77 R. BIJMAN							
Lap	Seg.1	Seg.2	Seg.3	Seg.4	Lap Time	km/h	Local Time
1		18.017	31.499	26.157	1'59.670	189,5	15:17'58.204
Race Time 1'59.670							

25/07/2021 P = Pits In/Out - C = Lap Time Cancelled

These data/results cannot be reproduced, stored and/or transmitted in whole or in part by any manner of electronic, mechanical, photocopying, recording, broadcasting or otherwise now known or herein after developed without the previous express consent by the copyright owner, except for reproduction in daily press and regular printed publications on sale to the public within 60 days of the event related to those data/results and always provided that copyright symbol appears together as follows below.

© DORNA WSBK ORGANIZATION Srl 2021





Prosecco DOC Dutch Round, 23-25 July 2021 Team Standings

	May 23 ARAGON	June 13 MISANO	July 25 ASSEN	September 5 MOST	September 5 MAGNY-COURS	September 19 BARCELONA	September 26 JEREZ	October 3 PORTIMAO	
19 SMW Racing				2	(-190)				
IGLESIAS Inigo	2	2							
20 Team Trasimeno				2	(-190)				
COPPOLA Alfonso	2		2						
21 OUTDO TPR Team Pedercini Racing				1	(-191)				
GIMBERT Johan	1		1						

25/07/2021

These data/results cannot be reproduced, stored and/or transmitted in whole or in part by any manner of electronic, mechanical, photocopying, recording, broadcasting or otherwise now known or herein after developed without the previous express consent by the copyright owner, except for reproduction in daily press and regular printed publications on sale to the public within 60 days of the event related to those data/results and always provided that copyright symbol appears together as follows below.

© DORNA WSBK ORGANIZATION Srl 2021



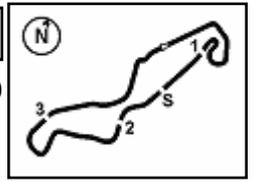
Official Fuel Supplier



PIRELLI
Official Tyre Supplier



Official Timekeeper



Prosecco DOC Dutch Round, 23-25 July 2021 Race Winner

	2018	2019	2020	2021
01 Aragon	Meuffels K. (NED) KTM	Gonzalez M. (ESP) KAW	RC1: Buis J. (NED) KAW RC2: Buis J. (NED) KAW	RC1: Huertas A. (ESP) KAW RC2: Booth-Amos T. (GBR) KAW
02 Misano	Bastianelli M. (ITA) KAW	Carrasco A. (ESP) KAW		RC1: Huertas A. (ESP) KAW RC2: Carrasco A. (ESP) KAW
03 Assen	Grunwald L. (GER) KTM	Gonzalez M. (ESP) KAW		RC1: Huertas A. (ESP) KAW RC2: Booth-Amos T. (GBR) KAW
04 Most				
05 Magny-Cours	Valle D. (ESP) YAM	Carrasco A. (ESP) KAW	RC1: Buis J. (NED) KAW RC2: Garcia M. (ESP) KAW	
06 Barcelona			RC1: Booth-Amos T. (GBR) KAW RC2: Okaya Y. (JPN) KAW	
07 Jerez		RC1: Garcia M. (ESP) KAW RC2: Gonzalez M. (ESP) KAW	RC1: Orradre U. (ESP) YAM RC2: Sofuoglu B. (TUR) YAM	
08 Portimao	Deroue S. (NED) KAW	Deroue S. (NED) KAW	RC1: Carrasco A. (ESP) KAW RC2: Deroue S. (NED) KAW	

2021

- 3 A. Huertas
- 2 T. Booth-Amos
- 1 A. Carrasco

ALL TIMES

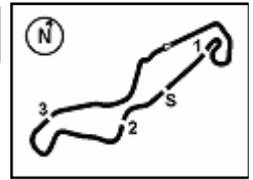
- 7 A. Carrasco
- 6 S. Deroue
- 4 J. Buis
- 4 M. Garcia
- 3 T. Booth-Amos
- 3 M. Gonzalez
- 3 A. Huertas
- 3 M. Perez
- 2 G. Hendra Pratama
- 2 K. Meuffels
- 2 B. Sofuoglu
- 1 M. Bastianelli
- 1 A. Coppola
- 1 L. Grunwald
- 1 Y. Okaya
- 1 U. Orradre
- 1 K. Sabatucci
- 1 D. Valle

25/07/2021

These data/results cannot be reproduced, stored and/or transmitted in whole or in part by any manner of electronic, mechanical, photocopying, recording, broadcasting or otherwise now known or herein after developed without the previous express consent by the copyright owner, except for reproduction in daily press and regular printed publications on sale to the public within 60 days of the event related to those data/results and always provided that copyright symbol appears together as follows below.

© DORNA WSBK ORGANIZATION Srl 2021





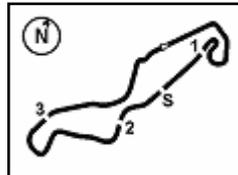
TT Circuit Assen 4.542 m

Prosecco DOC Dutch Round, 23-25 July 2021
Pirelli Best Lap Award

	Points	Points From First	Points From Previous	May 23	June 13	July 25	September 5	September 5	September 19	September 26	October 3							
				ARAGON	MISANO	ASSEN	MOST	MAGNY-COURS	BARCELONA	JEREZ	PORTIMAO							
1 KAWAKAMI Meikon (BRA)	2			1		1												
2 CARRASCO Ana (ESP)	2 0			1	1													
3 MEUFFELS Koen (NED)	1 1 1					1												
4 ORRADRE Unai (ESP)	1 1 0				1													

25/07/2021 First Line: Championship Standings - Second Line: Ranking Progression
 These data/results cannot be reproduced, stored and/or transmitted in whole or in part by any manner of electronic, mechanical, photocopying, recording, broadcasting or otherwise now known or herein after developed without the previous express consent by the copyright owner, except for reproduction in daily press and regular printed publications on sale to the public within 60 days of the event related to those data/results and always provided that copyright symbol appears together as follows below.
 © DORNA WSBK ORGANIZATION Srl 2021





Prosecco DOC Dutch Round, 23-25 July 2021

Rider's Performance

TT Circuit Assen 4.542 m

Points	Points From First	Points From Previous	May 23	June 13	July 25	September 5	September 5	September 19	September 26	October 3						
			ARAGON	MISANO	ASSEN	MOST	MAGNY-COURS	BARCELONA	JEREZ	PORTIMAO	G 1 2	G 1 2	G 1 2	G 1 2	G 1 2	G 1 2
1 HUERTAS	108		2 1 3	6 1 10	3 1 5											
2 BOOTH-AMOS	90	18	4 2 1	7 2 17	5 Rt 1											
3 DI SORA	64	44	26	7 5 8	19 Rt 3	15 4 3										
4 OKAYA	52	56	12	11 3 4	13 4 Rt	7 Rt 6										
5 BUIS	52	56	0	8 6 12	21 28 7	2 3 4										
6 DE CANCELLIS	49	59	3	17 12 7	4 3 Rt	9 Rt 2										
7 MEUFFELS	44	64	5	16 8 Rt	5 11 12	11 2 9										
8 CARRASCO	43	65	1	13 11 5	14 15 1	13 Rt 15										
9 KAWAKAMI	43	65	0	6 27 10	20 5 2	12 Rt 10										
10 ORRADRE	39	69	4	3 4 2	12 Rt 22	10 10 25										
11 KAWAKAMI	32	76	7	1 7 6	8 12 Rt	4 9 14										
12 LOUREIRO	31	77	1	21 15 11	10 16 5	17 7 11										
13 STEEMAN	25	83	6	29 26 18	9 14 9	1 8 8										
14 SOFUOGLU	21	87	4	14 Rt Rt	1 Rt 6	8 5 32										
15 IERACI	21	87	0	9 10 9	18 8 Rt	18 Rt										
16 GENNAI	19	89	2	27 18 21	30 6 24	16 Rt 7										
17 MASTROLUCA	17	91	2	31 16 22	11 Rt 4	14 Rt 12										
18 KONIG	11	97	6	19 38 29	35 24 8	29 13 23										
19 KHOURI	11	97	0	15 9 28	26	31 12 31										
20 SABATUCCI	10	98	1	34 22 Rt	36 21 Rt	22 6 19										
21 PALAZZI	10	98	0	30 25 19	29 9 13	33 Rt 30										
22 PEREZ SELFA	9	99	1	21 Rt	3 7 Rt	23 Rt Rt										
23 PEREZ GONZALEZ	8	100	1	22 19 13	2 Rt 11	32 Rt Rt										
24 GARCIA	7	101	1	12 13 15	16 13 Rt											
25 RODRIGUEZ NUNE	6	102	1	10 Rt Rt	27 10 Rt	6 26 17										
26 CARRION	5	103	1		24 27 Rt	20 11 16										
27 SVOBODA	3	105	2	33 30 20	31 Rt 19	25 Rt 13										
28 COPPOLA	2	106	1		33 Rt	27 14 Rt										
29 BRIANTI	2	106	0	18 Rt 25	17 17 14	21 Rt 21										
30 MILLAN GOMEZ	2	106	0	26 20 14												
31 IGLESIAS	2	106	0	5 14 16	22 18 Rt	19 Rt 20										
32 GIMBERT	1	107	1	35 28 26	37 23 Rt	30 15 18										
33 BIJMAN	1	107	0	25 23 17	25 20 15	24 Rt Rt										

SP = Superpole - 1 = Race 1 - 2 = Race 2

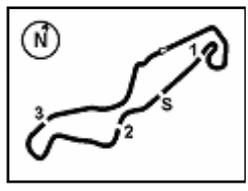
Ns = Did Not Start - Rt = Retired - Ex = Excluded

25/07/2021

These data/results cannot be reproduced, stored and/or transmitted in whole or in part by any manner of electronic, mechanical, photocopying, recording, broadcasting or otherwise now known or herein after developed without the previous express consent by the copyright owner, except for reproduction in daily press and regular printed publications on sale to the public within 60 days of the event related to those data/results and always provided that copyright symbol appears together as follows below.

© DORNA WSBK ORGANIZATION Srl 2021





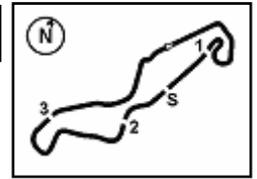
Prosecco DOC Dutch Round, 23-25 July 2021
Manufacturers Standings

TT Circuit Assen 4.542 m

	Points	Points From First	Points From Previous	May 23		June 13		July 25		September 5	September 5	September 19	September 26	October 3					
				ARAGON	ARAGON	MISANO	MISANO	ASSEN	ASSEN	MOST	MAGNY-COURS	BARCELONA	JEREZ	PORTIMAO					
1 KAWASAKI	150			25 1	25 1	25 1	25 1	25 1	25 1										
2 YAMAHA	84	66		13 2	20 2	11 2	20 2	11 2	9 2										
3 KTM	25	125	59			2 3	7 3	8 3	8 3										

25/07/2021 First Line: Championship Standings - Second Line: Ranking Progression
 These data/results cannot be reproduced, stored and/or transmitted in whole or in part by any manner of electronic, mechanical, photocopying, recording, broadcasting or otherwise now known or herein after developed without the previous express consent by the copyright owner, except for reproduction in daily press and regular printed publications on sale to the public within 60 days of the event related to those data/results and always provided that copyright symbol appears together as follows below.
 © DORNA WSBK ORGANIZATION Srl 2021



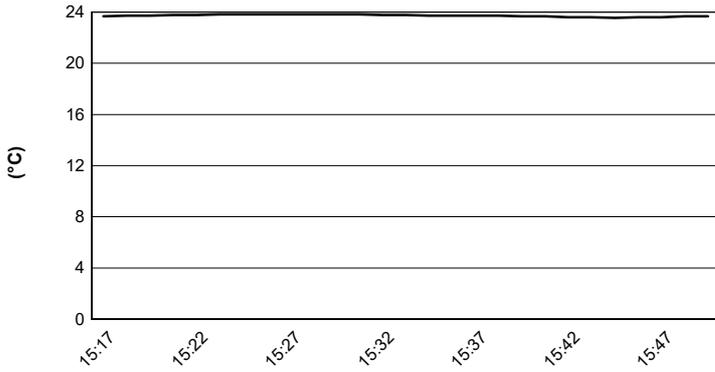


Prosecco DOC Dutch Round, 23-25 July 2021

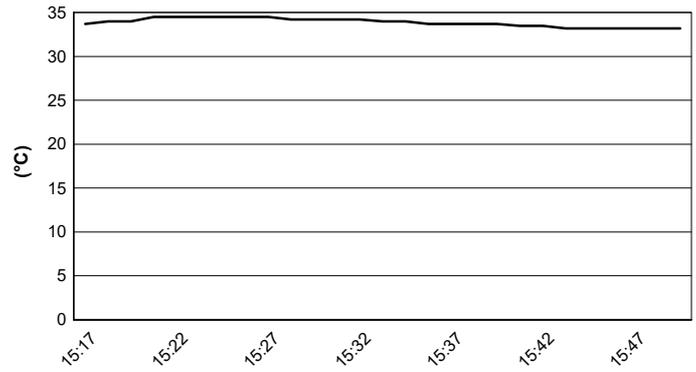
Weather Report Race 2

Session started 15:16 - Session ended 15:50


Air Temperature



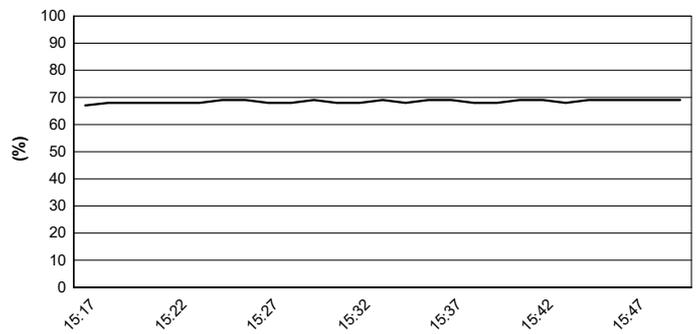
Track Temperature



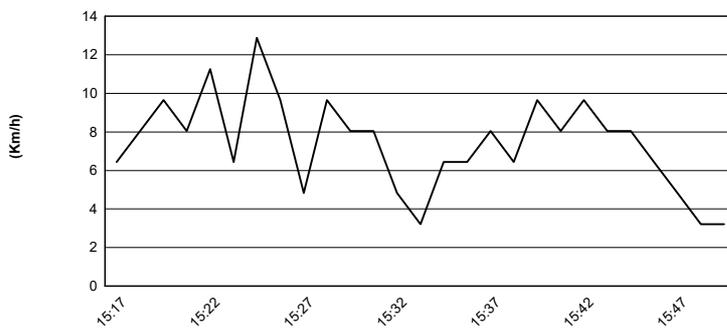
Air Pressure



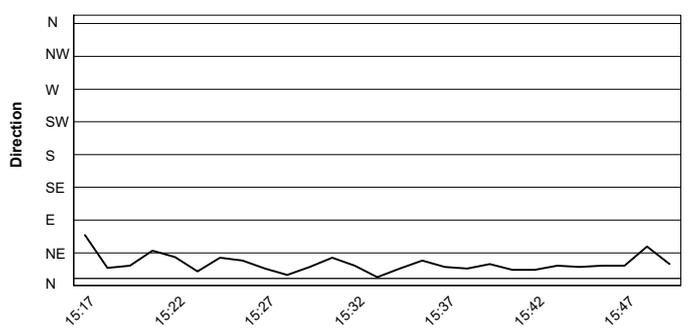
Humidity



Wind Speed



Wind Direction



25/07/2021

These data/results cannot be reproduced, stored and/or transmitted in whole or in part by any manner of electronic, mechanical, photocopying, recording, broadcasting or otherwise now known or herein after developed without the previous express consent by the copyright owner, except for reproduction in daily press and regular printed publications on sale to the public within 60 days of the event related to those data/results and always provided that copyright symbol appears together as follows below.

© DORNA WSBK ORGANIZATION Srl 2021



Official Fuel Supplier

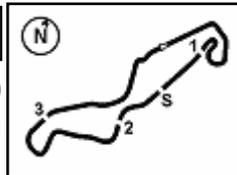


FICR PERUGIA TIMING

Official Tyre Supplier



Official Timekeeper



Prosecco DOC Dutch Round, 23-25 July 2021

Best Laps & Speeds

1 / 2

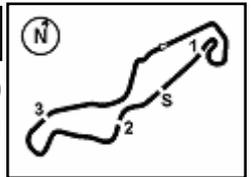
No.	Rider Bike	Nat	Best Lap		FP1		FP2		SP		RC1		RC2	
			LL	SPD	LL	SPD	LL	SPD	LL	SPD	LL	SPD	LL	SPD
1	72 V. STEEMAN KTM RC 390 R	NED	1'48.710	62 194,2	1'49.527	11 189,8	1'48.710	13 193,2	1'48.767	10 194,2	1'49.874	14 193,5	1'50.087	14 187,8
2	1 J. BUIS Kawasaki Ninja 400	NED	1'48.937	59 197,8	1'49.442	8 191,1	1'49.570	13 196,0	1'48.937	10 195,3	1'50.162	14 197,8	1'49.806	14 189,4
3	54 B. SOFUOGLU Yamaha YZF-R3	TUR	1'48.994	64 194,9	1'49.961	12 186,2	1'48.994	14 193,5	1'49.421	10 194,9	1'49.963	14 193,5	1'49.503	14 190,8
4	99 A. HUERTAS Kawasaki Ninja 400	ESP	1'49.024	67 198,5	1'49.656	15 189,8	1'49.419	14 197,0	1'49.024	10 198,5	1'49.728	14 193,9	1'49.657	14 190,1
5	17 K. MEUFFELS Kawasaki Ninja 400	NED	1'49.055	58 200,0	1'50.511	7 193,2	1'49.115	13 196,3	1'49.593	10 197,8	1'49.888	14 200,0	1'49.055	14 192,5
6	87 T. KAWAKAMI Yamaha YZF-R3	BRA	1'49.116	62 195,3	1'51.347	10 190,4	1'49.928	14 194,6	1'49.116	10 195,3	1'49.874	14 195,3	1'49.649	14 189,8
7	69 T. BOOTH-AMOS Kawasaki Ninja 400	GBR	1'49.135	63 194,9	1'49.503	14 190,8	1'49.223	13 194,9	1'49.135	9 188,4	1'50.050	13 194,9	1'49.660	14 191,1
8	11 A. CARRASCO Kawasaki Ninja 400	ESP	1'49.152	52 195,6	1'50.052	12 195,6	1'49.152	13 193,9	1'49.733	10 188,8	1'50.083	3 195,3	1'49.866	14 193,5
9	19 V. RODRIGUEZ NUNEZ Kawasaki Ninja 400	ESP	1'49.264	55 196,3	1'50.105	13 192,5	1'49.421	4 196,3	1'49.264	10 193,5	1'53.096	14 190,1	1'49.798	14 192,5
10	46 S. DI SORA Kawasaki Ninja 400	FRA	1'49.279	62 195,6	1'49.279	12 189,4	1'49.542	13 195,6	1'49.829	9 188,8	1'50.080	14 194,9	1'49.623	14 189,4
11	8 B. IERACI Yamaha YZF-R3	ITA	1'49.314	37 195,6	1'50.588	11 189,4	1'49.314	13 195,6	1'50.052	9 192,8	1'50.612	4 191,4		
12	10 U. ORRADRE Yamaha YZF-R3	ESP	1'49.386	65 197,8	1'49.399	15 197,8	1'49.386	12 196,0	1'49.575	10 195,6	1'49.698	14 197,8	1'49.729	14 191,4
13	61 Y. OKAYA Kawasaki Ninja 400	JPN	1'49.418	61 197,4	1'49.496	13 195,3	1'49.471	13 197,4	1'49.418	10 194,6	1'49.673	11 196,0	1'49.773	14 192,1
14	53 P. SVOBODA Yamaha YZF-R3	CZE	1'49.423	40 194,9	1'50.928	11 194,9	1'50.300	6 190,8	1'50.498	9 184,3			1'49.423	14 191,1
15	26 M. GENNAI Yamaha YZF-R3	ITA	1'49.481	51 194,2	1'52.626	14 192,1	1'49.625	13 193,9	1'49.943	10 194,2			1'49.481	14 191,1
16	2 A. CARRION Kawasaki Ninja 400	ESP	1'49.508	56 194,6	1'50.642	13 191,1	1'50.740	5 192,5	1'50.207	10 194,6	1'49.981	14 194,6	1'49.508	14 189,4
17	20 D. LOUREIRO Kawasaki Ninja 400	RSA	1'49.513	65 196,7	1'50.037	14 191,1	1'51.637	13 190,1	1'50.036	10 193,2	1'49.840	14 196,7	1'49.513	14 188,8
18	83 M. KAWAKAMI Yamaha YZF-R3	BRA	1'49.542	62 192,1	1'50.053	13 192,1	1'49.758	15 191,1	1'49.680	10 191,4	1'49.542	10 191,8	1'50.013	14 189,4
19	52 O. KONIG Kawasaki Ninja 400	CZE	1'49.560	63 194,6	1'49.951	14 188,4	1'49.560	13 194,6	1'50.643	8 190,8	1'50.897	14 192,5	1'50.143	14 190,1
20	64 H. DE CANCELLIS Kawasaki Ninja 400	FRA	1'49.565	63 195,6	1'49.711	13 192,5	1'49.565	14 194,2	1'49.573	9 192,8	1'49.987	13 195,6	1'49.632	14 189,4
21	44 C. STANGE Kawasaki Ninja 400	GER	1'49.654	37 194,2	1'50.088	13 194,2	1'51.114	13 189,1	1'50.529	8 188,4			1'49.654	3 191,1
22	7 J. GIMBERT Kawasaki Ninja 400	FRA	1'49.705	63 193,9	1'50.465	12 192,5	1'49.819	13 192,8	1'50.669	10 193,9	1'50.605	14 192,5	1'49.705	14 188,8
23	58 I. IGLESIAS Kawasaki Ninja 400	ESP	1'49.766	57 194,6	1'49.914	13 192,5	1'49.935	12 194,6	1'50.207	10 193,9	1'49.766	8 193,5	1'49.996	14 188,8
24	80 G. MASTROLUCA Yamaha YZF-R3	ITA	1'49.781	54 195,3	1'51.385	14 192,1	1'50.240	13 193,9	1'49.781	9 194,9	1'50.264	4 195,3	1'49.808	14 189,4
25	85 K. SABATUCCI Yamaha YZF-R3	ITA	1'49.849	61 194,6	1'51.526	13 189,8	1'49.849	12 191,4	1'50.245	8 194,6	1'49.887	14 194,6	1'49.920	14 190,1

25/07/2021

These data/results cannot be reproduced, stored and/or transmitted in whole or in part by any manner of electronic, mechanical, photocopying, recording, broadcasting or otherwise now known or herein after developed without the previous express consent by the copyright owner, except for reproduction in daily press and regular printed publications on sale to the public within 60 days of the event related to those data/results and always provided that copyright symbol appears together as follows below.

© DORNA WSBK ORGANIZATION Srl 2021





Prosecco DOC Dutch Round, 23-25 July 2021

Best Laps & Speeds

TT Circuit Assen 4.542 m

2 / 2

No.	Rider Bike	Nat	Best Lap		FP1		FP2		SP		RC1		RC2				
			LL	SPD	LL	SPD	LL	SPD	LL	SPD	LL	SPD	LL	SPD			
26	77 R. BIJMAN Yamaha YZF-R3	NED	1'49.891	40 191,4	1'52.186	10 187,1	1'49.891	13 191,4	1'50.362	10 190,4	1'52.305	7 190,8					
27	48 T. BRIANTI Kawasaki Ninja 400	ITA	1'49.928	51 192,5	1'51.047	13 191,8	1'49.928	14 192,5	1'50.241	10 190,1			1'50.317	14 192,5			
28	59 A. ZANCA Kawasaki Ninja 400	ITA	1'50.111	65 194,2	1'50.111	14 192,1	1'50.930	13 191,1	1'50.564	10 190,8	1'51.737	14 194,2	1'50.163	14 190,8			
29	73 J. PEREZ GONZALEZ Kawasaki Ninja 400	ESP	1'50.264	46 192,5	1'50.873	14 192,5	1'50.899	13 188,8	1'50.827	10 189,1	1'51.137	3 190,1	1'50.264	6 189,4			
30	93 M. GAGGI Yamaha YZF-R3	ITA	1'50.325	55 193,9	1'51.091	11 189,8	1'50.325	12 193,2	1'51.364	4 190,8	1'51.333	14 193,9	1'50.715	14 193,5			
31	21 V. PEREZ SELFA Yamaha YZF-R3	ESP	1'50.341	35 194,6	1'51.329	13 193,9	1'50.600	14 192,1	1'50.341	2 188,1	1'52.040	3 194,6	1'50.394	3 190,8			
32	23 S. MARKARIAN Kawasaki Ninja 400	FRA	1'50.517	50 193,9	1'50.517	12 188,8	1'51.033	12 192,1	1'50.988	9 191,1	1'52.485	3 193,9	1'50.595	14 189,4			
33	15 A. COPPOLA Yamaha YZF-R3	ITA	1'50.559	45 194,6	1'51.396	14 194,6	1'51.727	1 184,3	1'50.559	10 192,5	1'51.461	14 192,5	1'53.532	6 173,3			
34	81 T. MOLENAAR KTM RC 390 R	NED	1'50.586	51 193,2	1'50.919	11 189,4	1'50.586	7 187,1	1'51.287	5 192,1	1'51.694	14 193,2	1'50.797	14 186,8			
35	97 F. PALAZZI Yamaha YZF-R3	ITA	1'50.599	56 192,1	1'51.597	14 190,8	1'51.194	13 189,8	1'50.838	9 190,4	1'52.164	6 192,1	1'50.599	14 190,1			
36	5 T. SMITS Yamaha YZF-R3	NED	1'50.628	66 191,8	1'51.932	15 185,2	1'51.045	14 189,1	1'52.207	9 189,1	1'51.298	14 191,8	1'50.628	14 186,5			
37	43 H. KHOURI Kawasaki Ninja 400	AUS	1'50.743	64 193,5	1'50.898	13 191,8	1'51.225	13 193,5	1'50.743	10 190,4	1'50.988	14 193,5	1'50.858	14 186,2			
38	4 S. DOORNENBAL KTM RC 390 R	NED	1'50.996	64 194,2	1'52.188	13 190,1	1'50.996	13 194,2	1'52.044	10 187,8	1'51.671	14 192,1	1'51.031	14 192,1			
39	55 A. FRAPPOLA Kawasaki Ninja 400	ITA	1'51.056	59 187,8	1'52.803	12 185,5	1'51.889	13 187,8	1'52.989	6 182,7	1'52.191	14 187,5	1'51.056	14 184,9			
40	14 J. MCMANUS Kawasaki Ninja 400	IRL	1'52.433	68 193,9	1'52.834	15 190,8	1'53.001	15 190,4	1'52.433	10 187,8	1'52.552	14 193,9	1'52.981	14 188,4			
41	18 I. OFFER Kawasaki Ninja 400	GBR	1'52.777	66 190,8	1'54.506	14 185,2	1'52.777	14 190,8	1'53.318	10 189,8	1'53.867	14 187,8	1'53.254	14 182,4			
42	70 M. DUARTE Yamaha YZF-R3	POR	1'53.169	64 188,4	1'54.859	13 185,2	1'53.169	15 188,4	1'55.564	8 182,1	1'54.139	14 188,1	1'53.747	14 183,0			
43	22 J. ROMERO Kawasaki Ninja 400	ARG	1'53.344	55 190,1	1'54.241	15 189,4	1'54.068	5 190,1	1'54.412	7 186,8	1'53.839	14 190,1	1'53.344	14 189,1			

25/07/2021

These data/results cannot be reproduced, stored and/or transmitted in whole or in part by any manner of electronic, mechanical, photocopying, recording, broadcasting or otherwise now known or herein after developed without the previous express consent by the copyright owner, except for reproduction in daily press and regular printed publications on sale to the public within 60 days of the event related to those data/results and always provided that copyright symbol appears together as follows below.

© DORNA WSBK ORGANIZATION Srl 2021

