FIM SUPERBIKE WORLD CHAMPIONSHIP

8.3

WorldSBK 102/12

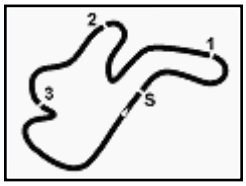

Phillip Island 4.445 m

Grand Ridge Brewery Australian Round, 17-20 November 2022
Chronological Analysis Free Practice 1st Session

1° 65 J. REA [1'31.284]

Lap	Seg.1	Seg.2	Seg.3	Seg.4	Lap Time	km/h	Local Time
1							11:30'37.393
2	32.562	27.371	18.008	25.992	1'43.933P		11:32'21.326
3	21.934	26.704	17.682	25.877	1'32.197	310,3	11:33'53.523
4	21.933	26.654	17.555	25.696	1'31.838	310,3	11:35'25.361
5	21.797	26.565	17.526	25.985	1'31.873	314,0	11:36'57.234
6	21.869	27.070	17.849	26.156	1'32.944	310,3	11:38'30.178
7	21.870	26.403	17.472	25.756	1'31.501	310,3	11:40'01.679
8	21.780	26.604	18.243	25.813	1'32.440	**314,9**	11:41'34.119
9	21.729	26.520	17.568	26.404	1'32.221	311,2	11:43'06.340
10	21.725	26.810	18.084	26.112	1'32.731	312,1	11:44'39.071
11	21.739	26.468	17.579	25.867	1'31.653	313,0	11:46'10.724
12	21.749	26.453	17.568	26.040	1'31.810	311,2	11:47'42.534
13	21.881	26.579	17.662	25.978	1'32.100	311,2	11:49'14.634
14	21.877	26.697	17.692	26.049	1'32.315C	308,6	11:50'46.949
15	21.814	26.576	17.607	26.160	1'32.157	310,3	11:52'19.106
16	21.819	26.585	17.603	25.968	1'31.975	310,3	11:53'51.081
17	21.825	26.612	17.595	26.021	1'32.053	311,2	11:55'23.134
18	21.804	26.745	17.792	26.193	1'32.534	310,3	11:56'55.668
19	21.817	26.667	17.718	26.192	1'32.394	313,0	11:58'28.062
20	21.825	26.721	17.721	26.139	1'32.406	310,3	12:00'00.468
21	21.917	26.810	17.681	26.201	1'32.609	311,2	12:01'33.077
22	23.259	31.243	19.348	7'03.387	8'17.237CP	311,2	12:09'50.314
23	38.384	29.740	17.717	26.218	1'52.059P		12:11'42.373
24	**21.563**	**26.383**	**17.444**	26.098	1'31.488	313,0	12:13'13.861
25	21.596	26.470	17.529	**25.689**	**1'31.284**	311,2	12:14'45.145
26	23.847	42.154	19.516	28.169	1'53.686	310,3	12:16'38.831

2° 19 A. BAUTISTA [1'31.306]

Lap	Seg.1	Seg.2	Seg.3	Seg.4	Lap Time	km/h	Local Time
1							11:30'07.263
2	37.331	28.496	18.598	27.557	1'51.982P		11:31'59.245
3	22.839	26.993	17.829	26.446	1'34.107	303,4	11:33'33.352
4	22.689	26.735	17.833	25.953	1'33.210	303,4	11:35'06.562
5	22.308	26.711	17.761	25.926	1'32.706	315,8	11:36'39.268
6	22.025	26.630	17.495	**25.645**	1'31.795	314,9	11:38'11.063
7	22.068	26.714	17.664	25.902	1'32.348	310,3	11:39'43.411
8	22.201	26.510	17.540	25.781	1'32.032	317,6	11:41'15.443
9	21.813	26.409	17.642	25.771	1'31.635	315,8	11:42'47.078
10	21.940	26.434	17.689	25.783	1'31.846	315,8	11:44'18.924
11	**21.788**	**26.381**	**17.459**	25.678	**1'31.306**	318,6	11:45'50.230
12	21.797	26.482	17.542	25.847	1'31.668	319,5	11:47'21.898
13	21.877	27.102	18.103	9'09.377	10'16.459P	**320,5**	11:57'38.357
14	35.735	26.782	17.914	26.094	1'46.525P		11:59'24.882
15	22.024	26.947	17.901	25.960	1'32.832	316,7	12:00'57.714

3° 1 T. RAZGATLIOGLU [1'31.604]

Lap	Seg.1	Seg.2	Seg.3	Seg.4	Lap Time	km/h	Local Time
1							11:30'03.168
2	33.621	27.782	18.652	26.625	1'46.680P		11:31'49.848
3	22.740	27.292	18.187	26.451	1'34.670	308,6	11:33'24.518
4	22.268	26.634	18.022	26.108	1'33.032	302,5	11:34'57.550
5	22.160	27.320	18.039	4'33.217	5'40.736P	308,6	11:40'38.286
6	34.417	27.283	17.921	26.192	1'45.813P		11:42'24.099
7	22.043	26.601	17.703	25.943	1'32.290	308,6	11:43'56.389
8	21.923	37.447	23.923	26.385	1'49.678	311,2	11:45'46.067
9	21.924	26.539	17.700	26.195	1'32.358	312,1	11:47'18.425
10	21.965	29.221	20.119	7'31.097	8'42.402P	313,0	11:56'00.827
11	35.954	28.444	18.211	26.305	1'48.914P		11:57'49.741
12	21.880	27.572	20.584	25.845	1'35.881	309,5	11:59'25.622
13	21.860	26.625	17.826	26.112	1'32.423	**315,8**	12:00'58.045
14	21.742	26.537	**17.585**	**25.810**	1'31.674	314,9	12:02'29.719
15	21.892	26.528	17.593	25.878	1'31.891	312,1	12:04'01.610
16	21.886	27.402	18.649	3'28.871	4'36.808P	313,0	12:08'38.418
17	34.126	27.313	18.029	26.097	1'45.565P		12:10'23.983
18	22.974	27.411	18.222	26.070	1'34.677	311,2	12:11'58.660
19	**21.714**	**26.429**	17.629	25.832	**1'31.604**	310,3	12:13'30.264
20	22.701	26.933	17.920	26.091	1'33.645	311,2	12:15'03.909

4° 22 A. LOWES [1'31.610]

Lap	Seg.1	Seg.2	Seg.3	Seg.4	Lap Time	km/h	Local Time
1							11:30'18.546
2	33.929	28.259	18.424	26.392	1'47.004P		11:32'05.550
3	22.669	27.403	17.849	26.081	1'34.002	310,3	11:33'39.552
4	22.170	26.896	17.772	25.823	1'32.661	314,0	11:35'12.213
5	22.045	26.628	17.536	26.097	1'32.306	**320,5**	11:36'44.519
6	21.980	26.405	17.545	**25.724**	1'31.654	309,5	11:38'16.173
7	21.883	**26.387**	**17.489**	25.851	**1'31.610**	312,1	11:39'47.783
8	21.806	26.545	17.761	25.895	1'32.007	313,0	11:41'19.790
9	21.910	26.477	17.531	26.001	1'31.919	312,1	11:42'51.709
10	21.835	26.425	17.617	25.873	1'31.750	311,2	11:44'23.459
11	21.842	26.428	17.526	25.901	1'31.697	312,1	11:45'55.156
12	**21.769**	26.401	17.641	26.066	1'31.877	312,1	11:47'27.033
13	25.301	30.482	18.811	6'00.863	7'15.457P	311,2	11:54'42.490
14	35.522	27.268	17.844	26.225	1'46.859P		11:56'29.349
15	21.905	26.589	17.614	26.028	1'32.136	311,2	11:58'01.485
16	21.892	26.565	17.633	26.046	1'32.136	312,1	11:59'33.621
17	21.901	26.516	17.523	25.958	1'31.898	312,1	12:01'05.519
18	21.990	26.627	17.699	25.992	1'32.308C	314,9	12:02'37.827
19	21.899	26.685	17.698	26.086	1'32.368	311,2	12:04'10.195
20	21.936	26.600	17.612	26.212	1'32.360	313,0	12:05'42.555
21	22.484	27.606	18.541	4'13.082	5'21.713P	315,8	12:11'04.268
22	39.167	27.435	18.183	26.291	1'51.076P		12:12'55.344
23	22.017	26.796	17.774	26.173	1'32.760	312,1	12:14'28.104

5° 55 A. LOCATELLI [1'32.464]

Lap	Seg.1	Seg.2	Seg.3	Seg.4	Lap Time	km/h	Local Time
1							11:30'06.383
2	35.049	28.627	19.353	31.178	1'54.207P		11:32'00.590
3	23.387	28.997	18.414	26.326	1'37.124	300,0	11:33'37.714
4	22.706	27.441	17.971	26.205	1'34.323	305,1	11:35'12.037
5	22.481	26.911	17.791	26.080	1'33.263	310,3	11:36'45.300
6	22.423	27.009	17.808	26.492	1'33.732	308,6	11:38'19.032
7	22.367	27.092	17.893	26.115	1'33.467	305,1	11:39'52.499
8	22.447	26.963	17.889	26.281	1'33.580	308,6	11:41'26.079
9	22.286	27.068	17.889	26.184	1'33.427	308,6	11:42'59.506
10	22.338	27.001	17.911	26.198	1'33.448	308,6	11:44'32.954
11	22.316	26.948	17.869	26.174	1'33.307	307,7	11:46'06.261
12	22.187	26.865	17.724	26.137	1'32.913	307,7	11:47'39.174
13	22.949	29.219	18.114	9'55.978	11'06.260P	305,9	11:58'45.434
14	35.793	27.157	17.857	26.334	1'47.141P		12:00'32.575
15	22.214	27.020	17.870	26.221	1'33.325	310,3	12:02'05.900
16	22.203	27.097	17.814	26.276	1'33.390C	**311,2**	12:03'39.290
17	22.264	26.981	17.893	26.298	1'33.436	310,3	12:05'12.726
18	22.221	26.883	17.892	26.226	1'33.222	308,6	12:06'45.948
19	22.346	29.279	18.404	3'05.412	4'15.441P	310,3	12:11'01.389
20	35.266	27.138	17.844	28.235	1'48.483P		12:12'49.872
21	**22.155**	26.826	17.731	**25.767**	1'32.479	310,3	12:14'22.351
22	22.213	**26.644**	**17.688**	25.919	**1'32.464**	**311,2**	12:15'54.815

6° 31 G. GERLOFF [1'32.484]

Lap	Seg.1	Seg.2	Seg.3	Seg.4	Lap Time	km/h	Local Time
1							11:30'27.176
2	34.205	28.307	18.703	27.460	1'48.675P		11:32'15.851
3	23.006	27.785	18.433	26.414	1'35.638	264,1	11:33'51.489

18/11/2022 P = Pits In/Out - C = Lap Time Cancelled

These data/results cannot be reproduced, stored and/or transmitted in whole or in part by any manner of electronic, mechanical, photocopying, recording, broadcasting or otherwise now known or herein after developed without the previous express consent by the copyright owner, except for reproduction in daily press and regular printed publications on sale to the public within 60 days of the event related to those data/results and always provided that copyright symbol appears together as follows below.
© DORNA WSBK ORGANIZATION Srl 2022

PIRELLI
SBK TISSOT OFFICIAL TIMEKEEPER

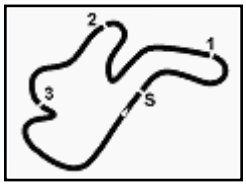

Phillip Island 4.445 m

Grand Ridge Brewery Australian Round, 17–20 November 2022
Chronological Analysis Free Practice 1st Session

4	22.809	27.045	17.891	26.038	1'33.783	305,9	11:35'25.272
5	22.366	26.613	17.716	**25.789**	**1'32.484**	310,3	11:36'57.756
6	22.715	27.644	18.389	26.164	1'34.912	301,7	11:38'32.668
7	22.249	26.867	17.959	26.155	1'33.230	307,7	11:40'05.898
8	22.232	26.863	18.007	26.152	1'33.254	311,2	11:41'39.152
9	22.179	26.798	18.102	26.034	1'33.113	309,5	11:43'12.265
10	22.341	26.693	17.831	26.164	1'33.029	**312,1**	11:44'45.294
11	22.627	27.605	18.596	9'23.389	10'32.217P	309,5	11:55'17.511
12	35.131	27.281	18.143	25.992	1'46.547P		11:57'04.058
13	22.244	26.949	17.854	25.888	1'32.935	309,5	11:58'36.993
14	22.153	**26.582**	17.912	26.060	1'32.707	310,3	12:00'09.700
15	22.023	26.662	17.919	25.890	1'32.494	308,6	12:01'42.194
16	**21.954**	27.755	19.144	5'03.436	6'12.289CP	310,3	12:07'54.483
17	33.999	27.519	18.086	26.474	1'46.078P		12:09'40.561
18	22.064	26.803	17.795	25.986	1'32.648	306,8	12:11'13.209
19	22.132	26.916	17.852	28.906	1'35.806	309,5	12:12'49.015
20	22.102	26.934	17.921	26.141	1'33.098	308,6	12:14'22.113
21	22.949	27.153	**17.714**	26.077	1'33.893	307,7	12:15'56.006

7° 5 P. OETTL (1'32.666)

Lap	Seg.1	Seg.2	Seg.3	Seg.4	Lap Time	km/h	Local Time
1							11:30'22.099
2	33.156	28.381	18.343	26.662	1'46.542P		11:32'08.641
3	22.765	27.513	18.444	26.428	1'35.150	307,7	11:33'43.791
4	23.342	27.841	18.484	26.150	1'35.817	291,9	11:35'19.608
5	22.238	27.047	17.867	**26.025**	1'33.177	305,1	11:36'52.785
6	22.191	27.088	17.913	26.385	1'33.577	306,8	11:38'26.362
7	22.352	27.024	17.986	26.247	1'33.609	305,1	11:39'59.971
8	22.031	26.960	17.880	26.279	1'33.150	307,7	11:41'33.121
9	21.936	26.931	17.903	26.573	1'33.343	307,7	11:43'06.464
10	21.957	27.021	17.818	26.139	1'32.935	314,0	11:44'39.399
11	**21.850**	**26.858**	17.842	26.116	**1'32.666**	**318,6**	11:46'12.065
12	26.167	34.316	19.750	14'35.908	15'56.141P	309,5	12:02'08.206
13	35.598	27.767	18.032	26.416	1'47.813P		12:03'56.019
14	22.051	27.056	**17.750**	26.203	1'33.060	306,8	12:05'29.079
15	22.055	30.401	17.811	26.430	1'36.697	309,5	12:07'05.776
16	22.159	27.312	17.774	26.233	1'33.478	311,2	12:08'39.254
17	22.104	27.011	17.887	26.204	1'33.206	307,7	12:10'12.460
18	22.040	26.939	17.867	26.175	1'33.021	308,6	12:11'45.481
19	21.929	27.065	17.909	26.389	1'33.292	311,2	12:13'18.773
20	22.127	27.000	17.918	26.431	1'33.476	308,6	12:14'52.249
21	22.080	26.997	17.835	26.235	1'33.147	307,7	12:16'25.396

8° 21 M. RINALDI (1'32.816)

Lap	Seg.1	Seg.2	Seg.3	Seg.4	Lap Time	km/h	Local Time
1							11:30'42.371
2	34.000	29.266	18.887	27.999	1'50.152P		11:32'32.523
3	23.291	27.593	18.354	28.532	1'37.770	285,7	11:34'10.293
4	22.833	27.135	18.242	26.257	1'34.467	308,6	11:35'44.760
5	22.870	27.392	18.158	26.296	1'34.716	312,1	11:37'19.476
6	22.931	27.312	18.226	26.296	1'34.765	307,7	11:38'54.241
7	22.619	27.466	18.285	26.128	1'34.498	312,1	11:40'28.739
8	22.504	27.096	18.061	26.217	1'33.878	313,0	11:42'02.617
9	22.527	27.158	18.076	26.278	1'34.039	312,1	11:43'36.656
10	22.338	27.080	18.080	26.244	1'33.742	314,0	11:45'10.398
11	22.457	27.129	17.958	26.206	1'33.750	312,1	11:46'44.148
12	22.336	27.060	18.048	26.222	1'33.666	314,0	11:48'17.814
13	23.397	28.976	19.416	8'21.820	9'33.609P	311,2	11:57'51.423
14	35.457	30.297	18.792	27.135	1'51.681P		11:59'43.104
15	22.549	27.058	18.140	26.163	1'33.910	309,5	12:01'17.014
16	22.485	27.455	17.899	26.238	1'34.077C	312,1	12:02'51.091
17	22.293	27.093	17.885	40.890	1'48.161	309,5	12:04'39.252
18	**22.194**	**26.816**	**17.753**	26.053	**1'32.816**	312,1	12:06'12.068
19	22.217	26.938	17.829	**26.045**	1'33.029	314,0	12:07'45.097
20	22.569	30.419	18.619	26.866	1'38.473	**317,6**	12:09'23.570
21	22.384	26.950	17.950	26.204	1'33.488	310,3	12:10'57.058
22	22.526	26.957	17.982	26.213	1'33.678	311,2	12:12'30.736
23	22.373	27.227	18.047	26.290	1'33.937	309,5	12:14'04.673
24	22.459	26.977	17.838	26.138	1'33.412	311,2	12:15'38.085

9° 49 T. NAGASHIMA (1'32.964)

Lap	Seg.1	Seg.2	Seg.3	Seg.4	Lap Time	km/h	Local Time
1							11:30'16.683
2	34.907	29.073	19.062	26.922	1'49.964P		11:32'06.647
3	23.115	27.487	18.387	26.551	1'35.540	292,7	11:33'42.187
4	22.653	27.645	18.230	26.766	1'35.294	314,0	11:35'17.481
5	22.315	27.269	17.935	26.425	1'33.944	313,0	11:36'51.425
6	22.440	27.648	18.189	26.579	1'34.856	313,0	11:38'26.281
7	22.270	27.714	18.144	26.447	1'34.575	314,0	11:40'00.856
8	22.024	27.095	17.861	26.376	1'33.356	316,7	11:41'34.212
9	22.122	27.443	18.398	26.566	1'34.529	307,7	11:43'08.741
10	22.016	27.072	17.975	26.915	1'33.978	314,9	11:44'42.719
11	23.114	30.834	19.162	10'24.168	11'37.278P	303,4	11:56'19.997
12	35.966	28.332	19.170	3'28.031	4'51.499P		12:01'11.496
13	33.676	28.326	18.144	26.869	1'47.015CP		12:02'58.511
14	22.257	27.360	17.909	26.337	1'33.863	313,0	12:04'32.374
15	22.350	27.182	17.913	26.430	1'33.875	**317,6**	12:06'06.249
16	22.518	27.368	17.941	26.439	1'34.266	315,8	12:07'40.515
17	22.147	27.629	18.585	2'27.162	3'35.523P	314,9	12:11'16.038
18	32.862	27.324	18.086	26.235	1'44.507P		12:13'00.545
19	**21.957**	26.986	**17.831**	**26.190**	**1'32.964**	314,9	12:14'33.509
20	22.060	**26.946**	17.983	26.236	1'33.225	315,8	12:16'06.734

10° 97 X. VIERGE (1'32.974)

Lap	Seg.1	Seg.2	Seg.3	Seg.4	Lap Time	km/h	Local Time
1							11:30'11.345
2	34.499	28.522	18.434	26.824	1'48.279P		11:31'59.624
3	23.049	27.452	18.078	26.324	1'34.903	295,9	11:33'34.527
4	22.789	27.354	18.144	26.305	1'34.592	310,3	11:35'09.119
5	22.852	30.459	18.056	26.154	1'37.521	316,7	11:36'46.640
6	22.585	27.260	18.034	26.251	1'34.130	317,6	11:38'20.770
7	22.407	27.240	18.073	26.098	1'33.818	316,7	11:39'54.588
8	22.295	27.147	18.144	26.182	1'33.768	322,4	11:41'28.356
9	22.338	27.077	18.047	26.090	1'33.552	321,4	11:43'01.908
10	22.236	27.116	18.108	26.571	1'34.031	321,4	11:44'35.939
11	22.532	32.277	20.690	7'17.281	8'32.780P	316,7	11:53'08.719
12	38.399	28.145	18.266	26.278	1'51.088P		11:54'59.807
13	22.229	27.146	18.036	**25.972**	1'33.383	319,5	11:56'33.190
14	22.268	26.939	17.989	26.113	1'33.309	321,4	11:58'06.499
15	22.671	27.493	18.462	4'02.489	5'11.115P	316,7	12:03'17.614
16	40.633	31.490	18.376	26.891	1'57.390P		12:05'15.004
17	22.149	**26.867**	**17.922**	26.036	**1'32.974**	318,6	12:06'47.978
18	**22.071**	26.963	17.955	26.185	1'33.174	322,4	12:08'21.152
19	22.827	34.388	18.327	26.551	1'42.093	319,5	12:10'03.245
20	22.565	33.782	18.031	26.117	1'40.495	316,7	12:11'43.740
21	22.087	26.928	18.205	28.946	1'36.166	**323,4**	12:13'19.906
22	22.132	27.217	18.336	26.366	1'34.051	320,5	12:14'53.957
23	22.566	27.654	18.373	26.528	1'35.121	321,4	12:16'29.078

11° 60 M. VAN DER MARK (1'33.130)

Lap	Seg.1	Seg.2	Seg.3	Seg.4	Lap Time	km/h	Local Time
1							11:30'03.780
2	36.358	29.672	19.080	50.382	2'15.492P		11:32'19.272
3	34.435	30.008	18.358	26.515	1'49.316P		11:34'08.588
4	23.070	27.213	18.236	5'29.373	6'37.892P	303,4	11:40'46.480
5	38.389	27.529	18.252	26.275	1'50.445P		11:42'36.925

18/11/2022 P = Pits In/Out - C = Lap Time Cancelled

These data/results cannot be reproduced, stored and/or transmitted in whole or in part by any manner of electronic, mechanical, photocopying, recording, broadcasting or otherwise now known or herein after developed without the previous express consent by the copyright owner, except for reproduction in daily press and regular printed publications on sale to the public within 60 days of the event related to those data/results and always provided that copyright symbol appears together as follows below.
© DORNA WSBK ORGANIZATION Srl 2022

PIRELLI
SBK TISSOT OFFICIAL TIMEKEEPER

Grand Ridge Brewery Australian Round, 17–20 November 2022
Chronological Analysis Free Practice 1st Session

6	22.527	26.913	17.905	26.321	1'33.666	313,0	11:44'10.591
7	22.531	26.958	18.252	28.178	1'35.919	313,0	11:45'46.510
8	22.408	27.118	17.874	26.343	1'33.743	310,3	11:47'20.253
9	22.606	27.017	18.092	7'06.618	8'14.333P	312,1	11:55'34.586
10	34.236	27.496	18.031	26.422	1'46.185P		11:57'20.771
11	22.373	27.039	17.907	26.263	1'33.582	313,0	11:58'54.353
12	22.654	27.439	17.816	26.291	1'34.200	312,1	12:00'28.553
13	22.481	27.295	18.249	29.777	1'37.802	314,0	12:02'06.355
14	22.386	27.671	17.786	4'33.127	5'40.970CP	**316,7**	12:07'47.325
15	34.267	27.170	18.002	**26.045**	1'45.484P		12:09'32.809
16	22.176	**26.902**	**17.757**	26.338	1'33.173	313,0	12:11'05.982
17	22.197	26.978	17.939	26.326	1'33.440	314,9	12:12'39.422
18	24.187	27.377	18.128	26.415	1'36.107	312,1	12:14'15.529
19	**22.155**	27.088	17.774	26.113	**1'33.130**	315,8	12:15'48.659

12° 12 X. FORES (1'33.142)

Lap	Seg.1	Seg.2	Seg.3	Seg.4	Lap Time	km/h	Local Time
1							11:30'03.683
2	33.774	28.249	18.572	26.600	1'47.195P		11:31'50.878
3	22.777	27.274	18.050	**26.064**	1'34.165	305,1	11:33'25.043
4	22.314	26.949	17.858	26.147	1'33.268	309,5	11:34'58.311
5	**22.178**	**26.857**	17.947	26.208	1'33.190	311,2	11:36'31.501
6	22.425	30.433	21.218	26.365	1'40.441	306,8	11:38'11.942
7	22.232	27.239	18.006	11'05.924	12'13.401P	**313,0**	11:50'25.343
8	39.908	27.428	18.114	28.814	1'54.264P		11:52'19.607
9	22.219	27.031	17.795	26.131	1'33.176	312,1	11:53'52.783
10	22.227	26.939	**17.688**	26.288	**1'33.142**	310,3	11:55'25.925
11	24.302	30.365	18.068	26.353	1'39.088	308,6	11:57'05.013
12	22.306	26.965	17.816	26.148	1'33.235	311,2	11:58'38.248
13	22.375	27.150	19.313	8'24.597	9'33.435P	308,6	12:08'11.683
14	33.882	27.358	17.955	27.341	1'46.536P		12:09'58.219
15	22.389	27.211	18.133	26.315	1'34.048	310,3	12:11'32.267
16	22.518	27.063	18.071	30.953	1'38.605	309,5	12:13'10.872
17	22.516	30.331	22.433	26.338	1'41.618	308,6	12:14'52.490
18	22.301	27.157	17.887	26.113	1'33.458	309,5	12:16'25.948

13° 45 S. REDDING (1'33.144)

Lap	Seg.1	Seg.2	Seg.3	Seg.4	Lap Time	km/h	Local Time
1							11:30'03.815
2	37.319	30.589	19.653	2'13.417	3'40.978P		11:33'44.793
3	36.344	28.237	18.394	26.737	1'49.712P		11:35'34.505
4	22.643	27.394	18.023	26.336	1'34.396	308,6	11:37'08.901
5	22.445	27.059	17.902	26.300	1'33.706	309,5	11:38'42.607
6	23.706	27.651	17.960	26.211	1'35.528	307,7	11:40'18.135
7	22.419	27.109	17.809	26.381	1'33.718	311,2	11:41'51.853
8	23.051	27.978	17.905	26.185	1'35.119	309,5	11:43'26.972
9	22.404	27.040	17.790	**26.153**	1'33.387	309,5	11:45'00.359
10	22.866	28.372	18.796	10'55.332	12'05.366P	313,0	11:57'05.725
11	34.976	28.035	18.047	26.346	1'47.404P		11:58'53.129
12	22.349	26.982	17.814	26.250	1'33.395	312,1	12:00'26.524
13	22.281	27.007	17.875	26.551	1'33.714	313,0	12:02'00.238
14	22.304	27.073	17.895	26.187	1'33.459C	311,2	12:03'33.697
15	25.291	30.270	17.950	3'30.813	4'44.324P	311,2	12:08'18.021
16	36.131	27.715	18.114	26.564	1'48.524P		12:10'06.545
17	22.365	26.999	17.791	26.178	1'33.333	314,0	12:11'39.878
18	22.154	**26.743**	**17.774**	27.785	1'34.456	312,1	12:13'14.334
19	**22.094**	26.985	17.780	26.285	**1'33.144**	**318,6**	12:14'47.478
20	22.298	26.963	19.945	27.511	1'36.717	313,0	12:16'24.195

14° 76 L. BAZ (1'33.252)

Lap	Seg.1	Seg.2	Seg.3	Seg.4	Lap Time	km/h	Local Time
1							11:30'03.287
2	34.426	28.447	18.544	26.556	1'47.973P		11:31'51.260
3	22.709	27.348	18.083	**26.066**	1'34.206	305,9	11:33'25.466
4	22.439	26.852	17.857	26.112	1'33.260	310,3	11:34'58.726
5	22.282	26.924	17.830	26.216	**1'33.252**	**311,2**	11:36'31.978
6	22.364	27.015	19.185	7'36.345	8'44.909P	309,5	11:45'16.887
7	34.953	27.401	18.148	26.885	1'47.387P		11:47'04.274
8	22.297	**26.746**	**17.791**	26.471	1'33.305	306,8	11:48'37.579

15° 35 H. SYAHRIN (1'33.331)

Lap	Seg.1	Seg.2	Seg.3	Seg.4	Lap Time	km/h	Local Time
1							11:30'08.043
2	37.304	29.620	18.954	27.091	1'52.969P		11:32'01.012
3	23.216	27.946	18.332	26.373	1'35.867	301,7	11:33'36.879
4	22.922	29.410	18.360	26.561	1'37.253	307,7	11:35'14.132
5	22.626	27.469	18.067	26.435	1'34.597	303,4	11:36'48.729
6	22.748	27.459	17.945	26.355	1'34.507	305,1	11:38'23.236
7	25.771	29.820	18.353	7'07.482	8'21.426P	304,2	11:46'44.662
8	37.291	29.277	18.855	27.970	1'53.393P		11:48'38.055
9	22.402	**27.036**	18.120	26.142	1'33.700	307,7	11:50'11.755
10	22.321	27.294	17.992	26.406	1'34.013	306,8	11:51'45.768
11	25.016	29.081	18.679	7'43.315	8'56.091P	272,0	12:00'41.859
12	35.548	30.666	18.290	26.364	1'50.868P		12:02'32.727
13	22.371	27.332	**17.941**	26.283	1'33.927	310,3	12:04'06.654
14	22.534	27.589	18.123	26.431	1'34.677	309,5	12:05'41.331
15	23.932	28.419	18.942	2'50.210	4'01.503P	291,9	12:09'42.834
16	38.110	30.268	20.244	28.794	1'57.416P		12:11'40.250
17	22.253	27.192	18.005	27.299	1'34.749	306,8	12:13'14.999
18	**22.196**	27.095	17.991	**26.049**	**1'33.331**	**314,0**	12:14'48.330
19	22.307	27.063	18.021	26.224	1'33.615	308,6	12:16'21.945

16° 47 A. BASSANI (1'33.377)

Lap	Seg.1	Seg.2	Seg.3	Seg.4	Lap Time	km/h	Local Time
1							11:31'16.512
2	36.280	30.706	18.838	27.095	1'52.919P		11:33'09.431
3	22.864	27.377	18.558	26.774	1'35.573	301,7	11:34'45.004
4	22.769	27.308	18.398	26.311	1'34.786	305,1	11:36'19.790
5	22.533	27.104	18.038	26.559	1'34.234	306,8	11:37'54.024
6	22.752	27.041	18.137	**26.104**	1'34.034	302,5	11:39'28.058
7	**22.350**	26.976	18.131	26.333	1'33.790	308,6	11:41'01.848
8	22.477	26.923	17.933	26.746	1'34.079	310,3	11:42'35.927
9	22.451	26.956	18.040	26.162	1'33.609	310,3	11:44'09.536
10	22.351	26.985	17.963	26.111	1'33.410	310,3	11:45'42.946
11	22.383	26.787	18.087	26.203	1'33.460	310,3	11:47'16.406
12	25.423	30.350	18.900	9'33.837	10'48.510P	310,3	11:58'04.916
13	35.314	27.909	18.320	26.588	1'48.131P		11:59'53.047
14	22.447	**26.785**	17.912	26.233	**1'33.377**	309,5	12:01'26.424
15	23.130	28.757	18.293	26.572	1'36.752C	312,1	12:03'03.176
16	22.424	26.993	18.122	26.193	1'33.732	312,1	12:04'36.908
17	22.393	27.223	18.114	26.280	1'34.010	**314,0**	12:06'10.918
18	22.451	27.136	18.017	26.310	1'33.914	312,1	12:07'44.832
19	22.381	27.039	17.943	26.174	1'33.537	313,0	12:09'18.369
20	22.395	27.053	**17.898**	26.293	1'33.639	310,3	12:10'52.008
21	22.455	27.136	18.158	26.412	1'34.161	310,3	12:12'26.169
22	22.567	27.291	18.279	26.481	1'34.618	309,5	12:14'00.787
23	22.543	31.997	19.164	27.085	1'40.789	309,5	12:15'41.576

17° 50 E. LAVERTY (1'33.426)

Lap	Seg.1	Seg.2	Seg.3	Seg.4	Lap Time	km/h	Local Time
1							11:30'03.781
2	34.541	28.427	18.644	27.173	1'48.785P		11:31'52.566
3	22.655	27.431	18.206	26.410	1'34.702	311,2	11:33'27.268
4	22.405	27.392	18.189	26.581	1'34.567	313,0	11:35'01.835
5	22.525	27.432	18.199	26.470	1'34.626	312,1	11:36'36.461
6	22.466	27.285	18.179	26.469	1'34.399	311,2	11:38'10.860

18/11/2022 P = Pits In/Out - C = Lap Time Cancelled

These data/results cannot be reproduced, stored and/or transmitted in whole or in part by any manner of electronic, mechanical, photocopying, recording, broadcasting or otherwise now known or herein after developed without the previous express consent by the copyright owner, except for reproduction in daily press and regular printed publications on sale to the public within 60 days of the event related to those data/results and always provided that copyright symbol appears together as follows below.
© DORNA WSBK ORGANIZATION Srl 2022

Grand Ridge Brewery Australian Round, 17–20 November 2022
Chronological Analysis Free Practice 1st Session

7	22.767	27.466	18.282	26.838	1'35.353	307,7	11:39'46.213
8	22.418	27.208	18.356	26.358	1'34.340	312,1	11:41'20.553
9	22.440	27.264	18.133	26.441	1'34.278	314,9	11:42'54.831
10	22.482	27.198	18.130	26.326	1'34.136	313,0	11:44'28.967
11	23.510	27.605	18.813	10'18.453	11'28.381P	311,2	11:55'57.348
12	37.772	29.153	19.158	27.121	1'53.204P		11:57'50.552
13	22.321	27.024	18.163	26.364	1'33.872	314,9	11:59'24.424
14	22.354	**26.870**	18.036	26.660	1'33.920	312,1	12:00'58.344
15	**22.183**	26.919	18.017	26.307	**1'33.426**	**319,5**	12:02'31.770
16	22.324	27.114	**17.982**	26.425	1'33.845	314,0	12:04'05.615
17	24.066	27.529	18.469	3'58.986	5'09.050P	312,1	12:09'14.665
18	37.931	29.694	18.296	26.670	1'52.591P		12:11'07.256
19	22.395	27.065	18.036	**26.221**	1'33.717	314,0	12:12'40.973
20	22.300	27.095	18.018	26.365	1'33.778	314,0	12:14'14.751
21	22.342	27.159	18.051	26.277	1'33.829	311,2	12:15'48.580

18° 44 L. MAHIAS (1'33.877)

Lap	Seg.1	Seg.2	Seg.3	Seg.4	Lap Time	km/h	Local Time
1							11:30'13.652
2	33.931	28.602	18.807	26.682	1'48.022P		11:32'01.674
3	23.113	27.785	18.266	26.321	1'35.485	300,0	11:33'37.159
4	23.075	27.977	18.153	6'20.298	7'29.503P	305,1	11:41'06.662
5	45.735	27.517	18.272	26.546	1'58.070P		11:43'04.732
6	22.917	27.174	18.081	26.403	1'34.575	302,5	11:44'39.307
7	**22.521**	**27.136**	17.967	**26.253**	**1'33.877**	**310,3**	11:46'13.184
8	24.677	28.855	18.297	26.707	1'38.536	306,8	11:47'51.720
9	24.275	27.470	18.186	26.537	1'36.468	297,5	11:49'28.188
10	22.902	28.617	18.855	8'53.930	10'04.304CP	301,7	11:59'32.492
11	34.496	27.344	17.977	26.271	1'46.088P		12:01'18.580
12	22.565	27.319	**17.920**	26.299	1'34.103C	302,5	12:02'52.683
13	22.578	27.392	18.038	26.738	1'34.746	304,2	12:04'27.429
14	22.742	27.435	18.064	26.786	1'35.027	303,4	12:06'02.456
15	26.688	27.899	18.554	4'38.103	5'51.244P	300,8	12:11'53.700
16	35.485	27.581	18.226	26.492	1'47.784P		12:13'41.484
17	22.669	27.325	18.010	26.466	1'34.470	302,5	12:15'15.954

19° 52 O. KONIG (1'34.227)

Lap	Seg.1	Seg.2	Seg.3	Seg.4	Lap Time	km/h	Local Time
1							11:30'10.816
2	35.655	29.304	19.995	27.655	1'52.609P		11:32'03.425
3	24.432	28.633	19.392	27.065	1'39.522	277,6	11:33'42.947
4	23.878	28.088	18.942	26.773	1'37.681	300,0	11:35'20.628
5	23.557	27.916	18.507	26.612	1'36.592	300,8	11:36'57.220
6	23.132	27.647	18.367	27.633	1'36.779	297,5	11:38'33.999
7	22.764	27.345	18.321	26.505	1'34.935	305,1	11:40'08.934
8	22.784	27.330	18.393	26.696	1'35.203	302,5	11:41'44.137
9	22.779	27.345	18.321	26.717	1'35.162	304,2	11:43'19.299
10	22.727	27.336	18.194	26.652	1'34.909	296,7	11:44'54.208
11	22.646	27.364	18.151	26.494	1'34.655	304,2	11:46'28.863
12	**22.405**	**27.122**	18.172	26.528	**1'34.227**	303,4	11:48'03.090
13	24.992	27.741	18.352	10'28.917	11'40.002P	305,1	11:59'43.092
14	34.737	28.122	21.412	26.472	1'50.743P		12:01'33.835
15	22.561	28.550	18.166	26.709	1'35.986C	302,5	12:03'09.821
16	22.662	27.461	18.104	27.209	1'35.436	**305,9**	12:04'45.257
17	22.692	27.420	18.138	26.591	1'34.841	302,5	12:06'20.098
18	22.636	27.498	18.247	26.801	1'35.182	303,4	12:07'55.280
19	22.640	35.636	20.966	27.066	1'46.308	302,5	12:09'41.588
20	22.538	27.326	18.205	26.739	1'34.808	302,5	12:11'16.396
21	22.592	32.639	18.216	**26.437**	1'39.884	302,5	12:12'56.280
22	22.412	27.260	**18.073**	26.597	1'34.342	305,1	12:14'30.622
23	22.504	27.231	18.091	26.709	1'34.535	303,4	12:16'05.157

20° 36 L. MERCADO (1'34.488)

Lap	Seg.1	Seg.2	Seg.3	Seg.4	Lap Time	km/h	Local Time
1							11:30'06.645
2	35.866	29.703	19.464	27.923	1'52.956P		11:31'59.601
3	23.428	27.910	18.691	4'22.785	5'32.814P	289,5	11:37'32.415
4	36.716	28.020	18.430	26.632	1'49.798P		11:39'22.213
5	22.924	27.527	18.445	26.536	1'35.432	305,9	11:40'57.645
6	22.676	27.361	18.448	26.940	1'35.425	305,1	11:42'33.070
7	22.740	27.483	18.344	26.614	1'35.181	305,1	11:44'08.251
8	22.748	27.289	18.491	26.690	1'35.218	305,1	11:45'43.469
9	22.521	27.467	18.453	26.495	1'34.936	**313,0**	11:47'18.405
10	23.129	27.652	18.652	10'56.094	12'05.527P	291,1	11:59'23.932
11	36.660	29.161	18.220	26.572	1'50.613P		12:01'14.545
12	25.066	30.508	**18.136**	26.415	1'40.125C	308,6	12:02'54.670
13	22.655	27.374	18.189	**26.403**	1'34.621	308,6	12:04'29.291
14	22.690	**27.146**	18.225	26.458	1'34.519	309,5	12:06'03.810
15	22.523	27.264	18.155	26.546	**1'34.488**	311,2	12:07'38.298
16	22.682	27.291	18.535	30.134	1'38.642	307,7	12:09'16.940
17	**22.506**	27.347	18.239	26.491	1'34.583	308,6	12:10'51.523
18	22.827	27.766	18.387	26.497	1'35.477	308,6	12:12'27.000
19	22.785	27.594	18.390	26.677	1'35.446	311,2	12:14'02.446
20	22.617	27.520	18.431	26.657	1'35.225	307,7	12:15'37.671

21° 3 K. NOZANE (1'34.893)

Lap	Seg.1	Seg.2	Seg.3	Seg.4	Lap Time	km/h	Local Time
1							11:30'14.469
2	35.580	29.390	19.248	27.263	1'51.481P		11:32'05.950
3	23.921	27.715	18.615	26.938	1'37.189	279,8	11:33'43.139
4	23.844	27.567	18.457	26.764	1'36.632	291,9	11:35'19.771
5	23.156	27.372	18.254	26.564	1'35.346	293,5	11:36'55.117
6	23.394	27.593	18.265	**26.314**	1'35.566	298,3	11:38'30.683
7	22.976	27.484	18.357	26.600	1'35.417	305,1	11:40'06.100
8	22.803	27.267	18.285	26.538	**1'34.893**	305,9	11:41'40.993
9	22.987	27.424	18.337	26.702	1'35.450	303,4	11:43'16.443
10	23.229	**27.216**	18.305	26.757	1'35.507	299,2	11:44'51.950
11	23.631	30.482	19.254	7'20.762	8'34.129P	298,3	11:53'26.079
12	37.769	28.528	18.532	26.758	1'51.587P		11:55'17.666
13	23.051	27.334	18.238	26.750	1'35.373	300,8	11:56'53.039
14	22.939	27.363	**18.231**	26.626	1'35.159	300,8	11:58'28.198
15	23.398	27.358	18.373	28.999	1'38.128	**307,7**	12:00'06.326
16	23.265	27.847	19.734	26.502	1'37.348	299,2	12:01'43.674
17	22.788	27.613	18.290	26.674	1'35.365C	305,9	12:03'19.039
18	23.635	28.508	19.575	4'04.375	5'16.093P	301,7	12:08'35.132
19	37.738	27.531	18.412	26.691	1'50.372P		12:10'25.504
20	22.907	27.552	18.300	26.585	1'35.344	304,2	12:12'00.848
21	**22.775**	27.657	18.283	26.718	1'35.433	303,4	12:13'36.281
22	22.914	27.407	18.259	26.485	1'35.065	300,8	12:15'11.346

22° 11 K. SMITH (1'35.424)

Lap	Seg.1	Seg.2	Seg.3	Seg.4	Lap Time	km/h	Local Time
1							11:30'09.096
2	37.232	30.443	19.355	27.646	1'54.676P		11:32'03.772
3	24.215	28.665	19.479	27.114	1'39.473	254,7	11:33'43.245
4	24.049	27.975	18.719	26.740	1'37.483	274,1	11:35'20.728
5	23.005	27.911	18.496	26.781	1'36.193	**303,4**	11:36'56.921
6	23.075	27.715	18.308	**26.675**	1'35.773	296,7	11:38'32.694
7	23.027	27.919	18.315	27.266	1'36.527	297,5	11:40'09.221
8	23.565	28.090	19.013	6'48.458	7'59.126P	289,5	11:48'08.347
9	37.584	28.178	18.682	27.051	1'51.495P		11:49'59.842
10	22.903	30.142	18.447	26.902	1'38.394	295,9	11:51'38.236
11	22.976	27.766	18.366	26.765	1'35.873	296,7	11:53'14.109
12	**22.697**	27.620	18.302	26.980	1'35.599	298,3	11:54'49.708
13	23.825	28.346	18.613	6'29.094	7'39.878P	295,1	12:02'29.586

18/11/2022 P = Pits In/Out - C = Lap Time Cancelled

These data/results cannot be reproduced, stored and/or transmitted in whole or in part by any manner of electronic, mechanical, photocopying, recording, broadcasting or otherwise now known or herein after developed without the previous express consent by the copyright owner, except for reproduction in daily press and regular printed publications on sale to the public within 60 days of the event related to those data/results and always provided that copyright symbol appears together as follows below.
© DORNA WSBK ORGANIZATION Srl 2022

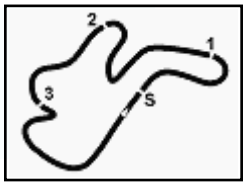

Phillip Island 4.445 m

Grand Ridge Brewery Australian Round, 17–20 November 2022
Chronological Analysis Free Practice 1st Session

14	36.453	28.239	18.308	26.814	1'49.814P		12:04'19.400
15	23.631	27.852	18.492	27.130	1'37.105	297,5	12:05'56.505
16	22.873	27.683	18.309	26.844	1'35.709	298,3	12:07'32.214
17	22.810	**27.491**	18.401	26.939	1'35.641	295,9	12:09'07.855
18	22.737	27.559	**18.280**	26.848	**1'35.424**	295,9	12:10'43.279
19	22.936	27.658	20.149	28.514	1'39.257	294,3	12:12'22.536

18/11/2022 P = Pits In/Out - C = Lap Time Cancelled

These data/results cannot be reproduced, stored and/or transmitted in whole or in part by any manner of electronic, mechanical, photocopying, recording, broadcasting or otherwise now known or herein after developed without the previous express consent by the copyright owner, except for reproduction in daily press and regular printed publications on sale to the public within 60 days of the event related to those data/results and always provided that copyright symbol appears together as follows below.
© DORNA WSBK ORGANIZATION Srl 2022