SBK SUPERSPORT FIM WORLD CHAMPIONSHIP

12.3

WorldSSP 102/06

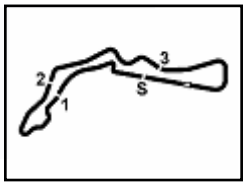

Autodrom Most 4.212 m

Prosecco DOC Czech Round, 29–31 July 2022
Chronological Analysis Tissot Superpole

1° 7 L. BALDASSARRI (1'34.952)

Lap	Seg.1	Seg.2	Seg.3	Seg.4	Lap Time	km/h	Local Time
1		26.174	27.319	25.500			10:28'01.637
2	23.787	24.367	25.676	24.123	1'37.953	249,6	10:29'39.590
3	23.594	25.084	27.507	24.143	1'40.328	253,1	10:31'19.918
4	23.189	23.798	24.861	23.893	1'35.741	**256,7**	10:32'55.659
5	23.297	23.666	25.073	23.724	1'35.760	254,3	10:34'31.419
6	**23.025**	**23.665**	**24.660**	**23.602**	**1'34.952**	254,3	10:36'06.371
7	23.237	23.792	24.780	23.649	1'35.458C	254,3	10:37'41.829
8	25.959	25.334	25.850	37.924	1'55.067CP	250,8	10:39'36.896
9	6'43.842	25.194	25.930	24.343	7'59.309P		10:47'36.205
10	23.243	42.722	25.780	24.053	1'55.798	250,8	10:49'32.003

2° 64 F. CARICASULO (1'35.110)

Lap	Seg.1	Seg.2	Seg.3	Seg.4	Lap Time	km/h	Local Time
1		26.357	28.713	31.371			10:28'03.158
2	23.798	24.188	25.134	23.996	1'37.116	250,2	10:29'40.274
3	23.489	24.792	26.349	24.149	1'38.779	**253,7**	10:31'19.053
4	23.492	23.953	24.906	23.736	1'36.087	250,8	10:32'55.140
5	23.253	23.726	24.691	23.808	1'35.478	251,3	10:34'30.618
6	23.156	23.795	24.794	23.644	1'35.389	251,3	10:36'06.007
7	23.274	24.670	26.229	38.436	1'52.609P	250,2	10:37'58.616
8	2'31.506	24.900	28.806	47.489	4'12.701CP		10:42'11.317
9	3'16.466	24.284	24.899	23.743	4'29.392P		10:46'40.709
10	23.176	**23.656**	**24.661**	23.617	**1'35.110**	251,9	10:48'15.819
11	**23.097**	23.697	24.780	**23.582**	1'35.156	251,3	10:49'50.975

3° 11 N. BULEGA (1'35.134)

Lap	Seg.1	Seg.2	Seg.3	Seg.4	Lap Time	km/h	Local Time
1		28.839	29.051	26.758			10:27'51.513
2	26.584	25.690	26.713	24.783	1'43.770	244,6	10:29'35.283
3	23.973	24.583	25.560	24.171	1'38.287	247,9	10:31'13.570
4	23.668	24.195	25.007	23.930	1'36.800	249,0	10:32'50.370
5	23.503	23.951	24.638	23.726	1'35.818	248,5	10:34'26.188
6	**23.294**	23.864	**24.566**	23.865	1'35.589	249,6	10:36'01.777
7	23.792	24.778	25.987	38.823	1'53.380P	249,0	10:37'55.157
8	1'55.941	24.753	25.599	24.221	3'10.514CP		10:41'05.671
9	24.074	24.859	25.979	39.260	1'54.172CP	245,1	10:42'59.843
10	2'26.733	24.428	24.958	23.863	3'39.982P		10:46'39.825
11	23.481	27.595	25.426	23.860	1'40.362	250,2	10:48'20.187
12	23.357	**23.625**	24.632	**23.520**	**1'35.134**	**251,9**	10:49'55.321

4° 77 D. AEGERTER (1'35.251)

Lap	Seg.1	Seg.2	Seg.3	Seg.4	Lap Time	km/h	Local Time
1		27.590	27.668	25.868			10:27'40.402
2	24.131	24.464	25.820	24.387	1'38.802	246,8	10:29'19.204
3	23.667	24.169	25.383	24.072	1'37.291	247,9	10:30'56.495
4	23.430	24.013	25.026	23.904	1'36.373	248,5	10:32'32.868
5	23.498	24.228	25.999	38.365	1'52.090P	248,5	10:34'24.958
6	2'40.700	24.623	25.292	24.113	3'54.728P		10:38'19.686
7	23.446	23.742	24.735	**23.542**	1'35.465	250,2	10:39'55.151
8	**23.280**	25.395	25.712	39.559	1'53.946CP	**252,5**	10:41'49.097
9	4'35.005	24.825	26.500	24.291	5'50.621P		10:47'39.718
10	23.415	**23.685**	**24.599**	23.552	**1'35.251**	250,2	10:49'14.969

5° 94 A. VERDOIA (1'35.292)

Lap	Seg.1	Seg.2	Seg.3	Seg.4	Lap Time	km/h	Local Time
1							10:25'06.315
2	45.932	27.076	28.238	26.115	2'07.361P		10:27'13.676
3	24.572	25.136	25.658	24.983	1'40.349	244,6	10:28'54.025
4	24.754	24.167	25.047	24.126	1'38.094	**253,7**	10:30'32.119
5	24.016	24.146	25.178	23.905	1'37.245	253,1	10:32'09.364
6	23.467	24.487	25.487	24.081	1'37.522	**253,7**	10:33'46.886
7	23.504	23.754	24.708	23.651	1'35.617	251,9	10:35'22.503
8	24.079	24.217	25.253	2'47.613	4'01.162P	252,5	10:39'23.665
9	42.897	24.630	25.370	4'34.114	6'07.011P		10:45'30.676
10	39.756	25.511	25.829	24.085	1'55.181P		10:47'25.857
11	23.925	23.845	24.663	23.824	1'36.257	248,5	10:49'02.114
12	**23.460**	**23.640**	**24.576**	**23.616**	**1'35.292**	249,0	10:50'37.406

6° 28 G. VAN STRAALEN (1'35.295)

Lap	Seg.1	Seg.2	Seg.3	Seg.4	Lap Time	km/h	Local Time
1		27.796	28.791	26.159			10:26'52.918
2	25.147	25.898	25.925	24.324	1'41.294	240,8	10:28'34.212
3	24.139	24.172	25.488	24.104	1'37.903	247,9	10:30'12.115
4	23.830	24.090	24.997	23.954	1'36.871	246,2	10:31'48.986
5	23.986	23.872	24.976	23.909	1'36.743	246,8	10:33'25.729
6	23.890	24.069	25.076	38.676	1'51.711P	245,7	10:35'17.440
7	3'33.452	24.745	25.171	24.039	4'47.407P		10:40'04.847
8	23.771	23.642	25.460	40.657	1'53.530CP	246,8	10:41'58.377
9	3'29.588	24.230	25.009	23.719	4'42.546P		10:46'40.923
10	**23.499**	23.704	24.488	23.722	1'35.413	**252,5**	10:48'16.336
11	23.616	**23.591**	**24.409**	**23.679**	**1'35.295**	247,9	10:49'51.631

7° 55 Y. MONTELLA (1'35.416)

Lap	Seg.1	Seg.2	Seg.3	Seg.4	Lap Time	km/h	Local Time
1		28.221	28.861	26.800			10:27'51.809
2	25.023	26.105	27.762	24.760	1'43.650	249,0	10:29'35.459
3	24.365	24.641	25.411	24.163	1'38.580	250,8	10:31'14.039
4	24.482	24.864	25.869	37.151	1'52.366P	**253,7**	10:33'06.405
5	2'51.466	25.330	25.397	24.004	4'06.197P		10:37'12.602
6	23.918	24.231	24.765	23.658	1'36.572	249,6	10:38'49.174
7	23.699	23.878	24.743	23.709	1'36.029C	251,9	10:40'25.203
8	32.874	26.632	27.065	42.710	2'09.281CP	252,5	10:42'34.484
9	2'59.420	28.595	25.796	24.465	4'18.276CP		10:46'52.760
10	24.137	24.130	24.776	23.744	1'36.787	252,5	10:48'29.547
11	**23.400**	**23.810**	**24.588**	**23.618**	**1'35.416**	252,5	10:50'04.963

8° 99 A. HUERTAS (1'35.425)

Lap	Seg.1	Seg.2	Seg.3	Seg.4	Lap Time	km/h	Local Time
1		27.197	29.395	26.224			10:27'14.468
2	24.443	24.887	25.213	23.905	1'38.448	**253,1**	10:28'52.916
3	23.712	23.828	24.870	23.729	1'36.139	250,8	10:30'29.055
4	23.692	23.900	25.031	23.910	1'36.533	247,9	10:32'05.588
5	32.281	24.193	26.175	23.842	1'46.491C	252,5	10:33'52.079
6	23.923	23.822	24.761	23.806	1'36.312	249,0	10:35'28.391
7	23.634	23.900	24.965	23.828	1'36.327	249,6	10:37'04.718
8	23.833	24.519	26.236	37.057	1'51.645CP	249,6	10:38'56.363
9	2'30.108	24.928	25.405	37.413	3'57.854CP		10:42'54.217
10	2'41.652	24.589	25.309	24.553	3'56.103P		10:46'50.320
11	**23.551**	**23.631**	**24.621**	**23.622**	**1'35.425**	251,9	10:48'25.745
12	23.744	25.322	24.792	23.700	1'37.558	248,5	10:50'03.303

9° 3 R. DE ROSA (1'35.487)

Lap	Seg.1	Seg.2	Seg.3	Seg.4	Lap Time	km/h	Local Time
1		27.006	27.646	25.686			10:27'42.364
2	24.429	24.686	25.463	24.215	1'38.793	249,0	10:29'21.157
3	23.786	24.120	25.107	24.057	1'37.070	248,5	10:30'58.227
4	23.648	23.931	24.970	23.964	1'36.513	251,3	10:32'34.740
5	24.855	26.557	26.679	41.121	1'59.212P	251,3	10:34'33.952
6	2'38.330	24.552	25.202	24.010	3'52.094P		10:38'26.046
7	23.637	23.717	**24.660**	**23.694**	1'35.708	251,3	10:40'01.754
8	23.601	23.676	28.184	45.472	2'00.933CP	251,9	10:42'02.687
9	4'21.822	24.714	26.450	24.589	5'37.575P		10:47'40.262

30/07/2022 P = Pits In/Out - C = Lap Time Cancelled

These data/results cannot be reproduced, stored and/or transmitted in whole or in part by any manner of electronic, mechanical, photocopying, recording, broadcasting or otherwise now known or herein after developed without the previous express consent by the copyright owner, except for reproduction in daily press and regular printed publications on sale to the public within 60 days of the event related to those data/results and always provided that copyright symbol appears together as follows below.
© DORNA WSBK ORGANIZATION Srl 2022

PIRELLI
SBK TISSOT OFFICIAL TIMEKEEPER

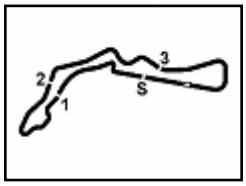

Autodrom Most 4.212 m

Prosecco DOC Czech Round, 29-31 July 2022
Chronological Analysis Tissot Superpole

10	**23.395**	**23.639**	24.745	23.708	**1'35.487**	**254,3**	10:49'15.749
12	**23.330**	23.839	25.013	24.038	1'36.220	254,3	10:50'03.089

10° 53 V. DEBISE (1'35.612)

Lap	Seg.1	Seg.2	Seg.3	Seg.4	Lap Time	km/h	Local Time
1							10:24'54.751
2	43.709	25.525	26.466	25.078	2'00.778P		10:26'55.529
3	24.163	24.407	25.563	24.162	1'38.295	244,0	10:28'33.824
4	23.549	24.067	25.104	24.057	1'36.777	246,8	10:30'10.601
5	23.639	23.806	24.915	23.936	1'36.296	246,8	10:31'46.897
6	23.578	23.925	24.890	23.950	1'36.343	247,3	10:33'23.240
7	23.850	24.016	25.139	2'52.417	4'05.422P	247,9	10:37'28.662
8	43.430	24.580	25.467	23.996	1'57.473P		10:39'26.135
9	23.861	23.772	27.366	24.954	1'39.953C	246,2	10:41'06.088
10	25.277	25.481	27.010	2'57.305	4'15.073CP	215,6	10:45'21.161
11	40.589	25.474	26.285	24.496	1'56.844P		10:47'18.005
12	**23.359**	24.310	25.174	23.922	1'36.765	250,8	10:48'54.770
13	23.447	**23.694**	**24.678**	**23.793**	**1'35.612**	**251,9**	10:50'30.382

11° 50 O. VOSTATEK (1'35.662)

Lap	Seg.1	Seg.2	Seg.3	Seg.4	Lap Time	km/h	Local Time
1							10:25'19.344
2	41.075	27.095	28.419	26.383	2'02.972P		10:27'22.316
3	24.832	25.010	25.989	24.843	1'40.674	242,4	10:29'02.990
4	24.055	24.413	25.409	24.369	1'38.246	245,7	10:30'41.236
5	23.887	24.138	24.999	24.145	1'37.169	247,9	10:32'18.405
6	23.758	24.190	25.081	24.115	1'37.144	249,6	10:33'55.549
7	23.513	24.120	25.409	24.556	1'37.598	247,3	10:35'33.147
8	23.548	23.950	24.989	23.991	1'36.478	247,9	10:37'09.625
9	23.581	24.007	25.030	24.121	1'36.739	242,9	10:38'46.364
10	24.037	27.295	25.000	24.094	1'40.426C	244,0	10:40'26.790
11	23.436	25.637	28.886	41.025	1'58.984CP	247,3	10:42'25.774
12	3'44.803	25.574	25.772	24.057	5'00.206P		10:47'25.980
13	23.930	23.948	24.900	23.777	1'36.555	**254,3**	10:49'02.535
14	**23.427**	**23.871**	**24.594**	**23.770**	**1'35.662**	247,9	10:50'38.197

12° 61 C. ONCU (1'35.685)

Lap	Seg.1	Seg.2	Seg.3	Seg.4	Lap Time	km/h	Local Time
1		28.164	29.302	25.825			10:27'14.690
2	24.784	25.261	25.950	24.593	1'40.588	**253,7**	10:28'55.278
3	23.965	24.090	24.840	23.664	1'36.559	251,3	10:30'31.837
4	23.790	23.908	24.943	23.659	1'36.300	253,1	10:32'08.137
5	23.673	25.405	26.606	24.507	1'40.191	253,1	10:33'48.328
6	**23.470**	23.826	24.864	23.681	1'35.841	251,3	10:35'24.169
7	24.101	24.825	25.844	37.031	1'51.801P	250,8	10:37'15.970
8	3'24.474	33.167	30.094	39.880	5'07.615CP		10:42'23.585
9	3'14.064	24.266	25.233	24.573	4'28.136P		10:46'51.721
10	23.557	23.813	24.765	**23.605**	1'35.740	250,2	10:48'27.461
11	23.550	**23.646**	**24.753**	23.736	**1'35.685**	253,1	10:50'03.146

13° 54 B. SOFUOGLU (1'35.982)

Lap	Seg.1	Seg.2	Seg.3	Seg.4	Lap Time	km/h	Local Time
1		28.736	28.526	25.183			10:28'53.923
2	25.150	25.205	25.904	24.306	1'40.565	253,1	10:30'34.488
3	23.865	24.363	25.375	24.147	1'37.750	255,5	10:32'12.238
4	23.630	24.114	25.238	24.084	1'37.066	255,5	10:33'49.304
5	23.461	23.880	25.054	23.974	1'36.369	256,7	10:35'25.673
6	23.409	24.099	25.550	24.328	1'37.386	**260,3**	10:37'03.059
7	23.372	23.896	**24.805**	**23.909**	**1'35.982**	253,1	10:38'39.041
8	23.398	29.980	25.389	24.301	1'43.068C	253,7	10:40'22.109
9	23.399	29.240	30.118	48.309	2'11.066CP	252,5	10:42'33.175
10	3'02.370	24.651	25.432	24.231	4'16.684P		10:46'49.859
11	23.546	**23.765**	25.432	24.267	1'37.010	253,1	10:48'26.869

14° 23 I. VINALES (1'36.071)

Lap	Seg.1	Seg.2	Seg.3	Seg.4	Lap Time	km/h	Local Time
1							10:25'05.728
2	46.590	27.335	28.498	25.881	2'08.304P		10:27'14.032
3	24.499	25.251	25.697	24.579	1'40.026	251,3	10:28'54.058
4	**23.694**	24.348	25.267	24.130	1'37.439	**254,9**	10:30'31.497
5	24.443	24.144	25.225	23.990	1'37.802	252,5	10:32'09.299
6	29.755	25.022	25.650	40.398	2'00.825CP	251,9	10:34'10.124
7	3'53.963	29.536	25.755	24.318	5'13.572P		10:39'23.696
8	28.496	24.210	25.273	24.346	1'42.325C	246,2	10:41'06.021
9	25.109	25.486	27.051	48.335	2'05.981CP	242,9	10:43'12.002
10	2'38.046	24.553	25.743	24.342	3'52.684P		10:47'04.686
11	23.739	24.056	24.897	23.830	1'36.522	252,5	10:48'41.208
12	23.762	**23.825**	**24.801**	**23.683**	**1'36.071**	252,5	10:50'17.279

15° 56 P. SEBESTYEN (1'36.090)

Lap	Seg.1	Seg.2	Seg.3	Seg.4	Lap Time	km/h	Local Time
1		26.851	27.425	25.275			10:28'20.694
2	24.310	24.627	25.821	24.337	1'39.095	245,1	10:29'59.789
3	23.721	24.213	25.244	24.064	1'37.242	247,9	10:31'37.031
4	23.492	24.006	25.115	24.029	1'36.642	249,6	10:33'13.673
5	23.480	29.612	26.721	25.606	1'45.419	250,8	10:34'59.092
6	23.694	24.112	25.300	24.235	1'37.341	250,8	10:36'36.433
7	23.649	24.682	25.839	38.061	1'52.231P	247,9	10:38'28.664
8	7'52.540	24.922	25.905	24.310	9'07.677P		10:47'36.341
9	**23.461**	**23.848**	**24.878**	**23.903**	**1'36.090**	**253,7**	10:49'12.431

16° 38 H. SOOMER (1'36.174)

Lap	Seg.1	Seg.2	Seg.3	Seg.4	Lap Time	km/h	Local Time
1		25.480	26.231	24.816			10:26'56.469
2	23.963	24.624	25.566	24.135	1'38.288	250,2	10:28'34.757
3	23.850	24.064	25.780	23.937	1'37.631	251,9	10:30'12.388
4	23.910	23.976	25.049	23.813	1'36.748	**253,1**	10:31'49.136
5	24.036	23.963	25.006	23.921	1'36.926	252,5	10:33'26.062
6	23.814	24.228	25.262	24.245	1'37.549	250,8	10:35'03.611
7	23.531	24.006	25.208	23.965	1'36.710	250,2	10:36'40.321
8	23.828	24.369	25.503	24.499	1'38.199	250,2	10:38'18.520
9	23.549	23.839	24.975	**23.811**	**1'36.174**	249,6	10:39'54.694
10	**23.411**	23.873	25.776	40.005	1'53.065CP	249,6	10:41'47.759
11	4'00.834	25.055	25.871	24.467	5'16.227P		10:47'03.986
12	23.779	23.987	24.860	23.854	1'36.480	251,9	10:48'40.466
13	23.783	**23.704**	**24.844**	24.149	1'36.480	249,0	10:50'16.946

17° 66 N. TUULI (1'36.211)

Lap	Seg.1	Seg.2	Seg.3	Seg.4	Lap Time	km/h	Local Time
1		28.824	28.920	26.711			10:27'51.638
2	24.960	24.901	25.928	24.396	1'40.185	245,1	10:29'31.823
3	23.797	23.994	25.009	23.841	1'36.641	246,2	10:31'08.464
4	23.573	23.801	25.066	**23.771**	**1'36.211**	247,9	10:32'44.675
5	23.991	24.931	25.877	38.491	1'53.290P	247,9	10:34'37.965
6	2'30.025	24.490	24.865	23.923	3'43.303P		10:38'21.268

18° 44 S. ODENDAAL (1'36.315)

Lap	Seg.1	Seg.2	Seg.3	Seg.4	Lap Time	km/h	Local Time
1							10:25'05.365
2	44.422	26.930	27.909	26.268	2'05.529P		10:27'10.894
3	25.143	25.174	26.793	24.834	1'41.944	242,4	10:28'52.838
4	24.114	24.214	25.388	24.042	1'37.758	244,6	10:30'30.596
5	23.985	24.122	25.149	23.832	1'37.088	248,5	10:32'07.684
6	23.869	25.347	25.713	24.092	1'39.021	249,6	10:33'46.705

30/07/2022 P = Pits In/Out - C = Lap Time Cancelled

These data/results cannot be reproduced, stored and/or transmitted in whole or in part by any manner of electronic, mechanical, photocopying, recording, broadcasting or otherwise now known or herein after developed without the previous express consent by the copyright owner, except for reproduction in daily press and regular printed publications on sale to the public within 60 days of the event related to those data/results and always provided that copyright symbol appears together as follows below.
© DORNA WSBK ORGANIZATION Srl 2022

PIRELLI
SBK OFFICIAL TIMEKEEPER TISSOT

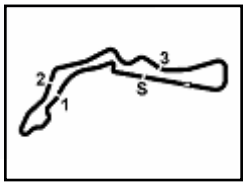

Autodrom Most 4.212 m

Prosecco DOC Czech Round, 29-31 July 2022

Chronological Analysis Tissot Superpole

7	23.822	24.013	**24.733**	23.747	**1'36.315**	246,8	10:35'23.020
8	25.560	24.911	25.527	37.728	1'53.726P	**250,8**	10:37'16.746
9	2'01.832	24.789	25.250	24.224	3'16.095CP		10:40'32.841
10	23.965	25.038	27.004	42.533	1'58.540CP	247,9	10:42'31.381
11	3'08.162	26.012	25.383	23.978	4'23.535P		10:46'54.916
12	**23.709**	24.059	24.810	**23.738**	1'36.316	247,3	10:48'31.232
13	23.834	**23.927**	24.815	23.860	1'36.436	248,5	10:50'07.668

19° 10 U. ORRADRE (1'36.334)

Lap	Seg.1	Seg.2	Seg.3	Seg.4	Lap Time	km/h	Local Time
1							10:25'27.630
2	51.157	27.868	28.364	26.399	2'13.788P		10:27'41.418
3	24.622	25.023	25.718	24.737	1'40.100	245,1	10:29'21.518
4	24.023	24.307	25.151	24.212	1'37.693	249,0	10:30'59.211
5	23.833	24.047	**25.023**	24.222	1'37.125	249,0	10:32'36.336
6	23.750	24.910	25.781	42.573	1'57.014P	248,5	10:34'33.350
7	2'34.205	25.226	25.453	24.300	3'49.184CP		10:38'22.534
8	23.824	24.105	25.056	24.194	1'37.179	250,8	10:39'59.713
9	**23.469**	24.020	28.206	43.365	1'59.060CP	250,2	10:41'58.773
10	4'02.510	26.117	26.520	25.337	5'20.484P		10:47'19.257
11	23.570	24.086	25.292	24.110	1'37.058	**251,3**	10:48'56.315
12	23.497	**24.009**	25.043	**23.785**	**1'36.334**	250,8	10:50'32.649

20° 69 T. BOOTH-AMOS (1'36.344)

Lap	Seg.1	Seg.2	Seg.3	Seg.4	Lap Time	km/h	Local Time
1							10:25'33.880
2	45.693	27.473	27.586	25.852	2'06.604P		10:27'40.484
3	24.321	24.514	25.619	24.319	1'38.773	245,7	10:29'19.257
4	23.936	24.174	25.225	23.997	1'37.332	246,8	10:30'56.589
5	23.647	24.009	25.058	23.958	1'36.672	250,8	10:32'33.261
6	23.660	**23.984**	25.779	39.440	1'52.863P	250,2	10:34'26.124
7	4'36.165	29.852	27.981	25.529	5'59.527CP		10:40'25.651
8	23.829	27.188	29.488	44.228	2'04.733CP	250,8	10:42'30.384
9	3'50.507	25.238	26.083	24.194	5'06.022P		10:47'36.406
10	**23.634**	24.022	**24.871**	**23.817**	**1'36.344**	**252,5**	10:49'12.750

21° 62 S. MANZI (1'36.498)

Lap	Seg.1	Seg.2	Seg.3	Seg.4	Lap Time	km/h	Local Time
1		19'12.021	25.927	24.477			10:47'03.851
2	23.726	23.980	24.944	**23.889**	1'36.539	250,2	10:48'40.390
3	**23.501**	**23.897**	**24.903**	24.197	**1'36.498**	**251,9**	10:50'16.888

22° 73 M. KOFLER (1'36.525)

Lap	Seg.1	Seg.2	Seg.3	Seg.4	Lap Time	km/h	Local Time
1							10:25'08.805
2	43.263	27.031	28.727	26.122	2'05.143P		10:27'13.948
3	24.989	25.460	26.075	25.250	1'41.774	251,3	10:28'55.722
4	24.153	24.596	26.258	24.372	1'39.379	253,1	10:30'35.101
5	24.039	24.263	25.501	24.188	1'37.991	251,3	10:32'13.092
6	23.975	24.884	26.362	37.056	1'52.277P	251,3	10:34'05.369
7	3'49.474	26.095	26.456	27.601	5'09.626P		10:39'14.995
8	23.892	24.032	25.194	24.130	1'37.248C	250,2	10:40'52.243
9	24.439	25.957	26.961	38.437	1'55.794CP	247,9	10:42'48.037
10	3'33.489	24.897	25.962	24.220	4'48.568P		10:47'36.605
11	**23.635**	**24.000**	**25.022**	**23.868**	**1'36.525**	**255,5**	10:49'13.130

23° 32 O. BAYLISS (1'36.594)

Lap	Seg.1	Seg.2	Seg.3	Seg.4	Lap Time	km/h	Local Time
1							10:25'07.324
2	44.476	27.157	28.917	26.329	2'06.879P		10:27'14.203
3	24.983	25.348	26.005	24.962	1'41.298	**254,9**	10:28'55.501
4	23.948	24.499	25.419	24.271	1'38.137	252,5	10:30'33.638
5	23.820	24.283	25.110	24.197	1'37.410	249,6	10:32'11.048
6	23.782	24.407	25.202	24.317	1'37.708	250,8	10:33'48.756
7	23.661	24.040	**25.003**	24.055	1'36.759	253,7	10:35'25.515
8	24.204	24.797	25.584	37.552	1'52.137P	251,3	10:37'17.652
9	2'05.101	24.647	25.408	24.465	3'19.621CP		10:40'37.273
10	23.908	25.461	26.861	41.555	1'57.785CP	249,0	10:42'35.058
11	2'53.183	24.553	25.314	24.005	4'07.055P		10:46'42.113
12	**23.637**	**23.996**	25.033	24.161	1'36.827	251,9	10:48'18.940
13	23.665	24.011	25.018	**23.900**	**1'36.594**	250,2	10:49'55.534

24° 17 K. SMITH (1'36.699)

Lap	Seg.1	Seg.2	Seg.3	Seg.4	Lap Time	km/h	Local Time
1							10:26'17.493
2	42.745	27.117	26.944	25.226	2'02.032P		10:28'19.525
3	24.273	24.456	25.412	24.133	1'38.274	242,9	10:29'57.799
4	23.893	24.303	25.104	24.167	1'37.467	244,0	10:31'35.266
5	24.000	24.325	**24.936**	24.088	1'37.349	243,5	10:33'12.615
6	25.854	24.951	25.681	40.672	1'57.158CP	244,0	10:35'09.773
7	1'56.664	24.757	25.177	24.085	3'10.683P		10:38'20.456
8	23.932	24.327	25.130	24.408	1'37.797	246,8	10:39'58.253
9	**23.575**	**23.906**	26.747	42.753	1'56.981CP	245,7	10:41'55.234
10	4'07.590	24.842	26.063	24.711	5'23.206P		10:47'18.440
11	23.628	24.060	25.071	23.940	**1'36.699**	**250,8**	10:48'55.139
12	23.826	24.026	25.042	**23.873**	1'36.767	249,0	10:50'31.906

25° 24 L. TACCINI (1'36.757)

Lap	Seg.1	Seg.2	Seg.3	Seg.4	Lap Time	km/h	Local Time
1		27.139	28.041	27.339			10:27'04.789
2	25.354	25.783	26.296	25.096	1'42.529	249,0	10:28'47.318
3	24.482	24.613	25.414	24.269	1'38.778	249,0	10:30'26.096
4	24.218	24.458	27.000	24.587	1'40.263	249,6	10:32'06.359
5	24.176	24.378	25.373	24.205	1'38.132	250,2	10:33'44.491
6	23.929	24.351	25.214	24.332	1'37.826	246,8	10:35'22.317
7	23.989	24.283	25.365	24.079	1'37.716	247,9	10:37'00.033
8	23.847	24.131	25.210	24.112	1'37.300	247,9	10:38'37.333
9	24.799	28.616	27.488	24.587	1'45.490C	249,6	10:40'22.823
10	23.863	26.948	28.296	42.030	2'01.137CP	250,2	10:42'23.960
11	3'24.790	25.023	25.955	24.386	4'40.154P		10:47'04.114
12	23.974	**24.061**	25.052	24.125	1'37.212	253,1	10:48'41.326
13	**23.801**	24.064	**24.968**	**23.924**	**1'36.757**	**258,5**	10:50'18.083

26° 22 F. FULIGNI (1'37.002)

Lap	Seg.1	Seg.2	Seg.3	Seg.4	Lap Time	km/h	Local Time
1							10:25'07.866
2	44.694	27.463	28.706	26.555	2'07.418P		10:27'15.284
3	24.907	24.931	25.900	25.152	1'40.890	244,6	10:28'56.174
4	24.302	24.438	25.898	24.566	1'39.204	250,8	10:30'35.378
5	24.174	26.365	26.130	24.755	1'41.424	**253,7**	10:32'16.802
6	24.184	24.244	25.306	24.252	1'37.986	246,2	10:33'54.788
7	24.074	24.252	25.384	40.039	1'53.749P	247,3	10:35'48.537
8	2'30.389	25.298	25.875	24.486	3'46.048P		10:39'34.585
9	24.087	24.120	25.212	24.885	1'38.304C	243,5	10:41'12.889
10	25.188	25.267	25.537	43.640	1'59.632CP	241,3	10:43'12.521
11	2'43.919	28.322	26.682	25.493	4'04.416P		10:47'16.937
12	24.159	24.826	25.807	25.060	1'39.852	249,0	10:48'56.789
13	**23.881**	**23.933**	**25.123**	**24.065**	**1'37.002**	249,6	10:50'33.791

27° 52 P. HOBELSBERGER (1'37.063)

Lap	Seg.1	Seg.2	Seg.3	Seg.4	Lap Time	km/h	Local Time
1							10:25'00.240
2	43.032	26.625	28.095	26.693	2'04.445P		10:27'04.685
3	25.064	25.728	26.173	24.722	1'41.687	244,0	10:28'46.372

30/07/2022 P = Pits In/Out - C = Lap Time Cancelled

These data/results cannot be reproduced, stored and/or transmitted in whole or in part by any manner of electronic, mechanical, photocopying, recording, broadcasting or otherwise now known or herein after developed without the previous express consent by the copyright owner, except for reproduction in daily press and regular printed publications on sale to the public within 60 days of the event related to those data/results and always provided that copyright symbol appears together as follows below.

© DORNA WSBK ORGANIZATION Srl 2022

PIRELLI

SBK TISSOT OFFICIAL TIMEKEEPER

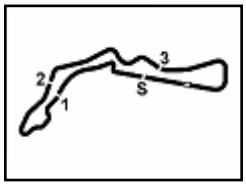

Autodrom Most 4.212 m

Prosecco DOC Czech Round, 29-31 July 2022
Chronological Analysis Tissot Superpole

4	27.683	25.381	26.431	24.058	1'43.553	247,9	10:30'29.925
5	23.876	24.224	25.053	**23.910**	**1'37.063**	249,6	10:32'06.988
6	26.642	26.271	25.758	37.419	1'56.090P	**252,5**	10:34'03.078
7	3'55.034	25.680	26.437	24.195	5'11.346P		10:39'14.424
8	**23.649**	**23.870**	**24.795**	23.804	1'36.118C	247,9	10:40'50.542
9	27.573	26.057	26.869	38.768	1'59.267CP	248,5	10:42'49.809
10	2'49.554	27.828	29.845	40.380	4'27.607P		10:47'17.416
11	1'29.785	37.028	27.413	28.361	3'02.587P		10:50'20.003

8	24.634	24.897	25.794	24.644	1'39.969	242,9	10:38'00.597
9	**24.590**	24.856	25.604	**24.568**	**1'39.618**	242,4	10:39'40.215
10	24.623	**24.785**	25.961	48.664	2'04.033CP	242,9	10:41'44.248
11	4'38.913	25.933	26.447	25.252	5'56.545P		10:47'40.793
12	24.899	25.885	25.742	24.578	1'41.104	**247,3**	10:49'21.897

28° 6 J. BUIS (1'37.400)

Lap	Seg.1	Seg.2	Seg.3	Seg.4	Lap Time	km/h	Local Time
1							10:25'01.873
2	41.768	26.637	27.834	26.724	2'02.963P		10:27'04.836
3	25.030	25.789	26.288	24.501	1'41.608	249,0	10:28'46.444
4	24.230	24.433	26.030	24.499	1'39.192	250,8	10:30'25.636
5	24.363	24.646	25.801	24.313	1'39.123	247,3	10:32'04.759
6	29.504	34.699	26.878	38.819	2'09.900CP	248,5	10:34'14.659
7	3'41.410	25.684	26.250	27.200	5'00.544CP		10:39'15.203
8	24.306	24.315	**25.340**	24.190	1'38.151C	**252,5**	10:40'53.354
9	25.122	25.872	26.861	39.855	1'57.710CP	251,3	10:42'51.064
10	3'05.854	27.339	26.967	24.817	4'24.977P		10:47'16.041
11	24.185	24.689	25.796	23.995	1'38.665	250,8	10:48'54.706
12	**24.077**	**24.063**	25.374	**23.886**	**1'37.400**	246,8	10:50'32.106

29° 25 M. BRENNER (1'37.454)

Lap	Seg.1	Seg.2	Seg.3	Seg.4	Lap Time	km/h	Local Time
1							10:26'26.579
2	41.158	28.148	28.420	26.924	2'04.650P		10:28'31.229
3	25.367	25.935	26.984	38.419	1'56.705P	241,9	10:30'27.934
4	3'11.821	26.011	27.038	25.408	4'30.278P		10:34'58.212
5	24.700	24.662	25.651	24.358	1'39.371	243,5	10:36'37.583
6	24.130	24.629	25.271	24.236	1'38.266	246,2	10:38'15.849
7	24.034	**24.170**	25.188	24.062	**1'37.454**	245,7	10:39'53.303
8	23.997	24.273	25.705	40.988	1'54.963CP	246,8	10:41'48.266
9	4'08.415	27.366	27.047	24.903	5'27.731P		10:47'15.997
10	24.048	26.626	26.249	25.634	1'42.557	244,0	10:48'58.554
11	**23.939**	24.538	**25.094**	**23.989**	1'37.560	**252,5**	10:50'36.114

30° 21 B. CURRIE (1'38.390)

Lap	Seg.1	Seg.2	Seg.3	Seg.4	Lap Time	km/h	Local Time
1							10:25'01.607
2	43.095	27.069	27.360	26.193	2'03.717P		10:27'05.324
3	25.682	25.645	26.761	24.547	1'42.635	249,0	10:28'47.959
4	24.361	24.509	**25.470**	**24.050**	**1'38.390**	249,0	10:30'26.349
5	24.336	24.524	25.809	24.286	1'38.955	251,3	10:32'05.304
6	30.111	32.739	25.702	38.108	2'06.660CP	249,6	10:34'11.964
7	3'45.338	27.266	26.382	25.312	5'04.298CP		10:39'16.262
8	24.120	24.458	25.647	24.149	1'38.374C	249,0	10:40'54.636
9	25.708	25.957	27.309	39.047	1'58.021CP	250,2	10:42'52.657
10	3'03.278	29.364	28.316	25.797	4'26.755P		10:47'19.412
11	24.263	24.502	25.785	24.261	1'38.811	**252,5**	10:48'58.223
12	**23.946**	**24.316**	26.271	24.205	1'38.738	250,8	10:50'36.961

31° 89 P. HOMOLA (1'39.618)

Lap	Seg.1	Seg.2	Seg.3	Seg.4	Lap Time	km/h	Local Time
1							10:25'50.273
2	41.575	26.868	28.293	26.679	2'03.415P		10:27'53.688
3	25.990	25.935	26.644	25.390	1'43.959	241,9	10:29'37.647
4	25.446	25.344	26.244	24.993	1'42.027	242,9	10:31'19.674
5	24.799	25.156	25.753	25.020	1'40.728	244,6	10:33'00.402
6	24.855	25.158	25.821	24.756	1'40.590	242,4	10:34'40.992
7	24.654	24.900	**25.498**	24.584	1'39.636	242,9	10:36'20.628

30/07/2022 P = Pits In/Out - C = Lap Time Cancelled

These data/results cannot be reproduced, stored and/or transmitted in whole or in part by any manner of electronic, mechanical, photocopying, recording, broadcasting or otherwise now known or herein after developed without the previous express consent by the copyright owner, except for reproduction in daily press and regular printed publications on sale to the public within 60 days of the event related to those data/results and always provided that copyright symbol appears together as follows below.
© DORNA WSBK ORGANIZATION Srl 2022

PIRELLI

SBK TISSOT OFFICIAL TIMEKEEPER