SBK SUPERSPORT FIM WORLD CHAMPIONSHIP

9.3

WorldSSP 102/04

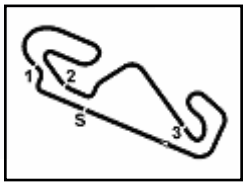

Circuit de Barcelona 4.657 m

Prosecco DOC Catalunya, 5–7 May 2023
Chronological Analysis Free Practice 2nd Session

1° 11 N. BULEGA (1'44.740)

Lap	Seg.1	Seg.2	Seg.3	Seg.4	Lap Time	km/h	Local Time
1		33.853	22.073	32.131		143,2	16:02'59.966
2	18.667	32.864	21.832	32.173	1'45.536C	269,3	16:04'45.502
3	18.754	33.052	21.864	31.977	1'45.647	268,7	16:06'31.149
4	18.647	33.033	21.796	32.093	1'45.569	269,3	16:08'16.718
5	18.631	33.155	21.952	32.243	1'45.981	268,7	16:10'02.699
6	18.760	33.242	21.908	32.255	1'46.165	269,3	16:11'48.864
7	18.758	33.289	22.089	32.287	1'46.423	269,3	16:13'35.287
8	18.713	33.264	21.947	32.317	1'46.241	269,3	16:15'21.528
9	18.842	33.274	21.973	32.249	1'46.338	269,3	16:17'07.866
10	18.647	33.309	21.950	32.256	1'46.162	270,0	16:18'54.028
11	18.823	33.214	22.044	32.358	1'46.439	269,3	16:20'40.467
12	18.763	33.413	22.022	32.333	1'46.531C	270,0	16:22'26.998
13	18.685	33.338	22.014	32.410	1'46.447	270,7	16:24'13.445
14	19.022	34.388	22.975	47.280	2'03.665P	275,5	16:26'17.110
15	6'29.318	33.531	21.907	31.809	7'56.565CP	159,5	16:34'13.675
16	18.493	**32.713**	**21.710**	**31.824**	**1'44.740**	270,0	16:35'58.415
17	**18.452**	32.769	21.780	31.915	1'44.916	272,7	16:37'43.331
18	**18.452**	32.958	21.777	31.861	1'45.048	274,8	16:39'28.379
19	18.552	32.962	21.778	31.982	1'45.274	273,4	16:41'13.653
20	18.595	33.084	22.045	32.148	1'45.872	**276,9**	16:42'59.525
21	18.608	33.070	21.913	32.095	1'45.686	272,0	16:44'45.211
22	18.653	33.042	21.852	32.137	1'45.684	269,3	16:46'30.895

2° 66 N. TUULI (1'45.487)

Lap	Seg.1	Seg.2	Seg.3	Seg.4	Lap Time	km/h	Local Time
1		34.333	22.706	32.681		190,8	16:03'09.123
2	18.806	33.465	22.231	32.725	1'47.227	270,7	16:04'56.350
3	18.687	33.374	22.025	32.383	1'46.469	269,3	16:06'42.819
4	18.651	33.394	21.967	32.467	1'46.479	269,3	16:08'29.298
5	19.771	35.170	22.450	44.929	2'02.320P	268,7	16:10'31.618
6	8'14.876	34.080	22.440	32.615	9'44.011P	173,6	16:20'15.629
7	18.968	34.040	22.280	32.544	1'47.832C	268,7	16:22'03.461
8	18.616	33.643	22.775	32.883	1'47.917C	267,3	16:23'51.378
9	18.606	33.498	22.101	32.399	1'46.604	269,3	16:25'37.982
10	18.570	33.407	22.173	45.152	1'59.302P	270,7	16:27'37.284
11	6'47.956	36.021	22.471	32.743	8'19.191P	172,5	16:35'56.475
12	18.575	33.233	21.916	**32.033**	1'45.757	268,0	16:37'42.232
13	18.434	**33.066**	**21.898**	32.089	**1'45.487**	272,7	16:39'27.719
14	**18.349**	33.151	21.950	32.169	1'45.619	**274,1**	16:41'13.338
15	18.420	33.179	22.135	44.436	1'58.170	270,7	16:43'11.508
16	18.683	34.528	22.903	32.390	1'48.504	273,4	16:45'00.012

3° 64 F. CARICASULO (1'45.594)

Lap	Seg.1	Seg.2	Seg.3	Seg.4	Lap Time	km/h	Local Time
1		34.432	22.586	32.780		157,0	16:03'07.167
2	18.813	33.593	22.175	32.542	1'47.123	270,0	16:04'54.290
3	18.610	33.545	22.203	32.717	1'47.075	271,4	16:06'41.365
4	18.538	33.318	22.056	32.542	1'46.454	270,7	16:08'27.819
5	20.936	36.224	22.421	45.060	2'04.641P	270,7	16:10'32.460
6	7'55.106	34.123	22.276	32.703	9'24.208P	161,4	16:19'56.668
7	18.736	33.658	22.151	32.506	1'47.051C	269,3	16:21'43.719
8	18.566	33.693	22.236	32.485	1'46.980C	270,0	16:23'30.699
9	18.636	33.649	22.067	32.533	1'46.885	270,0	16:25'17.584
10	18.499	33.464	22.083	32.580	1'46.626	272,0	16:27'04.210
11	18.587	33.757	22.387	45.022	1'59.753P	**273,4**	16:29'03.963
12	7'04.066	33.656	22.017	32.476	8'32.215P	162,9	16:37'36.178
13	18.401	**33.046**	21.993	**32.154**	**1'45.594**	271,4	16:39'21.772
14	**18.367**	33.191	21.939	32.171	1'45.668	272,0	16:41'07.440
15	18.369	33.305	21.955	32.252	1'45.881	272,0	16:42'53.321
16	18.520	33.367	**21.828**	32.265	1'45.980	271,4	16:44'39.301
17	18.550	33.428	22.127	32.440	1'46.545	272,0	16:46'25.846

4° 62 S. MANZI (1'45.646)

Lap	Seg.1	Seg.2	Seg.3	Seg.4	Lap Time	km/h	Local Time
1		34.399	22.326	32.537		162,4	16:03'26.724
2	18.620	33.283	22.087	32.389	1'46.379	268,0	16:05'13.103
3	18.668	33.366	22.064	32.220	1'46.318	268,7	16:06'59.421
4	19.224	35.790	23.321	47.377	2'05.712P	269,3	16:09'05.133
5	11'31.066	33.734	22.112	32.416	12'59.328CP	149,8	16:22'04.461
6	18.610	**33.178**	21.949	32.260	1'45.997C	271,4	16:23'50.458
7	18.656	33.261	21.912	32.178	1'46.007	268,0	16:25'36.465
8	18.482	33.202	22.108	32.086	1'45.878	270,7	16:27'22.343
9	18.581	33.276	21.995	32.149	1'46.001	270,0	16:29'08.344
10	18.486	33.213	21.888	**32.059**	**1'45.646**	269,3	16:30'53.990
11	18.541	33.394	21.869	32.220	1'46.024	273,4	16:32'40.014
12	18.477	33.307	21.954	32.188	1'45.926C	270,7	16:34'25.940
13	18.511	33.282	**21.828**	32.227	1'45.848	273,4	16:36'11.788
14	18.437	33.275	21.983	32.199	1'45.894	274,1	16:37'57.682
15	18.434	33.351	21.915	32.259	1'45.959	272,7	16:39'43.641
16	18.435	33.658	21.909	32.279	1'46.281C	273,4	16:41'29.922
17	18.515	33.450	21.903	32.259	1'46.127	272,7	16:43'16.049
18	**18.385**	33.532	22.017	32.455	1'46.389	**278,4**	16:45'02.438

5° 32 D. BAYLISS (1'45.749)

Lap	Seg.1	Seg.2	Seg.3	Seg.4	Lap Time	km/h	Local Time
1		34.267	22.619	32.750		193,5	16:01'52.550
2	18.850	33.309	22.195	32.450	1'46.804	267,3	16:03'39.354
3	18.825	33.504	22.472	32.603	1'47.404	268,0	16:05'26.758
4	18.654	33.400	22.241	32.314	1'46.609	267,3	16:07'13.367
5	18.645	33.500	22.218	33.389	1'47.752	268,7	16:09'01.119
6	18.885	33.490	22.272	32.561	1'47.208	264,1	16:10'48.327
7	18.809	33.530	22.127	32.644	1'47.110	265,4	16:12'35.437
8	21.175	36.865	23.592	45.656	2'07.288P	264,1	16:14'42.725
9	12'11.208	35.936	23.569	32.860	13'43.573P	159,8	16:28'26.298
10	18.777	33.605	22.224	32.533	1'47.139C	264,7	16:30'13.437
11	18.777	37.714	25.350	44.787	2'06.628P	266,0	16:32'20.065
12	3'48.384	33.508	22.116	32.245	5'16.253P	161,7	16:37'36.318
13	18.602	33.047	**21.960**	**32.142**	1'45.751	266,7	16:39'22.069
14	**18.502**	**33.005**	22.063	32.179	**1'45.749**	269,3	16:41'07.818
15	18.920	34.726	22.530	32.787	1'48.963	267,3	16:42'56.781
16	18.737	36.139	22.926	32.579	1'50.381	266,0	16:44'47.162
17	19.314	35.751	23.316	34.082	1'52.463	**270,0**	16:46'39.625

6° 23 M. SCHROETTER (1'45.803)

Lap	Seg.1	Seg.2	Seg.3	Seg.4	Lap Time	km/h	Local Time
1		35.118	24.303	35.503		166,9	16:02'32.230
2	18.726	33.360	22.244	32.449	1'46.779C	272,7	16:04'19.009
3	18.716	33.569	22.136	32.417	1'46.838	272,7	16:06'05.847
4	18.700	34.093	22.374	32.630	1'47.797	**274,1**	16:07'53.644
5	18.690	33.659	22.152	32.518	1'47.019	272,0	16:09'40.663
6	18.762	33.645	22.184	32.488	1'47.079	271,4	16:11'27.742
7	18.683	33.575	22.158	45.472	1'59.888P	272,7	16:13'27.630
8	6'35.692	34.439	22.522	32.360	8'05.013CP	160,7	16:21'32.643
9	18.818	33.309	22.009	32.224	1'46.360C	268,0	16:23'19.003
10	18.757	33.342	21.928	32.160	1'46.187	268,0	16:25'05.190
11	18.582	33.354	21.933	32.163	1'46.032	270,7	16:26'51.222
12	18.643	33.414	22.022	32.174	1'46.253	271,4	16:28'37.475
13	18.592	33.426	21.954	32.160	1'46.132	272,0	16:30'23.607
14	18.671	33.262	21.958	32.244	1'46.135	272,0	16:32'09.742
15	18.595	33.251	21.913	32.176	1'45.935C	272,7	16:33'55.677
16	18.610	33.250	**21.809**	32.280	1'45.949	271,4	16:35'41.626
17	18.601	**33.226**	21.896	**32.080**	**1'45.803**	271,4	16:37'27.429
18	18.652	33.362	22.846	45.775	2'00.635P	271,4	16:39'28.064
19	2'12.924	34.113	22.282	33.658	3'42.977P	167,7	16:43'11.041

05/05/2023 P = Pits In/Out - C = Lap Time Cancelled

These data/results cannot be reproduced, stored and/or transmitted in whole or in part by any manner of electronic, mechanical, photocopying, recording, broadcasting or otherwise now known or herein after developed without the previous express consent by the copyright owner, except for reproduction in daily press and regular printed publications on sale to the public within 60 days of the event related to those data/results and always provided that copyright symbol appears together as follows below.
© DORNA WSBK ORGANIZATION Srl 2023

PIRELLI
SBK TISSOT OFFICIAL TIMEKEEPER

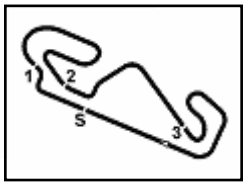

Circuit de Barcelona 4.657 m

Prosecco DOC Catalunya, 5–7 May 2023
Chronological Analysis Free Practice 2nd Session

20	18.667	33.400	21.979	32.198	1'46.244	270,0	16:44'57.285
21	**18.556**	33.336	21.942	32.276	1'46.110	272,0	16:46'43.395

7° 73 M. KOFLER (1'45.820)

Lap	Seg.1	Seg.2	Seg.3	Seg.4	Lap Time	km/h	Local Time
1		36.913	24.141	38.994		145,7	16:02'09.683
2	19.286	34.084	22.350	32.980	1'48.700	273,4	16:03'58.383
3	18.725	33.618	22.451	32.819	1'47.613	274,1	16:05'45.996
4	18.790	33.528	22.341	32.539	1'47.198	272,7	16:07'33.194
5	18.621	33.643	22.231	32.664	1'47.159	272,0	16:09'20.353
6	18.605	33.691	22.262	32.679	1'47.237	272,0	16:11'07.590
7	19.879	37.188	23.783	38.980	1'59.830	273,4	16:13'07.420
8	18.678	33.754	22.181	32.777	1'47.390	272,0	16:14'54.810
9	21.283	36.273	22.707	47.182	2'07.445P	269,3	16:17'02.255
10	7'45.298	34.617	22.559	33.066	9'15.540P	140,1	16:26'17.795
11	20.141	35.296	22.534	33.000	1'50.971	266,0	16:28'08.766
12	18.713	33.984	22.249	32.779	1'47.725	266,0	16:29'56.491
13	18.843	33.889	22.245	33.030	1'48.007	268,7	16:31'44.498
14	18.950	38.003	23.439	45.742	2'06.134CP	267,3	16:33'50.632
15	3'57.989	35.474	23.421	35.216	5'32.100P	175,9	16:39'22.732
16	18.493	**33.223**	**21.975**	**32.129**	**1'45.820**	272,0	16:41'08.552
17	**18.400**	36.758	23.212	34.231	1'52.601	**276,2**	16:43'01.153
18	18.535	33.370	22.176	32.438	1'46.519	272,7	16:44'47.672
19	19.616	36.430	23.177	33.710	1'52.933	274,8	16:46'40.605

8° 55 Y. MONTELLA (1'45.829)

Lap	Seg.1	Seg.2	Seg.3	Seg.4	Lap Time	km/h	Local Time
1		34.004	22.351	32.582		194,6	16:01'54.596
2	18.770	40.440	23.705	49.455	2'12.370P	269,3	16:04'06.966
3	2'23.066	33.681	22.024	32.251	3'51.022P	191,5	16:07'57.988
4	18.668	**33.190**	21.943	**32.028**	**1'45.829**	270,0	16:09'43.817
5	18.733	33.205	21.975	32.294	1'46.207	267,3	16:11'30.024
6	18.956	33.275	22.100	32.273	1'46.604	**279,1**	16:13'16.628
7	19.737	34.111	22.225	32.829	1'48.902	274,1	16:15'05.530
8	18.870	33.339	**21.917**	32.108	1'46.234	266,7	16:16'51.764
9	20.603	33.588	22.039	32.122	1'48.352	268,0	16:18'40.116
10	18.724	33.337	21.946	32.089	1'46.096	267,3	16:20'26.212
11	18.639	33.371	22.075	44.691	1'58.776CP	268,0	16:22'24.988
12	9'40.842	34.042	22.342	32.317	11'09.543CP	187,2	16:33'34.531
13	18.628	33.369	22.018	32.144	1'46.159C	266,7	16:35'20.690
14	**18.584**	33.288	21.967	32.136	1'45.975	267,3	16:37'06.665
15	18.810	33.375	22.245	32.566	1'46.996	268,7	16:38'53.661
16	20.940	34.755	22.090	32.324	1'50.109	276,9	16:40'43.770
17	18.645	33.223	22.012	32.083	1'45.963	269,3	16:42'29.733
18	18.628	33.413	21.931	32.233	1'46.205	270,7	16:44'15.938
19	18.657	33.287	22.073	32.905	1'46.922	269,3	16:46'02.860

9° 9 J. NAVARRO (1'45.986)

Lap	Seg.1	Seg.2	Seg.3	Seg.4	Lap Time	km/h	Local Time
1		35.604	23.956	36.556		189,8	16:02'35.698
2	18.958	33.672	22.264	32.425	1'47.319C	270,7	16:04'23.017
3	18.832	33.663	22.217	32.319	1'47.031	270,7	16:06'10.048
4	18.730	33.403	22.019	32.436	1'46.588	270,7	16:07'56.636
5	18.775	33.393	22.002	32.451	1'46.621	272,7	16:09'43.257
6	18.708	33.415	22.089	32.395	1'46.607	272,0	16:11'29.864
7	18.724	33.472	22.151	32.362	1'46.709	**278,4**	16:13'16.573
8	18.821	33.702	22.381	32.378	1'47.282	273,4	16:15'03.855
9	18.700	33.504	22.068	32.372	1'46.644	267,3	16:16'50.499
10	18.763	33.442	22.072	32.344	1'46.621	266,7	16:18'37.120
11	18.723	33.446	22.186	32.431	1'46.786	267,3	16:20'23.906
12	18.853	35.996	22.414	45.944	2'03.207CP	268,7	16:22'27.113
13	12'18.781	33.804	22.193	32.289	13'47.067P	181,2	16:36'14.180
14	18.658	**33.136**	22.030	32.338	1'46.162	272,0	16:38'00.342
15	18.637	33.317	22.017	**32.071**	1'46.042	273,4	16:39'46.384
16	**18.532**	33.262	22.029	32.225	1'46.048C	272,0	16:41'32.432
17	18.611	33.218	21.970	32.194	1'45.993	272,0	16:43'18.425
18	18.661	33.291	**21.943**	32.091	**1'45.986**	270,7	16:45'04.411

10° 54 B. SOFUOGLU (1'45.993)

Lap	Seg.1	Seg.2	Seg.3	Seg.4	Lap Time	km/h	Local Time
1		34.646	23.282	33.606		119,7	16:02'17.733
2	18.528	33.407	22.165	32.494	1'46.594	**279,8**	16:04'04.327
3	18.525	33.493	22.235	32.349	1'46.602	275,5	16:05'50.929
4	18.835	33.597	22.227	32.709	1'47.368	276,9	16:07'38.297
5	18.562	33.538	**21.984**	**32.268**	1'46.352	274,8	16:09'24.649
6	**18.366**	33.479	22.070	32.453	1'46.368	277,6	16:11'11.017
7	18.662	33.503	22.036	32.405	1'46.606	273,4	16:12'57.623
8	18.600	33.502	22.057	32.430	1'46.589	273,4	16:14'44.212
9	18.442	33.610	22.025	32.320	1'46.397	279,1	16:16'30.609
10	20.171	36.986	22.529	32.945	1'52.631	273,4	16:18'23.240
11	18.564	33.549	22.015	32.516	1'46.644	272,7	16:20'09.884
12	18.576	34.345	24.700	49.384	2'07.005CP	272,0	16:22'16.889
13	9'30.999	34.830	22.535	32.777	11'01.141P	113,0	16:33'18.030
14	18.415	33.268	22.082	32.206	1'45.971C	273,4	16:35'04.001
15	18.460	**33.238**	22.012	32.283	**1'45.993**	272,7	16:36'49.994
16	19.936	37.575	22.317	36.469	1'56.297	274,8	16:38'46.291
17	18.548	33.331	22.095	32.286	1'46.260	272,0	16:40'32.551
18	18.504	33.332	22.073	32.280	1'46.189	272,0	16:42'18.740
19	18.895	40.244	22.469	32.932	1'54.540	272,7	16:44'13.280
20	18.403	33.365	22.109	32.290	1'46.167	279,1	16:45'59.447

11° 28 G. VAN STRAALEN (1'46.001)

Lap	Seg.1	Seg.2	Seg.3	Seg.4	Lap Time	km/h	Local Time
1		34.204	22.208	32.325		184,3	16:01'51.382
2	18.745	33.508	22.184	32.400	1'46.837	274,1	16:03'38.219
3	18.583	33.555	23.599	32.651	1'48.388	268,7	16:05'26.607
4	18.627	33.442	22.124	32.367	1'46.560C	268,7	16:07'13.167
5	19.402	35.604	22.340	44.695	2'02.041P	269,3	16:09'15.208
6	2'42.713	35.040	22.430	32.719	4'12.902P	152,1	16:13'28.110
7	18.730	33.711	22.052	32.613	1'47.106	269,3	16:15'15.216
8	18.640	33.813	22.197	32.487	1'47.137	269,3	16:17'02.353
9	18.610	33.681	22.344	32.548	1'47.183	268,7	16:18'49.536
10	18.628	33.730	22.355	32.742	1'47.455	268,0	16:20'36.991
11	18.595	33.923	22.314	32.870	1'47.702C	269,3	16:22'24.693
12	18.660	33.822	22.234	33.104	1'47.820	272,7	16:24'12.513
13	18.531	33.646	22.226	32.468	1'46.871	274,1	16:25'59.384
14	18.687	33.419	22.215	32.588	1'46.909	269,3	16:27'46.293
15	18.559	33.678	22.118	32.437	1'46.792	268,7	16:29'33.085
16	18.633	33.808	22.281	45.050	1'59.772P	268,7	16:31'32.857
17	6'49.823	37.766	22.971	32.760	8'23.320P	195,7	16:39'56.177
18	18.528	33.338	**21.882**	32.930	1'46.678	272,7	16:41'42.855
19	**18.354**	**33.258**	22.065	**32.324**	**1'46.001**	274,1	16:43'28.856
20	18.416	33.684	22.040	32.355	1'46.495	**277,6**	16:45'15.351

12° 3 R. DE ROSA (1'46.102)

Lap	Seg.1	Seg.2	Seg.3	Seg.4	Lap Time	km/h	Local Time
1		35.856	23.148	33.369		114,2	16:02'19.908
2	18.818	33.584	22.190	32.767	1'47.359	270,7	16:04'07.267
3	18.772	33.803	22.137	32.268	1'46.980	270,7	16:05'54.247
4	19.111	37.373	22.493	32.566	1'51.543	270,7	16:07'45.790
5	18.773	33.527	22.251	32.552	1'47.103	269,3	16:09'32.893
6	18.752	33.568	22.219	32.366	1'46.905	272,7	16:11'19.798
7	18.825	33.580	22.119	32.365	1'46.889	268,7	16:13'06.687
8	18.804	33.516	22.081	32.536	1'46.937	268,0	16:14'53.624
9	20.586	37.598	22.888	47.644	2'08.716P	266,0	16:17'02.340
10	10'16.463	34.698	22.505	32.479	11'46.145P	114,8	16:28'48.485

05/05/2023 P = Pits In/Out - C = Lap Time Cancelled

These data/results cannot be reproduced, stored and/or transmitted in whole or in part by any manner of electronic, mechanical, photocopying, recording, broadcasting or otherwise now known or herein after developed without the previous express consent by the copyright owner, except for reproduction in daily press and regular printed publications on sale to the public within 60 days of the event related to those data/results and always provided that copyright symbol appears together as follows below.
© DORNA WSBK ORGANIZATION Srl 2023

PIRELLI

SBK TISSOT OFFICIAL TIMEKEEPER

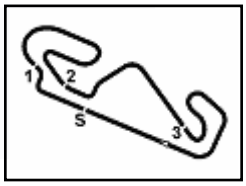

Circuit de Barcelona 4.657 m

Prosecco DOC Catalunya, 5–7 May 2023
Chronological Analysis Free Practice 2nd Session

11	18.725	33.312	22.001	**32.228**	1'46.266	264,7	16:30'34.751
12	18.734	33.351	22.054	32.384	1'46.523	266,0	16:32'21.274
13	18.716	33.476	22.070	32.298	1'46.560C	266,7	16:34'07.834
14	18.776	33.352	22.147	32.251	1'46.526	264,7	16:35'54.360
15	18.840	33.257	22.126	32.249	1'46.472	266,0	16:37'40.832
16	18.690	33.268	**21.890**	32.254	**1'46.102**	266,7	16:39'26.934
17	18.680	1'00.476	25.066	32.968	2'17.190C	267,3	16:41'44.124
18	18.814	33.360	21.935	32.698	1'46.807	268,7	16:43'30.931
19	**18.611**	**33.244**	21.960	32.299	1'46.114	**276,2**	16:45'17.045

13° 69 T. BOOTH-AMOS (1'46.170)

Lap	Seg.1	Seg.2	Seg.3	Seg.4	Lap Time	km/h	Local Time
1		34.827	23.587	33.470		116,6	16:02'18.362
2	18.929	33.775	1'00.201	48.481	2'41.386P	270,7	16:04'59.748
3	9'27.886	34.947	25.337	33.504	11'01.674P	194,2	16:16'01.422
4	18.906	33.538	22.520	32.589	1'47.553C	266,0	16:17'48.975
5	18.904	33.474	22.241	32.525	1'47.144	266,0	16:19'36.119
6	18.732	33.605	22.182	32.495	1'47.014C	264,7	16:21'23.133
7	18.774	1'25.876	26.569	46.009	2'57.228CP	264,1	16:24'20.361
8	11'04.751	36.749	23.529	33.643	12'38.672P	156,3	16:36'59.033
9	18.949	37.675	25.299	32.476	1'54.399	265,4	16:38'53.432
10	18.719	33.387	22.058	**32.062**	1'46.226	266,7	16:40'39.658
11	18.813	33.511	22.104	32.145	1'46.573	267,3	16:42'26.231
12	**18.659**	**33.312**	22.256	32.392	1'46.619	268,7	16:44'12.850
13	18.719	33.385	**21.929**	32.137	**1'46.170**	**271,4**	16:45'59.020

14° 14 L. MAHIAS (1'46.224)

Lap	Seg.1	Seg.2	Seg.3	Seg.4	Lap Time	km/h	Local Time
1		36.302	24.442	37.733		184,3	16:02'10.937
2	18.795	33.628	22.385	32.690	1'47.498	270,0	16:03'58.435
3	**18.457**	33.652	22.393	32.327	1'46.829	**273,4**	16:05'45.264
4	18.683	33.509	22.485	32.413	1'47.090	270,0	16:07'32.354
5	18.732	33.803	22.339	32.469	1'47.343	268,0	16:09'19.697
6	18.853	33.647	22.361	32.441	1'47.302	268,0	16:11'06.999
7	18.703	33.605	22.187	32.442	1'46.937	269,3	16:12'53.936
8	18.786	33.622	22.488	32.356	1'47.252	269,3	16:14'41.188
9	18.730	33.591	22.309	32.176	1'46.806	268,7	16:16'27.994
10	18.809	33.740	22.546	33.021	1'48.116	271,4	16:18'16.110
11	19.084	33.773	22.364	32.449	1'47.670	260,9	16:20'03.780
12	18.870	34.089	22.434	44.524	1'59.917CP	266,0	16:22'03.697
13	12'54.191	49.229	27.362	36.028	14'46.810P	171,2	16:36'50.507
14	18.858	**33.326**	22.319	32.306	1'46.809	271,4	16:38'37.316
15	22.136	39.457	**22.145**	32.165	1'55.903	268,0	16:40'33.219
16	18.490	33.450	22.155	**32.129**	**1'46.224**	272,7	16:42'19.443
17	18.508	33.389	22.219	32.134	1'46.250	272,0	16:44'05.693
18	21.855	41.371	22.403	32.316	1'57.945	266,0	16:46'03.638

15° 99 A. HUERTAS (1'46.374)

Lap	Seg.1	Seg.2	Seg.3	Seg.4	Lap Time	km/h	Local Time
1		35.317	22.690	33.291		191,5	16:08'38.951
2	19.005	34.216	22.411	32.834	1'48.466	266,0	16:10'27.417
3	18.834	33.970	22.215	32.555	1'47.574	266,7	16:12'14.991
4	18.944	34.263	22.755	45.589	2'01.551P	266,0	16:14'16.542
5	16'50.252	33.865	22.145	32.363	18'18.625P	190,5	16:32'35.167
6	18.706	**33.392**	22.156	32.243	1'46.497C	267,3	16:34'21.664
7	18.618	33.432	22.025	32.299	**1'46.374**	**268,7**	16:36'08.038
8	18.714	34.787	**22.024**	**32.298**	1'47.823	268,0	16:37'55.861
9	**18.591**	33.445	22.135	32.493	1'46.664	268,0	16:39'42.525
10	18.627	33.559	22.170	32.280	1'46.636C	**268,7**	16:41'29.161
11	18.661	33.561	22.109	32.335	1'46.666	268,0	16:43'15.827
12	18.793	33.527	22.034	32.352	1'46.706	**268,7**	16:45'02.533

16° 17 J. MCPHEE (1'46.410)

Lap	Seg.1	Seg.2	Seg.3	Seg.4	Lap Time	km/h	Local Time
1		35.120	24.023	34.306		159,5	16:02'06.681
2	21.265	40.991	23.079	32.875	1'58.210	269,3	16:04'04.891
3	18.890	36.998	22.591	32.903	1'51.382	**274,1**	16:05'56.273
4	18.778	33.552	22.332	44.017	1'58.679	272,7	16:07'54.952
5	18.691	33.608	22.320	32.653	1'47.272C	271,4	16:09'42.224
6	18.746	33.521	22.267	32.795	1'47.329	269,3	16:11'29.553
7	19.083	35.131	22.775	45.200	2'02.189P	270,0	16:13'31.742
8	10'51.197	36.276	24.559	37.380	12'29.412P	189,1	16:26'01.154
9	18.894	33.605	22.252	32.697	1'47.448	269,3	16:27'48.602
10	18.658	33.509	22.199	32.392	1'46.758	271,4	16:29'35.360
11	18.793	33.734	22.284	46.074	2'00.885P	273,4	16:31'36.245
12	7'57.376	35.938	23.539	35.264	9'32.117P	168,5	16:41'08.362
13	19.209	35.636	24.358	32.621	1'51.824	271,4	16:43'00.186
14	18.736	**33.276**	**22.047**	**32.351**	**1'46.410**	270,0	16:44'46.596
15	**18.638**	33.328	22.190	32.504	1'46.660	270,0	16:46'33.256

17° 94 V. DEBISE (1'46.516)

Lap	Seg.1	Seg.2	Seg.3	Seg.4	Lap Time	km/h	Local Time
1		34.019	22.359	32.649		182,1	16:01'51.088
2	18.865	33.596	22.350	45.322	2'00.133P	266,0	16:03'51.221
3	7'05.719	33.694	22.207	32.579	8'34.199P	185,6	16:12'25.420
4	**18.734**	**33.394**	**22.047**	**32.341**	**1'46.516**	265,4	16:14'11.936
5	18.742	33.559	22.176	32.459	1'46.936	**266,7**	16:15'58.872
6	18.776	33.399	22.074	32.391	1'46.640	264,7	16:17'45.512
7	18.822	33.431	22.177	32.510	1'46.940	264,7	16:19'32.452
8	18.847	33.552	22.171	45.125	1'59.695CP	263,4	16:21'32.147
9	11'17.543	36.643	25.558	46.968	13'06.712CP	188,2	16:34'38.859

18° 19 A. MANTOVANI (1'46.896)

Lap	Seg.1	Seg.2	Seg.3	Seg.4	Lap Time	km/h	Local Time
1		34.649	22.786	32.982		185,6	16:01'56.053
2	18.856	34.026	22.598	32.979	1'48.459	**270,7**	16:03'44.512
3	18.816	33.746	22.429	32.813	1'47.804	269,3	16:05'32.316
4	18.878	33.885	22.324	32.893	1'47.980	266,0	16:07'20.296
5	19.383	34.007	22.345	32.715	1'48.450	262,8	16:09'08.746
6	18.913	33.841	22.334	32.769	1'47.857	268,7	16:10'56.603
7	18.939	33.803	22.393	32.761	1'47.896	265,4	16:12'44.499
8	20.584	35.003	22.315	32.709	1'50.611	266,0	16:14'35.110
9	18.956	33.794	22.332	32.768	1'47.850	264,7	16:16'22.960
10	18.934	33.836	22.314	32.678	1'47.762	266,7	16:18'10.722
11	19.000	33.902	22.264	32.512	1'47.678	265,4	16:19'58.400
12	18.798	33.811	22.338	46.555	2'01.502CP	267,3	16:21'59.902
13	4'55.421	36.697	24.952	34.020	6'31.090P	143,2	16:28'30.992
14	19.127	33.985	22.351	32.839	1'48.302	266,0	16:30'19.294
15	18.771	34.033	22.398	32.831	1'48.033	269,3	16:32'07.327
16	18.951	34.429	22.734	46.558	2'02.672CP	267,3	16:34'09.999
17	5'16.381	35.127	22.569	32.617	6'46.694P	163,6	16:40'56.693
18	18.827	**33.498**	22.187	32.504	1'47.016	267,3	16:42'43.709
19	18.752	33.577	22.192	**32.375**	**1'46.896**	267,3	16:44'30.605
20	**18.696**	33.653	**22.123**	32.452	1'46.924	268,0	16:46'17.529

19° 51 A. SARMOON (1'46.911)

Lap	Seg.1	Seg.2	Seg.3	Seg.4	Lap Time	km/h	Local Time
1		34.902	23.187	32.767		193,5	16:01'57.639
2	**18.418**	**33.432**	22.298	32.763	**1'46.911**	**274,1**	16:03'44.550
3	18.972	33.744	22.455	33.239	1'48.410	267,3	16:05'32.960
4	18.699	33.677	22.287	32.696	1'47.359	268,7	16:07'20.319
5	18.988	33.853	22.505	32.984	1'48.330	264,1	16:09'08.649
6	21.245	35.393	23.159	36.419	1'56.216	264,7	16:11'04.865
7	18.842	33.648	22.756	33.009	1'48.255	269,3	16:12'53.120
8	18.758	33.606	**22.187**	**32.485**	1'47.036	268,7	16:14'40.156

05/05/2023 P = Pits In/Out - C = Lap Time Cancelled

These data/results cannot be reproduced, stored and/or transmitted in whole or in part by any manner of electronic, mechanical, photocopying, recording, broadcasting or otherwise now known or herein after developed without the previous express consent by the copyright owner, except for reproduction in daily press and regular printed publications on sale to the public within 60 days of the event related to those data/results and always provided that copyright symbol appears together as follows below.
© DORNA WSBK ORGANIZATION Srl 2023

PIRELLI

SBK TISSOT OFFICIAL TIMEKEEPER

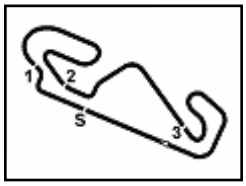

Circuit de Barcelona 4.657 m

Prosecco DOC Catalunya, 5–7 May 2023
Chronological Analysis Free Practice 2nd Session

9	18.938	33.781	22.363	32.509	1'47.591	270,7	16:16'27.747
10	18.735	33.837	22.579	33.220	1'48.371	266,7	16:18'16.118
11	19.304	33.783	22.393	33.443	1'48.923	259,6	16:20'05.041
12	18.784	34.337	22.468	32.907	1'48.496C	268,0	16:21'53.537
13	18.959	35.271	23.011	33.507	1'50.748C	265,4	16:23'44.285
14	19.106	34.523	22.820	33.564	1'50.013	262,8	16:25'34.298
15	19.004	34.437	23.367	34.876	1'51.684	264,7	16:27'25.982
16	20.933	38.430	23.231	48.894	2'11.488P	266,0	16:29'37.470
17	9'07.683	38.085	26.719	44.787	10'57.274P	162,2	16:40'34.744
18	18.829	33.559	22.528	32.969	1'47.885	266,7	16:42'22.629
19	18.835	33.830	22.725	32.803	1'48.193	270,0	16:44'10.822
20	18.812	33.779	22.205	32.849	1'47.645	268,7	16:45'58.467

20° 24 A. WONGTHANANON (1'46.982)

Lap	Seg.1	Seg.2	Seg.3	Seg.4	Lap Time	km/h	Local Time
1		34.866	23.387	33.214		192,2	16:01'58.522
2	18.820	33.663	22.347	32.649	1'47.479	272,0	16:03'46.001
3	**18.675**	33.646	22.319	32.631	1'47.271	271,4	16:05'33.272
4	18.853	33.714	22.294	32.728	1'47.589	272,0	16:07'20.861
5	19.032	33.942	22.476	32.950	1'48.400	270,7	16:09'09.261
6	18.728	35.708	24.379	37.250	1'56.065	266,7	16:11'05.326
7	18.862	33.520	22.304	32.628	1'47.314	269,3	16:12'52.640
8	18.889	33.565	**22.223**	32.487	1'47.164	267,3	16:14'39.804
9	20.496	36.787	22.356	32.860	1'52.499	266,7	16:16'32.303
10	19.006	33.696	22.843	36.248	1'51.793	269,3	16:18'24.096
11	18.788	33.497	22.235	**32.462**	**1'46.982**	270,0	16:20'11.078
12	19.368	38.460	22.800	49.159	2'09.787CP	268,7	16:22'20.865
13	15'42.856	38.564	25.723	36.558	17'23.701P	151,0	16:39'44.566
14	18.764	**33.330**	22.249	32.531	1'46.874C	269,3	16:41'31.440
15	20.778	41.195	23.022	32.844	1'57.839	266,7	16:43'29.279
16	18.707	33.710	22.347	32.682	1'47.446	**273,4**	16:45'16.725

21° 31 A. FERNANDEZ GONZALEZ (1'47.000)

Lap	Seg.1	Seg.2	Seg.3	Seg.4	Lap Time	km/h	Local Time
1		35.090	22.718	33.284		175,9	16:01'57.521
2	19.033	34.586	22.501	32.913	1'49.033	270,7	16:03'46.554
3	18.893	34.085	22.410	32.912	1'48.300C	**274,1**	16:05'34.854
4	19.058	37.699	22.703	33.987	1'53.447	270,0	16:07'28.301
5	18.855	34.001	22.200	32.792	1'47.848	272,0	16:09'16.149
6	18.797	33.992	**22.133**	32.621	1'47.543	270,0	16:11'03.692
7	18.849	33.952	22.205	32.768	1'47.774	268,7	16:12'51.466
8	18.846	34.048	22.317	32.703	1'47.914	267,3	16:14'39.380
9	18.837	33.983	22.221	32.710	1'47.751	266,0	16:16'27.131
10	18.949	34.724	22.563	33.658	1'49.894C	268,0	16:18'17.025
11	18.960	33.845	22.195	32.667	1'47.667	267,3	16:20'04.692
12	18.786	33.823	22.221	32.722	1'47.552C	268,0	16:21'52.244
13	19.443	35.347	22.544	47.853	2'05.187CP	266,7	16:23'57.431
14	5'22.243	37.585	23.212	33.051	6'56.091P	167,7	16:30'53.522
15	18.891	34.215	22.422	32.805	1'48.333	267,3	16:32'41.855
16	18.862	34.240	22.363	32.895	1'48.360C	270,7	16:34'30.215
17	18.794	34.196	22.332	32.852	1'48.174	270,0	16:36'18.389
18	18.857	34.459	22.667	47.612	2'03.595P	272,0	16:38'21.984
19	2'26.762	34.752	22.499	34.031	3'58.044CP	150,6	16:42'20.028
20	**18.621**	**33.703**	**22.133**	**32.543**	**1'47.000**	273,4	16:44'07.028
21	18.774	34.483	22.578	34.345	1'50.180	271,4	16:45'57.208

22° 29 N. SPINELLI (1'47.019)

Lap	Seg.1	Seg.2	Seg.3	Seg.4	Lap Time	km/h	Local Time
1		37.982	25.852	35.627		185,9	16:02'18.731
2	19.072	33.913	22.463	33.553	1'49.001	270,0	16:04'07.732
3	18.871	33.717	22.303	32.759	1'47.650	274,8	16:05'55.382
4	18.960	33.725	22.300	32.863	1'47.848	268,7	16:07'43.230
5	19.244	35.707	22.602	33.270	1'50.823	266,0	16:09'34.053
6	18.883	33.800	22.341	32.733	1'47.757	270,0	16:11'21.810
7	18.895	33.793	22.426	44.827	1'59.941P	266,7	16:13'21.751
8	14'17.586	35.651	22.557	32.625	15'48.419P	175,9	16:29'10.170
9	18.906	33.450	22.252	**32.416**	1'47.024	264,1	16:30'57.194
10	18.857	33.514	22.171	32.477	**1'47.019**	265,4	16:32'44.213
11	18.801	33.581	22.273	32.515	1'47.170C	267,3	16:34'31.383
12	18.800	33.503	**22.135**	32.714	1'47.152	268,0	16:36'18.535
13	**18.531**	**33.438**	22.629	32.575	1'47.173	**279,8**	16:38'05.708
14	18.885	33.634	24.105	48.382	2'05.006P	266,0	16:40'10.714
15	3'17.601	35.101	22.701	34.176	4'49.579P	181,5	16:45'00.293

23° 27 A. DIAZ (1'47.045)

Lap	Seg.1	Seg.2	Seg.3	Seg.4	Lap Time	km/h	Local Time
1		34.962	22.967	33.436		168,8	16:02'14.464
2	19.607	37.348	22.555	33.231	1'52.741	268,0	16:04'07.205
3	19.032	34.135	22.471	32.698	1'48.336	270,7	16:05'55.541
4	18.877	33.875	22.320	32.740	1'47.812	**274,8**	16:07'43.353
5	19.241	34.132	22.431	33.146	1'48.950	271,4	16:09'32.303
6	21.335	34.852	22.340	33.605	1'52.132	266,7	16:11'24.435
7	18.972	33.989	22.284	32.931	1'48.176	266,0	16:13'12.611
8	18.929	33.891	22.756	45.439	2'01.015P	264,7	16:15'13.626
9	7'09.876	34.220	22.545	32.748	8'39.389CP	168,8	16:23'53.015
10	18.949	**33.394**	**22.108**	32.596	1'47.047	266,0	16:25'40.062
11	18.788	33.502	22.194	**32.561**	**1'47.045**	268,0	16:27'27.107
12	21.043	35.737	22.971	45.224	2'04.975P	268,7	16:29'32.082
13	3'19.141	34.519	22.514	34.948	4'51.122CP	179,4	16:34'23.204
14	18.929	33.759	22.243	32.804	1'47.735	266,7	16:36'10.939
15	19.179	34.385	22.334	32.778	1'48.676	266,7	16:37'59.615
16	18.923	33.928	22.231	32.705	1'47.787	268,0	16:39'47.402
17	**18.765**	35.914	22.868	45.908	2'03.455CP	268,7	16:41'50.857
18	1'51.754	36.827	22.865	35.617	3'27.063P	184,9	16:45'17.920

24° 16 Y. OKAYA (1'47.300)

Lap	Seg.1	Seg.2	Seg.3	Seg.4	Lap Time	km/h	Local Time
1		34.702	23.077	33.616		122,2	16:02'17.424
2	18.967	33.827	22.488	**32.657**	1'47.939	267,3	16:04'05.363
3	**18.691**	33.716	**22.194**	32.825	1'47.426	**270,0**	16:05'52.789
4	18.793	33.997	22.228	32.904	1'47.922	268,7	16:07'40.711
5	18.762	33.924	22.294	32.694	1'47.674	268,0	16:09'28.385
6	18.860	33.697	22.326	32.849	1'47.732	266,7	16:11'16.117
7	18.901	33.711	22.238	32.835	1'47.685	267,3	16:13'03.802
8	18.975	34.025	22.729	47.810	2'03.539P	265,4	16:15'07.341
9	5'43.903	36.560	23.173	32.996	7'16.632CP	155,4	16:22'23.973
10	19.076	33.847	22.332	33.039	1'48.294	262,1	16:24'12.267
11	19.015	33.667	22.390	32.873	1'47.945	262,1	16:26'00.212
12	18.847	**33.494**	22.285	32.674	**1'47.300**	265,4	16:27'47.512
13	18.817	33.756	22.329	32.695	1'47.597	266,7	16:29'35.109
14	18.838	33.569	22.237	32.977	1'47.621	264,7	16:31'22.730
15	19.207	2'55.820	40.240	56.814	4'52.081P	262,1	16:36'14.811
16	4'34.705	35.523	22.659	32.975	6'05.862CP	151,0	16:42'20.673
17	18.788	33.858	22.481	32.865	1'47.992	269,3	16:44'08.665
18	18.731	33.827	22.319	32.847	1'47.724	267,3	16:45'56.389

25° 71 T. EDWARDS (1'47.315)

Lap	Seg.1	Seg.2	Seg.3	Seg.4	Lap Time	km/h	Local Time
1		36.004	22.986	34.986		185,9	16:02'04.425
2	18.981	33.667	22.627	33.100	1'48.375	266,7	16:03'52.800
3	18.893	33.528	22.418	32.868	1'47.707	266,0	16:05'40.507
4	18.867	**33.499**	22.344	32.807	1'47.517	267,3	16:07'28.024
5	18.783	33.576	**22.159**	32.797	**1'47.315**	267,3	16:09'15.339
6	18.852	33.600	22.344	32.733	1'47.529	266,0	16:11'02.868
7	18.816	33.504	22.391	38.368	1'53.079	267,3	16:12'55.947
8	18.984	33.799	22.363	32.782	1'47.928	267,3	16:14'43.875

05/05/2023 P = Pits In/Out - C = Lap Time Cancelled

These data/results cannot be reproduced, stored and/or transmitted in whole or in part by any manner of electronic, mechanical, photocopying, recording, broadcasting or otherwise now known or herein after developed without the previous express consent by the copyright owner, except for reproduction in daily press and regular printed publications on sale to the public within 60 days of the event related to those data/results and always provided that copyright symbol appears together as follows below.
© DORNA WSBK ORGANIZATION Srl 2023

PIRELLI

SBK OFFICIAL TIMEKEEPER TISSOT

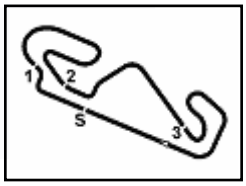

Circuit de Barcelona 4.657 m

Prosecco DOC Catalunya, 5–7 May 2023
Chronological Analysis Free Practice 2nd Session

9	18.987	33.734	22.168	**32.496**	1'47.385	266,7	16:16'31.260
10	19.093	34.191	23.030	44.722	2'01.036P	**272,0**	16:18'32.296
11	6'38.480	34.528	22.666	33.380	8'09.054P	164,1	16:26'41.350
12	19.052	33.628	22.419	32.963	1'48.062	264,1	16:28'29.412
13	**18.736**	33.652	22.218	32.718	1'47.324	268,0	16:30'16.736
14	18.924	33.638	22.295	33.020	1'47.877	266,0	16:32'04.613
15	21.783	36.208	22.917	46.226	2'07.134CP	266,7	16:34'11.747
16	2'22.623	35.466	23.544	33.308	3'54.941P	161,0	16:38'06.688
17	18.823	33.691	22.385	33.028	1'47.927	270,0	16:39'54.615
18	18.845	33.762	22.566	33.001	1'48.174	269,3	16:41'42.789
19	18.947	33.710	22.246	32.938	1'47.841	270,0	16:43'30.630
20	19.171	33.854	22.294	33.109	1'48.428	271,4	16:45'19.058

26° 4 H. TRUELOVE (1'47.834)

Lap	Seg.1	Seg.2	Seg.3	Seg.4	Lap Time	km/h	Local Time
1		34.903	23.077	33.444		150,8	16:03'10.184
2	19.166	35.127	22.981	33.513	1'50.787	272,0	16:05'00.971
3	19.244	34.390	22.786	33.569	1'49.989	268,0	16:06'50.960
4	19.370	34.403	22.742	33.720	1'50.235	267,3	16:08'41.195
5	19.064	34.775	22.789	33.691	1'50.319	268,7	16:10'31.514
6	19.159	34.237	22.687	33.506	1'49.589	268,7	16:12'21.103
7	19.045	34.360	22.732	33.637	1'49.774	267,3	16:14'10.877
8	19.275	34.478	22.507	33.278	1'49.538	265,4	16:16'00.415
9	19.207	35.655	22.641	33.556	1'51.059	268,7	16:17'51.474
10	19.564	34.515	22.763	45.849	2'02.691P	266,7	16:19'54.165
11	8'39.479	35.055	22.578	36.290	10'13.402P	148,1	16:30'07.567
12	19.179	34.168	22.450	33.229	1'49.026	267,3	16:31'56.593
13	18.999	34.316	23.971	44.684	2'01.970CP	268,7	16:33'58.563
14	4'22.174	34.291	22.562	32.905	5'51.932P	177,3	16:39'50.495
15	18.929	33.807	22.464	32.970	1'48.170C	**273,4**	16:41'38.665
16	18.904	**33.766**	**22.370**	**32.794**	**1'47.834**	272,7	16:43'26.499
17	**18.850**	33.807	22.413	33.342	1'48.412	272,7	16:45'14.911

27° 22 F. FULIGNI (1'47.845)

Lap	Seg.1	Seg.2	Seg.3	Seg.4	Lap Time	km/h	Local Time
1		35.805	23.870	37.529		172,8	16:02'08.629
2	19.212	34.114	22.808	33.494	1'49.628		16:03'58.257
3	19.535	33.884	22.642	33.104	1'49.165	268,7	16:05'47.422
4	19.051	33.846	22.587	33.039	1'48.523	266,7	16:07'35.945
5	**18.876**	33.780	22.563	33.074	1'48.293	268,0	16:09'24.238
6	19.199	34.013	22.513	33.047	1'48.772	263,4	16:11'13.010
7	19.131	34.432	23.104	47.885	2'04.552P	264,1	16:13'17.562
8	10'22.850	45.108	23.184	33.709	12'04.851P	151,7	16:25'22.413
9	19.162	34.462	22.841	33.391	1'49.856	262,1	16:27'12.269
10	19.146	34.070	22.824	45.878	2'01.918P	262,8	16:29'14.187
11	3'36.821	35.427	22.736	34.728	5'09.712CP	184,0	16:34'23.899
12	18.920	**33.544**	**22.440**	**32.941**	**1'47.845**	266,0	16:36'11.744
13	20.036	41.157	22.566	33.641	1'57.400	**272,0**	16:38'09.144
14	19.069	34.052	22.530	33.257	1'48.908	266,0	16:39'58.052
15	19.048	33.710	22.554	32.982	1'48.294	265,4	16:41'46.346
16	18.971	33.844	22.517	32.971	1'48.303	266,0	16:43'34.649
17	19.054	33.816	22.559	33.032	1'48.461	264,7	16:45'23.110

28° 95 T. MACKENZIE (1'48.034)

Lap	Seg.1	Seg.2	Seg.3	Seg.4	Lap Time	km/h	Local Time
1		36.148	23.434	33.932		152,3	16:02'26.016
2	19.338	34.470	22.724	33.271	1'49.803C	262,1	16:04'15.819
3	19.089	34.155	22.648	33.009	1'48.901	262,8	16:06'04.720
4	19.447	35.440	25.738	34.519	1'55.144	263,4	16:07'59.864
5	19.079	33.965	22.493	33.144	1'48.681	**266,7**	16:09'48.545
6	19.079	34.043	22.477	32.925	1'48.524	263,4	16:11'37.069
7	19.392	36.789	22.559	33.072	1'51.812	263,4	16:13'28.881
8	19.047	34.136	22.388	32.951	1'48.522	265,4	16:15'17.403
9	21.635	36.246	23.453	46.397	2'07.731P	254,7	16:17'25.134
10	12'25.540	38.368	22.555	33.168	13'59.631P	117,1	16:31'24.765
11	19.114	33.904	22.388	32.756	1'48.162	262,1	16:33'12.927
12	19.020	**33.778**	**22.349**	32.872	1'48.019C	263,4	16:35'00.946
13	**18.971**	33.901	22.370	32.846	1'48.088	264,1	16:36'49.034
14	19.084	33.902	25.899	43.770	2'02.655P	263,4	16:38'51.689
15	3'02.361	38.730	22.752	33.004	4'36.847P	128,9	16:43'28.536
16	19.033	33.901	22.454	**32.646**	**1'48.034**	264,7	16:45'16.570

29° 7 A. NORRODIN (1'48.118)

Lap	Seg.1	Seg.2	Seg.3	Seg.4	Lap Time	km/h	Local Time
1		35.415	23.561	36.228		192,2	16:02'07.509
2	20.702	37.762	22.728	33.172	1'54.364	268,0	16:04'01.873
3	18.922	34.010	22.554	33.009	1'48.495	266,0	16:05'50.368
4	19.047	34.134	**22.393**	32.835	1'48.409	264,7	16:07'38.777
5	18.891	**33.870**	22.453	32.904	**1'48.118**	**269,3**	16:09'26.895
6	19.382	35.617	22.887	46.284	2'04.170P	265,4	16:11'31.065
7	8'32.448	34.579	22.753	32.926	10'02.706CP	142,1	16:21'33.771
8	19.120	34.179	22.524	33.162	1'48.985C	260,9	16:23'22.756
9	19.195	34.283	22.690	34.730	1'50.898	260,9	16:25'13.654
10	19.151	34.303	22.666	33.122	1'49.242	261,5	16:27'02.896
11	19.200	34.221	22.617	46.507	2'02.545P	261,5	16:29'05.441
12	9'13.249	35.279	22.485	**32.801**	10'43.814P	139,0	16:39'49.255
13	**18.810**	33.881	22.403	32.722	1'47.816C	265,4	16:41'37.071
14	18.870	33.928	22.425	32.896	1'48.119	264,7	16:43'25.190
15	19.050	34.539	22.794	38.491	1'54.874	263,4	16:45'20.064

30° 68 L. POWER (1'48.394)

Lap	Seg.1	Seg.2	Seg.3	Seg.4	Lap Time	km/h	Local Time
1		35.436	23.466	33.780		186,9	16:02'20.374
2	19.110	34.464	23.019	33.462	1'50.055	**269,3**	16:04'10.429
3	19.047	34.250	22.783	33.265	1'49.345	268,0	16:05'59.774
4	19.119	34.153	23.257	38.472	1'55.001	266,0	16:07'54.775
5	19.066	34.280	22.621	33.057	1'49.024	265,4	16:09'43.799
6	19.021	34.056	23.153	33.180	1'49.410	264,1	16:11'33.209
7	19.048	34.316	22.678	33.172	1'49.214	266,7	16:13'22.423
8	19.148	34.176	22.855	46.376	2'02.555P	264,1	16:15'24.978
9	7'02.575	34.881	23.181	47.467	8'48.104CP	189,1	16:24'13.082
10	19.127	35.003	22.658	33.217	1'50.005	267,3	16:26'03.087
11	19.101	34.232	22.856	33.216	1'49.405	266,0	16:27'52.492
12	19.070	34.277	22.782	33.279	1'49.408	265,4	16:29'41.900
13	19.048	34.229	22.622	33.182	1'49.081	264,1	16:31'30.981
14	19.039	35.068	23.296	45.987	2'03.390P	263,4	16:33'34.371
15	6'57.838	34.824	25.118	45.739	8'43.519P	186,5	16:42'17.890
16	19.280	34.142	22.637	32.986	1'49.045	260,9	16:44'06.935
17	**18.974**	**34.024**	**22.456**	**32.940**	**1'48.394**	268,7	16:45'55.329

31° 44 B. SAHIN (1'48.797)

Lap	Seg.1	Seg.2	Seg.3	Seg.4	Lap Time	km/h	Local Time
1		36.847	24.218	34.334		160,0	16:02'05.304
2	19.829	34.534	23.229	33.938	1'51.530	265,4	16:03'56.834
3	19.387	**34.008**	22.880	33.422	1'49.697	263,4	16:05'46.531
4	**19.132**	34.092	22.670	33.345	1'49.239	**267,3**	16:07'35.770
5	19.521	34.195	23.173	45.709	2'02.598P	264,1	16:09'38.368
6	4'33.929	34.712	23.128	33.464	6'05.233P	136,4	16:15'43.601
7	19.317	34.081	22.725	33.070	1'49.193	260,9	16:17'32.794
8	19.307	34.112	**22.504**	**32.874**	**1'48.797**	261,5	16:19'21.591

32° 98 M. ABE (1'49.608)

Lap	Seg.1	Seg.2	Seg.3	Seg.4	Lap Time	km/h	Local Time
1		34.986	23.405	33.728		184,9	16:02'11.983
2	19.246	34.330	23.183	33.814	1'50.573	266,0	16:04'02.556

05/05/2023 P = Pits In/Out - C = Lap Time Cancelled

These data/results cannot be reproduced, stored and/or transmitted in whole or in part by any manner of electronic, mechanical, photocopying, recording, broadcasting or otherwise now known or herein after developed without the previous express consent by the copyright owner, except for reproduction in daily press and regular printed publications on sale to the public within 60 days of the event related to those data/results and always provided that copyright symbol appears together as follows below.
© DORNA WSBK ORGANIZATION Srl 2023

PIRELLI

SBK TISSOT OFFICIAL TIMEKEEPER

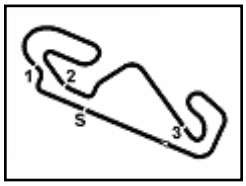

Circuit de Barcelona 4.657 m

Prosecco DOC Catalunya, 5–7 May 2023
Chronological Analysis Free Practice 2nd Session

3	**19.022**	34.401	23.020	33.808	1'50.251	265,4	16:05'52.807
4	19.083	34.686	23.009	33.636	1'50.414	**266,7**	16:07'43.221
5	19.599	34.595	22.998	33.574	1'50.766	264,7	16:09'33.987
6	19.266	34.543	22.957	33.632	1'50.398	262,8	16:11'24.385
7	19.488	34.606	**22.837**	33.614	1'50.545	260,9	16:13'14.930
8	19.466	34.689	22.944	33.509	1'50.608	260,2	16:15'05.538
9	19.595	34.570	22.889	46.357	2'03.411P	257,8	16:17'08.949
10	10'30.589	35.965	22.898	**33.076**	12'02.528P	178,5	16:29'11.477
11	19.314	**34.257**	22.876	33.161	**1'49.608**	261,5	16:31'01.085
12	19.131	34.312	23.038	33.283	1'49.764	261,5	16:32'50.849
13	19.286	34.707	23.174	46.569	2'03.736C	261,5	16:34'54.585
14	19.698	37.963	24.091	33.675	1'55.427	258,4	16:36'50.012
15	19.240	34.539	22.869	33.506	1'50.154	**266,7**	16:38'40.166
16	19.255	34.562	22.937	33.446	1'50.200	260,2	16:40'30.366
17	19.463	34.574	22.947	34.363	1'51.347	259,6	16:42'21.713
18	19.132	34.420	22.882	33.661	1'50.095	263,4	16:44'11.808
19	19.393	34.930	23.038	33.648	1'51.009	261,5	16:46'02.817

05/05/2023 P = Pits In/Out - C = Lap Time Cancelled

These data/results cannot be reproduced, stored and/or transmitted in whole or in part by any manner of electronic, mechanical, photocopying, recording, broadcasting or otherwise now known or herein after developed without the previous express consent by the copyright owner, except for reproduction in daily press and regular printed publications on sale to the public within 60 days of the event related to those data/results and always provided that copyright symbol appears together as follows below.
© DORNA WSBK ORGANIZATION Srl 2023

PIRELLI

SBK OFFICIAL TIMEKEEPER TISSOT