FIM SUPERBIKE WORLD CHAMPIONSHIP

8.3

WorldSBK
102/07

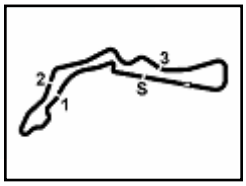

Autodrom Most 4.212 m

Acerbis Czech Round, 28-30 July 2023
Chronological Analysis Free Practice 1st Session

1° 45 S. REDDING (1'33.926)

Lap	Seg.1	Seg.2	Seg.3	Seg.4	Lap Time	km/h	Local Time
1		29.946	31.652	44.600			10:40'51.879
2	22'29.065	27.908	27.890	26.794	23'51.657P		11:04'43.536
3	24.659	25.908	25.958	24.886	1'41.411	285,9	11:06'24.947
4	25.879	25.396	25.180	24.311	1'40.766C	288,2	11:08'05.713
5	23.545	24.263	24.742	24.179	1'36.729	287,4	11:09'42.442
6	23.020	24.056	24.615	23.944	1'35.635C	289,7	11:11'18.077
7	24.939	24.608	24.684	24.207	1'38.438C	288,9	11:12'56.515
8	22.947	24.868	24.316	23.917	1'36.048	**290,5**	11:14'32.563
9	**22.539**	**23.526**	**24.147**	**23.714**	**1'33.926**	288,9	11:16'06.489

2° 54 T. RAZGATLIOGLU (1'34.570)

Lap	Seg.1	Seg.2	Seg.3	Seg.4	Lap Time	km/h	Local Time
1		28.687	30.052	28.086			10:41'53.976
2	25.797	27.177	28.128	27.395	1'48.497	271,1	10:43'42.473
3	25.035	26.494	28.293	27.005	1'46.827	278,0	10:45'29.300
4	25.564	28.439	29.143	29.004	1'52.150	278,7	10:47'21.450
5	25.122	26.554	27.713	26.994	1'46.383	275,9	10:49'07.833
6	28.964	28.013	28.046	27.585	1'52.608	275,9	10:51'00.441
7	24.721	26.270	27.318	26.808	1'45.117	279,4	10:52'45.558
8	25.102	26.898	27.531	41.139	2'00.670P	278,7	10:54'46.228
9	14'59.232	27.107	26.890	25.778	16'19.007CP		11:11'05.235
10	23.660	24.304	24.832	25.188	1'37.984	285,2	11:12'43.219
11	**22.640**	**23.510**	**24.384**	**24.036**	**1'34.570**	286,7	11:14'17.789
12	22.924	25.188	25.474	24.080	1'37.666	**289,7**	11:15'55.455

3° 22 A. LOWES (1'34.669)

Lap	Seg.1	Seg.2	Seg.3	Seg.4	Lap Time	km/h	Local Time
1		32.219	31.509	28.919			10:33'41.022
2	26.447	28.551	29.490	28.377	1'52.865	281,5	10:35'33.887
3	27.000	28.894	30.336	29.125	1'55.355	269,1	10:37'29.242
4	26.255	27.440	29.148	27.886	1'50.729	275,2	10:39'19.971
5	25.470	27.123	28.211	27.536	1'48.340	280,1	10:41'08.311
6	25.481	27.068	27.910	27.405	1'47.864	281,5	10:42'56.175
7	26.453	28.143	28.478	27.567	1'50.641	269,8	10:44'46.816
8	25.182	26.474	27.649	26.949	1'46.254	282,3	10:46'33.070
9	27.951	27.581	28.439	26.916	1'50.887	280,1	10:48'23.957
10	25.318	26.809	27.287	26.391	1'45.805	280,8	10:50'09.762
11	24.671	26.572	27.450	46.123	2'04.816P	281,5	10:52'14.578
12	16'33.588	25.600	26.755	26.217	17'52.160P		11:10'06.738
13	24.098	24.562	25.171	24.934	1'38.765	282,3	11:11'45.503
14	23.283	24.047	24.997	24.447	1'36.774	285,9	11:13'22.277
15	**22.911**	23.814	24.897	24.754	1'36.376	**288,2**	11:14'58.653
16	22.943	**23.595**	**24.260**	**23.871**	**1'34.669**	287,4	11:16'33.322

4° 77 D. AEGERTER (1'35.351)

Lap	Seg.1	Seg.2	Seg.3	Seg.4	Lap Time	km/h	Local Time
1		33.245	31.849	29.674			10:33'40.451
2	28.464	30.177	30.433	29.415	1'58.489	259,0	10:35'38.940
3	27.045	29.277	30.150	28.470	1'54.942	269,8	10:37'33.882
4	26.717	28.757	29.842	28.424	1'53.740	272,5	10:39'27.622
5	26.700	28.636	29.651	28.142	1'53.129	275,2	10:41'20.751
6	26.373	28.334	29.197	28.000	1'51.904	277,3	10:43'12.655
7	26.387	28.363	29.325	28.378	1'52.453	275,2	10:45'05.108
8	25.982	28.145	29.644	28.156	1'51.927	275,2	10:46'57.035
9	26.005	28.084	28.769	27.964	1'50.822	275,9	10:48'47.857
10	25.877	28.286	28.702	28.350	1'51.215	277,3	10:50'39.072
11	28.917	29.406	28.992	28.357	1'55.672	239,7	10:52'34.744
12	25.679	27.845	28.331	27.535	1'49.390	275,9	10:54'24.134
13	25.478	27.825	28.386	27.534	1'49.223	278,7	10:56'13.357
14	26.046	27.907	28.454	42.976	2'05.383P	275,2	10:58'18.740
15	7'51.740	27.184	26.812	26.533	9'12.269P		11:07'31.009
16	24.093	25.161	25.545	24.889	1'39.688	282,3	11:09'10.697
17	23.612	24.661	24.953	24.652	1'37.878C	283,7	11:10'48.575
18	23.342	24.424	24.841	24.178	1'36.785	283,0	11:12'25.360
19	23.223	24.087	24.553	24.120	1'35.983	285,2	11:14'01.343
20	**22.989**	**23.969**	**24.495**	**23.898**	**1'35.351**	**286,7**	11:15'36.694

5° 87 R. GARDNER (1'36.016)

Lap	Seg.1	Seg.2	Seg.3	Seg.4	Lap Time	km/h	Local Time
1		31.222	31.301	29.428			10:32'26.990
2	27.348	28.953	29.291	28.070	1'53.662	251,8	10:34'20.652
3	26.498	28.179	28.765	27.854	1'51.296	272,5	10:36'11.948
4	26.050	27.770	29.060	28.001	1'50.881	272,5	10:38'02.829
5	25.789	27.723	28.821	28.023	1'50.356	278,7	10:39'53.185
6	27.594	30.897	31.517	41.683	2'11.691CP	275,2	10:42'04.876
7	6'37.534	28.149	28.584	27.430	8'01.697P		10:50'06.573
8	27.011	27.174	28.172	28.452	1'50.809C	278,7	10:51'57.382
9	25.596	26.888	27.472	27.071	1'47.027	271,1	10:53'44.409
10	25.200	26.626	27.320	26.539	1'45.685	274,5	10:55'30.094
11	24.772	26.437	27.166	26.528	1'44.903	275,9	10:57'14.997
12	25.234	31.921	29.520	42.251	2'08.926P	279,4	10:59'23.923
13	10'19.512	26.109	27.077	26.756	11'39.454CP		11:11'03.377
14	23.860	24.702	24.892	24.366	1'37.820	282,3	11:12'41.197
15	23.438	**24.064**	**24.650**	24.253	1'36.405	285,9	11:14'17.602
16	**22.918**	24.259	24.695	**24.144**	**1'36.016**	**286,7**	11:15'53.618

6° 55 A. LOCATELLI (1'36.081)

Lap	Seg.1	Seg.2	Seg.3	Seg.4	Lap Time	km/h	Local Time
1		29.597	30.957	27.930			10:37'46.810
2	25.939	28.207	28.914	27.982	1'51.042	275,2	10:39'37.852
3	25.830	27.705	28.645	27.954	1'50.134	274,5	10:41'27.986
4	25.780	27.630	28.517	27.570	1'49.497	272,5	10:43'17.483
5	25.541	27.688	28.252	27.680	1'49.161	277,3	10:45'06.644
6	25.676	27.244	28.493	27.518	1'48.931	269,8	10:46'55.575
7	25.516	27.478	28.183	27.462	1'48.639	277,3	10:48'44.214
8	25.496	27.225	28.287	27.459	1'48.467	281,5	10:50'32.681
9	26.743	27.896	28.185	42.621	2'05.445P	265,2	10:52'38.126
10	15'30.674	26.552	27.058	26.274	16'50.558P		11:09'28.684
11	23.760	24.818	25.606	26.244	1'40.428C	285,9	11:11'09.112
12	23.323	24.546	25.111	24.727	1'37.707	284,5	11:12'46.819
13	23.041	24.038	**24.739**	**24.263**	**1'36.081**	285,9	11:14'22.900
14	**22.967**	**23.801**	36.618	25.916	1'49.302	**286,7**	11:16'12.202

7° 5 P. OETTL (1'36.142)

Lap	Seg.1	Seg.2	Seg.3	Seg.4	Lap Time	km/h	Local Time
1		29.988	30.346	29.005			10:34'03.852
2	39.230	29.184	29.475	28.180	2'06.069C	270,4	10:36'09.921
3	26.383	27.929	29.175	27.946	1'51.433	273,1	10:38'01.354
4	26.316	27.852	29.140	27.868	1'51.176	273,8	10:39'52.530
5	25.893	27.820	28.903	28.157	1'50.773	275,9	10:41'43.303
6	25.907	27.496	29.116	27.726	1'50.245	272,5	10:43'33.548
7	31.300	28.393	29.453	41.912	2'11.058CP	276,6	10:45'44.606
8	4'06.068	27.965	28.746	27.591	5'30.370P		10:51'14.976
9	25.366	27.360	28.821	27.407	1'48.954	278,0	10:53'03.930
10	25.120	27.225	28.344	27.261	1'47.950	278,7	10:54'51.880
11	25.196	28.237	29.558	43.247	2'06.238P	278,0	10:56'58.118
12	9'19.427	26.634	26.955	25.798	10'38.814P		11:07'36.932
13	24.315	25.047	26.064	25.454	1'40.880	284,5	11:09'17.812
14	23.507	24.454	25.552	24.760	1'38.273C	285,2	11:10'56.085
15	23.142	24.203	24.912	24.945	1'37.202	**285,9**	11:12'33.287
16	**22.976**	24.194	24.967	24.291	1'36.428	285,2	11:14'09.715
17	23.253	**24.006**	**24.821**	**24.062**	**1'36.142**	**285,9**	11:15'45.857

28/07/2023 P = Pits In/Out - C = Lap Time Cancelled

These data/results cannot be reproduced, stored and/or transmitted in whole or in part by any manner of electronic, mechanical, photocopying, recording, broadcasting or otherwise now known or herein after developed without the previous express consent by the copyright owner, except for reproduction in daily press and regular printed publications on sale to the public within 60 days of the event related to those data/results and always provided that copyright symbol appears together as follows below.
© DORNA WSBK ORGANIZATION Srl 2023

PIRELLI
SBK TISSOT OFFICIAL TIMEKEEPER

FIM SUPERBIKE WORLD CHAMPIONSHIP

8.3

WorldSBK
102/07

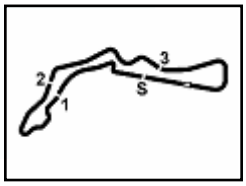

Autodrom Most 4.212 m

Acerbis Czech Round, 28-30 July 2023
Chronological Analysis Free Practice 1st Session

8° 97 X. VIERGE [1'36.239]

Lap	Seg.1	Seg.2	Seg.3	Seg.4	Lap Time	km/h	Local Time
1		32.178	32.299	29.940			10:32'50.853
2	27.876	29.812	30.288	28.884	1'56.860	255,9	10:34'47.713
3	26.954	28.890	29.410	28.093	1'53.347	262,7	10:36'41.060
4	26.539	28.073	29.174	27.944	1'51.730	262,7	10:38'32.790
5	26.360	27.610	28.935	27.894	1'50.799	269,8	10:40'23.589
6	25.722	27.770	28.834	27.584	1'49.910	278,7	10:42'13.499
7	25.999	27.638	30.383	42.280	2'06.300P	280,8	10:44'19.799
8	7'13.471	28.564	29.336	27.604	8'38.975P		10:52'58.774
9	26.004	27.477	28.295	27.129	1'48.905	277,3	10:54'47.679
10	25.402	27.482	28.339	27.194	1'48.417	285,9	10:56'36.096
11	25.430	27.773	29.402	39.850	2'02.455P	283,7	10:58'38.551
12	7'13.460	28.162	28.656	27.346	8'37.624P		11:07'16.175
13	24.782	25.738	26.569	25.799	1'42.888	280,8	11:08'59.063
14	24.314	25.324	25.838	25.528	1'41.004C	287,4	11:10'40.067
15	23.621	24.425	25.131	**24.375**	1'37.552	287,4	11:12'17.619
16	23.601	24.199	25.455	25.282	1'38.537	292,0	11:13'56.156
17	**23.100**	**23.964**	**24.667**	24.508	**1'36.239**	**292,8**	11:15'32.395

9° 31 G. GERLOFF [1'36.650]

Lap	Seg.1	Seg.2	Seg.3	Seg.4	Lap Time	km/h	Local Time
1		27.252	27.143	26.140			11:12'16.139
2	24.161	24.263	25.124	**24.407**	1'37.955	282,3	11:13'54.094
3	**23.252**	**23.618**	**24.683**	25.097	**1'36.650**	**287,4**	11:15'30.744

10° 51 E. GRANADO [1'36.811]

Lap	Seg.1	Seg.2	Seg.3	Seg.4	Lap Time	km/h	Local Time
1		32.213	33.182	31.009			10:35'00.865
2	31.959	30.663	31.014	29.940	2'03.576C	273,8	10:37'04.441
3	28.004	28.923	30.288	29.039	1'56.254	256,5	10:39'00.695
4	27.226	28.479	29.392	28.620	1'53.717	257,7	10:40'54.412
5	26.715	28.006	29.116	28.256	1'52.093	271,8	10:42'46.505
6	26.160	27.878	28.880	28.185	1'51.103	273,1	10:44'37.608
7	36.349	34.495	29.571	43.991	2'24.406CP	277,3	10:47'02.014
8	19'00.151	30.447	31.039	28.707	20'30.344P		11:07'32.358
9	25.767	26.347	27.784	25.977	1'45.875	262,1	11:09'18.233
10	23.930	24.797	25.727	25.464	1'39.918C	279,4	11:10'58.151
11	23.692	24.517	25.116	24.747	1'38.072	280,1	11:12'36.223
12	**23.286**	24.296	24.869	24.732	1'37.183	**281,5**	11:14'13.406
13	23.297	**24.204**	**24.715**	**24.595**	**1'36.811**	278,7	11:15'50.217

11° 21 M. RINALDI [1'37.291]

Lap	Seg.1	Seg.2	Seg.3	Seg.4	Lap Time	km/h	Local Time
1		30.754	31.251	29.348			10:33'24.082
2	28.003	30.061	30.476	29.199	1'57.739	253,0	10:35'21.821
3	26.923	29.069	29.858	28.920	1'54.770	265,9	10:37'16.591
4	26.956	28.557	29.380	28.495	1'53.388	269,1	10:39'09.979
5	26.730	28.444	29.214	28.446	1'52.834	274,5	10:41'02.813
6	26.150	28.094	29.336	28.139	1'51.719	278,7	10:42'54.532
7	26.600	28.294	29.361	28.406	1'52.661	272,5	10:44'47.193
8	26.330	35.316	31.829	44.815	2'18.290P	279,4	10:47'05.483
9	18'17.883	28.008	28.794	27.614	19'42.299P		11:06'47.782
10	25.088	26.987	27.899	26.620	1'46.594	285,9	11:08'34.376
11	25.342	26.515	27.302	26.311	1'45.470C	267,2	11:10'19.846
12	23.967	25.252	26.412	25.512	1'41.143	286,7	11:12'00.989
13	23.538	24.873	25.605	25.005	1'39.021	288,2	11:13'40.010
14	**23.175**	**24.345**	**25.303**	**24.468**	**1'37.291**	**288,9**	11:15'17.301

12° 34 L. BALDASSARRI [1'38.064]

Lap	Seg.1	Seg.2	Seg.3	Seg.4	Lap Time	km/h	Local Time
1		30.941	31.786	29.796			10:32'18.083
2	27.124	29.575	30.726	29.247	1'56.672	259,6	10:34'14.755
3	26.794	28.906	30.150	29.035	1'54.885	267,2	10:36'09.640
4	27.092	28.365	29.566	28.438	1'53.461	258,4	10:38'03.101
5	26.213	28.008	29.547	28.319	1'52.087	259,0	10:39'55.188
6	26.276	27.914	29.109	28.408	1'51.707	274,5	10:41'46.895
7	25.944	27.764	28.885	28.024	1'50.617	272,5	10:43'37.512
8	25.827	27.573	28.594	27.946	1'49.940	275,2	10:45'27.452
9	26.386	32.432	32.603	28.955	2'00.376	269,8	10:47'27.828
10	25.411	27.620	28.520	27.468	1'49.019	275,2	10:49'16.847
11	25.268	27.327	28.425	27.448	1'48.468	275,9	10:51'05.315
12	25.437	27.267	28.322	27.565	1'48.591	276,6	10:52'53.906
13	25.554	27.392	28.174	27.131	1'48.251	254,8	10:54'42.157
14	29.354	31.441	32.900	45.462	2'19.157CP	275,9	10:57'01.314
15	9'55.195	28.325	29.251	28.024	11'20.795P		11:08'22.109
16	24.989	26.000	27.275	26.842	1'45.106	278,0	11:10'07.215
17	24.912	25.754	26.756	25.734	1'43.156	278,0	11:11'50.371
18	23.835	24.934	26.023	25.175	1'39.967	**282,3**	11:13'30.338
19	**23.393**	**24.548**	**25.552**	**24.571**	**1'38.064**	278,7	11:15'08.402

13° 20 R. TAMBURINI [1'38.991]

Lap	Seg.1	Seg.2	Seg.3	Seg.4	Lap Time	km/h	Local Time
1		32.715	32.869	30.442			10:37'42.021
2	28.685	30.422	30.611	29.465	1'59.183	229,7	10:39'41.204
3	28.333	29.530	30.091	29.132	1'57.086	230,7	10:41'38.290
4	27.335	29.039	30.467	28.752	1'55.593	237,7	10:43'33.883
5	26.634	28.531	28.890	28.504	1'52.559	246,2	10:45'26.442
6	26.780	28.667	29.976	30.138	1'55.561	259,6	10:47'22.003
7	26.620	28.103	28.490	27.813	1'51.026	248,4	10:49'13.029
8	26.291	27.984	28.667	27.965	1'50.907	265,2	10:51'03.936
9	26.034	27.759	28.211	27.812	1'49.816	257,1	10:52'53.752
10	26.467	27.807	28.107	27.668	1'50.049	244,5	10:54'43.801
11	31.895	32.146	31.581	47.958	2'23.580P	258,4	10:57'07.381
12	12'37.764	28.858	28.420	27.759	14'02.801CP		11:11'10.182
13	25.008	26.011	26.867	29.301	1'47.187	259,0	11:12'57.369
14	24.192	24.983	25.962	25.574	1'40.711	275,9	11:14'38.080
15	**23.587**	**24.432**	**25.742**	**25.230**	**1'38.991**	**283,0**	11:16'17.071

14° 52 D. KONIG [1'40.053]

Lap	Seg.1	Seg.2	Seg.3	Seg.4	Lap Time	km/h	Local Time
1		30.574	33.661	45.269			10:39'53.650
2	5'29.957	29.642	29.815	28.684	6'58.098P		10:46'51.748
3	26.770	28.403	29.029	28.147	1'52.349	270,4	10:48'44.097
4	26.203	28.057	28.564	27.764	1'50.588	273,8	10:50'34.685
5	26.516	28.471	29.980	29.241	1'54.208	274,5	10:52'28.893
6	26.207	28.113	28.921	27.787	1'51.028	274,5	10:54'19.921
7	26.148	27.922	28.379	27.470	1'49.919	275,2	10:56'09.840
8	25.907	27.908	28.071	27.330	1'49.216	274,5	10:57'59.056
9	26.078	27.552	27.874	27.546	1'49.050	278,0	10:59'48.106
10	25.692	27.376	27.598	27.181	1'47.847	267,8	11:01'35.953
11	27.690	28.348	28.390	42.200	2'06.628CP	278,7	11:03'42.581
12	7'02.912	28.052	27.585	26.295	8'24.844P		11:12'07.425
13	**24.484**	**25.047**	**25.549**	**24.973**	**1'40.053**	278,7	11:13'47.478
14	26.068	27.874	25.773	26.000	1'45.715C	**279,4**	11:15'33.193

15° 53 T. RABAT [1'40.299]

Lap	Seg.1	Seg.2	Seg.3	Seg.4	Lap Time	km/h	Local Time
1		34.383	34.340	32.465			10:33'04.438
2	29.507	30.904	31.222	30.738	2'02.371	237,1	10:35'06.809
3	28.210	29.505	30.769	29.785	1'58.269	273,1	10:37'05.078
4	27.595	29.220	30.891	29.765	1'57.471	253,6	10:39'02.549
5	27.155	29.353	30.664	30.034	1'57.206	265,2	10:40'59.755
6	26.917	28.970	30.425	29.439	1'55.751	270,4	10:42'55.506

28/07/2023 P = Pits In/Out - C = Lap Time Cancelled

These data/results cannot be reproduced, stored and/or transmitted in whole or in part by any manner of electronic, mechanical, photocopying, recording, broadcasting or otherwise now known or herein after developed without the previous express consent by the copyright owner, except for reproduction in daily press and regular printed publications on sale to the public within 60 days of the event related to those data/results and always provided that copyright symbol appears together as follows below.
© DORNA WSBK ORGANIZATION Srl 2023

PIRELLI
SBK TISSOT OFFICIAL TIMEKEEPER

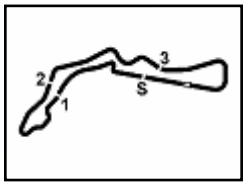

Autodrom Most 4.212 m

Acerbis Czech Round, 28-30 July 2023
Chronological Analysis Free Practice 1st Session

7	27.104	29.305	29.626	28.883	1'54.918	257,7	10:44'50.424
8	26.608	28.728	29.829	29.160	1'54.325	275,2	10:46'44.749
9	26.716	28.545	29.413	29.048	1'53.722	273,1	10:48'38.471
10	32.175	29.917	29.290	29.042	2'00.424	271,1	10:50'38.895
11	26.259	28.343	29.043	28.562	1'52.207	273,8	10:52'31.102
12	26.348	28.265	28.734	28.371	1'51.718	275,2	10:54'22.820
13	26.154	27.666	28.545	27.895	1'50.260	275,2	10:56'13.080
14	25.957	27.524	28.073	27.867	1'49.421	271,8	10:58'02.501
15	29.924	32.232	32.599	28.361	2'03.116C	275,2	11:00'05.617
16	26.173	27.504	28.125	27.504	1'49.306	271,1	11:01'54.923
17	26.063	26.999	27.984	27.472	1'48.518	275,9	11:03'43.441
18	25.555	27.206	27.884	42.741	2'03.386P	275,2	11:05'46.827
19	3'59.115	27.712	27.858	28.194	5'22.879CP		11:11'09.706
20	24.423	26.043	27.201	27.379	1'45.046	280,1	11:12'54.752
21	24.397	25.640	25.697	26.284	1'42.018	280,8	11:14'36.770
22	**23.923**	**24.983**	**25.674**	**25.719**	**1'40.299**	**283,7**	11:16'17.069

16° 65 J. REA (1'45.365)

Lap	Seg.1	Seg.2	Seg.3	Seg.4	Lap Time	km/h	Local Time
1		29.799	29.976	29.323			10:32'14.116
2	26.351	28.630	29.880	27.962	1'52.823	278,0	10:34'06.939
3	25.888	27.519	28.946	27.453	1'49.806	280,8	10:35'56.745
4	25.381	27.366	28.442	27.229	1'48.418	280,8	10:37'45.163
5	25.391	27.197	27.932	26.979	1'47.499	**283,0**	10:39'32.662
6	25.099	26.665	27.950	27.189	1'46.903	281,5	10:41'19.565
7	24.936	26.628	27.485	**26.761**	1'45.810	281,5	10:43'05.375
8	**24.748**	**26.431**	**27.333**	26.853	**1'45.365**	**283,0**	10:44'50.740
9	28.049	29.030	28.755	41.137	2'06.971P	275,9	10:46'57.711

17° 1 A. BAUTISTA (1'46.032)

Lap	Seg.1	Seg.2	Seg.3	Seg.4	Lap Time	km/h	Local Time
1		29.906	29.636	28.145			10:39'59.663
2	26.271	28.020	28.629	27.757	1'50.677	253,6	10:41'50.340
3	26.085	27.753	28.460	27.367	1'49.665	269,8	10:43'40.005
4	31.617	29.097	27.908	27.340	1'55.962C	**283,7**	10:45'35.967
5	26.040	27.391	27.482	26.888	1'47.801	265,2	10:47'23.768
6	25.435	27.502	27.266	26.797	1'47.000	283,0	10:49'10.768
7	**25.175**	**27.276**	**27.058**	26.523	**1'46.032**	283,0	10:50'56.800
8	26.069	28.358	28.468	40.556	2'03.451P	282,3	10:53'00.251
9	21'38.992	27.412	27.079	**26.522**	23'00.005P		11:16'00.256

18° 47 A. BASSANI (1'47.019)

Lap	Seg.1	Seg.2	Seg.3	Seg.4	Lap Time	km/h	Local Time
1		28.104	28.218	26.970			10:51'01.704
2	25.810	27.224	28.047	**26.909**	1'47.990	269,8	10:52'49.694
3	**25.349**	**26.881**	**27.669**	27.120	**1'47.019**	279,4	10:54'36.713
4	29.680	29.530	28.532	41.114	2'08.856CP	**282,3**	10:56'45.569
5	17'21.382	29.094	29.251	27.809	18'47.536P		11:15'33.105

19° 32 I. VINALES (1'47.624)

Lap	Seg.1	Seg.2	Seg.3	Seg.4	Lap Time	km/h	Local Time
1		30.640	31.815	30.837			10:42'02.825
2	28.061	29.246	29.879	29.493	1'56.679	259,6	10:43'59.504
3	26.976	27.745	28.792	28.793	1'52.306	267,2	10:45'51.810
4	26.016	27.370	28.105	27.714	1'49.205	269,1	10:47'41.015
5	26.016	28.367	28.060	27.539	1'49.982	264,6	10:49'30.997
6	25.718	**26.941**	**27.733**	**27.232**	**1'47.624**	270,4	10:51'18.621
7	**25.256**	28.021	28.599	44.764	2'06.640P	**277,3**	10:53'25.261

20° 9 D. PETRUCCI (1'49.656)

Lap	Seg.1	Seg.2	Seg.3	Seg.4	Lap Time	km/h	Local Time
1		31.148	30.842	40.802			10:33'48.996
2	4'00.655	28.405	29.059	27.857	5'25.976P		10:39'14.972
3	25.798	27.979	28.582	**27.839**	1'50.198	277,3	10:41'05.170
4	**25.723**	**27.557**	**28.485**	27.891	**1'49.656**	**279,4**	10:42'54.826
5	27.218	29.904	30.051	29.750	1'56.923	270,4	10:44'51.749
6	25.810	28.568	29.825	41.757	2'05.960P	277,3	10:46'57.709

21° 38 H. SOOMER (1'50.018)

Lap	Seg.1	Seg.2	Seg.3	Seg.4	Lap Time	km/h	Local Time
1		33.153	32.520	30.540			10:35'02.689
2	28.438	30.232	30.499	29.192	1'58.361	244,0	10:37'01.050
3	27.523	29.646	29.763	28.554	1'55.486	260,2	10:38'56.536
4	27.285	29.609	30.808	44.470	2'12.172P	275,2	10:41'08.708
5	6'48.984	28.856	29.203	27.976	8'15.019P		10:49'23.727
6	26.512	28.281	28.689	27.961	1'51.443	269,1	10:51'15.170
7	26.477	27.876	28.407	27.542	1'50.302	254,2	10:53'05.472
8	25.864	27.820	28.450	27.884	**1'50.018**	278,7	10:54'55.490
9	26.018	28.378	28.646	43.663	2'06.705P	275,2	10:57'02.195
10	9'50.283	**27.302**	26.993	**26.136**	11'10.714P		11:08'12.909

22° 7 I. LECUONA (1'50.234)

Lap	Seg.1	Seg.2	Seg.3	Seg.4	Lap Time	km/h	Local Time
1		31.435	31.527	29.214			10:33'38.060
2	27.902	28.893	29.975	28.695	1'55.465	281,5	10:35'33.525
3	26.670	28.571	29.636	41.357	2'06.234P	275,9	10:37'39.759
4	13'22.469	28.466	29.263	27.550	14'47.748P		10:52'27.507
5	26.171	28.036	28.708	27.319	**1'50.234**	**282,3**	10:54'17.741
6	25.817	27.658	28.678	40.353	2'02.506P	281,5	10:56'20.247
7	11'53.549	**27.530**	**28.483**	**26.818**	13'16.380P		11:09'36.627
8	**25.279**	29.961	29.747	41.618	2'06.605P	**282,3**	11:11'43.232

23° 60 M. VAN DER MARK (1'55.059)

Lap	Seg.1	Seg.2	Seg.3	Seg.4	Lap Time	km/h	Local Time
1		30.574	30.912	29.625			10:45'41.904
2	27.932	29.230	30.147	29.171	1'56.480	**240,8**	10:47'38.384
3	28.107	29.737	29.020	28.195	**1'55.059**	227,8	10:49'33.443
4	**27.174**	29.182	30.058	43.177	2'09.591P	237,1	10:51'43.034
5	21'55.747	**27.888**	**28.074**	**25.875**	23'17.584P		11:15'00.618

24° 76 L. BAZ

Lap	Seg.1	Seg.2	Seg.3	Seg.4	Lap Time	km/h	Local Time
1		31.671	31.708	**30.323**			10:40'37.244
2	**27.683**	**29.975**	**31.469**	45.762	2'14.889P	**256,5**	10:42'52.133

28/07/2023 P = Pits In/Out - C = Lap Time Cancelled

These data/results cannot be reproduced, stored and/or transmitted in whole or in part by any manner of electronic, mechanical, photocopying, recording, broadcasting or otherwise now known or herein after developed without the previous express consent by the copyright owner, except for reproduction in daily press and regular printed publications on sale to the public within 60 days of the event related to those data/results and always provided that copyright symbol appears together as follows below.
© DORNA WSBK ORGANIZATION Srl 2023

PIRELLI
SBK TISSOT OFFICIAL TIMEKEEPER