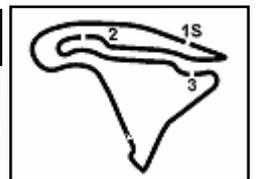


Magny-Cours 4.411 m

Pirelli French Round, 8-10 September 2023
Biographical Entry List

No.	Rider (Abbreviation)	Age	Date of Birth	Place of Birth	Nat	Bike Team	Wins 2023	Podiums 2023	Pole 2023	Races 2023	Tyres	Class
1	3 DE ROSA Raffaele [DeR]	36	25/03/1987	Napoli	ITA	Ducati Panigale V2 Orelac Racing Verdnatura	1	19		130	Pirelli	
2	7 NORRODIN Adam [Nor]	25	13/06/1998	Malesia	MAS	Honda CBR600RR PETRONAS MIE Racing Honda Team				16	Pirelli	
3	9 NAVARRO Jorge [Nav]	27	03/02/1996	La Puebla de Valbona	ESP	Yamaha YZF R6 Ten Kate Racing Yamaha				16	Pirelli	
4	11 BULEGA Nicolo [Bul]	23	16/10/1999	Montecchio Emilia	ITA	Ducati Panigale V2 Aruba.it Racing WorldSSP Team	9	22	6	40	Pirelli	
5	16 OKAYA Yuta [Oka]	24	12/07/1999	Tokyo	JPN	Kawasaki ZX-6R ProDina Kawasaki Racing				10	Pirelli	*
6	17 MCPHEE John [McP]	29	14/07/1994	Oban	GBR	Kawasaki ZX-6R Vince64 by Puccetti Racing		1		16	Pirelli	
7	22 FULIGNI Federico [Ful]	28	01/06/1995	Bologna	ITA	Ducati Panigale V2 Orelac Racing Verdnatura				72	Pirelli	*
8	23 SCHROETTER Marcel [Sch]	30	02/01/1993	Landsberg am Lech	GER	MV Agusta F3 800 RR MV Agusta Reparto Corse		6		18	Pirelli	
9	25 VERDOIA Andy [Ver]	20	30/10/2002	Nice	FRA	Yamaha YZF R6 Yamaha Thailand Racing Team	1	1		45	Pirelli	
10	27 DIAZ Alvaro [Dia]	20	07/08/2003	Valencia	ESP	Yamaha YZF R6 Arco Yart Yamaha WorldSSP				9	Pirelli	*
11	28 VAN STRAALLEN Glenn [vSt]	22	30/09/2000	Hoogkarspel	NED	Yamaha YZF R6 EAB Racing Team		3		69	Pirelli	
12	43 JESPERSEN Simon [Jes]	22	23/07/2001	Copenhagen	DEN	Yamaha YZF R6 VFT Racing WEBIKE Yamaha		1		18	Pirelli	
13	47 KOFLER Andreas [KoA]	19	12/08/2004	Voecklabruck	AUT	Ducati Panigale V2 D34G Racing				2	Pirelli	
14	48 DALLA PORTA Lorenzo [DPo]	26	22/06/1997	Prato	ITA	Yamaha YZF R6 Evan Bros. WorldSSP Yamaha Team				2	Pirelli	
15	50 VOSTATEK Ondrej [Vos]	19	26/08/2004	Praha	CZE	Triumph Street Triple RS 765 PTR Triumph				32	Pirelli	
16	51 SARMOON Anupab [Sar]	20	07/08/2003	Chiang	THA	Yamaha YZF R6 Yamaha Thailand Racing Team				16	Pirelli	
17	54 SOFUOGLU Bahattin [Sof]	20	19/08/2003	Adapazari	TUR	MV Agusta F3 800 RR MV Agusta Reparto Corse	1	4		33	Pirelli	
18	55 MONTELLA Yari [Mon]	23	05/01/2000	Oliveto Citra	ITA	Ducati Panigale V2 Barni Spark Racing Team	1	4		38	Pirelli	
19	61 ONCU Can [OnC]	20	26/07/2003	Oslo	TUR	Kawasaki ZX-6R Kawasaki Puccetti Racing	1	13		68	Pirelli	
20	62 MANZI Stefano [Man]	24	29/03/1999	Rimini	ITA	Yamaha YZF R6 Ten Kate Racing Yamaha	4	15	1	41	Pirelli	
21	64 CARICASULO Federico [Car]	27	06/04/1996	Ravenna	ITA	Ducati Panigale V2 Althea Racing Team	7	32	12	109	Pirelli	
22	66 TUULI Niki [TuU]	27	26/11/1995	Myrskylä	FIN	Triumph Street Triple RS 765 PTR Triumph	2	10	2	76	Pirelli	
23	68 POWER Luke [Pow]	18	30/11/2004	Ferntree	AUS	Kawasaki ZX-6R Motozoo ME AIR Racing				12	Pirelli	*
24	69 BOOTH-AMOS Tom [Boo]	27	12/03/1996	Shropshire	GBR	Kawasaki ZX-6R Motozoo ME AIR Racing				32	Pirelli	*
25	71 EDWARDS Tom [Edw]	22	09/07/2001	Wellington	AUS	Yamaha YZF R6 Yart-Yamaha WorldSSP Team				18	Pirelli	*
26	73 KOFLER Maximilian [Kof]	23	18/08/2000	Voecklabruck	AUT	Ducati Panigale V2 D34G Racing				30	Pirelli	*
27*	86 GIMBERT Johan [Gim]	18	11/01/2005	Bagnols En Foret	FRA	Yamaha YZF R6 GMT94 Yamaha				4	Pirelli	
28	94 DEBISE Valentin [Deb]	31	12/02/1992	Albi	FRA	Yamaha YZF R6 GMT94 Yamaha				38	Pirelli	
29	95 MACKENZIE Tarran [Mac]	27	29/10/1995	Stirling	GBR	Honda CBR600RR PETRONAS MIE Racing Honda Team	1	1		16	Pirelli	
30*	96 GREGORIO Matthieu [Gre]	22	24/08/2001	Montpellier	FRA	Yamaha YZF R6 Moto Ain					Pirelli	
31	98 ABE Maiki [Abe]	19	17/01/2004	Tokio	JPN	Yamaha YZF R6 VFT Racing WEBIKE Yamaha				8	Pirelli	*
32	99 HUERTAS Adrian [Hue]	20	21/08/2003	Madrid	ESP	Kawasaki ZX-6R MTM Kawasaki				35	Pirelli	



Pirelli French Round, 8-10 September 2023
Results Free Practice 1st Session

No.	Rider	Nat	Team	Bike	Class	Time	Gap	Rel.	Laps	Speed	
										Avg	Max
1	94 V. DEBISE	FRA	GMT94 Yamaha	Yamaha YZF R6		1'41.083			18	157,095	259,6
2	99 A. HUERTAS	ESP	MTM Kawasaki	Kawasaki ZX-6R		1'41.136	0.053	0.053	18	157,012	262,1
3	11 N. BULEGA	ITA	Aruba.it Racing WorldSSP Team	Ducati Panigale V2		1'41.581	0.498	0.445	18	156,325	262,8
4	25 A. VERDOIA	FRA	Yamaha Thailand Racing Team	Yamaha YZF R6		1'41.626	0.543	0.045	19	156,255	261,5
5	66 N. TUULI	FIN	PTR Triumph	Triumph Street Triple RS 765		1'41.734	0.651	0.108	19	156,089	264,7
6	3 R. DE ROSA	ITA	Orelac Racing Verdatura	Ducati Panigale V2		1'41.754	0.671	0.020	20	156,059	260,2
7	43 S. JESPERSEN	DEN	VFT Racing WEBIKE Yamaha	Yamaha YZF R6		1'41.763	0.680	0.009	19	156,045	259,0
8	64 F. CARICASULO	ITA	Althea Racing Team	Ducati Panigale V2		1'41.872	0.789	0.109	22	155,878	260,9
9	48 L. DALLA PORTA	ITA	Evan Bros. WorldSSP Yamaha Team	Yamaha YZF R6		1'41.914	0.831	0.042	23	155,814	262,1
10	9 J. NAVARRO	ESP	Ten Kate Racing Yamaha	Yamaha YZF R6		1'41.934	0.851	0.020	20	155,783	261,5
11	28 G. VAN STRAALLEN	NED	EAB Racing Team	Yamaha YZF R6		1'42.030	0.947	0.096	9	155,637	259,6
12	55 Y. MONTELLA	ITA	Barni Spark Racing Team	Ducati Panigale V2		1'42.054	0.971	0.024	15	155,600	261,5
13	69 T. BOOTH-AMOS	GBR	Motozoo ME AIR Racing	Kawasaki ZX-6R	*	1'42.082	0.999	0.028	21	155,557	258,4
14	86 J. GIMBERT	FRA	GMT94 Yamaha	Yamaha YZF R6		1'42.090	1.007	0.008	17	155,545	262,8
15	62 S. MANZI	ITA	Ten Kate Racing Yamaha	Yamaha YZF R6		1'42.183	1.100	0.093	20	155,404	260,2
16	23 M. SCHROETTER	GER	MV Agusta Reparto Corse	MV Agusta F3 800 RR		1'42.457	1.374	0.274	19	154,988	259,0
17	50 O. VOSTATEK	CZE	PTR Triumph	Triumph Street Triple RS 765		1'42.490	1.407	0.033	18	154,938	262,1
18	54 B. SOFUOGLU	TUR	MV Agusta Reparto Corse	MV Agusta F3 800 RR		1'42.513	1.430	0.023	18	154,903	260,2
19	61 C. ONCU	TUR	Kawasaki Puccetti Racing	Kawasaki ZX-6R		1'42.811	1.728	0.298	18	154,454	257,1
20	17 J. MCPHEE	GBR	Vince64 by Puccetti Racing	Kawasaki ZX-6R		1'43.133	2.050	0.322	18	153,972	259,0
21	96 M. GREGORIO	FRA	Moto Ain	Yamaha YZF R6		1'43.587	2.504	0.454	18	153,297	255,9
22	47 A. KOFLER	AUT	D34G Racing	Ducati Panigale V2		1'43.749	2.666	0.162	23	153,058	259,0
23	22 F. FULIGNI	ITA	Orelac Racing Verdatura	Ducati Panigale V2	*	1'43.795	2.712	0.046	16	152,990	257,8
24	16 Y. OKAYA	JPN	ProDina Kawasaki Racing	Kawasaki ZX-6R	*	1'43.993	2.910	0.198	22	152,699	257,8
25	73 M. KOFLER	AUT	D34G Racing	Ducati Panigale V2	*	1'44.018	2.935	0.025	21	152,662	259,6
26	71 T. EDWARDS	AUS	Yart-Yamaha WorldSSP Team	Yamaha YZF R6	*	1'44.039	2.956	0.021	12	152,631	259,6
27	51 A. SARMOON	THA	Yamaha Thailand Racing Team	Yamaha YZF R6		1'44.046	2.963	0.007	20	152,621	260,2
28	95 T. MACKENZIE	GBR	PETRONAS MIE Racing Honda Team	Honda CBR600RR		1'44.069	2.986	0.023	16	152,587	257,8
29	27 A. DIAZ	ESP	Arco Yart Yamaha WorldSSP	Yamaha YZF R6	*	1'44.182	3.099	0.113	17	152,422	254,7
30	68 L. POWER	AUS	Motozoo ME AIR Racing	Kawasaki ZX-6R	*	1'44.298	3.215	0.116	18	152,252	255,9
31	7 A. NORRODIN	MAS	PETRONAS MIE Racing Honda Team	Honda CBR600RR		1'44.443	3.360	0.145	18	152,041	254,1
----- Out 105% in this Session -----											
32	98 M. ABE	JPN	VFT Racing WEBIKE Yamaha	Yamaha YZF R6	*	1'46.379	5.296	1.936	19	149,274	254,7

Qualifying Lap Time (105% of 1'41.083): 1'46.138

* WorldSSP Challenge

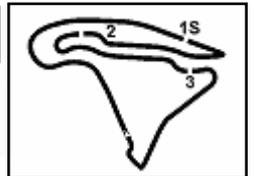
AIR	Humidity:	34%	Temp:	30°C
TRACK	Condition:	Dry	Temp:	42°C

Records	Pole	(SP)	2021	L.Bernardi	1'40.330	158,270	Km/h
	Race	(RC2)	2022	L.Baldassarri	1'40.547	157,930	Km/h
	All Times	(SP)	2021	L.Bernardi	1'40.330	158,270	Km/h

Start 08/09/2023 11:25 End 12:14 The results are provisional until the end of the time limit for protests and appeals and the completion of the technical checks.

These data/results cannot be reproduced, stored and/or transmitted in whole or in part by any manner of electronic, mechanical, photocopying, recording, broadcasting or otherwise now known or herein after developed without the previous express consent by the copyright owner, except for reproduction in daily press and regular printed publications on sale to the public within 60 days of the event related to those data/results and always provided that copyright symbol appears together as follows below.

© DORNA WSBK ORGANIZATION Srl 2023



Pirelli French Round, 8-10 September 2023
Results Free Practice 1st Session

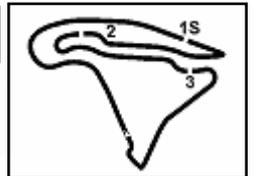
Session Highlights

Local Time	No. Rider	Description
11.25.00		Start
11.25.02		WorldSSP Pit Intervention Time: 1min 00secs
11.28.28	66 N. TUULI	Current Lap Cancelled - Exceeded Track Limits - Turn 11
11.31.09	68 L. POWER	BLACK FLAG - Racelink DO NOT work [GPS]
11.31.27	98 M. ABE	On the Gravel - Re-Joined - Turn 2
11.32.09	68 L. POWER	Current Lap Cancelled - Exceeded Track Limits - Turn 6
11.32.18	73 M. KOFLER	Current Lap Cancelled - Exceeded Track Limits - Turn 11
11.32.18	95 T. MACKENZIE	Current Lap Cancelled - Exceeded Track Limits - Turn 11
11.32.18	69 T. BOOTH-AMOS	Current Lap Cancelled - Exceeded Track Limits - Turn 11
11.33.09	23 M. SCHROETTER	Current Lap Cancelled - Exceeded Track Limits - Turn 11
11.34.15	69 T. BOOTH-AMOS	Current Lap Cancelled - Exceeded Track Limits - Turn 11
11.35.16	71 T. EDWARDS	Current Lap Cancelled - Exceeded Track Limits - Turn 11
11.38.41	48 L. DALLA PORTA	Current Lap Cancelled - Exceeded Track Limits - Turn 11
11.38.57	68 L. POWER	Current Lap Cancelled - Exceeded Track Limits - Turn 11
11.39.05	50 O. VOSTATEK	On the Gravel - Re-Joined - Turn 13
11.42.05	68 L. POWER	Lap Cancelled [6'10.155] - Yellow Flag - Turn 13
11.47.56	68 L. POWER	Current Lap Cancelled - Exceeded Track Limits - Turn 11
11.48.41	86 J. GIMBERT	Current Lap Cancelled - Exceeded Track Limits - Turn 11
11.48.50	54 B. SOFUOGLU	Current Lap Cancelled - Exceeded Track Limits - Turn 11
11.50.02	86 J. GIMBERT	Current Lap Cancelled - Exceeded Track Limits - Turn 6
11.50.46	28 G. VAN STRAALEN	Crashed - Turn 13
11.54.30	71 T. EDWARDS	Technical Problem - Turn 4
11.54.38	64 F. CARICASULO	Lap Cancelled [8'02.916] - Yellow Flag - Turn 13
11.54.43	16 Y. OKAYA	Lap Cancelled [7'25.658] - Yellow Flag - Turn 13
11.54.48	86 J. GIMBERT	Lap Cancelled [1'44.952] - Yellow Flag - Turn 13
11.54.53	94 V. DEBISE	Lap Cancelled [1'43.605] - Yellow Flag - Turn 13
11.54.58	73 M. KOFLER	Lap Cancelled [1'50.740] - Yellow Flag - Turn 13
11.55.03	47 A. KOFLER	Lap Cancelled [1'53.518] - Yellow Flag - Turn 13
11.55.08	61 C. ONCU	Lap Cancelled [1'53.253] - Yellow Flag - Turn 13
11.55.13	43 S. JESPERSEN	Lap Cancelled [1'43.573] - Yellow Flag - Turn 13
11.55.18	99 A. HUERTAS	Lap Cancelled [1'42.228] - Yellow Flag - Turn 13
11.55.23	11 N. BULEGA	Lap Cancelled [1'42.048] - Yellow Flag - Turn 13
11.55.28	95 T. MACKENZIE	Lap Cancelled [1'45.138] - Yellow Flag - Turn 13
11.56.37	16 Y. OKAYA	Lap Cancelled [1'44.493] - Exceeded Track Limits - Turn 17
11.56.53	48 L. DALLA PORTA	Lap Cancelled [1'42.864] - Yellow Flag - Turn 5
11.56.58	95 T. MACKENZIE	Lap Cancelled [1'44.420] - Yellow Flag - Turn 5
11.57.03	66 N. TUULI	Lap Cancelled [1'42.882] - Yellow Flag - Turn 5
11.57.08	7 A. NORRODIN	Lap Cancelled [1'46.185] - Yellow Flag - Turn 5
11.57.13	50 O. VOSTATEK	Lap Cancelled [1'43.806] - Yellow Flag - Turn 5
12.00.57	54 B. SOFUOGLU	Current Lap Cancelled - Exceeded Track Limits - Turn 11
12.01.30	17 J. MCPHEE	Current Lap Cancelled - Exceeded Track Limits - Turn 6
12.03.37	27 A. DIAZ	Current Lap Cancelled - Exceeded Track Limits - Turn 11
12.04.12	68 L. POWER	Lap Cancelled [1'44.229] - Exceeded Track Limits - Turn 17
12.04.24	61 C. ONCU	Current Lap Cancelled - Exceeded Track Limits - Turn 6
12.04.59	17 J. MCPHEE	Current Lap Cancelled - Exceeded Track Limits - Turn 6
12.05.26	50 O. VOSTATEK	Current Lap Cancelled - Exceeded Track Limits - Turn 6
12.05.35	68 L. POWER	Current Lap Cancelled - Exceeded Track Limits - Turn 11
12.05.37	66 N. TUULI	Current Lap Cancelled - Exceeded Track Limits - Turn 11
12.05.51	94 V. DEBISE	Current Lap Cancelled - Exceeded Track Limits - Turn 11
12.08.47	68 L. POWER	Current Lap Cancelled - Exceeded Track Limits - Turn 6
12.09.07	48 L. DALLA PORTA	Current Lap Cancelled - Exceeded Track Limits - Turn 11
12.11.18	73 M. KOFLER	Current Lap Cancelled - Exceeded Track Limits - Turn 11
12.11.52	99 A. HUERTAS	Lap Cancelled [1'41.511] - Exceeded Track Limits - Turn 17
12.14.07		End Of Session

Start 11:25 End 12:14 The results are provisional until the end of the time limit for protests and appeals and the completion of the technical checks.

These data/results cannot be reproduced, stored and/or transmitted in whole or in part by any manner of electronic, mechanical, photocopying, recording, broadcasting or otherwise now known or herein after developed without the previous express consent by the copyright owner, except for reproduction in daily press and regular printed publications on sale to the public within 60 days of the event related to those data/results and always provided that copyright symbol appears together as follows below.

© DORNA WSBK ORGANIZATION Srl 2023



Pirelli French Round, 8-10 September 2023
Results Free Practice 1st Session

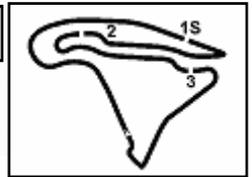
Fastest Laps Sequence

No.	Rider	Nat	Team	Bike	Local Time	Time	Gap	Avg
94	V. DEBISE	FRA	GMT94 Yamaha	Yamaha YZF R6	11:28'31.205	1'42.807		154,460
94	V. DEBISE	FRA	GMT94 Yamaha	Yamaha YZF R6	11:30'12.949	1'41.744	-1.063	156,074
94	V. DEBISE	FRA	GMT94 Yamaha	Yamaha YZF R6	11:33'36.511	1'41.529	-0.215	156,405
94	V. DEBISE	FRA	GMT94 Yamaha	Yamaha YZF R6	11:35'17.609	1'41.098	-0.431	157,071
94	V. DEBISE	FRA	GMT94 Yamaha	Yamaha YZF R6	12:09'46.699	1'41.083	-0.015	157,095

08/09/2023 Start End The results are provisional until the end of the time limit for protests and appeals
11:25 12:14 and the completion of the technical checks.

These data/results cannot be reproduced, stored and/or transmitted in whole or in part by any manner of electronic, mechanical, photocopying, recording, broadcasting or otherwise now known or herein after developed without the previous express consent by the copyright owner, except for reproduction in daily press and regular printed publications on sale to the public within 60 days of the event related to those data/results and always provided that copyright symbol appears together as follows below.

© DORNA WSBK ORGANIZATION Srl 2023



Magny-Cours 4.411 m

Pirelli French Round, 8-10 September 2023
Best Sectors & Speed Free Practice 1st Session

BEST LAP			
1	94	V. DEBISE	Yamaha YZF R6 1'41.083
2	99	A. HUERTAS	Kawasaki ZX-6R 1'41.136
3	11	N. BULEGA	Ducati Panigale V2 1'41.581
4	25	A. VERDOIA	Yamaha YZF R6 1'41.626
5	66	N. TUULI	Triumph Street Triple RS 765 1'41.734
6	3	R. DE ROSA	Ducati Panigale V2 1'41.754
7	43	S. JESPERSEN	Yamaha YZF R6 1'41.763
8	64	F. CARICASULO	Ducati Panigale V2 1'41.872
9	48	L. DALLA PORTA	Yamaha YZF R6 1'41.914
10	9	J. NAVARRO	Yamaha YZF R6 1'41.934
11	28	G. VAN STRAALLEN	Yamaha YZF R6 1'42.030
12	55	Y. MONTELLA	Ducati Panigale V2 1'42.054
13	69	T. BOOTH-AMOS	Kawasaki ZX-6R 1'42.082
14	86	J. GIMBERT	Yamaha YZF R6 1'42.090
15	62	S. MANZI	Yamaha YZF R6 1'42.183
16	23	M. SCHROETTER	MV Agusta F3 800 RR 1'42.457
17	50	D. VOSTATEK	Triumph Street Triple RS 765 1'42.490
18	54	B. SOFUOGLU	MV Agusta F3 800 RR 1'42.513
19	61	C. ONCU	Kawasaki ZX-6R 1'42.811
20	17	J. MCPHEE	Kawasaki ZX-6R 1'43.133
21	96	M. GREGORIO	Yamaha YZF R6 1'43.587
22	47	A. KOFLER	Ducati Panigale V2 1'43.749
23	22	F. FULIGNI	Ducati Panigale V2 1'43.795
24	16	Y. OKAYA	Kawasaki ZX-6R 1'43.993
25	73	M. KOFLER	Ducati Panigale V2 1'44.018
26	71	T. EDWARDS	Yamaha YZF R6 1'44.039
27	51	A. SARMOON	Yamaha YZF R6 1'44.046
28	95	T. MACKENZIE	Honda CBR600RR 1'44.069
29	27	A. DIAZ	Yamaha YZF R6 1'44.182
30	68	L. POWER	Kawasaki ZX-6R 1'44.298
31	7	A. NORRODIN	Honda CBR600RR 1'44.443
32	98	M. ABE	Yamaha YZF R6 1'46.379

SPEED			
1	66	N. TUULI	Triumph Street Triple RS 765 264,7
2	11	N. BULEGA	Ducati Panigale V2 262,8
3	86	J. GIMBERT	Yamaha YZF R6 262,8
4	48	L. DALLA PORTA	Yamaha YZF R6 262,1
5	99	A. HUERTAS	Kawasaki ZX-6R 262,1
6	50	D. VOSTATEK	Triumph Street Triple RS 765 262,1
7	9	J. NAVARRO	Yamaha YZF R6 261,5
8	25	A. VERDOIA	Yamaha YZF R6 261,5
9	55	Y. MONTELLA	Ducati Panigale V2 261,5
10	64	F. CARICASULO	Ducati Panigale V2 260,9
11	54	B. SOFUOGLU	MV Agusta F3 800 RR 260,2
12	62	S. MANZI	Yamaha YZF R6 260,2
13	51	A. SARMOON	Yamaha YZF R6 260,2
14	3	R. DE ROSA	Ducati Panigale V2 260,2
15	94	V. DEBISE	Yamaha YZF R6 259,6
16	71	T. EDWARDS	Yamaha YZF R6 259,6
17	73	M. KOFLER	Ducati Panigale V2 259,6
18	28	G. VAN STRAALLEN	Yamaha YZF R6 259,6
19	43	S. JESPERSEN	Yamaha YZF R6 259,0
20	47	A. KOFLER	Ducati Panigale V2 259,0
21	23	M. SCHROETTER	MV Agusta F3 800 RR 259,0
22	17	J. MCPHEE	Kawasaki ZX-6R 259,0
23	69	T. BOOTH-AMOS	Kawasaki ZX-6R 258,4
24	22	F. FULIGNI	Ducati Panigale V2 257,8
25	95	T. MACKENZIE	Honda CBR600RR 257,8
26	16	Y. OKAYA	Kawasaki ZX-6R 257,8
27	61	C. ONCU	Kawasaki ZX-6R 257,1
28	96	M. GREGORIO	Yamaha YZF R6 255,9
29	68	L. POWER	Kawasaki ZX-6R 255,9
30	27	A. DIAZ	Yamaha YZF R6 254,7
31	98	M. ABE	Yamaha YZF R6 254,7
32	7	A. NORRODIN	Honda CBR600RR 254,1

SEG. 1		
1	64	F. CARICASULO 30.645
2	11	N. BULEGA 30.725
3	94	V. DEBISE 30.732
4	99	A. HUERTAS 30.744
5	3	R. DE ROSA 30.748
6	86	J. GIMBERT 30.766
7	66	N. TUULI 30.817
8	28	G. VAN STRAALLEN 30.845
9	9	J. NAVARRO 30.876
10	25	A. VERDOIA 30.878
11	69	T. BOOTH-AMOS 30.908
12	48	L. DALLA PORTA 30.930
13	23	M. SCHROETTER 30.964
14	62	S. MANZI 30.994
15	55	Y. MONTELLA 31.004
16	54	B. SOFUOGLU 31.006
17	61	C. ONCU 31.057
18	50	D. VOSTATEK 31.111
19	43	S. JESPERSEN 31.168
20	17	J. MCPHEE 31.256
21	71	T. EDWARDS 31.282
22	51	A. SARMOON 31.291
23	73	M. KOFLER 31.323
24	47	A. KOFLER 31.327
25	22	F. FULIGNI 31.429
26	68	L. POWER 31.430
27	16	Y. OKAYA 31.441
28	96	M. GREGORIO 31.443
29	27	A. DIAZ 31.641
30	7	A. NORRODIN 31.730
31	95	T. MACKENZIE 31.734
32	98	M. ABE 32.197

SEG. 2		
1	94	V. DEBISE 22.006
2	64	F. CARICASULO 22.087
3	99	A. HUERTAS 22.089
4	11	N. BULEGA 22.131
5	55	Y. MONTELLA 22.157
6	9	J. NAVARRO 22.190
7	3	R. DE ROSA 22.192
8	48	L. DALLA PORTA 22.229
9	62	S. MANZI 22.251
10	25	A. VERDOIA 22.257
11	43	S. JESPERSEN 22.262
12	54	B. SOFUOGLU 22.319
13	69	T. BOOTH-AMOS 22.334
14	66	N. TUULI 22.336
15	86	J. GIMBERT 22.357
16	23	M. SCHROETTER 22.369
17	50	D. VOSTATEK 22.383
18	28	G. VAN STRAALLEN 22.410
19	22	F. FULIGNI 22.458
20	61	C. ONCU 22.483
21	17	J. MCPHEE 22.502
22	16	Y. OKAYA 22.605
23	96	M. GREGORIO 22.655
24	51	A. SARMOON 22.669
25	47	A. KOFLER 22.702
26	73	M. KOFLER 22.715
27	7	A. NORRODIN 22.751
28	27	A. DIAZ 22.768
29	68	L. POWER 22.774
30	95	T. MACKENZIE 22.802
31	71	T. EDWARDS 22.965
32	98	M. ABE 23.296

SEG. 3		
1	94	V. DEBISE 22.403
2	43	S. JESPERSEN 22.585
3	64	F. CARICASULO 22.590
4	99	A. HUERTAS 22.614
5	25	A. VERDOIA 22.707
6	48	L. DALLA PORTA 22.775
7	66	N. TUULI 22.779
8	11	N. BULEGA 22.808
9	62	S. MANZI 22.814
10	9	J. NAVARRO 22.835
11	55	Y. MONTELLA 22.837
12	86	J. GIMBERT 22.841
13	3	R. DE ROSA 22.842
14	54	B. SOFUOGLU 22.858
15	50	D. VOSTATEK 22.881
16	28	G. VAN STRAALLEN 22.911
17	69	T. BOOTH-AMOS 22.947
18	23	M. SCHROETTER 22.993
19	61	C. ONCU 23.019
20	27	A. DIAZ 23.074
21	96	M. GREGORIO 23.111
22	71	T. EDWARDS 23.157
23	17	J. MCPHEE 23.177
24	47	A. KOFLER 23.223
25	95	T. MACKENZIE 23.279
26	51	A. SARMOON 23.315
27	22	F. FULIGNI 23.342
28	73	M. KOFLER 23.370
29	16	Y. OKAYA 23.390
30	68	L. POWER 23.422
31	7	A. NORRODIN 23.651
32	98	M. ABE 23.867

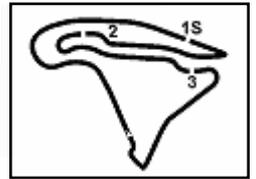
SEG. 4		
1	99	A. HUERTAS 25.450
2	94	V. DEBISE 25.536
3	11	N. BULEGA 25.708
4	9	J. NAVARRO 25.715
5	28	G. VAN STRAALLEN 25.747
6	43	S. JESPERSEN 25.748
7	66	N. TUULI 25.756
8	62	S. MANZI 25.756
9	25	A. VERDOIA 25.784
10	23	M. SCHROETTER 25.803
11	3	R. DE ROSA 25.821
12	69	T. BOOTH-AMOS 25.838
13	50	D. VOSTATEK 25.912
14	48	L. DALLA PORTA 25.916
15	64	F. CARICASULO 25.947
16	55	Y. MONTELLA 26.012
17	86	J. GIMBERT 26.058
18	96	M. GREGORIO 26.108
19	54	B. SOFUOGLU 26.156
20	17	J. MCPHEE 26.183
21	61	C. ONCU 26.193
22	95	T. MACKENZIE 26.199
23	16	Y. OKAYA 26.256
24	7	A. NORRODIN 26.280
25	73	M. KOFLER 26.310
26	68	L. POWER 26.346
27	47	A. KOFLER 26.368
28	22	F. FULIGNI 26.415
29	27	A. DIAZ 26.419
30	71	T. EDWARDS 26.461
31	51	A. SARMOON 26.467
32	98	M. ABE 26.812

08/09/2023

These data/results cannot be reproduced, stored and/or transmitted in whole or in part by any manner of electronic, mechanical, photocopying, recording, broadcasting or otherwise now known or herein after developed without the previous express consent by the copyright owner, except for reproduction in daily press and regular printed publications on sale to the public within 60 days of the event related to those data/results and always provided that copyright symbol appears together as follows below.

© DORNA WSBK ORGANIZATION Srl 2023





Magny-Cours 4.411 m

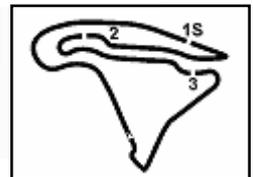
Pirelli French Round, 8-10 September 2023
Ideal Times Free Practice 1st Session

No. Rider	Nat	Bike	Seg. 1	Seg. 2	Seg. 3	Seg. 4	Ideal Time		
			Diff. 1	Diff. 2	Diff. 3	Diff. 4	Best Lap	Pos.	Diff.
1 94 V. DEBISE	FRA	Yamaha YZF R6	30.732 +0.099	22.006 +0.110	22.403 +0.197	25.536	1'40.677 1'41.083	1	0.406
2 99 A. HUERTAS	ESP	Kawasaki ZX-6R	30.744	22.089	22.614 +0.042	25.450 +0.197	1'40.897 1'41.136	2	0.239
3 64 F. CARICASULO	ITA	Ducati Panigale V2	30.645 +0.081	22.087 +0.201	22.590 +0.258	25.947 +0.063	1'41.269 1'41.872	8	0.603
4 11 N. BULEGA	ITA	Ducati Panigale V2	30.725 +0.117	22.131 +0.045	22.808 +0.047	25.708	1'41.372 1'41.581	3	0.209
5 3 R. DE ROSA	ITA	Ducati Panigale V2	30.748	22.192 +0.098	22.842 +0.053	25.821	1'41.603 1'41.754	6	0.151
6 9 J. NAVARRO	ESP	Yamaha YZF R6	30.876 +0.159	22.190 +0.051	22.835	25.715 +0.108	1'41.616 1'41.934	10	0.318
7 25 A. VERDOIA	FRA	Yamaha YZF R6	30.878	22.257	22.707	25.784	1'41.626 1'41.626	4	
8 66 N. TUULI	FIN	Triumph Street Triple RS 765	30.817 +0.042	22.336	22.779 +0.004	25.756	1'41.688 1'41.734	5	0.046
9 43 S. JESPERSEN	DEN	Yamaha YZF R6	31.168	22.262	22.585	25.748	1'41.763 1'41.763	7	
10 62 S. MANZI	ITA	Yamaha YZF R6	30.994 +0.093	22.251 +0.043	22.814 +0.122	25.756 +0.110	1'41.815 1'42.183	15	0.368
11 48 L. DALLA PORTA	ITA	Yamaha YZF R6	30.930	22.229 +0.028	22.775 +0.022	25.916 +0.014	1'41.850 1'41.914	9	0.064
12 28 G. VAN STRAALEN	NED	Yamaha YZF R6	30.845	22.410 +0.014	22.911 +0.103	25.747	1'41.913 1'42.030	11	0.117
13 55 Y. MONTELLA	ITA	Ducati Panigale V2	31.004 +0.044	22.157	22.837	26.012	1'42.010 1'42.054	12	0.044
14 86 J. GIMBERT	FRA	Yamaha YZF R6	30.766	22.357 +0.047	22.841	26.058 +0.021	1'42.022 1'42.090	14	0.068
15 69 T. BOOTH-AMOS	GBR	Kawasaki ZX-6R	30.908	22.334	22.947	25.838 +0.055	1'42.027 1'42.082	13	0.055
16 23 M. SCHROETTER	GER	MV Agusta F3 800 RR	30.964	22.369 +0.246	22.993 +0.082	25.803	1'42.129 1'42.457	16	0.328
17 50 D. VOSTATEK	CZE	Triumph Street Triple RS 765	31.111 +0.029	22.383 +0.107	22.881 +0.067	25.912	1'42.287 1'42.490	17	0.203
18 54 B. SOFUOGLU	TUR	MV Agusta F3 800 RR	31.006 +0.108	22.319	22.858 +0.066	26.156	1'42.339 1'42.513	18	0.174
19 61 C. ONCU	TUR	Kawasaki ZX-6R	31.057	22.483 +0.059	23.019	26.193	1'42.752 1'42.811	19	0.059
20 17 J. MCPHEE	GBR	Kawasaki ZX-6R	31.256	22.502	23.177 +0.015	26.183	1'43.118 1'43.133	20	0.015
21 96 M. GREGORIO	FRA	Yamaha YZF R6	31.443 +0.230	22.655 +0.040	23.111	26.108	1'43.317 1'43.587	21	0.270
22 47 A. KOFLER	AUT	Ducati Panigale V2	31.327	22.702 +0.129	23.223	26.368	1'43.620 1'43.749	22	0.129
23 22 F. FULIGNI	ITA	Ducati Panigale V2	31.429	22.458	23.342 +0.151	26.415	1'43.644 1'43.795	23	0.151
24 16 Y. OKAYA	JPN	Kawasaki ZX-6R	31.441	22.605 +0.301	23.390	26.256	1'43.692 1'43.993	24	0.301
25 73 M. KOFLER	AUT	Ducati Panigale V2	31.323 +0.063	22.715 +0.090	23.370 +0.147	26.310	1'43.718 1'44.018	25	0.300
26 51 A. SARMOON	THA	Yamaha YZF R6	31.291 +0.168	22.669	23.315 +0.037	26.467 +0.099	1'43.742 1'44.046	27	0.304
27 71 T. EDWARDS	AUS	Yamaha YZF R6	31.282	22.965 +0.069	23.157	26.461 +0.105	1'43.865 1'44.039	26	0.174
28 27 A. DIAZ	ESP	Yamaha YZF R6	31.641 +0.042	22.768 +0.238	23.074	26.419	1'43.902 1'44.182	29	0.280
29 68 L. POWER	AUS	Kawasaki ZX-6R	31.430 +0.117	22.774 +0.056	23.422 +0.153	26.346	1'43.972 1'44.298	30	0.326
30 95 T. MACKENZIE	GBR	Honda CBR600RR	31.734 +0.037	22.802	23.279 +0.001	26.199 +0.017	1'44.014 1'44.069	28	0.055
31 7 A. NORRODIN	MAS	Honda CBR600RR	31.730	22.751	23.651 +0.031	26.280	1'44.412 1'44.443	31	0.031
32 98 M. ABE	JPN	Yamaha YZF R6	32.197	23.296	23.867 +0.207	26.812	1'46.172 1'46.379	32	0.207
Overall Ideal Time			30.645	22.006	22.403	25.450	1'40.504		

08/09/2023
These data/results cannot be reproduced, stored and/or transmitted in whole or in part by any manner of electronic, mechanical, photocopying, recording, broadcasting or otherwise now known or herein after developed without the previous express consent by the copyright owner, except for reproduction in daily press and regular printed publications on sale to the public within 60 days of the event related to those data/results and always provided that copyright symbol appears together as follows below.
© DORNA WSBK ORGANIZATION Srl 2023

FIGR PERUGIA TIMING





Pirelli French Round, 8-10 September 2023
Chronological Analysis Free Practice 1st Session

1° 94 V. DEBISE [1'41.083]							
Lap	Seg1	Seg2	Seg3	Seg4	Lap Time	km/h	Local Time
1		23.242	23.197	26.243	247,1	11:26'48.398	
2	31.506	22.422	22.928	25.951	1'42.807	253,5	11:28'31.205
3	31.215	22.187	22.658	25.684	1'41.744	254,7	11:30'12.949
4	30.993	22.345	22.865	25.830	1'42.033	257,1	11:31'54.982
5	30.764	22.174	22.872	25.719	1'41.529	259,0	11:33'36.511
6	30.732	22.123	22.674	25.569	1'41.098	258,4	11:35'17.609
7	31.008	22.880	23.238	28.362	1'45.488P	254,7	11:37'03.097
8	6'37.654	22.686	22.908	26.330	7'49.578P	251,7	11:44'52.675
9	31.177	22.192	22.728	25.729	1'41.826	255,9	11:46'34.501
10	31.220	22.141	22.959	25.993	1'42.313	256,5	11:48'16.814
11	31.009	22.214	22.704	25.656	1'41.583	254,1	11:49'58.397
12	32.051	22.516	22.955	26.083	1'43.605C	255,3	11:51'42.002
13	31.092	23.547	24.222	28.068	1'46.929P	256,5	11:53'28.931
14	8'15.864	22.664	22.863	26.030	9'27.421P	255,9	12:02'56.352
15	30.923	22.006	22.514	25.921	1'41.364	257,1	12:04'37.716
16	30.749	22.254	24.479	29.112	1'46.594C	259,6	12:06'24.310
17	30.891	22.096	22.403	25.916	1'41.306	257,1	12:08'05.616
18	30.831	22.116	22.600	25.536	1'41.083	256,5	12:09'46.699
19	30.859	22.124	22.607	25.608	1'41.198	255,9	12:11'27.897

18	30.857	22.309	22.808	25.715	1'41.689	260,2	12:09'13.669
19	30.845	22.401	22.890	25.861	1'41.997	260,2	12:10'55.666

4° 25 A. VERDOIA [1'41.626]							
Lap	Seg1	Seg2	Seg3	Seg4	Lap Time	km/h	Local Time
1		24.435	24.478	27.422	235,8	11:28'00.484	
2	32.142	23.200	23.862	26.451	1'45.655	253,5	11:29'46.139
3	31.558	22.642	23.465	26.448	1'44.113	256,5	11:31'30.252
4	31.474	22.852	23.487	27.219	1'45.032	257,8	11:33'15.284
5	31.251	22.607	23.152	26.339	1'43.349	258,4	11:34'58.633
6	31.119	22.678	23.027	26.216	1'43.040	259,6	11:36'41.673
7	31.156	22.436	23.056	26.623	1'43.271	255,9	11:38'24.944
8	31.313	26.388	23.093	26.217	1'47.011	256,5	11:40'11.955
9	31.153	22.428	23.108	26.119	1'42.808	259,0	11:41'54.763
10	31.029	22.448	22.974	26.012	1'42.463	260,2	11:43'37.226
11	31.023	22.396	22.974	29.671	1'46.064P	259,6	11:45'23.290
12	11'04.518	27.447	23.500	26.249	12'21.714P	195,3	11:57'45.004
13	31.233	22.578	23.038	25.994	1'42.843	256,5	11:59'27.847
14	31.208	22.459	23.074	28.049	1'44.790	258,4	12:01'12.637
15	31.298	23.965	22.967	26.178	1'44.408	256,5	12:02'57.045
16	30.878	22.257	22.707	25.784	1'41.626	259,0	12:04'38.671
17	30.897	22.288	23.162	30.780	1'47.127	260,2	12:06'25.798
18	31.017	22.270	22.865	26.260	1'42.412	261,5	12:08'08.210
19	31.265	23.909	23.291	26.272	1'44.737	257,1	12:09'52.947
20	31.191	22.642	23.509	26.931	1'44.273	258,4	12:11'37.220

2° 99 A. HUERTAS [1'41.136]							
Lap	Seg1	Seg2	Seg3	Seg4	Lap Time	km/h	Local Time
1		23.251	23.530	26.556	253,5	11:26'56.463	
2	31.061	23.663	23.485	26.034	1'44.243	252,3	11:28'40.706
3	31.363	22.635	23.056	25.874	1'42.928	257,1	11:30'23.634
4	31.058	22.694	23.015	26.248	1'43.015	259,6	11:32'06.649
5	31.639	22.486	22.928	25.947	1'43.000	255,9	11:33'49.649
6	31.153	22.441	22.828	25.729	1'42.151	257,8	11:35'31.800
7	30.970	22.339	22.730	25.877	1'41.916	257,1	11:37'13.716
8	31.082	22.350	22.865	28.773	1'45.070P	257,1	11:38'58.786
9	6'47.425	22.896	22.940	28.656	8'01.917P	254,7	11:47'00.703
10	31.022	22.298	22.663	25.866	1'41.849	258,4	11:48'42.552
11	30.860	22.309	23.118	26.142	1'42.429	260,9	11:50'24.981
12	30.975	22.369	23.019	25.865	1'42.228C	258,4	11:52'07.209
13	31.163	22.300	22.685	25.753	1'41.901	259,0	11:53'49.110
14	30.902	22.288	22.746	25.806	1'41.742	262,1	11:55'30.852
15	30.939	26.053	23.740	30.100	1'50.832P	261,5	11:57'21.684
16	7'23.420	22.570	22.746	25.780	8'34.516P	254,1	12:05'56.200
17	30.880	22.169	22.706	25.450	1'41.205	258,4	12:07'37.405
18	30.744	22.089	22.656	25.647	1'41.136	261,5	12:09'18.541
19	30.813	22.317	22.614	25.767	1'41.511C	260,2	12:11'00.052

5° 66 N. TUULI [1'41.734]							
Lap	Seg1	Seg2	Seg3	Seg4	Lap Time	km/h	Local Time
1		24.479	24.352	27.416	229,3	11:27'11.926	
2	31.718	23.213	24.649	28.730	1'48.310C	259,0	11:29'00.236
3	31.199	23.085	23.380	26.330	1'43.994	262,1	11:30'44.230
4	30.915	22.586	23.148	26.331	1'42.980	262,8	11:32'27.210
5	30.834	23.052	23.159	26.162	1'43.207	262,1	11:34'10.417
6	30.817	22.687	22.902	25.990	1'42.396	264,7	11:35'52.813
7	30.879	22.498	22.858	25.865	1'42.100	259,6	11:37'34.913
8	30.911	22.465	22.917	26.238	1'42.531	260,2	11:39'17.444
9	31.029	22.412	23.396	32.910	1'49.747P	258,4	11:41'07.191
10	9'59.266	23.312	23.410	26.454	11'12.442P	257,8	11:52'19.633
11	31.017	22.703	23.124	26.132	1'42.976	259,0	11:54'02.609
12	30.890	22.664	23.122	26.206	1'42.882C	260,2	11:55'45.491
13	30.857	22.412	23.016	26.006	1'42.291	261,5	11:57'27.782
14	31.071	22.340	26.534	27.070	1'47.015	261,5	11:59'14.797
15	30.912	22.350	22.779	25.860	1'41.901	260,2	12:00'56.698
16	30.985	22.491	22.906	25.910	1'42.292	260,2	12:02'38.990
17	30.859	22.336	22.783	25.756	1'41.734	260,2	12:04'20.724
18	31.176	23.666	24.483	30.032	1'49.357CP	259,6	12:06'10.081
19	2'14.685	22.841	23.050	26.146	3'26.722P	260,2	12:09'36.803
20	30.984	22.434	23.225	26.020	1'42.663	257,8	12:11'19.466

3° 11 N. BULEGA [1'41.581]							
Lap	Seg1	Seg2	Seg3	Seg4	Lap Time	km/h	Local Time
1		25.660	24.306	31.563	255,3	11:28'29.378	
2	8'44.206	24.258	23.504	26.737	9'58.705P	259,0	11:38'28.083
3	31.309	22.598	23.066	25.980	1'42.953	258,4	11:40'11.036
4	31.162	22.231	23.409	25.969	1'42.771	259,6	11:41'53.807
5	30.888	22.336	22.968	25.884	1'42.076	260,9	11:43'35.883
6	30.895	22.369	22.948	25.893	1'42.105	260,9	11:45'17.988
7	31.059	22.278	22.922	25.821	1'42.080	259,6	11:47'00.068
8	31.000	22.159	22.936	25.881	1'41.976	257,8	11:48'42.044
9	30.903	22.497	23.334	26.090	1'42.824	260,9	11:50'24.868
10	30.961	22.302	23.007	25.778	1'42.048C	258,4	11:52'06.916
11	30.845	22.293	22.939	25.736	1'41.813	259,0	11:53'48.729
12	30.932	22.209	22.928	25.845	1'41.914	259,0	11:55'30.643
13	30.810	22.131	22.860	25.931	1'41.732	260,2	11:57'12.375
14	30.725	22.227	22.866	25.785	1'41.603	262,8	11:58'53.978
15	31.022	22.226	22.816	28.757	1'44.821P	260,2	12:00'38.799
16	3'59.268	22.829	23.338	26.165	5'11.600P	251,2	12:05'50.399
17	30.842	22.176	22.855	25.708	1'41.581	259,6	12:07'31.980

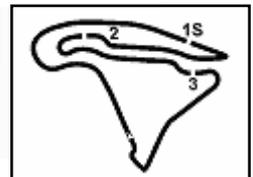
6° 3 R. DE ROSA [1'41.754]							
Lap	Seg1	Seg2	Seg3	Seg4	Lap Time	km/h	Local Time
1		25.954	24.382	27.327	211,8	11:28'19.748	
2	31.538	22.871	23.276	26.266	1'43.951	255,9	11:30'03.699
3	31.211	22.752	23.312	26.125	1'43.400	257,8	11:31'47.099
4	31.273	22.533	23.009	26.313	1'43.128	257,8	11:33'30.227
5	31.133	22.467	22.961	25.920	1'42.481	257,1	11:35'12.708
6	30.917	22.312	22.980	26.316	1'42.525	258,4	11:36'55.233
7	31.392	25.133	23.790	26.525	1'46.849	253,5	11:38'42.082
8	30.944	22.192	22.949	25.960	1'42.036	256,5	11:40'24.118
9	30.991	22.248	22.927	25.875	1'42.041	257,8	11:42'06.159
10	30.969	22.322	23.748	31.229	1'48.268P	256,5	11:43'54.427
11	8'19.703	24.405	24.062	26.848	9'35.018P	216,9	11:53'29.445
12	31.250	22.549	22.915	25.973	1'42.687	254,1	11:55'12.132

08/09/2023

P = Pits In/Out - C = Lap Time Cancelled

These data/results cannot be reproduced, stored and/or transmitted in whole or in part by any manner of electronic, mechanical, photocopying, recording, broadcasting or otherwise now known or herein after developed without the previous express consent by the copyright owner, except for reproduction in daily press and regular printed publications on sale to the public within 60 days of the event related to those data/results and always provided that copyright symbol appears together as follows below.

© DORNA WSBK ORGANIZATION Srl 2023



Magny-Cours 4.411 m

Pirelli French Round, 8-10 September 2023
Chronological Analysis Free Practice 1st Session

2 / 6

13	31.021	31.949	25.304	26.736	1'55.010	254,7	11:57'07.142	3	31.665	22.991	23.606	26.710	1'44.972	254,7	11:28'42.391
14	31.109	22.463	22.865	26.273	1'42.710	255,3	11:58'49.852	4	31.219	22.665	23.562	26.268	1'43.714	262,1	11:30'26.105
15	30.983	22.596	23.221	26.269	1'43.069	257,1	12:00'32.921	5	31.240	22.574	23.345	26.325	1'43.484	260,9	11:32'09.589
16	31.086	22.306	22.920	25.992	1'42.304	254,1	12:02'15.225	6	31.129	22.531	23.101	26.214	1'42.975	262,1	11:33'52.564
17	31.138	22.227	22.842	26.019	1'42.226	254,1	12:03'57.451	7	31.221	22.452	23.102	26.074	1'42.849	261,5	11:35'35.413
18	33.400	26.453	28.086	26.327	1'54.266	231,8	12:05'51.717	8	30.965	22.528	23.039	26.068	1'42.600	262,1	11:37'18.013
19	30.901	22.837	23.005	25.903	1'42.646	259,6	12:07'34.363	9	35.117	23.984	26.907	31.473	1'57.481CP	255,3	11:39'15.494
20	30.748	22.290	22.895	25.821	1'41.754	258,4	12:09'16.117	10	6'36.695	23.410	23.552	26.431	7'50.088P	255,9	11:47'05.582
21	31.018	22.447	23.790	27.255	1'44.510	260,2	12:11'00.627	11	31.218	22.451	23.104	26.192	1'42.965	257,1	11:48'48.547

7° 43 S. JESPERSEN [1'41.763]

Lap	Seg.1	Seg.2	Seg.3	Seg.4	Lap Time	km/h	Local Time
1		23.875	23.807	27.025	241,6	11:26'56.363	
2	32.008	23.208	23.548	26.837	1'45.601	256,5	11:28'41.964
3	31.676	22.767	23.126	26.811	1'44.380	253,5	11:30'26.344
4	31.482	22.757	23.019	26.433	1'43.691	259,0	11:32'10.035
5	31.376	22.490	22.948	26.038	1'42.852	258,4	11:33'52.887
6	31.408	22.548	22.989	25.979	1'42.924	257,8	11:35'35.811
7	31.347	22.555	22.953	26.203	1'43.058	257,8	11:37'18.869
8	32.352	22.549	22.926	29.257	1'47.084P	256,5	11:39'05.953
9	8'00.629	22.814	23.006	26.207	9'12.656P	254,7	11:48'18.609
10	31.417	22.710	23.031	26.028	1'43.186	254,7	11:50'01.795
11	31.468	22.847	23.040	26.218	1'43.573C	254,7	11:51'45.368
12	31.372	22.478	23.048	26.087	1'42.985	259,0	11:53'28.353
13	31.733	22.534	22.923	26.069	1'43.259	252,9	11:55'11.612
14	31.507	22.427	22.864	25.857	1'42.655	254,7	11:56'54.267
15	33.508	23.414	23.765	26.837	1'47.524	242,2	11:58'41.791
16	31.895	22.657	22.972	29.085	1'46.609P	252,3	12:00'28.400
17	4'40.101	23.949	23.017	26.085	5'53.152P	206,1	12:06'21.552
18	31.168	22.262	22.585	25.748	1'41.763	254,7	12:08'03.315
19	34.549	22.724	22.904	25.982	1'46.159	250,0	12:09'49.474
20	33.090	22.672	23.174	25.823	1'44.759	254,7	12:11'34.233

8° 64 F. CARICASULO [1'41.872]

Lap	Seg.1	Seg.2	Seg.3	Seg.4	Lap Time	km/h	Local Time
1		25.787	24.486	27.181	206,1	11:27'13.002	
2	32.246	23.002	23.837	26.571	1'45.656	255,9	11:28'58.658
3	31.397	22.967	23.385	26.191	1'43.940	259,0	11:30'42.598
4	31.335	23.373	23.276	26.258	1'44.242	260,2	11:32'26.840
5	31.238	22.643	22.987	26.089	1'42.957	257,1	11:34'09.797
6	31.183	22.447	22.686	26.279	1'42.595	259,0	11:35'52.392
7	31.383	23.069	22.966	26.237	1'43.655	248,3	11:37'36.047
8	31.116	22.363	22.792	26.138	1'42.409	259,0	11:39'18.456
9	30.914	22.299	22.771	25.947	1'41.931	259,6	11:41'00.387
10	31.578	23.377	24.189	30.342	1'49.486P	254,7	11:42'49.873
11	6'49.180	23.362	23.331	27.043	8'02.916CP	251,2	11:50'52.789
12	31.364	22.423	22.782	26.302	1'42.871	254,1	11:52'35.660
13	30.983	22.476	22.624	26.193	1'42.276	255,9	11:54'17.936
14	31.232	22.378	22.833	26.123	1'42.566	255,3	11:56'00.502
15	31.043	22.672	23.022	26.086	1'42.823	257,8	11:57'43.325
16	30.990	22.087	22.814	26.272	1'42.163	257,8	11:59'25.488
17	30.978	22.251	22.653	26.040	1'41.922	257,1	12:01'07.410
18	30.923	22.355	22.645	26.562	1'42.485	258,4	12:02'49.895
19	30.965	22.304	23.077	40.165	1'56.511	258,4	12:04'46.406
20	30.924	22.159	22.590	26.331	1'42.004	260,9	12:06'28.410
21	31.574	22.490	23.238	26.414	1'43.716	260,2	12:08'12.126
22	30.726	22.288	22.848	26.010	1'41.872	259,6	12:09'53.998
23	30.645	22.425	23.075	26.856	1'43.001	259,0	12:11'36.999

9° 48 L. DALLA PORTA [1'41.914]

Lap	Seg.1	Seg.2	Seg.3	Seg.4	Lap Time	km/h	Local Time
1							11:24'53.592
2	48.326	24.451	24.052	26.998	2'03.827P	250,0	11:26'57.419

10° 9 J. NAVARRO [1'41.934]

Lap	Seg.1	Seg.2	Seg.3	Seg.4	Lap Time	km/h	Local Time
1		24.881	24.987	27.380	216,4	11:27'58.742	
2	32.628	23.053	23.909	26.584	1'46.174	254,7	11:29'44.916
3	32.037	22.766	23.575	26.538	1'44.916	257,8	11:31'29.832
4	31.793	22.762	23.430	26.242	1'44.227	257,8	11:33'14.059
5	31.693	22.629	23.201	26.087	1'43.610	257,8	11:34'57.669
6	31.609	22.520	23.197	26.181	1'43.507	259,0	11:36'41.176
7	31.632	22.715	23.203	26.675	1'44.225	257,1	11:38'25.401
8	31.182	22.403	23.026	26.045	1'42.656	260,9	11:40'08.057
9	31.453	22.537	23.155	25.834	1'42.979	259,6	11:41'51.036
10	31.356	22.381	22.951	25.807	1'42.495	258,4	11:43'33.531
11	32.878	23.580	23.110	25.993	1'45.561	216,4	11:45'19.092
12	30.976	22.323	22.976	25.849	1'42.124	260,9	11:47'01.216
13	30.922	22.638	23.749	31.417	1'48.726P	259,0	11:48'49.942
14	9'29.133	22.783	23.175	32.796	10'47.887P	254,1	11:59'37.829
15	31.145	22.503	22.962	25.715	1'42.325	260,2	12:01'20.154
16	31.090	22.279	23.496	25.886	1'42.751	257,8	12:03'02.905
17	31.035	22.241	22.835	25.823	1'41.934	256,5	12:04'44.839
18	30.942	22.375	22.962	26.026	1'42.305	261,5	12:06'27.144
19	30.892	22.190	22.873	26.345	1'42.300	260,9	12:08'09.444
20	30.876	22.548	23.120	25.765	1'42.309	261,5	12:09'51.753
21	31.002	23.930	24.968	26.905	1'46.805	252,9	12:11'38.558

11° 28 G. VAN STRAALEN [1'42.030]

Lap	Seg.1	Seg.2	Seg.3	Seg.4	Lap Time	km/h	Local Time
1		24.029	24.106	26.567	246,6	11:28'03.877	
2	31.373	23.209	23.139	26.429	1'44.150	254,1	11:29'48.027
3	31.149	22.497	23.284	25.997	1'42.927	255,9	11:31'30.954
4	31.236	22.631	24.326	26.925	1'45.118	257,8	11:33'16.072
5	30.845	22.424	23.014	25.747	1'42.030	259,6	11:34'58.102
6	31.277	22.688	23.123	29.475	1'46.563P	255,9	11:36'44.665
7	7'41.415	22.707	23.242	26.026	8'53.390P	254,7	11:45'38.055
8	31.028	22.490	23.002	25.979	1'42.499	254,1	11:47'20.554
9	31.203	22.595	22.914	25.961	1'42.673	252,3	11:49'03.227
10	31.109	22.410	22.911	5'20.011	6'36.441P	253,5	11:55'39.668

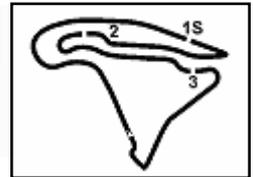
12° 55 Y. MONTELLA [1'42.054]

Lap	Seg.1	Seg.2	Seg.3	Seg.4	Lap Time	km/h	Local Time
1		24.353	23.857	30.552	223,6	11:26'55.039	

08/09/2023 P = Pits In/Out - C = Lap Time Cancelled

These data/results cannot be reproduced, stored and/or transmitted in whole or in part by any manner of electronic, mechanical, photocopying, recording, broadcasting or otherwise now known or herein after developed without the previous express consent by the copyright owner, except for reproduction in daily press and regular printed publications on sale to the public within 60 days of the event related to those data/results and always provided that copyright symbol appears together as follows below.

© DORNA WSBK ORGANIZATION Srl 2023



Magny-Cours 4.411 m

Pirelli French Round, 8-10 September 2023
Chronological Analysis Free Practice 1st Session

3 / 6

2	32.076	24.254	23.593	26.887	1'46.810	242,2	11:28'41.849
3	31.359	22.592	23.288	26.423	1'43.662	257,8	11:30'25.511
4	31.168	22.636	23.219	26.515	1'43.538	259,0	11:32'09.049
5	31.181	22.532	23.154	26.425	1'43.292	259,6	11:33'52.341
6	31.138	22.306	23.085	26.343	1'42.872	259,0	11:35'35.213
7	31.036	22.976	23.224	27.240	1'44.476	258,4	11:37'19.689
8	31.109	22.341	22.960	26.350	1'42.760	257,8	11:39'02.449
9	31.225	22.576	23.214	26.289	1'43.304	257,8	11:40'45.753
10	31.223	22.243	22.983	26.292	1'42.741	258,4	11:42'28.494
11	31.357	23.024	24.092	30.397	1'48.870P	258,4	11:44'17.364
12	13'39.295	22.541	22.981	26.430	1'45.1247P	257,1	11:59'08.611
13	31.113	22.380	22.882	26.143	1'42.518	259,6	12:00'51.129
14	31.004	22.507	22.969	26.073	1'42.553	261,5	12:02'33.682
15	31.048	22.157	22.837	26.012	1'42.054	259,6	12:04'15.736
16	31.015	22.219	22.916	33.063	1'49.213P	260,2	12:06'04.949

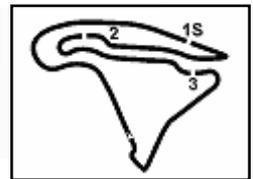
15°								62 S. MANZI [1'42.183]			
Lap	Seg1	Seg2	Seg3	Seg4	Lap Time	km/h	Local Time				
1			24.160	24.220	27.125	225,9	11:28'18.641				
2	31.900	22.663	23.484	26.412	1'44.459	256,5	11:30'03.100				
3	31.438	22.688	23.310	26.102	1'43.538	259,0	11:31'46.638				
4	31.219	22.461	22.992	26.183	1'42.855	257,1	11:33'29.493				
5	31.176	22.285	23.032	26.082	1'42.575	259,0	11:35'12.068				
6	31.084	22.402	22.958	28.727	1'45.171	259,0	11:36'57.239				
7	31.175	22.486	23.069	26.220	1'42.950	258,4	11:38'40.189				
8	31.157	22.457	22.973	26.068	1'42.655	258,4	11:40'22.844				
9	31.083	22.251	23.204	26.081	1'42.619	257,8	11:42'05.463				
10	30.994	22.436	27.440	26.983	1'47.853	259,0	11:43'53.316				
11	31.049	22.364	23.016	25.917	1'42.346	258,4	11:45'35.662				
12	35.344	23.491	26.639	30.969	1'56.443P	237,4	11:47'32.105				
13	8'31.702	23.009	23.274	26.174	9'44.159P	250,0	11:57'16.264				
14	31.021	22.381	22.980	26.155	1'42.537	260,2	11:58'58.801				
15	31.016	22.482	22.972	25.875	1'42.345	259,6	12:00'41.146				
16	31.104	22.424	22.980	25.950	1'42.458	260,2	12:02'23.604				
17	31.068	22.424	22.814	25.942	1'42.248	259,6	12:04'05.852				
18	31.253	22.424	22.974	25.763	1'42.414	259,6	12:05'48.266				
19	31.102	22.365	23.047	25.861	1'42.375	257,1	12:07'30.641				
20	31.087	22.294	22.936	25.866	1'42.183	257,1	12:09'12.824				
21	31.122	22.350	23.056	25.756	1'42.284	257,1	12:10'55.108				

13°								69 T. BOOTH-AMOS [1'42.082]			
Lap	Seg1	Seg2	Seg3	Seg4	Lap Time	km/h	Local Time				
1					11:25'22.072						
2	49.522	24.425	24.904	27.759	2'06.610P	242,2	11:27'28.682				
3	32.262	23.824	23.955	26.725	1'46.766	252,3	11:29'15.448				
4	31.694	22.987	23.767	26.236	1'44.684	252,9	11:31'00.132				
5	33.767	23.223	24.199	37.811	1'59.000C	257,8	11:32'59.132				
6	31.467	22.736	23.541	29.386	1'47.130C	257,1	11:34'46.262				
7	31.250	22.725	23.433	26.183	1'43.591	256,5	11:36'29.853				
8	31.330	22.672	23.255	26.135	1'43.392	254,1	11:38'13.245				
9	31.230	22.680	23.274	26.035	1'43.219	255,3	11:39'56.464				
10	31.412	22.449	23.182	25.981	1'43.024	254,1	11:41'39.488				
11	31.259	22.512	22.971	26.162	1'42.904	255,3	11:43'22.392				
12	31.219	23.038	23.341	26.134	1'43.732	257,1	11:45'06.124				
13	31.209	22.600	23.238	28.509	1'45.556P	255,3	11:46'51.680				
14	9'19.327	23.839	23.430	26.262	10'32.858P	193,5	11:57'24.538				
15	31.193	22.555	22.980	26.088	1'42.816	254,7	11:59'07.354				
16	31.188	22.458	23.065	26.100	1'42.811	256,5	12:00'50.165				
17	31.198	23.265	23.327	26.067	1'43.857	255,3	12:02'34.022				
18	31.020	22.474	22.968	25.992	1'42.454	257,1	12:04'16.476				
19	30.908	22.334	22.947	25.893	1'42.082	258,4	12:05'58.558				
20	31.022	22.377	23.038	25.838	1'42.275	257,1	12:07'40.833				
21	35.912	25.450	27.897	27.080	1'56.339	224,1	12:09'37.172				
22	31.079	22.468	23.180	26.036	1'42.763	256,5	12:11'19.935				

16°								23 M. SCHROETTER [1'42.457]			
Lap	Seg1	Seg2	Seg3	Seg4	Lap Time	km/h	Local Time				
1			25.105	24.799	35.282	232,3	11:28'20.689				
2	32.182	23.408	23.984	27.712	1'47.286	253,5	11:30'07.975				
3	31.834	22.957	23.701	26.601	1'45.093	255,9	11:31'53.068				
4	31.420	22.888	24.114	26.697	1'45.119C	256,5	11:33'38.187				
5	31.430	22.896	23.313	26.285	1'43.924	257,8	11:35'22.111				
6	31.298	22.609	23.394	27.677	1'44.978	257,8	11:37'07.089				
7	31.460	22.677	23.242	27.186	1'44.565	255,3	11:38'51.654				
8	31.261	22.700	23.138	26.069	1'43.168	257,8	11:40'34.822				
9	31.620	22.596	23.257	26.204	1'43.677	258,4	11:42'18.499				
10	31.117	22.452	23.064	26.231	1'42.864	257,8	11:44'01.363				
11	32.128	25.463	24.162	30.522	1'52.275P	257,1	11:45'53.638				
12	10'03.251	23.453	23.493	26.628	11'16.825P	244,9	11:57'10.463				
13	31.267	22.613	23.183	26.244	1'43.307	258,4	11:58'53.770				
14	31.503	22.590	23.189	26.358	1'43.640	257,1	12:00'37.410				
15	31.068	22.600	22.993	26.023	1'42.684	258,4	12:02'20.094				
16	31.038	22.547	23.177	26.168	1'42.930	259,0	12:04'03.024				
17	31.455	25.875	23.629	26.892	1'47.851	253,5	12:05'50.875				
18	31.037	22.369	23.113	25.963	1'42.482	258,4	12:07'33.357				
19	30.964	22.615	23.075	25.803	1'42.457	258,4	12:09'15.814				
20	30.977	22.645	23.353	28.201	1'45.176	257,8	12:11'00.990				

14°								86 J. GIMBERT [1'42.090]			
Lap	Seg1	Seg2	Seg3	Seg4	Lap Time	km/h	Local Time				
1		25.081	23.977	27.022	227,8	11:26'53.396					
2	31.785	23.131	23.521	26.645	1'45.082	252,3	11:28'38.478				
3	31.501	22.821	23.439	26.552	1'44.313	253,5	11:30'22.791				
4	31.488	22.636	23.243	26.228	1'43.595	253,5	11:32'06.386				
5	32.249	22.656	23.145	29.460	1'47.510	257,1	11:33'53.896				
6	31.224	22.453	23.096	26.283	1'43.056	259,6	11:35'36.952				
7	31.131	26.950	24.489	29.196	1'51.766P	259,0	11:37'28.718				
8	8'41.401	22.867	23.553	29.384	9'57.205P	251,7	11:47'25.923				
9	31.321	22.637	24.038	27.031	1'45.027C	251,7	11:49'10.950				
10	31.231	23.435	23.653	26.633	1'44.952C	255,9	11:50'55.902				
11	31.326	22.477	23.153	26.367	1'43.323	255,9	11:52'39.225				
12	31.054	23.241	26.400	29.137	1'49.832P	260,2	11:54'29.057				
13	7'06.490	23.110	23.757	27.649	8'21.006P	250,6	12:02'50.063				
14	30.844	22.562	23.014	26.275	1'42.695	257,1	12:04'32.758				
15	33.245	22.883	25.138	30.943	1'52.209	243,2	12:06'24.967				
16	30.766	22.404	22.841	26.079	1'42.090	262,8	12:08'07.057				
17	30.786	22.357	22.920	26.058	1'42.121	259,6	12:09'49.178				
18	34.432	23.930	23.379	26.938	1'48.679	247,1	12:11'37.857				

17°								50 O. VOSTATEK [1'42.490]			
Lap	Seg1	Seg2	Seg3	Seg4	Lap Time	km/h	Local Time				
1			24.547	24.596	27.027	214,3	11:27'12.069				
2	31.688	23.227	23.887	26.536	1'45.338	242,7	11:28'57.407				
3	31.476	22.647	23.551	26.450	1'44.124	259,6	11:30'41.531				
4	32.297	24.634	23.848	26.840	1'47.619	253,5	11:32'29.150				
5	31.442	22.680	23.719	26.275	1'44.116	260,2	11:34'13.266				
6	31.588	23.030	23.705	26.575	1'44.898	257,8	11:35'58.164				
7											



Magny-Cours 4.411 m

Pirelli French Round, 8-10 September 2023
Chronological Analysis Free Practice 1st Session

4 / 6

15	31.111	22.510	22.934	26.143	1'42.698	260,9	12:04'34.149	12	12'10.450	23.271	25.463	26.350	13'25.534P	248,8	11:58'55.223
16	31.334	23.800	26.688	26.916	1'48.738C	259,0	12:06'22.887	13	31.417	22.724	23.291	26.189	1'43.621	257,1	12:00'38.844
17	31.145	22.532	22.881	26.437	1'42.995	260,2	12:08'05.882	14	31.588	23.860	24.026	26.159	1'45.633C	257,1	12:02'24.477
18	31.140	22.490	22.948	25.912	1'42.490	260,2	12:09'48.372	15	31.257	22.580	23.177	26.636	1'43.650	257,8	12:04'08.127
19	34.343	22.773	23.486	26.445	1'47.047	239,5	12:11'35.419	16	31.382	22.681	23.716	26.931	1'44.710C	259,0	12:05'52.837

18° 54 B. SOFUOGLU [1'42.513]

Lap	Seg.1	Seg.2	Seg.3	Seg.4	Lap Time	km/h	Local Time
1		24.897	24.649	28.324		252,3	11:28'13.039
2	32.684	23.071	23.737	27.440	1'46.932	256,5	11:29'59.971
3	32.145	25.233	25.886	27.140	1'50.404	256,5	11:31'50.375
4	31.384	23.052	23.737	26.583	1'44.756	259,6	11:33'35.131
5	31.251	22.781	23.352	26.283	1'43.667	258,4	11:35'18.798
6	31.142	22.573	23.175	26.548	1'43.438	259,6	11:37'02.236
7	31.270	22.658	23.717	26.509	1'44.154	259,0	11:38'46.390
8	31.153	24.094	23.304	26.861	1'45.412	260,2	11:40'31.802
9	31.137	22.347	23.143	26.276	1'42.903	259,6	11:42'14.705
10	31.057	22.556	22.965	26.467	1'43.045	258,4	11:43'57.750
11	31.535	27.325	23.372	27.705	1'49.937	245,5	11:45'47.687
12	31.170	22.418	23.055	26.398	1'43.041	258,4	11:47'30.728
13	31.931	24.738	25.643	32.921	1'55.233CP	250,0	11:49'25.961
14	8'55.396	23.242	24.634	27.060	10'10.332P	258,4	11:59'36.293
15	31.251	27.927	23.813	27.029	1'50.020C	259,6	12:01'26.313
16	31.034	22.611	23.664	29.346	1'46.655P	258,4	12:03'12.968
17	2'29.071	23.070	23.422	27.204	3'42.767P	253,5	12:06'55.735
18	31.006	22.777	22.858	26.271	1'42.912	257,8	12:08'38.647
19	31.114	22.319	22.924	26.156	1'42.513	258,4	12:10'21.160

21° 96 M. GREGORIO [1'43.587]

Lap	Seg.1	Seg.2	Seg.3	Seg.4	Lap Time	km/h	Local Time
1							11:24'54.102
2	49.708	24.105	24.278	26.854	2'04.945P	226,9	11:26'59.047
3	32.166	22.811	23.401	26.418	1'44.796	248,8	11:28'43.843
4	31.636	22.928	23.643	26.657	1'44.864	255,9	11:30'28.707
5	31.659	23.019	23.294	27.447	1'45.419	254,1	11:32'14.126
6	31.727	22.734	23.281	26.398	1'44.140	252,9	11:33'58.266
7	31.732	22.662	23.293	26.426	1'44.113	252,3	11:35'42.379
8	31.915	25.431	23.932	26.637	1'47.915	247,7	11:37'30.294
9	31.876	22.841	24.657	29.171	1'48.545	250,0	11:39'18.839
10	31.469	22.655	23.238	26.382	1'43.744	253,5	11:41'02.583
11	31.858	24.216	23.608	28.887	1'48.569P	251,2	11:42'51.152
12	12'58.090	23.677	23.576	26.589	14'11.932P	232,8	11:57'03.084
13	31.988	22.769	23.320	26.560	1'44.637	251,2	11:58'47.721
14	32.262	23.764	23.163	27.040	1'46.229	248,3	12:00'33.950
15	31.443	23.113	23.202	27.675	1'45.433P	254,7	12:02'19.383
16	2'43.112	23.007	23.661	26.884	3'56.664P	247,1	12:06'16.047
17	31.673	22.695	23.111	26.108	1'43.587	251,7	12:07'59.634
18	31.749	23.676	24.102	30.881	1'50.408	251,7	12:09'50.042
19	31.566	22.698	23.155	26.247	1'43.666	251,7	12:11'33.708

19° 61 C. ONCU [1'42.811]

Lap	Seg.1	Seg.2	Seg.3	Seg.4	Lap Time	km/h	Local Time
1		24.133	24.213	27.192		248,8	11:27'08.851
2	32.448	23.147	24.112	26.774	1'46.481	254,1	11:28'55.332
3	31.999	22.882	24.191	26.513	1'45.585	255,3	11:30'40.917
4	31.790	22.870	23.492	26.389	1'44.541	255,3	11:32'25.458
5	31.691	25.368	29.421	30.577	1'57.057P	255,3	11:34'22.515
6	7'13.397	23.134	23.699	26.782	8'27.012P	254,7	11:42'49.527
7	31.839	23.474	23.629	26.865	1'45.807	254,1	11:44'35.334
8	31.971	22.902	24.266	26.920	1'46.059	253,5	11:46'21.393
9	31.852	22.932	23.489	26.783	1'45.056	252,3	11:48'06.449
10	31.773	22.826	23.708	26.747	1'45.054	252,3	11:49'51.503
11	31.973	28.156	25.968	27.156	1'53.253C	251,2	11:51'44.756
12	31.616	22.700	23.708	27.057	1'45.081	257,1	11:53'29.837
13	31.352	22.784	23.276	26.303	1'43.715	257,1	11:55'13.552
14	31.973	23.147	24.019	28.908	1'48.047P	254,7	11:57'01.599
15	5'15.453	25.411	23.596	26.871	6'31.331P	246,0	12:03'32.930
16	31.186	22.879	26.139	27.109	1'47.313C	255,9	12:05'20.243
17	31.057	22.542	23.019	26.193	1'42.811	256,5	12:07'03.054
18	32.748	25.324	24.563	27.748	1'50.383	249,4	12:08'53.437
19	31.320	22.483	23.311	26.249	1'43.363	255,3	12:10'36.800

22° 47 A. KOFLER [1'43.749]

Lap	Seg.1	Seg.2	Seg.3	Seg.4	Lap Time	km/h	Local Time
1							11:25'27.155
2	47.348	24.538	25.252	28.053	2'05.191P	250,0	11:27'32.346
3	32.608	23.634	24.544	27.697	1'48.483	256,5	11:29'20.829
4	32.325	23.287	23.984	27.182	1'46.778	255,9	11:31'07.607
5	32.415	27.473	25.741	30.033	1'55.662	257,1	11:33'03.269
6	32.009	23.501	23.935	27.909	1'47.354	255,3	11:34'50.623
7	31.903	23.578	23.851	31.863	1'51.195P	252,3	11:36'41.818
8	4'16.030	29.523	28.206	33.667	5'47.426P	238,4	11:42'29.244
9	32.329	23.372	24.022	27.035	1'46.758	255,3	11:44'16.002
10	31.733	23.016	23.641	26.972	1'45.362	257,1	11:46'01.364
11	36.512	25.706	28.879	35.526	2'06.623	224,5	11:48'07.987
12	32.043	23.174	23.693	26.862	1'45.772	257,8	11:49'53.759
13	31.844	24.907	26.590	30.177	1'53.518C	255,9	11:51'47.277
14	31.669	22.791	23.669	26.675	1'44.804	259,0	11:53'32.081
15	31.482	22.918	23.480	26.678	1'44.558	259,0	11:55'16.639
16	31.451	22.831	23.468	26.519	1'44.269	259,0	11:57'00.908
17	39.471	26.376	27.009	27.059	1'59.915	201,5	11:59'00.823
18	31.951	22.958	23.544	26.536	1'44.989	257,1	12:00'45.812
19	31.411	22.702	23.464	26.416	1'43.993	259,0	12:02'29.805
20	31.327	22.831	23.223	26.368	1'43.749	257,8	12:04'13.554
21	34.030	22.916	23.326	35.111	1'55.383	246,0	12:06'08.937
22	33.449	22.937	23.703	26.761	1'46.850	256,5	12:07'55.787
23	33.077	30.650	29.872	29.518	2'03.117	241,1	12:09'58.904
24	31.715	22.995	23.503	26.619	1'44.832	255,9	12:11'43.736

23° 22 F. FULIGNI [1'43.795]

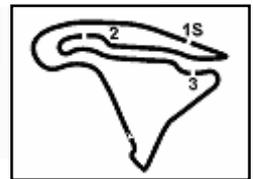
Lap	Seg.1	Seg.2	Seg.3	Seg.4	Lap Time	km/h	Local Time
1							11:28'45.791
2	32.275	23.223	27.370	27.749	1'50.617	255,9	11:30'36.408
3	31.688	23.068	23.708	26.868	1'45.332	256,5	11:32'21.740

08/09/2023 P = Pits In/Out - C = Lap Time Cancelled

These data/results cannot be reproduced, stored and/or transmitted in whole or in part by any manner of electronic, mechanical, photocopying, recording, broadcasting or otherwise now known or herein after developed without the previous express consent by the copyright owner, except for reproduction in daily press and regular printed publications on sale to the public within 60 days of the event related to those data/results and always provided that copyright symbol appears together as follows below.

© DORNA WSBK ORGANIZATION Srl 2023





Magny-Cours 4.411 m

Pirelli French Round, 8-10 September 2023
Chronological Analysis Free Practice 1st Session

5 / 6

4	31.664	22.957	23.523	26.984	1'45.128	256,5	11:34'06.868	21	31.323	22.917	26.621	29.649	1'50.510	259,6	12:09'58.599
5	31.521	22.900	23.663	26.828	1'44.912	257,8	11:35'51.780	22	31.740	24.247	26.220	29.239	1'51.446C	259,0	12:11'50.045
6	32.451	23.084	23.656	27.469	1'46.660	247,7	11:37'38.440								
7	31.596	22.781	23.628	32.787	1'50.792	255,9	11:39'29.232								
8	31.537	22.828	23.505	26.893	1'44.763	257,1	11:41'13.995								
9	31.568	22.677	23.597	26.778	1'44.620	255,9	11:42'58.615								
10	33.156	22.961	23.772	30.458	1'50.347P	255,3	11:44'48.962								
11	13'58.551	23.649	24.126	27.099	15'13.425P	248,8	12:00'02.387								
12	31.858	22.766	23.517	26.662	1'44.803	252,9	12:01'47.190								
13	31.467	22.795	23.399	26.480	1'44.141	255,3	12:03'31.331								
14	31.659	22.924	25.464	27.261	1'47.308	254,1	12:05'18.639								
15	31.429	22.458	23.493	26.415	1'43.795	254,1	12:07'02.434								
16	31.474	22.572	23.342	26.652	1'44.040	254,7	12:08'46.474								
17	31.736	26.397	24.360	27.294	1'49.787	254,1	12:10'36.261								

26° 71 T. EDWARDS [1'44.039]							
Lap	Seg.1	Seg.2	Seg.3	Seg.4	Lap Time	km/h	Local Time
1		25.243	24.514	27.642	215,6	11:26'54.423	
2	32.486	24.195	24.276	27.394	1'48.351	241,1	11:28'42.774
3	31.934	23.563	23.463	26.820	1'45.780	255,9	11:30'28.554
4	31.920	23.510	23.483	27.704	1'46.617	248,8	11:32'15.171
5	31.457	23.210	23.325	26.569	1'44.561	255,3	11:33'59.732
6	31.492	23.312	24.215	35.376	1'54.395C	254,1	11:35'54.127
7	32.217	23.438	24.796	27.997	1'48.448	252,9	11:37'42.575
8	31.421	22.965	23.273	26.740	1'44.399	258,4	11:39'26.974
9	32.143	23.643	25.058	27.202	1'48.046	249,4	11:41'15.020
10	31.357	23.075	23.425	26.461	1'44.318	259,6	11:42'59.338
11	31.282	23.034	23.157	26.566	1'44.039	257,1	11:44'43.377
12	32.212	24.731	24.348	31.784	1'53.075P	246,6	11:46'36.452
13	5'34.118	25.916	24.753	26.842	6'51.629P	218,6	11:53'28.081

24° 16 Y. OKAYA [1'43.993]							
Lap	Seg.1	Seg.2	Seg.3	Seg.4	Lap Time	km/h	Local Time
1					11:25'02.459		
2	55.240	25.487	25.281	27.841	2'13.849P	237,4	11:27'16.308
3	33.533	24.108	24.669	27.718	1'50.028	251,7	11:29'06.336
4	32.309	24.267	24.268	27.347	1'48.191	254,7	11:30'54.527
5	32.163	23.239	24.522	27.392	1'47.316	255,3	11:32'41.843
6	32.024	23.126	24.157	26.868	1'46.175	254,7	11:34'28.018
7	32.058	23.067	23.895	26.837	1'45.857	255,3	11:36'13.875
8	31.920	22.904	24.094	26.987	1'45.905	253,5	11:37'59.780
9	33.707	23.793	24.019	27.181	1'48.700	250,6	11:39'48.480
10	32.142	23.113	23.807	26.681	1'45.743	253,5	11:41'34.223
11	32.349	24.546	24.270	32.320	1'53.485P	253,5	11:43'27.708
12	6'11.062	23.587	23.788	27.221	7'25.658CP	252,3	11:50'53.366
13	31.967	22.882	23.538	26.740	1'45.127	255,3	11:52'38.493
14	31.674	22.822	23.537	26.460	1'44.493C	256,5	11:54'22.986
15	31.750	22.706	23.693	26.614	1'44.763	256,5	11:56'07.749
16	32.020	23.959	24.086	26.533	1'46.598	254,1	11:57'54.347
17	31.655	22.605	23.538	26.763	1'44.561	257,1	11:59'38.908
18	31.441	22.906	23.390	26.256	1'43.993	257,8	12:01'22.901
19	33.441	24.965	23.651	26.911	1'48.968	253,5	12:03'11.869
20	31.615	22.914	23.682	26.549	1'44.760	254,1	12:04'56.629
21	31.756	22.609	23.609	26.540	1'44.514	254,7	12:06'41.143
22	34.861	25.908	24.377	26.870	1'52.016	230,8	12:08'33.159
23	31.876	22.807	23.470	26.764	1'44.917	252,3	12:10'18.076

27° 51 A. SARMOON [1'44.046]							
Lap	Seg.1	Seg.2	Seg.3	Seg.4	Lap Time	km/h	Local Time
1		24.862	24.484	32.571	241,6	11:27'19.574	
2	32.984	24.255	24.475	27.946	1'49.660	248,8	11:29'09.234
3	32.609	24.509	24.298	27.422	1'48.838	243,8	11:30'58.072
4	32.964	23.712	24.120	27.122	1'47.918	254,1	11:32'45.990
5	32.204	23.654	23.835	27.179	1'46.872	254,1	11:34'32.862
6	31.897	23.406	23.711	26.990	1'46.004	255,9	11:36'18.866
7	31.790	23.197	23.663	27.119	1'45.769	255,3	11:38'04.635
8	31.730	23.181	23.699	26.919	1'45.529	255,9	11:39'50.164
9	31.623	23.143	23.715	26.769	1'45.250	255,9	11:41'35.414
10	31.659	23.311	23.814	26.695	1'45.479	257,8	11:43'20.893
11	32.062	23.126	23.856	26.722	1'45.766	254,7	11:45'06.659
12	31.556	22.913	23.638	32.326	1'50.433P	256,5	11:46'57.092
13	9'30.877	26.900	24.266	27.083	10'49.126P	186,5	11:57'46.218
14	31.459	22.669	23.352	26.566	1'44.046	256,5	11:59'30.264
15	31.412	22.756	23.315	26.693	1'44.176	257,1	12:01'14.440
16	31.374	22.850	23.382	26.467	1'44.073	256,5	12:02'58.513
17	31.308	22.787	23.335	26.666	1'44.096	257,1	12:04'42.609
18	31.641	22.953	23.527	27.876	1'45.997	255,3	12:06'28.606
19	31.830	23.201	23.409	26.491	1'44.931	260,2	12:08'13.537
20	31.291	22.728	23.547	26.913	1'44.479	258,4	12:09'58.016
21	32.030	24.861	24.591	27.804	1'49.286	255,3	12:11'47.302

25° 73 M. KOFLER [1'44.018]							
Lap	Seg.1	Seg.2	Seg.3	Seg.4	Lap Time	km/h	Local Time
1					11:25'23.970		
2	49.322	24.501	24.677	27.591	2'06.091P	232,3	11:27'30.061
3	32.320	23.400	24.117	26.851	1'46.688	246,0	11:29'16.749
4	31.738	23.016	23.704	26.457	1'44.915	250,6	11:31'01.664
5	31.581	23.081	24.389	27.982	1'47.033C	258,4	11:32'48.697
6	31.801	23.146	23.692	26.732	1'45.371	252,9	11:34'34.068
7	31.629	29.401	25.927	29.757	1'56.714	250,0	11:36'30.782
8	31.468	22.945	23.370	26.482	1'44.265	256,5	11:38'15.047
9	32.607	23.362	24.045	29.377	1'49.391P	232,3	11:40'04.438
10	5'04.341	23.463	24.148	26.568	6'18.520P	251,2	11:46'22.958
11	31.465	22.935	23.411	26.575	1'44.386	254,7	11:48'07.344
12	31.421	22.715	23.602	26.776	1'44.514	256,5	11:49'51.858
13	34.587	24.345	24.701	27.107	1'50.740C	243,2	11:51'42.598
14	31.405	23.117	26.143	26.862	1'47.527	257,8	11:53'30.125
15	31.386	22.805	23.517	26.310	1'44.018	252,9	11:55'14.143
16	31.673	23.917	29.193	28.702	1'53.485	248,8	11:57'07.628
17	31.442	22.852	23.454	26.412	1'44.160	257,8	11:58'51.788
18	35.326	23.332	25.846	30.530	1'55.034P	252,9	12:00'46.822
19	4'20.361	23.488	24.215	28.876	5'36.940P	248,3	12:06'23.762
20	31.459	22.939	23.447	26.482	1'44.327	253,5	12:08'08.089

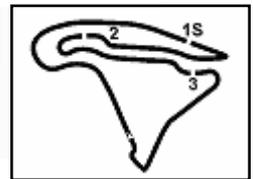
28° 95 T. MACKENZIE [1'44.069]							
Lap	Seg.1	Seg.2	Seg.3	Seg.4	Lap Time	km/h	Local Time
1		24.769	24.214	27.747	221,8	11:27'29.279	
2	32.615	23.547	23.787	26.659	1'46.608	249,4	11:29'15.887
3	32.026	23.141	23.510	26.422	1'45.099	251,7	11:31'00.986
4	32.216	23.385	24.946	38.276	1'58.823C	253,5	11:32'59.809
5	31.836	22.983	23.279	26.734	1'44.832	251,7	11:34'44.641
6	32.284	23.121	23.557	31.427	1'50.389P	250,0	11:36'35.030
7	9'05.516	23.426	23.734	26.913	10'19.589P	243,8	11:46'54.619
8	32.270	23.282	23.362	26.754	1'45.668	247,1	11:48'40.287
9	32.007	23.033	23.325	26.940	1'45.305	248,8	11:50'25.592
10	31.772	22.948	23.509	26.909	1'45.138C	251,7	11:52'10.730
11	32.388	23.106	25.730	26.597	1'47.821	249,4	11:53'58.551
12	31.754	22.868	23.347	26.451	1'44.420C	252,3	11:55'42.971
13	31.768	22.854	23.327	26.386	1'44.335	252,3	11:57'27.306
14	31.771	22.802	23.280	26.216	1'44.069	257,8	11:59'11.375
15	36.422	24.611	25.293	32.256	1'58.582P	234,3	12:01'09.957
16	6'17.627	24.098	23.762	26.536	7'32.023P	227,4	12:08'41.980
17	31.734	22.830	23.312	26.199	1'44.075	251,2	12:10'26.055

08/09/2023 P = Pits In/Out - C = Lap Time Cancelled

These data/results cannot be reproduced, stored and/or transmitted in whole or in part by any manner of electronic, mechanical, photocopying, recording, broadcasting or otherwise now known or herein after developed without the previous express consent by the copyright owner, except for reproduction in daily press and regular printed publications on sale to the public within 60 days of the event related to those data/results and always provided that copyright symbol appears together as follows below.

© DORNA WSBK ORGANIZATION Srl 2023





Pirelli French Round, 8-10 September 2023
Chronological Analysis Free Practice 1st Session

29° 27 A. DIAZ [1'44.182]

Lap	Seg.1	Seg.2	Seg.3	Seg.4	Lap Time	km/h	Local Time
1		25.685	25.178	28.142	222.7	11:26'57.940	
2	33.269	23.701	23.885	29.684	1'50.539	250,0	11:28'48.479
3	32.439	23.251	23.739	26.992	1'46.421	253,5	11:30'34.900
4	32.329	23.136	23.627	26.857	1'45.949	251,7	11:32'20.849
5	32.002	22.864	23.525	26.683	1'45.074	254,7	11:34'05.923
6	32.030	23.040	24.308	31.515	1'50.893P	252,9	11:35'56.816
7	4'07.756	23.204	23.682	26.677	5'21.319P	249,4	11:41'18.135
8	31.808	22.882	23.369	27.195	1'45.254	254,1	11:43'03.389
9	31.720	22.768	23.191	26.560	1'44.239	254,7	11:44'47.628
10	31.641	23.033	23.208	27.024	1'44.906	254,1	11:46'32.534
11	31.817	23.078	23.256	30.280	1'48.431P	250,0	11:48'20.965
12	7'28.015	24.302	23.668	26.750	8'42.735P	242,7	11:57'03.700
13	31.873	22.976	23.288	26.726	1'44.863	253,5	11:58'48.563
14	31.652	22.976	23.298	26.817	1'44.743	251,7	12:00'33.306
15	31.683	23.006	23.074	26.419	1'44.182	254,7	12:02'17.488
16	32.426	25.236	25.379	31.821	1'54.862CP	235,8	12:04'12.350
17	3'29.860	24.556	23.543	26.644	4'44.603P	249,4	12:08'56.953
18	32.144	23.344	23.297	26.626	1'45.411	247,7	12:10'42.364

19 31.981 23.039 23.850 26.734 1'45.604 252,3 12:11'09.330

32° 98 M. ABE [1'46.379]

Lap	Seg.1	Seg.2	Seg.3	Seg.4	Lap Time	km/h	Local Time
1		25.274	26.107	27.680	209,7	11:27'35.060	
2	33.680	24.795	24.834	27.114	1'50.423	225,9	11:29'25.483
3	32.444	23.828	24.267	27.194	1'47.733	248,8	11:31'13.216
4	37.419	31.286	27.903	27.287	2'03.895	176,2	11:33'17.111
5	32.782	23.956	24.779	27.133	1'48.650	250,0	11:35'05.761
6	35.067	26.948	24.623	27.047	1'53.685	126,2	11:36'59.446
7	32.385	23.894	24.422	27.119	1'47.820	250,6	11:38'47.266
8	32.230	23.751	24.091	27.105	1'47.177	251,7	11:40'34.443
9	32.197	23.296	24.074	26.812	1'46.379	254,7	11:42'20.822
10	32.683	23.721	24.356	27.170	1'47.930	251,2	11:44'08.752
11	32.471	23.852	24.110	27.052	1'47.485	250,0	11:45'56.237
12	39.676	28.429	24.659	31.050	2'03.814P	155,6	11:48'00.051
13	8'42.151	24.003	24.519	27.126	9'57.799P	248,3	11:57'57.850
14	32.521	23.541	24.590	27.226	1'47.878	248,3	11:59'45.728
15	32.545	23.534	24.326	27.053	1'47.458	249,4	12:01'33.186
16	32.507	23.770	23.867	27.409	1'47.553	249,4	12:03'20.739
17	32.547	23.732	24.333	26.924	1'47.536	248,8	12:05'08.275
18	32.347	23.694	24.090	28.168	1'48.299	248,3	12:06'56.574
19	32.908	23.579	24.040	30.202	1'50.729	250,6	12:08'47.303
20	32.726	23.826	24.030	27.384	1'47.966	251,7	12:10'35.269

30° 68 L. POWER [1'44.298]

Lap	Seg.1	Seg.2	Seg.3	Seg.4	Lap Time	km/h	Local Time
1							11:25'28.992
2	45.813	24.402	24.738	27.731	2'02.684P	249,4	11:27'31.676
3	31.847	24.336	23.866	27.093	1'47.142	253,5	11:29'18.818
4	31.718	22.918	23.664	26.799	1'45.099	253,5	11:31'03.917
5	40.601	28.644	28.342	36.463	2'14.050CP	163,1	11:33'17.967
6	4'53.951	23.311	24.377	28.516	6'10.155CP	251,2	11:39'28.122
7	31.682	23.129	23.850	26.844	1'45.505	254,1	11:41'13.627
8	32.091	22.896	23.662	26.583	1'45.232	250,6	11:42'58.859
9	31.732	23.301	23.530	36.044	1'54.607	252,9	11:44'53.466
10	31.464	22.774	23.850	26.792	1'44.880	255,3	11:46'38.346
11	31.593	22.927	25.558	32.091	1'52.169CP	251,2	11:48'30.515
12	9'14.882	23.255	23.851	27.031	10'29.019P	252,3	11:58'59.534
13	31.529	22.883	23.516	26.550	1'44.478	254,1	12:00'44.012
14	31.486	22.870	23.422	26.451	1'44.229C	253,5	12:02'28.241
15	31.644	24.607	23.698	28.694	1'48.643	253,5	12:04'16.884
16	31.493	24.567	24.507	32.992	1'53.559C	255,3	12:06'10.443
17	31.430	22.973	23.482	26.501	1'44.386	255,9	12:07'54.829
18	31.918	23.299	24.376	36.282	1'55.875C	252,3	12:09'50.704
19	31.547	22.830	23.575	26.346	1'44.298	252,9	12:11'35.002

31° 7 A. NORRODIN [1'44.443]

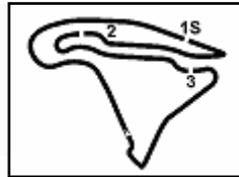
Lap	Seg.1	Seg.2	Seg.3	Seg.4	Lap Time	km/h	Local Time
1		25.032	25.287	27.750	197,8	11:27'02.337	
2	33.772	24.595	24.829	27.750	1'50.946	247,1	11:28'53.283
3	32.666	23.957	24.786	27.091	1'48.500	250,0	11:30'41.783
4	32.616	23.744	24.316	27.046	1'47.722	254,1	11:32'29.505
5	32.107	24.224	24.533	26.877	1'47.741	252,3	11:34'17.246
6	32.224	23.518	24.301	26.901	1'46.944	250,6	11:36'04.190
7	32.192	24.024	24.350	27.033	1'47.599	250,0	11:37'51.789
8	32.219	23.218	24.298	27.024	1'46.759	250,6	11:39'38.548
9	32.571	23.370	24.789	31.254	1'51.984P	250,0	11:41'30.532
10	7'51.469	23.429	24.440	26.912	9'06.250P	249,4	11:50'36.782
11	32.186	23.138	23.901	26.729	1'45.954	251,2	11:52'22.736
12	31.892	23.075	23.874	26.491	1'45.332	251,7	11:54'08.068
13	32.035	24.063	23.651	26.436	1'46.185C	251,2	11:55'54.253
14	31.730	22.751	23.682	26.280	1'44.443	252,9	11:57'38.696
15	31.772	25.178	28.468	28.736	1'54.154	252,3	11:59'32.850
16	32.207	23.479	23.819	29.087	1'48.592P	251,7	12:01'21.442
17	5'03.627	23.341	23.902	26.441	6'17.311P	250,6	12:07'38.753
18	31.788	22.940	23.958	26.287	1'44.973	252,9	12:09'23.726

08/09/2023 P = Pits In/Out - C = Lap Time Cancelled

These data/results cannot be reproduced, stored and/or transmitted in whole or in part by any manner of electronic, mechanical, photocopying, recording, broadcasting or otherwise now known or herein after developed without the previous express consent by the copyright owner, except for reproduction in daily press and regular printed publications on sale to the public within 60 days of the event related to those data/results and always provided that copyright symbol appears together as follows below.

© DORNA WSBK ORGANIZATION Srl 2023





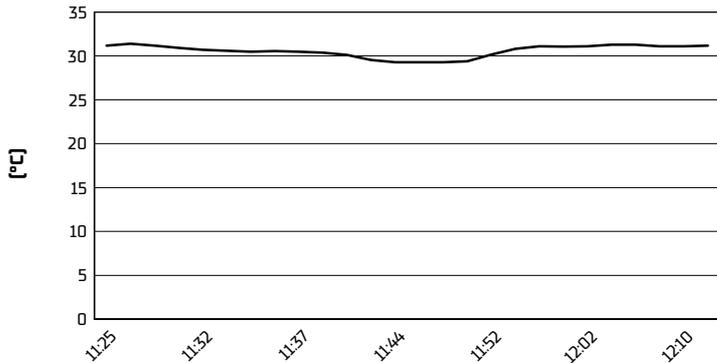
Magny-Cours 4.411 m

Pirelli French Round, 8-10 September 2023

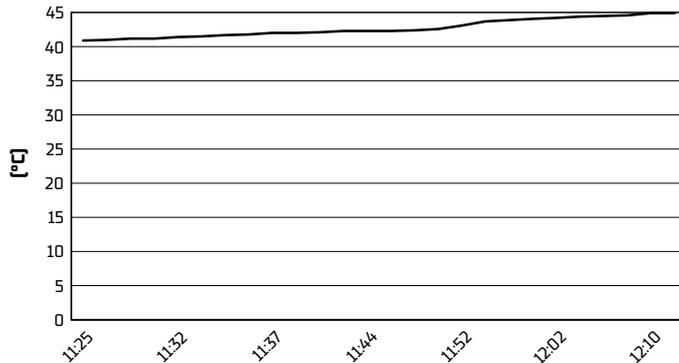
Weather Report Free Practice 1st Session

Session started 11:25 - Session ended 12:14


Air Temperature



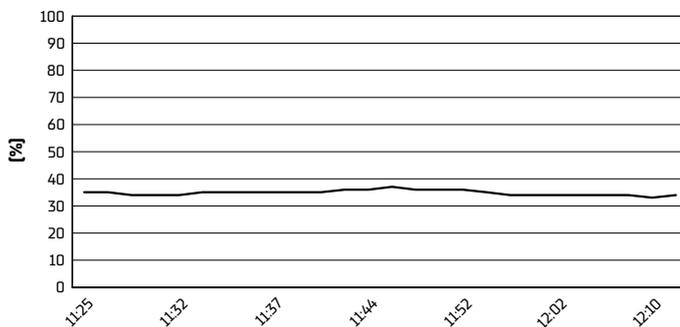
Track Temperature



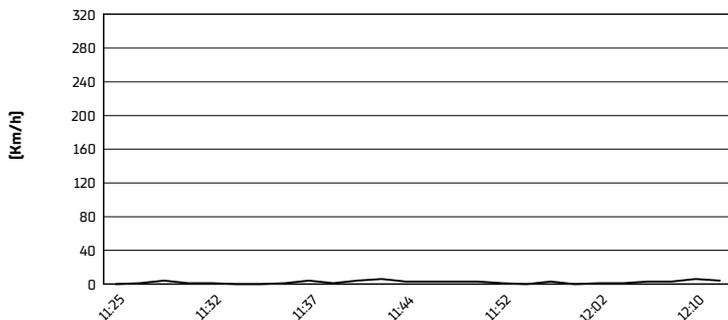
Air Pressure



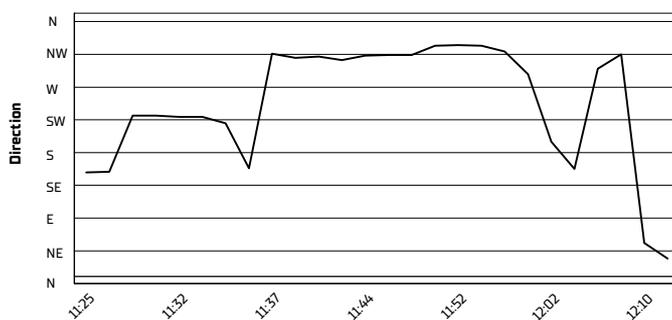
Humidity



Wind Speed



Wind Direction



08/09/2023

These data/results cannot be reproduced, stored and/or transmitted in whole or in part by any manner of electronic, mechanical, photocopying, recording, broadcasting or otherwise now known or herein after developed without the previous express consent by the copyright owner, except for reproduction in daily press and regular printed publications on sale to the public within 60 days of the event related to those data/results and always provided that copyright symbol appears together as follows below.

© DORNA WSBK ORGANIZATION Srl 2023

