



Prometeon Spanish Round, 27 - 29 October 2023
Results Free Practice 2nd Session

No.	Rider	Nat	Team	Bike	Time	Gap	Rel.	Laps	Speed	
									Avg	Max
1	11 N. BULEGA	ITA	Aruba.it Racing WorldSSP Team	Ducati Panigale V2	1'43.171			18	154,334	246,4
2	55 Y. MONTELLA	ITA	Barni Spark Racing Team	Ducati Panigale V2	1'43.799	0.628	0.628	20	153,400	242,6
3	62 S. MANZI	ITA	Ten Kate Racing Yamaha	Yamaha YZF R6	1'44.012	0.841	0.213	19	153,086	239,5
4	23 M. SCHROETTER	GER	MV Agusta Reparto Corse	MV Agusta F3 800 RR	1'44.110	0.939	0.098	20	152,942	245,3
5	94 V. DEBISE	FRA	GMT94 Yamaha	Yamaha YZF R6	1'44.123	0.952	0.013	21	152,923	242,1
6	61 C. ONCU	TUR	Kawasaki Puccetti Racing	Kawasaki ZX-6R	1'44.232	1.061	0.109	17	152,763	239,0
7	64 F. CARICASULO	ITA	Althea Racing Team	Ducati Panigale V2	1'44.465	1.294	0.233	22	152,422	245,3
8	20 M. VAN DER VOORT	NED	Team SWPN	Yamaha YZF R6	1'44.645	1.474	0.180	9	152,160	240,0
9	54 B. SOFUOGLU	TUR	MV Agusta Reparto Corse	MV Agusta F3 800 RR	1'44.709	1.538	0.064	22	152,067	245,3
10	9 J. NAVARRO	ESP	Ten Kate Racing Yamaha	Yamaha YZF R6	1'44.733	1.562	0.024	19	152,032	243,7
11	40 S. CORSI	ITA	AltoGo Racing Team	Yamaha YZF R6	1'44.786	1.615	0.053	17	151,955	241,6
12	48 L. DALLA PORTA	ITA	Evan Bros. WorldSSP Yamaha Team	Yamaha YZF R6	1'44.814	1.643	0.028	18	151,915	243,2
13	99 A. HUERTAS	ESP	MTM Kawasaki	Kawasaki ZX-6R	1'44.878	1.707	0.064	20	151,822	244,8
14	3 R. DE ROSA	ITA	Orelac Racing Verd'natura	Ducati Panigale V2	1'44.986	1.815	0.108	18	151,666	241,6
15	29 N. SPINELLI	ITA	VFT Racing WEBIKE Yamaha	Yamaha YZF R6	1'45.539	2.368	0.553	18	150,871	243,2
16	66 N. TUULI	FIN	PTR Triumph	Triumph Street Triple RS 765	1'45.615	2.444	0.076	16	150,763	242,6
17	28 G. VAN STRAALEN	NED	EAB Racing Team	Yamaha YZF R6	1'45.638	2.467	0.023	20	150,730	240,0
18	12 G. GIANNINI	ITA	ProDina Kawasaki Racing	Kawasaki ZX-6R	1'45.716	2.545	0.078	17	150,619	238,4
19	72 Y. RUIZ	ESP	MDR Offtecc Yamaha	Yamaha YZF R6	1'45.868	2.697	0.152	19	150,402	236,9
20	6 E. PUSCEDDU	ITA	J.Angel by Edafos	Yamaha YZF R6	1'45.909	2.738	0.041	18	150,344	237,4
21	21 F. FULIGNI	ITA	Orelac Racing Verd'natura	Yamaha YZF R6	1'45.919	2.748	0.010	16	150,330	241,1
22	51 A. SARMOON	THA	Yamaha Thailand Racing Team	Yamaha YZF R6	1'45.970	2.799	0.051	19	150,258	239,5
23	95 T. MACKENZIE	GBR	PETRONAS MIE Racing Honda Team	Honda CBR600RR	1'46.123	2.952	0.153	16	150,041	236,9
24	35 L. TACCINI	ITA	Vince64 by Puccetti Racing	Kawasaki ZX-6R	1'46.337	3.166	0.214	17	149,739	241,1
25	37 J. PEREZ GONZALEZ	ESP	D34G Racing	Ducati Panigale V2	1'46.583	3.412	0.246	21	149,393	242,6
26	75 M. PONS PAYERAS	ESP	Zeus Motorsport	Yamaha YZF R6	1'46.803	3.632	0.220	18	149,086	234,9
27	24 A. WONGTHANANON	THA	Yamaha Thailand Racing Team	Yamaha YZF R6	1'46.964	3.793	0.161	19	148,861	242,1
28	32 O. BAYLISS	AUS	D34G Racing	Ducati Panigale V2	1'47.200	4.029	0.236	21	148,534	240,5
29	89 K. BIN PAWI	MAS	PETRONAS MIE Racing Honda Team	Honda CBR600RR	1'47.540	4.369	0.340	18	148,064	239,0
Out 105% in this Session										
30	26 M. NORRODIN	MAS	PETRONAS MIE Racing Honda Team	Honda CBR600RR	1'48.494	5.323	0.954	15	146,762	235,9
31	50 O. VOSTATEK	CZE	PTR Triumph	Triumph Street Triple RS 765				1		237,4

Qualifying Lap Time (105% of 1'43.171): 1'48.330

AIR	Humidity:	60%	Temp:	23°C
TRACK	Condition:	Dry	Temp:	25°C

Records	Pole	(SP)	2019	R.Krummenacher	1'41.775	156,450	Km/h
	Race	(RC)	2021	D.Aegerter	1'42.329	155,600	Km/h
	All Times	(SP)	2019	R.Krummenacher	1'41.775	156,450	Km/h

Start 27/10/2023 13:00 End 13:48 The results are provisional until the end of the time limit for protests and appeals and the completion of the technical checks.

These data/results cannot be reproduced, stored and/or transmitted in whole or in part by any manner of electronic, mechanical, photocopying, recording, broadcasting or otherwise now known or herein after developed without the previous express consent by the copyright owner, except for reproduction in daily press and regular printed publications on sale to the public within 60 days of the event related to those data/results and always provided that copyright symbol appears together as follows below.

© DORNA WSBK ORGANIZATION Srl 2023



Prometeon Spanish Round, 27 - 29 October 2023
Results Free Practice 2nd Session

Session Highlights

Local Time	No. Rider	Description
12.51.56		Patches of water in all sectors
13.00.00		Start
13.00.05		WorldSSP Pit Intervention Time: 1min 11secs
13.00.48	6 E. PUSCEDDU	Transponder not working
13.03.09	50 O. VOSTATEK	Crashed - Turn 1
13.10.15	20 M. VAN DER VOORT	On the Gravel - Turn 13
13.10.32	20 M. VAN DER VOORT	Technical Problem - Turn 13
13.13.05	32 O. BAYLISS	Lap Cancelled [1'53.663] - Exceeded Track Limits - Turn 13
13.14.36	61 C. ONCU	Lap Cancelled [2'06.370] - Yellow Flag - Turn 1
13.14.41	95 T. MACKENZIE	Lap Cancelled [1'57.036] - Yellow Flag - Turn 1
13.14.46	66 N. TUULI	Lap Cancelled [1'59.270] - Yellow Flag - Turn 1
13.14.52	21 F. FULIGNI	Lap Cancelled [1'58.077] - Yellow Flag - Turn 1
13.14.56	72 Y. RUIZ	Lap Cancelled [1'54.062] - Yellow Flag - Turn 1
13.15.01	64 F. CARICASULO	Lap Cancelled [1'55.461] - Yellow Flag - Turn 1
13.48.00		End Of Session

Fastest Laps Sequence

No.	Rider	Nat	Team	Bike	Local Time	Time	Gap	Avg
94	V. DEBISE	FRA	GMT94 Yamaha	Yamaha YZF R6	13:03'56.783	1'52.970		140,947
99	A. HUERTAS	ESP	MTM Kawasaki	Kawasaki ZX-6R	13:04'07.631	1'48.793	-4.177	146,359
99	A. HUERTAS	ESP	MTM Kawasaki	Kawasaki ZX-6R	13:05'56.137	1'48.506	-0.287	146,746
99	A. HUERTAS	ESP	MTM Kawasaki	Kawasaki ZX-6R	13:07'43.305	1'47.168	-1.338	148,578
99	A. HUERTAS	ESP	MTM Kawasaki	Kawasaki ZX-6R	13:09'30.084	1'46.779	-0.389	149,119
99	A. HUERTAS	ESP	MTM Kawasaki	Kawasaki ZX-6R	13:11'16.435	1'46.351	-0.428	149,719
11	N. BULEGA	ITA	Aruba.it Racing WorldSSP Team	Ducati Panigale V2	13:16'36.111	1'46.070	-0.281	150,116
62	S. MANZI	ITA	Ten Kate Racing Yamaha	Yamaha YZF R6	13:19'54.937	1'45.971	-0.099	150,256
11	N. BULEGA	ITA	Aruba.it Racing WorldSSP Team	Ducati Panigale V2	13:20'08.143	1'45.760	-0.211	150,556
99	A. HUERTAS	ESP	MTM Kawasaki	Kawasaki ZX-6R	13:20'08.810	1'45.751	-0.009	150,569
62	S. MANZI	ITA	Ten Kate Racing Yamaha	Yamaha YZF R6	13:21'40.673	1'45.736	-0.015	150,590
62	S. MANZI	ITA	Ten Kate Racing Yamaha	Yamaha YZF R6	13:23'25.862	1'45.189	-0.547	151,373
11	N. BULEGA	ITA	Aruba.it Racing WorldSSP Team	Ducati Panigale V2	13:23'39.805	1'45.183	-0.006	151,382
11	N. BULEGA	ITA	Aruba.it Racing WorldSSP Team	Ducati Panigale V2	13:25'24.758	1'44.953	-0.230	151,714
55	Y. MONTELLA	ITA	Barni Spark Racing Team	Ducati Panigale V2	13:35'59.795	1'44.476	-0.477	152,406
55	Y. MONTELLA	ITA	Barni Spark Racing Team	Ducati Panigale V2	13:37'44.262	1'44.467	-0.009	152,419
11	N. BULEGA	ITA	Aruba.it Racing WorldSSP Team	Ducati Panigale V2	13:38'05.251	1'43.171	-1.296	154,334

Start 13:00 End 13:48 The results are provisional until the end of the time limit for protests and appeals and the completion of the technical checks.

These data/results cannot be reproduced, stored and/or transmitted in whole or in part by any manner of electronic, mechanical, photocopying, recording, broadcasting or otherwise now known or herein after developed without the previous express consent by the copyright owner, except for reproduction in daily press and regular printed publications on sale to the public within 60 days of the event related to those data/results and always provided that copyright symbol appears together as follows below.

© DORNA WSBK ORGANIZATION Srl 2023

Prometeon Spanish Round, 27 - 29 October 2023
Free Practices Combined Results after FP2

Jerez 4.423 m

No.	Rider	Nat	Team	Bike	FP1	FP2	Time	Gap	Rel.	Avg	LL
1	11 N. BULEGA	ITA	Aruba.it Racing WorldSSP Team	Ducati Panigale V2		1'43.171	1'43.171			154,334	18
2	55 Y. MONTELLA	ITA	Barni Spark Racing Team	Ducati Panigale V2		1'43.799	1'43.799	0.628	0.628	153,400	20
3	62 S. MANZI	ITA	Ten Kate Racing Yamaha	Yamaha YZF R6		1'44.012	1'44.012	0.841	0.213	153,086	19
4	23 M. SCHROETTER	GER	MV Agusta Reparto Corse	MV Agusta F3 800 RR		1'44.110	1'44.110	0.939	0.098	152,942	20
5	94 V. DEBISE	FRA	GMT94 Yamaha	Yamaha YZF R6	2'00.656	1'44.123	1'44.123	0.952	0.013	152,923	26
6	61 C. ONCU	TUR	Kawasaki Puccetti Racing	Kawasaki ZX-6R		1'44.232	1'44.232	1.061	0.109	152,763	17
7	64 F. CARICASULO	ITA	Althea Racing Team	Ducati Panigale V2		1'44.465	1'44.465	1.294	0.233	152,422	22
8	20 M. VAN DER VOORT	NED	Team SWPN	Yamaha YZF R6		1'44.645	1'44.645	1.474	0.180	152,160	9
9	54 B. SOFUOGLU	TUR	MV Agusta Reparto Corse	MV Agusta F3 800 RR		1'44.709	1'44.709	1.538	0.064	152,067	22
10	9 J. NAVARRO	ESP	Ten Kate Racing Yamaha	Yamaha YZF R6		1'44.733	1'44.733	1.562	0.024	152,032	19
11	40 S. CORSI	ITA	Altogo Racing Team	Yamaha YZF R6		1'44.786	1'44.786	1.615	0.053	151,955	17
12	48 L. DALLA PORTA	ITA	Evan Bros. WorldSSP Yamaha Team	Yamaha YZF R6		1'44.814	1'44.814	1.643	0.028	151,915	18
13	99 A. HUERTAS	ESP	MTM Kawasaki	Kawasaki ZX-6R		1'44.878	1'44.878	1.707	0.064	151,822	20
14	3 R. DE ROSA	ITA	Orelac Racing Verdnatura	Ducati Panigale V2		1'44.986	1'44.986	1.815	0.108	151,666	18
15	29 N. SPINELLI	ITA	VFT Racing WEBIKE Yamaha	Yamaha YZF R6	2'02.001	1'45.539	1'45.539	2.368	0.553	150,871	22
16	66 N. TUULI	FIN	PTR Triumph	Triumph Street Triple RS 765		1'45.615	1'45.615	2.444	0.076	150,763	16
17	28 G. VAN STRAALEN	NED	EAB Racing Team	Yamaha YZF R6		1'45.638	1'45.638	2.467	0.023	150,730	20
18	12 G. GIANNINI	ITA	ProDina Kawasaki Racing	Kawasaki ZX-6R		1'45.716	1'45.716	2.545	0.078	150,619	17
19	72 Y. RUIZ	ESP	MDR Offitec Yamaha	Yamaha YZF R6		1'45.868	1'45.868	2.697	0.152	150,402	19
20	6 E. PUSCEDDU	ITA	JAngel by Edafos	Yamaha YZF R6		1'45.909	1'45.909	2.738	0.041	150,344	18
21	21 F. FULIGNI	ITA	Orelac Racing Verdnatura	Yamaha YZF R6		1'45.919	1'45.919	2.748	0.010	150,330	16
22	51 A. SARMOON	THA	Yamaha Thailand Racing Team	Yamaha YZF R6		1'45.970	1'45.970	2.799	0.051	150,258	19
23	95 T. MACKENZIE	GBR	PETRONAS MIE Racing Honda Team	Honda CBR600RR		1'46.123	1'46.123	2.952	0.153	150,041	16
24	35 L. TACCINI	ITA	Vince64 by Puccetti Racing	Kawasaki ZX-6R	2'05.020	1'46.337	1'46.337	3.166	0.214	149,739	24
25	37 J. PEREZ GONZALEZ	ESP	D34G Racing	Ducati Panigale V2	2'02.831	1'46.583	1'46.583	3.412	0.246	149,393	27
26	75 M. PONS PAYERAS	ESP	Zeus Motorsport	Yamaha YZF R6	2'00.293	1'46.803	1'46.803	3.632	0.220	149,086	30
27	24 A. WONGTHANANON	THA	Yamaha Thailand Racing Team	Yamaha YZF R6		1'46.964	1'46.964	3.793	0.161	148,861	19
28	32 D. BAYLISS	AUS	D34G Racing	Ducati Panigale V2	2'07.121	1'47.200	1'47.200	4.029	0.236	148,534	27
29	89 K. BIN PAWI	MAS	PETRONAS MIE Racing Honda Team	Honda CBR600RR		1'47.540	1'47.540	4.369	0.340	148,064	18
30	26 M. NORRODIN	MAS	PETRONAS MIE Racing Honda Team	Honda CBR600RR		1'48.494	1'48.494	5.323	0.954	146,762	15
31	50 D. VOSTATEK	CZE	PTR Triumph	Triumph Street Triple RS 765							1

27/10/2023

These data/results cannot be reproduced, stored and/or transmitted in whole or in part by any manner of electronic, mechanical, photocopying, recording, broadcasting or otherwise now known or herein after developed without the previous express consent by the copyright owner, except for reproduction in daily press and regular printed publications on sale to the public within 60 days of the event related to those data/results and always provided that copyright symbol appears together as follows below.

© DORNA WSBK ORGANIZATION Srl 2023

Prometeon Spanish Round, 27 - 29 October 2023
Best Sectors & Speed Free Practice 2nd Session

BEST LAP		
1	11 N. BULEGA	Ducati Panigale V2 1'43.171
2	55 Y. MONTELLA	Ducati Panigale V2 1'43.799
3	62 S. MANZI	Yamaha YZF R6 1'44.012
4	23 M. SCHROETTER	MV Agusta F3 800 RR 1'44.110
5	94 V. DEBISE	Yamaha YZF R6 1'44.123
6	61 C. ONCU	Kawasaki ZX-6R 1'44.232
7	64 F. CARICASULO	Ducati Panigale V2 1'44.465
8	20 M. VAN DER VOORT	Yamaha YZF R6 1'44.645
9	54 B. SOFUOGLU	MV Agusta F3 800 RR 1'44.709
10	9 J. NAVARRO	Yamaha YZF R6 1'44.733
11	40 S. CORSI	Yamaha YZF R6 1'44.786
12	48 L. DALLA PORTA	Yamaha YZF R6 1'44.814
13	99 A. HUERTAS	Kawasaki ZX-6R 1'44.878
14	3 R. DE ROSA	Ducati Panigale V2 1'44.986
15	29 N. SPINELLI	Yamaha YZF R6 1'45.539
16	66 N. TUULI	Triumph Street Triple RS 765 1'45.615
17	28 G. VAN STRAALLEN	Yamaha YZF R6 1'45.638
18	12 G. GIANNINI	Kawasaki ZX-6R 1'45.716
19	72 Y. RUIZ	Yamaha YZF R6 1'45.868
20	6 E. PUSCEDDU	Yamaha YZF R6 1'45.909
21	21 F. FULIGNI	Yamaha YZF R6 1'45.919
22	51 A. SARMOON	Yamaha YZF R6 1'45.970
23	95 T. MACKENZIE	Honda CBR600RR 1'46.123
24	35 L. TACCINI	Kawasaki ZX-6R 1'46.337
25	37 J. PEREZ GONZALEZ	Ducati Panigale V2 1'46.583
26	75 M. PONS PAYERAS	Yamaha YZF R6 1'46.803
27	24 A. WONGTHANANON	Yamaha YZF R6 1'46.964
28	32 D. BAYLISS	Ducati Panigale V2 1'47.200
29	89 K. BIN PAWI	Honda CBR600RR 1'47.540
30	26 M. NORRODIN	Honda CBR600RR 1'48.494
31	50 D. VOSTATEK	Triumph Street Triple RS 765

SPEED		
1	11 N. BULEGA	Ducati Panigale V2 246,4
2	54 B. SOFUOGLU	MV Agusta F3 800 RR 245,3
3	23 M. SCHROETTER	MV Agusta F3 800 RR 245,3
4	64 F. CARICASULO	Ducati Panigale V2 245,3
5	99 A. HUERTAS	Kawasaki ZX-6R 244,8
6	9 J. NAVARRO	Yamaha YZF R6 243,7
7	29 N. SPINELLI	Yamaha YZF R6 243,2
8	48 L. DALLA PORTA	Yamaha YZF R6 243,2
9	37 J. PEREZ GONZALEZ	Ducati Panigale V2 242,6
10	55 Y. MONTELLA	Ducati Panigale V2 242,6
11	66 N. TUULI	Triumph Street Triple RS 765 242,6
12	24 A. WONGTHANANON	Yamaha YZF R6 242,1
13	94 V. DEBISE	Yamaha YZF R6 242,1
14	40 S. CORSI	Yamaha YZF R6 241,6
15	3 R. DE ROSA	Ducati Panigale V2 241,6
16	35 L. TACCINI	Kawasaki ZX-6R 241,1
17	21 F. FULIGNI	Yamaha YZF R6 241,1
18	32 D. BAYLISS	Ducati Panigale V2 240,5
19	28 G. VAN STRAALLEN	Yamaha YZF R6 240,0
20	20 M. VAN DER VOORT	Yamaha YZF R6 240,0
21	51 A. SARMOON	Yamaha YZF R6 239,5
22	62 S. MANZI	Yamaha YZF R6 239,5
23	89 K. BIN PAWI	Honda CBR600RR 239,0
24	61 C. ONCU	Kawasaki ZX-6R 239,0
25	12 G. GIANNINI	Kawasaki ZX-6R 238,4
26	50 D. VOSTATEK	Triumph Street Triple RS 765 237,4
27	6 E. PUSCEDDU	Yamaha YZF R6 237,4
28	95 T. MACKENZIE	Honda CBR600RR 236,9
29	72 Y. RUIZ	Yamaha YZF R6 236,9
30	26 M. NORRODIN	Honda CBR600RR 235,9
31	75 M. PONS PAYERAS	Yamaha YZF R6 234,9

SEG. 1		
1	11 N. BULEGA	25.410
2	94 V. DEBISE	25.594
3	62 S. MANZI	25.617
4	54 B. SOFUOGLU	25.625
5	55 Y. MONTELLA	25.671
6	61 C. ONCU	25.687
7	64 F. CARICASULO	25.755
8	23 M. SCHROETTER	25.766
9	9 J. NAVARRO	25.837
10	20 M. VAN DER VOORT	25.862
11	99 A. HUERTAS	25.930
12	3 R. DE ROSA	25.932
13	40 S. CORSI	25.956
14	48 L. DALLA PORTA	25.995
15	66 N. TUULI	25.997
16	6 E. PUSCEDDU	26.010
17	21 F. FULIGNI	26.059
18	95 T. MACKENZIE	26.069
19	12 G. GIANNINI	26.095
20	28 G. VAN STRAALLEN	26.142
21	35 L. TACCINI	26.191
22	29 N. SPINELLI	26.270
23	37 J. PEREZ GONZALEZ	26.280
24	24 A. WONGTHANANON	26.282
25	51 A. SARMOON	26.314
26	75 M. PONS PAYERAS	26.316
27	32 D. BAYLISS	26.377
28	72 Y. RUIZ	26.440
29	26 M. NORRODIN	26.555
30	89 K. BIN PAWI	26.579

SEG. 2		
1	11 N. BULEGA	15.363
2	23 M. SCHROETTER	15.427
3	55 Y. MONTELLA	15.472
4	54 B. SOFUOGLU	15.503
5	99 A. HUERTAS	15.504
6	94 V. DEBISE	15.536
7	64 F. CARICASULO	15.552
8	61 C. ONCU	15.559
9	9 J. NAVARRO	15.573
10	40 S. CORSI	15.576
11	48 L. DALLA PORTA	15.595
12	3 R. DE ROSA	15.618
13	29 N. SPINELLI	15.623
14	95 T. MACKENZIE	15.659
15	28 G. VAN STRAALLEN	15.662
16	62 S. MANZI	15.686
17	20 M. VAN DER VOORT	15.721
18	66 N. TUULI	15.743
19	35 L. TACCINI	15.743
20	21 F. FULIGNI	15.753
21	24 A. WONGTHANANON	15.769
22	6 E. PUSCEDDU	15.779
23	51 A. SARMOON	15.793
24	12 G. GIANNINI	15.800
25	37 J. PEREZ GONZALEZ	15.812
26	72 Y. RUIZ	15.836
27	89 K. BIN PAWI	15.853
28	32 D. BAYLISS	15.865
29	75 M. PONS PAYERAS	15.960
30	26 M. NORRODIN	16.141
31	50 D. VOSTATEK	17.214

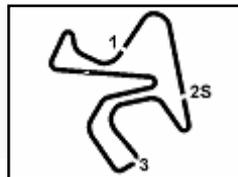
SEG. 3		
1	11 N. BULEGA	30.517
2	62 S. MANZI	30.555
3	64 F. CARICASULO	30.661
4	55 Y. MONTELLA	30.678
5	94 V. DEBISE	30.719
6	61 C. ONCU	30.799
7	23 M. SCHROETTER	30.883
8	9 J. NAVARRO	30.896
9	54 B. SOFUOGLU	30.948
10	72 Y. RUIZ	30.949
11	99 A. HUERTAS	30.956
12	48 L. DALLA PORTA	30.973
13	20 M. VAN DER VOORT	31.023
14	40 S. CORSI	31.040
15	3 R. DE ROSA	31.088
16	29 N. SPINELLI	31.099
17	6 E. PUSCEDDU	31.167
18	12 G. GIANNINI	31.243
19	51 A. SARMOON	31.303
20	66 N. TUULI	31.333
21	95 T. MACKENZIE	31.368
22	28 G. VAN STRAALLEN	31.383
23	75 M. PONS PAYERAS	31.426
24	24 A. WONGTHANANON	31.489
25	21 F. FULIGNI	31.493
26	37 J. PEREZ GONZALEZ	31.515
27	35 L. TACCINI	31.554
28	32 D. BAYLISS	31.839
29	89 K. BIN PAWI	31.878
30	26 M. NORRODIN	32.115
31	50 D. VOSTATEK	34.611

SEG. 4		
1	11 N. BULEGA	31.823
2	23 M. SCHROETTER	31.942
3	55 Y. MONTELLA	31.978
4	20 M. VAN DER VOORT	32.028
5	62 S. MANZI	32.038
6	94 V. DEBISE	32.043
7	61 C. ONCU	32.094
8	48 L. DALLA PORTA	32.209
9	3 R. DE ROSA	32.210
10	40 S. CORSI	32.214
11	54 B. SOFUOGLU	32.237
12	64 F. CARICASULO	32.260
13	9 J. NAVARRO	32.294
14	99 A. HUERTAS	32.296
15	28 G. VAN STRAALLEN	32.451
16	29 N. SPINELLI	32.471
17	12 G. GIANNINI	32.517
18	21 F. FULIGNI	32.520
19	51 A. SARMOON	32.526
20	66 N. TUULI	32.537
21	95 T. MACKENZIE	32.617
22	72 Y. RUIZ	32.633
23	24 A. WONGTHANANON	32.679
24	37 J. PEREZ GONZALEZ	32.742
25	6 E. PUSCEDDU	32.768
26	75 M. PONS PAYERAS	32.845
27	35 L. TACCINI	32.849
28	32 D. BAYLISS	32.980
29	89 K. BIN PAWI	33.098
30	26 M. NORRODIN	33.665
31	50 D. VOSTATEK	35.072

27/10/2023

These data/results cannot be reproduced, stored and/or transmitted in whole or in part by any manner of electronic, mechanical, photocopying, recording, broadcasting or otherwise now known or herein after developed without the previous express consent by the copyright owner, except for reproduction in daily press and regular printed publications on sale to the public within 60 days of the event related to those data/results and always provided that copyright symbol appears together as follows below.

© DORNA WSBK ORGANIZATION Srl 2023



Prometeon Spanish Round, 27 - 29 October 2023
Ideal Times Free Practice 2nd Session

Jerez 4.423 m

No. Rider	Nat	Bike	Seg. 1	Seg. 2	Seg. 3	Seg. 4	Ideal Time		
			Diff. 1	Diff. 2	Diff. 3	Diff. 4	Best Lap	Pos.	Diff.
1 11 N. BULEGA	ITA	Ducati Panigale V2	25.410	15.363	30.517 +0.058	31.823	1'43.113 1'43.171	1	0.058
2 55 Y. MONTELLA	ITA	Ducati Panigale V2	25.671	15.472	30.678	31.978	1'43.799 1'43.799	2	
3 94 V. DEBISE	FRA	Yamaha YZF R6	25.594 +0.189	15.536 +0.042	30.719	32.043	1'43.892 1'44.123	5	0.231
4 62 S. MANZI	ITA	Yamaha YZF R6	25.617 +0.054	15.686	30.555	32.038 +0.062	1'43.896 1'44.012	3	0.116
5 23 M. SCHROETTER	GER	MV Agusta F3 800 RR	25.766	15.427	30.883 +0.092	31.942	1'44.018 1'44.110	4	0.092
6 61 C. ONCU	TUR	Kawasaki ZX-6R	25.687	15.559 +0.089	30.799	32.094 +0.004	1'44.139 1'44.232	6	0.093
7 64 F. CARICASULO	ITA	Ducati Panigale V2	25.755	15.552 +0.056	30.661	32.260 +0.181	1'44.228 1'44.465	7	0.237
8 54 B. SOFUOGLU	TUR	MV Agusta F3 800 RR	25.625	15.503 +0.142	30.948 +0.179	32.237 +0.075	1'44.313 1'44.709	9	0.396
9 9 J. NAVARRO	ESP	Yamaha YZF R6	25.837	15.573	30.896 +0.117	32.294 +0.016	1'44.600 1'44.733	10	0.133
10 20 M. VAN DER VOORT	NED	Yamaha YZF R6	25.862	15.721 +0.011	31.023	32.028	1'44.634 1'44.645	8	0.011
11 99 A. HUERTAS	ESP	Kawasaki ZX-6R	25.930	15.504 +0.066	30.956 +0.049	32.296 +0.077	1'44.686 1'44.878	13	0.192
12 48 L. DALLA PORTA	ITA	Yamaha YZF R6	25.995 +0.002	15.595 +0.040	30.973	32.209	1'44.772 1'44.814	12	0.042
13 40 S. CORSI	ITA	Yamaha YZF R6	25.956	15.576	31.040	32.214	1'44.786 1'44.786	11	
14 3 R. DE ROSA	ITA	Ducati Panigale V2	25.932 +0.026	15.618 +0.032	31.088 +0.080	32.210	1'44.848 1'44.986	14	0.138
15 29 N. SPINELLI	ITA	Yamaha YZF R6	26.270	15.623	31.099 +0.076	32.471	1'45.463 1'45.539	15	0.076
16 66 N. TUULI	FIN	Triumph Street Triple RS 765	25.997	15.743	31.333 +0.005	32.537	1'45.610 1'45.615	16	0.005
17 28 G. VAN STRAALEN	NED	Yamaha YZF R6	26.142	15.662	31.383	32.451	1'45.638 1'45.638	17	
18 12 G. GIANNINI	ITA	Kawasaki ZX-6R	26.095	15.800 +0.061	31.243	32.517	1'45.655 1'45.716	18	0.061
19 95 T. MACKENZIE	GBR	Honda CBR600RR	26.069	15.659	31.368 +0.097	32.617 +0.313	1'45.713 1'46.123	23	0.410
20 6 E. PUSCEDDU	ITA	Yamaha YZF R6	26.010 +0.146	15.779 +0.037	31.167	32.768 +0.002	1'45.724 1'45.909	20	0.185
21 21 F. FULIGNI	ITA	Yamaha YZF R6	26.059	15.753 +0.034	31.493 +0.060	32.520	1'45.825 1'45.919	21	0.094
22 72 Y. RUIZ	ESP	Yamaha YZF R6	26.440	15.836 +0.010	30.949	32.633	1'45.858 1'45.868	19	0.010
23 51 A. SARMOON	THA	Yamaha YZF R6	26.314	15.793 +0.034	31.303	32.526	1'45.936 1'45.970	22	0.034
24 24 A. WONGTHANANON	THA	Yamaha YZF R6	26.282 +0.561	15.769 +0.088	31.489	32.679 +0.096	1'46.219 1'46.964	27	0.745
25 35 L. TACCINI	ITA	Kawasaki ZX-6R	26.191	15.743	31.554	32.849	1'46.337 1'46.337	24	
26 37 J. PEREZ GONZALEZ	ESP	Ducati Panigale V2	26.280	15.812	31.515 +0.075	32.742 +0.159	1'46.349 1'46.583	25	0.234
27 75 M. PONS PAYERAS	ESP	Yamaha YZF R6	26.316	15.960 +0.077	31.426 +0.179	32.845	1'46.547 1'46.803	26	0.256
28 32 D. BAYLISS	AUS	Ducati Panigale V2	26.377 +0.001	15.865 +0.046	31.839 +0.092	32.980	1'47.061 1'47.200	28	0.139
29 89 K. BIN PAWI	MAS	Honda CBR600RR	26.579	15.853 +0.066	31.878 +0.066	33.098	1'47.408 1'47.540	29	0.132
30 26 M. NORRODIN	MAS	Honda CBR600RR	26.555	16.141 +0.015	32.115 +0.003	33.665	1'48.476 1'48.494	30	0.018
50 D. VOSTATEK	CZE	Triumph Street Triple RS 765							
Overall Ideal Time			25.410	15.363	30.517	31.823	1'43.113		

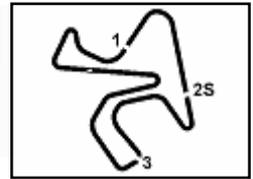
27/10/2023

These data/results cannot be reproduced, stored and/or transmitted in whole or in part by any manner of electronic, mechanical, photocopying, recording, broadcasting or otherwise now known or herein after developed without the previous express consent by the copyright owner, except for reproduction in daily press and regular printed publications on sale to the public within 60 days of the event related to those data/results and always provided that copyright symbol appears together as follows below.

© DORNA WSBK ORGANIZATION Srl 2023

FIGR PERUGIA TIMING





Prometeon Spanish Round, 27 - 29 October 2023
Chronological Analysis Free Practice 2nd Session

1° 11 N. BULEGA [1'43.171]							
Lap	Seg1	Seg2	Seg3	Seg4	Lap Time	km/h	Local Time
1							13:07'27.223
2	36.376	16.752	32.770	34.021	1'59.919P	236,4	13:09'27.142
3	27.290	15.889	31.709	33.146	1'48.034	239,5	13:11'15.176
4	27.113	15.882	31.710	32.983	1'47.688	239,5	13:13'02.864
5	27.067	15.636	31.489	32.985	1'47.177	242,1	13:14'50.041
6	26.493	15.603	31.176	32.798	1'46.070	241,6	13:16'36.111
7	26.425	15.537	31.349	32.961	1'46.272	244,3	13:18'22.383
8	26.550	15.537	31.038	32.635	1'45.760	241,6	13:20'08.143
9	26.171	15.527	31.887	32.894	1'46.479	242,1	13:21'54.622
10	26.090	15.521	31.039	32.533	1'45.183	241,6	13:23'39.805
11	26.153	15.503	30.992	32.305	1'44.953	246,4	13:25'24.758
12	26.117	15.492	31.031	32.542	1'45.182	242,1	13:27'09.940
13	27.002	16.014	32.419	6'03.863	7'19.298P	236,4	13:34'29.238
14	33.962	15.748	31.015	32.117	1'52.842P	239,5	13:36'22.080
15	25.410	15.363	30.575	31.823	1'43.171	241,6	13:38'05.251
16	25.586	15.379	30.517	31.935	1'43.417	242,6	13:39'48.668
17	25.915	15.498	30.804	32.217	1'44.434	241,1	13:41'33.102
18	25.643	15.411	30.644	31.948	1'43.646	242,1	13:43'16.748
19	28.110	18.575	31.961	32.171	1'50.817	147,5	13:45'07.565

16	32.662	19.512	31.672	32.230	1'56.076P	230,0	13:38'09.872
17	25.661	15.716	30.818	32.038	1'44.233	239,0	13:39'54.105
18	25.711	15.766	30.614	32.136	1'44.227	238,4	13:41'38.332
19	25.617	15.699	30.637	32.265	1'44.218	239,0	13:43'22.550
20	25.671	15.686	30.555	32.100	1'44.012	239,5	13:45'06.562

2° 55 Y. MONTELLA [1'43.799]							
Lap	Seg1	Seg2	Seg3	Seg4	Lap Time	km/h	Local Time
1							13:00'02.459
2	37.240	18.213	35.862	36.682	2'07.997P	235,4	13:02'10.456
3	30.559	17.032	33.750	34.908	1'56.249	237,9	13:04'06.705
4	29.073	16.360	33.025	5'03.182	6'21.640P	240,5	13:10'28.345
5	32.756	16.287	32.541	33.541	1'55.125P	237,4	13:12'23.470
6	27.401	16.160	32.113	33.443	1'49.117	238,4	13:14'12.587
7	27.462	15.991	31.779	33.029	1'48.261	240,0	13:16'00.848
8	26.846	15.895	31.520	32.785	1'47.046	240,0	13:17'47.894
9	26.797	15.789	31.464	32.741	1'46.791	241,1	13:19'34.685
10	26.500	15.715	31.507	33.033	1'46.755	242,6	13:21'21.440
11	26.498	15.779	31.490	32.936	1'46.703	240,5	13:23'08.143
12	26.353	15.728	32.883	6'13.219	7'28.183P	241,1	13:30'36.326
13	32.574	15.884	32.662	32.864	1'53.984P	237,9	13:32'30.310
14	26.149	15.595	31.100	32.165	1'45.009	239,5	13:34'15.319
15	25.896	15.630	30.821	32.129	1'44.476	242,6	13:35'59.795
16	25.796	15.583	30.975	32.113	1'44.467	240,0	13:37'44.262
17	25.893	15.590	30.822	32.099	1'44.404	240,5	13:39'28.666
18	25.671	15.472	30.678	31.978	1'43.799	241,1	13:41'12.465
19	25.893	15.633	31.031	32.383	1'44.940	241,6	13:42'57.405
20	25.776	15.528	30.846	32.062	1'44.212	242,1	13:44'41.617
21	28.208	16.067	32.015	33.521	1'49.811	237,9	13:46'31.428

4° 23 M. SCHROETTER [1'44.110]							
Lap	Seg1	Seg2	Seg3	Seg4	Lap Time	km/h	Local Time
1							13:00'33.600
2	39.840	17.258	33.640	34.524	2'05.262P	236,9	13:02'38.862
3	30.599	16.747	32.763	34.281	1'54.390	242,1	13:04'33.252
4	28.411	16.290	32.391	33.553	1'50.645	242,1	13:06'23.897
5	27.767	16.031	32.245	33.286	1'49.329	241,1	13:08'13.226
6	27.242	15.994	31.889	33.013	1'48.138	240,5	13:10'01.364
7	27.125	15.845	31.528	32.950	1'47.448	243,2	13:11'48.812
8	26.928	15.826	31.340	32.960	1'47.054	242,1	13:13'35.866
9	29.428	16.696	35.093	34.324	1'55.541	240,5	13:15'31.407
10	26.836	15.920	31.593	32.829	1'47.178	239,5	13:17'18.585
11	26.685	15.702	31.233	32.668	1'46.288	243,7	13:19'04.873
12	26.526	15.584	31.506	33.458	1'47.074	244,3	13:20'51.947
13	26.714	15.788	31.440	32.692	1'46.634	242,6	13:22'38.581
14	26.670	15.653	31.179	32.534	1'46.036	242,1	13:24'24.617
15	29.881	16.425	32.411	8'39.111	9'57.828P	237,4	13:34'22.445
16	37.713	15.881	32.666	34.218	2'00.478P	240,0	13:36'22.923
17	25.949	16.704	33.758	32.396	1'48.807	234,4	13:38'11.730
18	25.895	15.463	30.883	32.276	1'44.517	244,8	13:39'56.247
19	26.009	15.442	30.918	32.090	1'44.459	245,3	13:41'40.706
20	26.846	15.472	31.700	32.586	1'46.604	245,3	13:43'27.310
21	25.766	15.427	30.975	31.942	1'44.110	245,3	13:45'11.420

3° 62 S. MANZI [1'44.012]							
Lap	Seg1	Seg2	Seg3	Seg4	Lap Time	km/h	Local Time
1							13:01'29.350
2	37.134	17.121	33.926	35.135	2'03.316P	234,9	13:03'32.666
3	28.557	16.459	33.292	34.230	1'52.538	239,0	13:05'25.204
4	29.080	16.577	32.982	34.080	1'52.719	238,4	13:07'17.923
5	27.452	17.658	33.081	33.696	1'51.887	202,9	13:09'09.810
6	27.086	16.294	32.045	33.408	1'48.833	233,9	13:10'58.643
7	26.950	16.082	31.932	33.494	1'48.458	236,4	13:12'47.101
8	26.547	15.915	31.810	33.212	1'47.484	237,4	13:14'34.585
9	26.508	16.038	31.531	33.172	1'47.249	237,4	13:16'21.834
10	27.115	15.909	31.334	32.774	1'47.132	237,9	13:18'08.966
11	26.420	15.788	31.054	32.709	1'45.971	239,0	13:19'54.937
12	26.172	15.770	31.174	32.620	1'45.736	239,0	13:21'40.673
13	25.932	15.754	30.975	32.528	1'45.189	239,0	13:23'25.862
14	26.112	15.766	30.995	32.403	1'45.276	239,0	13:25'11.138
15	26.966	16.125	31.997	9'47.570	11'02.658P	228,1	13:36'13.796

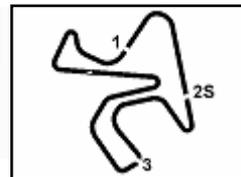
5° 94 V. DEBISE [1'44.123]							
Lap	Seg1	Seg2	Seg3	Seg4	Lap Time	km/h	Local Time
1							12:59'52.419
2	44.851	17.425	33.320	35.798	2'11.394P	230,5	13:02'03.813
3	28.942	16.662	32.732	34.634	1'52.970	232,9	13:03'56.783
4	27.835	16.213	32.133	33.973	1'50.154	236,4	13:05'46.937
5	27.176	15.991	31.770	33.739	1'48.676	237,4	13:07'35.613
6	26.839	15.812	32.000	33.528	1'48.179	237,4	13:09'23.792
7	26.914	15.833	31.773	33.318	1'47.838	238,4	13:11'11.630
8	26.746	15.731	32.027	33.289	1'47.793	237,9	13:12'59.423
9	26.542	15.740	31.516	32.935	1'46.733	237,4	13:14'46.156
10	26.678	15.808	31.438	32.928	1'46.852	236,9	13:16'33.008
11	27.365	15.848	31.659	6'31.132	7'46.004P	237,9	13:24'19.012
12	35.617	16.255	32.005	33.165	1'57.042P	235,4	13:26'16.054
13	26.356	15.721	31.510	32.778	1'46.365	235,4	13:28'02.419
14	26.241	16.658	31.481	32.835	1'47.215	233,4	13:29'49.634
15	26.246	15.792	31.394	2'54.034	4'07.466P	237,4	13:33'57.100
16	32.343	15.943	31.454	32.530	1'52.270P	234,9	13:35'49.370
17	25.918	15.554	30.985	32.320	1'44.777	237,9	13:37'34.147
18	26.306	15.732	30.999	32.431	1'45.468	237,4	13:39'19.615
19	25.797	15.599	30.884	32.163	1'44.443	239,0	13:41'04.058
20	25.798	15.542	30.906	32.200	1'44.446	239,5	13:42'48.504
21	25.783	15.578	30.719	32.043	1'44.123	241,6	13:44'32.627
22	25.594	15.536	30.880	32.176	1'44.186	242,1	13:46'16.813

27/10/2023 P = Pits In/Dut - C = Lap Time Cancelled

6° 61 C. ONCU [1'44.232]							
Lap	Seg1	Seg2	Seg3	Seg4	Lap Time	km/h	Local Time
1							13:02'41.803
2	36.913	17.906	35.471	36.080	2'06.370CP	233,4	13:04'48.173
3	29.665	17.116	33.596	34.945	1'55.322	235,4	13:06'43.495
4	28.173	16.604	32.399	34.036	1'51.212	235,4	13:08'34.707
5	27.133	16.310	31.842	33.635	1'48.920	234,4	13:10'23.627
6	30.834	16.777	33.869	35.009	1'56.489	234,4	13:12'20.116

These data/results cannot be reproduced, stored and/or transmitted in whole or in part by any manner of electronic, mechanical, photocopying, recording, broadcasting or otherwise now known or herein after developed without the previous express consent by the copyright owner, except for reproduction in daily press and regular printed publications on sale to the public within 60 days of the event related to those data/results and always provided that copyright symbol appears together as follows below.

© DORNA WSBK ORGANIZATION Srl 2023



Jerez 4.423 m

Prometeon Spanish Round, 27 - 29 October 2023
Chronological Analysis Free Practice 2nd Session

2 / 6

7	27.272	16.164	32.428	33.876	1'49.740	236,4	13:14'09.856	10	27.071	16.041	32.681	33.631	1'49.424	232,9	13:19'02.747
8	26.935	15.842	31.291	33.621	1'47.689	236,9	13:15'57.545	11	26.752	15.862	32.681	34.598	1'49.893	242,1	13:20'52.640
9	26.916	15.904	31.195	33.481	1'47.496	235,4	13:17'45.041	12	26.661	15.660	31.980	32.971	1'47.272	243,2	13:22'39.912
10	26.642	15.790	31.165	33.188	1'46.785	237,9	13:19'31.826	13	26.531	15.664	31.883	32.848	1'46.926	239,5	13:24'26.838
11	27.992	16.231	34.106	11'39.058	12'57.387P	236,9	13:32'29.213	14	27.366	16.647	32.980	4'46.170	6'03.163P	211,8	13:30'30.001
12	34.421	16.548	31.920	33.093	1'55.982P	232,9	13:34'25.195	15	34.602	15.839	32.056	33.718	1'56.215P	240,0	13:32'26.216
13	26.117	15.751	30.854	32.583	1'45.305	236,4	13:36'10.500	16	26.018	15.605	31.172	32.716	1'45.511	240,0	13:34'11.727
14	25.809	15.559	30.902	32.229	1'44.499	237,4	13:37'54.999	17	28.483	16.895	31.899	33.180	1'50.457	195,7	13:36'02.184
15	25.702	15.597	30.879	32.194	1'44.372	239,0	13:39'39.371	18	25.975	15.510	31.029	32.473	1'44.987	241,6	13:37'47.171
16	28.017	16.070	32.335	33.143	1'49.565	234,4	13:41'28.936	19	25.758	15.697	30.948	32.499	1'44.902	245,3	13:39'32.073
17	25.718	15.567	35.468	32.094	1'48.847	239,0	13:43'17.783	20	29.910	16.012	31.815	33.211	1'50.948	242,6	13:41'23.021
18	25.687	15.648	30.799	32.098	1'44.232	239,0	13:45'02.015	21	26.032	15.530	31.123	32.284	1'44.969	242,1	13:43'07.990
								22	25.828	15.503	31.148	32.237	1'44.716	241,6	13:44'52.706
								23	25.625	15.645	31.127	32.312	1'44.709	240,5	13:46'37.415

7° 64 F. CARICASULO [1'44.465]

Lap	Seg.1	Seg.2	Seg.3	Seg.4	Lap Time	km/h	Local Time
1							13:01'26.744
2	36.931	17.700	34.358	35.830	2'04.819P	230,9	13:03'31.563
3	29.184	16.659	33.417	36.201	1'55.461C	239,5	13:05'27.024
4	28.220	16.435	33.263	34.019	1'51.937	236,9	13:07'18.961
5	27.397	16.097	32.661	33.955	1'50.110	239,5	13:09'09.071
6	27.485	17.000	32.204	33.589	1'50.278	232,9	13:10'59.349
7	27.266	16.032	31.652	33.371	1'48.321	240,0	13:12'47.670
8	26.998	15.960	32.280	33.831	1'49.069	239,0	13:14'36.739
9	26.826	15.847	31.736	35.679	1'50.088	239,5	13:16'26.827
10	26.846	15.877	31.755	33.323	1'47.801	239,0	13:18'14.628
11	26.517	15.851	31.446	32.979	1'46.793	240,0	13:20'01.421
12	26.449	15.791	31.402	32.947	1'46.589	241,1	13:21'48.010
13	26.207	15.742	31.363	32.889	1'46.201	241,6	13:23'34.211
14	27.575	15.931	31.381	33.213	1'48.100	239,5	13:25'22.311
15	26.220	15.712	31.117	32.783	1'45.832	239,5	13:27'08.143
16	26.100	15.898	31.239	4'42.819	5'56.056P	239,5	13:33'04.199
17	34.526	15.799	31.235	32.722	1'54.282P	239,5	13:34'58.481
18	25.944	15.659	31.038	32.399	1'45.040	239,5	13:36'43.521
19	25.791	15.614	30.927	32.288	1'44.620	240,5	13:38'28.141
20	25.918	15.659	30.717	32.260	1'44.554	241,1	13:40'12.695
21	25.755	15.608	30.661	32.441	1'44.465	241,1	13:41'57.160
22	25.900	15.552	30.861	32.261	1'44.574	244,3	13:43'41.734
23	25.755	15.558	32.264	32.427	1'46.004	245,3	13:45'27.738

10° 9 J. NAVARRO [1'44.733]

Lap	Seg.1	Seg.2	Seg.3	Seg.4	Lap Time	km/h	Local Time
1							13:01'57.843
2	36.956	17.596	36.292	37.264	2'08.108P	234,4	13:04'05.951
3	31.669	16.767	33.423	35.460	1'57.319	239,5	13:06'03.270
4	28.192	16.849	32.757	34.749	1'52.547	236,4	13:07'55.817
5	27.876	16.386	32.587	34.478	1'51.327	238,4	13:09'47.144
6	32.961	16.557	32.629	34.318	1'56.465	233,9	13:11'43.609
7	27.353	16.022	31.881	33.679	1'48.935	240,0	13:13'32.544
8	27.224	15.993	31.808	33.455	1'48.480	240,5	13:15'21.024
9	27.155	16.083	35.551	5'42.643	7'01.432P	243,7	13:22'22.456
10	33.243	16.242	31.982	33.432	1'54.899P	238,4	13:24'17.355
11	27.182	15.985	31.830	33.323	1'48.320	239,5	13:26'05.675
12	26.702	15.910	31.456	32.962	1'47.030	237,9	13:27'52.705
13	26.592	15.875	32.622	33.146	1'48.235	237,9	13:29'40.940
14	26.557	15.887	32.019	4'42.380	5'56.843P	239,5	13:35'37.783
15	32.961	16.020	31.674	32.873	1'53.528P	238,4	13:37'31.311
16	26.114	15.725	31.304	32.614	1'45.757	239,5	13:39'17.068
17	25.910	15.650	31.160	32.456	1'45.176	240,0	13:41'02.244
18	25.837	15.573	31.013	32.310	1'44.733	240,5	13:42'46.977
19	25.938	15.656	30.896	32.355	1'44.845	240,5	13:44'31.822
20	25.883	15.678	31.060	32.294	1'44.915	240,0	13:46'16.737

8° 20 M. VAN DER VOORT [1'44.645]

Lap	Seg.1	Seg.2	Seg.3	Seg.4	Lap Time	km/h	Local Time
1							13:00'41.231
2	34.802	17.268	33.058	34.508	1'59.636P	234,9	13:02'40.867
3	29.732	17.276	32.632	34.282	1'53.922	237,9	13:04'34.789
4	28.321	16.548	32.510	33.459	1'50.838	236,9	13:06'25.627
5	27.749	16.172	32.019	33.229	1'49.169	239,5	13:08'14.796
6	27.229	16.135	31.980	29'01.768	30'17.112P	237,9	13:38'31.908
7	33.836	16.204	32.182	32.616	1'54.838P	236,4	13:40'26.746
8	26.275	15.721	31.077	32.135	1'45.208	240,0	13:42'11.954
9	26.027	15.728	31.180	32.213	1'45.148	239,5	13:43'57.102
10	25.862	15.732	31.023	32.028	1'44.645	239,0	13:45'41.747

11° 40 S. CORSI [1'44.786]

Lap	Seg.1	Seg.2	Seg.3	Seg.4	Lap Time	km/h	Local Time
1							13:04'49.929
2	35.044	17.742	34.721	36.482	2'03.989P	231,4	13:06'53.918
3	28.299	17.102	33.016	35.314	1'53.731	230,9	13:08'47.649
4	27.132	16.614	32.477	34.786	1'51.009	232,4	13:10'38.658
5	27.127	16.348	32.582	34.121	1'50.178	233,9	13:12'28.836
6	26.904	16.308	32.228	34.056	1'49.496	234,9	13:14'18.332
7	26.796	16.086	31.912	33.516	1'48.310	234,4	13:16'06.642
8	27.001	16.197	32.009	34.367	1'49.574	235,4	13:17'56.216
9	26.741	15.915	31.788	33.284	1'47.728	236,9	13:19'43.944
10	29.142	16.749	31.772	33.300	1'50.963	240,0	13:21'34.907
11	27.192	16.281	32.651	10'04.127	11'20.251P	234,9	13:32'55.158
12	30.870	16.075	31.644	32.899	1'51.488P	234,9	13:34'46.646
13	26.338	15.827	31.449	32.674	1'46.288	236,9	13:36'32.934
14	26.437	16.214	31.705	32.781	1'47.137	232,9	13:38'20.071
15	26.126	15.777	31.388	32.598	1'45.889	236,9	13:40'05.960
16	26.468	16.229	34.847	32.570	1'50.114	231,9	13:41'56.074
17	25.972	15.642	31.111	32.246	1'44.971	240,5	13:43'41.045
18	25.956	15.576	31.040	32.214	1'44.786	241,6	13:45'25.831

9° 54 B. SOFUOGLU [1'44.709]

Lap	Seg.1	Seg.2	Seg.3	Seg.4	Lap Time	km/h	Local Time
1							13:02'06.926
2	36.649	16.881	34.853	35.975	2'04.358P	242,6	13:04'11.284
3	29.109	16.572	33.522	34.964	1'54.167	243,2	13:06'05.451
4	28.489	16.256	33.174	34.203	1'52.122	243,2	13:07'57.573
5	27.675	16.153	32.826	34.241	1'50.895	243,2	13:09'48.468
6	27.638	16.135	32.658	33.764	1'50.195	240,0	13:11'38.663
7	27.546	16.073	32.444	33.752	1'49.815	240,0	13:13'28.478
8	27.488	16.013	32.338	33.704	1'49.543	239,0	13:15'18.021
9	27.456	16.057	36.896	34.893	1'55.302	239,0	13:17'13.323

12° 48 L. DALLA PORTA [1'44.814]

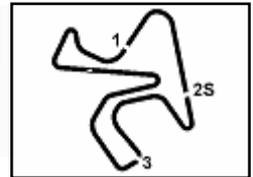
Lap	Seg.1	Seg.2	Seg.3	Seg.4	Lap Time	km/h	Local Time
1							13:04'53.656
2	37.951	17.949	35.907	35.596	2'07.403P	236,4	13:07'01.059

27/10/2023 P = Pits In/Dut - C = Lap Time Cancelled

These data/results cannot be reproduced, stored and/or transmitted in whole or in part by any manner of electronic, mechanical, photocopying, recording, broadcasting or otherwise now known or herein after developed without the previous express consent by the copyright owner, except for reproduction in daily press and regular printed publications on sale to the public within 60 days of the event related to those data/results and always provided that copyright symbol appears together as follows below.

© DORNA WSBK ORGANIZATION Srl 2023





Prometeon Spanish Round, 27 - 29 October 2023
Chronological Analysis Free Practice 2nd Session

3	29.400	16.943	33.923	35.593	1'55.859	238,4	13:08'56.918
4	28.279	16.902	33.404	34.359	1'52.944	237,4	13:10'49.862
5	27.917	16.289	33.408	33.995	1'51.609	240,0	13:12'41.471
6	27.780	16.162	32.751	33.791	1'50.484	239,0	13:14'31.955
7	27.780	16.075	32.382	33.470	1'49.707	239,0	13:16'21.662
8	27.697	16.162	32.085	33.367	1'49.311	238,4	13:18'10.973
9	27.246	15.811	31.849	33.218	1'48.124	242,1	13:19'59.097
10	26.835	15.847	31.718	33.121	1'47.521	241,6	13:21'46.618
11	26.658	15.937	31.761	32.958	1'47.314	240,5	13:23'33.932
12	31.124	16.332	33.605	8'27.673	9'48.734P	240,5	13:33'22.666
13	34.989	16.158	32.205	33.032	1'56.384P	239,0	13:35'19.050
14	26.387	15.728	31.488	32.541	1'46.144	241,1	13:37'05.194
15	26.196	15.658	31.320	32.502	1'45.676	242,1	13:38'50.870
16	29.735	15.776	31.744	32.858	1'50.113	242,6	13:40'40.983
17	26.045	15.595	31.091	32.329	1'45.056	242,1	13:42'26.039
18	25.997	15.635	30.973	32.205	1'44.814	243,2	13:44'10.853
19	25.995	15.958	35.649	33.346	1'50.948	243,2	13:46'01.801

15°		29 N. SPINELLI [1'45.539]					
Lap	Seg.1	Seg.2	Seg.3	Seg.4	Lap Time	km/h	Local Time
1							13:02'14.186
2	34.612	16.625	33.712	34.659	1'59.608P	236,9	13:04'13.794
3	28.136	16.312	33.280	34.730	1'52.458	240,0	13:06'06.252
4	27.961	16.235	32.654	33.847	1'50.697	241,6	13:07'56.949
5	27.297	16.073	32.569	34.998	1'50.937	243,2	13:09'47.886
6	27.050	16.199	32.181	35.320	1'50.750	234,9	13:11'38.636
7	27.739	16.448	33.548	33.880	1'51.615	223,4	13:13'30.251
8	26.947	15.932	31.669	33.731	1'48.279	239,5	13:15'18.530
9	27.092	16.059	31.912	33.698	1'48.761	241,1	13:17'07.291
10	27.539	16.549	34.264	5'57.688	7'16.040P	230,0	13:24'23.331
11	33.671	16.277	32.441	33.989	1'56.378P	237,4	13:26'19.709
12	26.867	16.036	31.688	33.244	1'47.835	236,9	13:28'07.544
13	26.916	15.988	31.668	33.102	1'47.674	236,4	13:29'55.218
14	28.676	17.852	35.196	5'23.006	6'44.730P	218,6	13:36'39.948
15	36.068	16.126	31.855	33.441	1'57.490P	236,4	13:38'37.438
16	26.462	17.102	33.440	34.495	1'51.499	202,9	13:40'28.937
17	26.336	15.773	31.223	32.656	1'45.988	239,5	13:42'14.925
18	26.328	15.735	31.099	32.627	1'45.789	239,5	13:44'00.714
19	26.270	15.623	31.175	32.471	1'45.539	237,9	13:45'46.253

13°		99 A. HUERTAS [1'44.878]					
Lap	Seg.1	Seg.2	Seg.3	Seg.4	Lap Time	km/h	Local Time
1							13:00'20.978
2	33.229	16.719	33.558	34.354	1'57.860P	236,4	13:02'18.838
3	27.397	15.963	32.370	33.063	1'48.793	244,8	13:04'07.631
4	27.768	15.773	31.981	32.984	1'48.506	241,6	13:05'56.137
5	26.724	15.813	31.813	32.818	1'47.168	237,4	13:07'43.305
6	26.690	15.657	31.677	32.755	1'46.779	239,0	13:09'30.084
7	26.398	15.704	31.711	32.538	1'46.351	241,6	13:11'16.435
8	26.467	15.644	31.761	32.576	1'46.448	241,6	13:13'02.883
9	26.448	15.635	31.874	33.424	1'47.381	240,0	13:14'50.264
10	26.613	15.890	31.398	32.690	1'46.591	242,6	13:16'36.855
11	26.421	15.629	31.615	32.539	1'46.204	239,0	13:18'23.059
12	26.270	15.677	31.387	32.417	1'45.751	241,1	13:20'08.810
13	26.238	15.623	33.315	33.623	1'48.799	241,6	13:21'57.609
14	26.404	15.781	31.871	9'40.533	10'54.589P	240,0	13:32'52.198
15	32.627	15.985	31.623	32.670	1'52.905P	236,4	13:34'45.103
16	26.186	15.661	31.045	32.296	1'45.188	239,0	13:36'30.291
17	26.090	15.504	31.139	32.879	1'45.612	240,5	13:38'15.903
18	26.189	15.683	31.159	32.604	1'45.635	240,0	13:40'01.538
19	26.254	15.815	30.956	32.454	1'45.479	239,5	13:41'47.017
20	27.134	17.947	34.426	33.898	1'53.405	198,1	13:43'40.422
21	25.930	15.570	31.005	32.373	1'44.878	242,6	13:45'25.300

16°		66 N. TUULI [1'45.615]					
Lap	Seg.1	Seg.2	Seg.3	Seg.4	Lap Time	km/h	Local Time
1							13:00'55.690
2	37.179	18.708	36.450	36.876	2'09.213P	231,9	13:03'04.903
3	30.703	17.780	34.746	36.041	1'59.270C	233,9	13:05'04.173
4	29.060	17.338	34.044	34.933	1'55.375	236,9	13:06'59.548
5	28.472	17.017	33.034	34.247	1'52.770	235,4	13:08'52.318
6	27.623	16.638	32.672	33.616	1'50.549	233,9	13:10'42.867
7	28.212	16.326	32.681	34.015	1'51.234	235,9	13:12'34.101
8	27.051	16.158	32.248	33.531	1'48.988	236,9	13:14'23.089
9	27.028	16.083	31.945	33.066	1'48.122	236,9	13:16'11.211
10	26.739	16.048	31.914	33.131	1'47.832	236,4	13:17'59.043
11	26.877	15.961	31.714	33.265	1'47.817	237,4	13:19'46.860
12	26.673	15.944	31.583	32.986	1'47.186	237,9	13:21'34.046
13	28.603	16.190	32.948	9'44.220	11'01.961P	238,4	13:32'36.007
14	31.841	16.175	32.300	33.149	1'53.465P	235,4	13:34'29.472
15	26.483	15.997	31.753	32.702	1'46.935	235,9	13:36'16.407
16	26.297	15.771	31.421	32.996	1'46.485	237,9	13:38'02.892
17	25.997	15.743	31.338	32.537	1'45.615	237,4	13:39'48.507

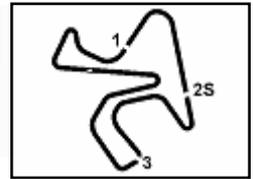
14°		3 R. DE ROSA [1'44.986]					
Lap	Seg.1	Seg.2	Seg.3	Seg.4	Lap Time	km/h	Local Time
1							13:01'36.854
2	36.018	17.976	35.164	36.836	2'05.994P	233,9	13:03'42.848
3	29.653	17.441	33.536	35.734	1'56.364	235,4	13:05'39.212
4	28.236	16.842	33.214	34.388	1'52.680	236,4	13:07'31.892
5	27.292	16.322	32.618	34.036	1'50.268	237,4	13:09'22.160
6	26.994	16.178	32.187	33.982	1'49.341	236,9	13:11'11.501
7	27.346	16.074	32.461	33.567	1'49.448	239,0	13:13'00.949
8	26.555	15.854	31.630	33.085	1'47.124	239,0	13:14'48.073
9	26.527	15.907	31.731	33.258	1'47.423	240,0	13:16'35.496
10	26.359	15.839	31.502	32.917	1'46.617	240,0	13:18'22.113
11	27.927	15.762	31.768	32.929	1'48.386	241,6	13:20'10.499
12	26.284	15.636	31.506	32.615	1'46.041	241,1	13:21'56.540
13	29.233	16.948	34.545	11'29.159	12'49.885P	225,3	13:34'46.425
14	32.501	16.013	31.965	32.585	1'53.064P	235,9	13:36'39.489
15	26.031	15.701	31.197	32.277	1'45.206	239,5	13:38'24.695
16	25.958	15.650	31.168	32.210	1'44.986	240,0	13:40'09.681
17	25.978	15.685	31.404	32.243	1'45.310	240,5	13:41'54.991
18	25.988	15.618	31.117	32.311	1'45.034	240,5	13:43'40.025
19	25.932	15.693	31.088	32.297	1'45.010	240,5	13:45'25.035

17°		28 G. VAN STRAALLEN [1'45.638]					
Lap	Seg.1	Seg.2	Seg.3	Seg.4	Lap Time	km/h	Local Time
1							13:00'20.376
2	35.832	18.215	35.974	36.963	2'06.984P	232,4	13:02'27.360
3	30.601	17.326	34.646	35.936	1'58.509	236,4	13:04'25.869
4	28.916	16.637	32.837	35.439	1'53.829	236,9	13:06'19.698
5	28.610	16.467	32.830	35.079	1'52.986	236,9	13:08'12.684
6	28.415	16.468	32.865	34.208	1'51.956	238,4	13:10'04.640
7	28.065	16.253	32.265	34.339	1'50.922	237,4	13:11'55.562
8	28.216	16.311	32.770	4'27.411	5'44.708P	236,9	13:17'40.270
9	36.803	16.058	33.075	33.817	1'59.753P	239,0	13:19'40.023
10	27.431	16.028	32.105	33.386	1'48.950	239,0	13:21'28.973
11	27.056	16.105	31.850	33.479	1'48.490	237,9	13:23'17.463
12	26.819	15.924	31.623	33.204	1'47.570	240,0	13:25'05.033
13	26.668	15.896	31.729	33.344	1'47.637	237,9	13:26'52.670
14	26.588	15.918	31.654	33.096	1'47.256	238,4	13:28'39.926
15	26.807	16.278	32.398	4'59.020	6'14.503P	237,9	13:34'54.429
16	32.095	16.029	31.840	33.046	1'53.010P	237,9	13:36'47.439
17	27.256	15.865	31.613	32.671	1'47.405	237,9	13:38'34.844
18	26.142	15.662	31.383	32.451	1'45.638	240,0	13:40'20.482

27/10/2023 P = Pits In/Out - C = Lap Time Cancelled

These data/results cannot be reproduced, stored and/or transmitted in whole or in part by any manner of electronic, mechanical, photocopying, recording, broadcasting or otherwise now known or herein after developed without the previous express consent by the copyright owner, except for reproduction in daily press and regular printed publications on sale to the public within 60 days of the event related to those data/results and always provided that copyright symbol appears together as follows below.

© DORNA WSBK ORGANIZATION Srl 2023



Jerez 4.423 m

Prometeon Spanish Round, 27 - 29 October 2023
Chronological Analysis Free Practice 2nd Session

4 / 6

19	26.219	15.799	31.416	32.605	1'46.039	236,9	13:42'06.521
20	26.205	15.735	31.570	33.011	1'46.521	237,9	13:43'53.042
21	26.149	15.820	31.501	32.738	1'46.208	239,5	13:45'39.250

14	26.147	15.923	31.495	32.768	1'46.333	234,4	13:37'01.528
15	26.217	15.817	31.521	32.881	1'46.436	235,9	13:38'47.964
16	34.099	16.187	31.846	32.891	1'55.023	236,9	13:40'42.987
17	26.156	15.816	31.167	32.770	1'45.909	236,9	13:42'28.896
18	26.010	15.779	31.243	32.891	1'45.923	237,4	13:44'14.819
19	29.431	17.211	34.495	33.444	1'54.581	211,0	13:46'09.400

18° 12 G. GIANNINI [1'45.716]							
Lap	Seg.1	Seg.2	Seg.3	Seg.4	Lap Time	km/h	Local Time
1							13:02'18.387
2	51.356	18.490	36.909	36.914	2'23.669P	221,7	13:04'42.056
3	30.717	17.005	34.942	35.685	1'58.349	230,0	13:06'40.405
4	28.751	17.043	35.072	34.001	1'54.867	230,5	13:08'35.272
5	27.465	16.396	32.744	33.931	1'50.536	232,4	13:10'25.808
6	27.840	16.495	33.908	34.268	1'52.511	230,9	13:12'18.319
7	27.062	16.125	32.212	33.699	1'49.098	233,4	13:14'07.417
8	29.943	16.173	32.087	33.238	1'51.441	232,9	13:15'58.858
9	26.790	16.079	31.777	33.686	1'48.332	233,9	13:17'47.190
10	27.769	15.980	32.697	13'08.160	1'424.606P	237,4	13:32'11.796
11	38.086	16.487	33.103	33.080	2'00.756P	231,4	13:34'12.552
12	26.318	15.863	31.343	32.911	1'46.435	234,4	13:35'58.987
13	26.944	15.811	31.703	33.034	1'47.492	235,9	13:37'46.479
14	26.209	15.927	31.416	32.619	1'46.171	235,9	13:39'32.650
15	26.095	15.861	31.243	32.517	1'45.716	236,9	13:41'18.366
16	27.724	16.377	34.006	32.772	1'50.879	230,0	13:43'09.245
17	26.166	15.800	31.525	33.984	1'47.475	238,4	13:44'56.720
18	26.160	15.873	31.486	33.476	1'46.995	234,4	13:46'43.715

21° 21 F. FULIGNI [1'45.919]							
Lap	Seg.1	Seg.2	Seg.3	Seg.4	Lap Time	km/h	Local Time
1							13:00'58.218
2	40.838	18.966	36.369	37.140	2'13.313P	230,9	13:03'11.531
3	29.777	17.365	34.590	36.345	1'58.077C	234,9	13:05'09.608
4	28.541	16.864	33.518	35.084	1'54.007	237,9	13:07'03.615
5	28.278	16.639	33.232	35.196	1'53.345	237,4	13:08'56.960
6	28.504	16.482	33.078	34.779	1'52.843	236,4	13:10'49.803
7	27.758	16.485	35.572	9'54.726	1'114.541P	236,4	13:22'04.344
8	40.212	16.329	33.478	34.065	2'04.084P	236,9	13:27'08.428
9	27.374	16.138	32.716	33.369	1'49.597	237,4	13:25'58.025
10	26.741	16.042	32.328	33.270	1'48.381	237,9	13:27'46.406
11	26.450	16.201	31.989	6'10.210	7'24.850P	234,9	13:35'11.256
12	40.812	16.140	31.956	32.817	2'01.725P	236,9	13:37'12.981
13	26.224	15.788	31.567	33.206	1'46.785	240,5	13:38'59.766
14	26.428	15.777	31.660	32.818	1'46.683	241,1	13:40'46.449
15	26.208	15.753	31.493	32.712	1'46.166	241,1	13:42'32.615
16	27.616	16.029	31.876	32.791	1'48.312	237,4	13:44'20.927
17	26.059	15.787	31.553	32.520	1'45.919	239,0	13:46'06.846

19° 72 Y. RUIZ [1'45.868]							
Lap	Seg.1	Seg.2	Seg.3	Seg.4	Lap Time	km/h	Local Time
1							13:01'27.056
2	36.251	17.492	34.304	35.817	2'03.864P	231,4	13:03'30.920
3	29.503	16.759	32.852	34.948	1'54.062C	235,4	13:05'24.982
4	29.194	16.650	33.984	35.594	1'55.422	230,5	13:07'20.404
5	28.436	16.313	32.611	34.817	1'52.177	234,9	13:09'12.581
6	27.860	16.265	32.022	34.639	1'50.786	235,4	13:11'03.367
7	27.503	16.231	32.068	34.173	1'49.975	234,4	13:12'53.342
8	27.503	16.333	32.100	34.513	1'50.449	232,9	13:14'43.791
9	29.840	16.308	37.286	8'34.815	9'58.249P	234,4	13:24'42.040
10	34.169	16.187	31.955	34.121	1'56.432P	234,4	13:26'38.472
11	27.113	16.140	31.472	33.634	1'48.359	235,4	13:28'26.831
12	26.785	15.883	31.450	33.644	1'47.762	235,9	13:30'14.593
13	26.909	15.931	31.314	33.540	1'47.694	235,4	13:32'02.287
14	26.867	15.884	31.310	33.453	1'47.514	235,4	13:33'49.801
15	26.770	15.981	31.409	1'43.333	2'57.493P	234,9	13:36'47.294
16	35.842	16.164	32.473	33.443	1'57.922P	234,9	13:38'45.216
17	26.902	15.891	31.351	33.020	1'47.164	236,9	13:40'32.380
18	26.742	15.836	31.132	32.769	1'46.479	236,9	13:42'18.859
19	26.651	15.939	30.953	32.686	1'46.229	235,9	13:44'05.088
20	26.440	15.846	30.949	32.633	1'45.868	235,9	13:45'50.956

22° 51 A. SARMOON [1'45.970]							
Lap	Seg.1	Seg.2	Seg.3	Seg.4	Lap Time	km/h	Local Time
1							13:00'04.221
2	36.971	18.285	36.270	36.842	2'08.368P	234,4	13:02'12.589
3	28.764	16.976	33.951	35.297	1'54.988	236,4	13:04'07.577
4	28.415	16.480	32.936	34.879	1'52.710	238,4	13:06'00.287
5	27.633	16.405	33.567	34.580	1'52.185	235,4	13:07'52.472
6	29.063	16.618	36.409	34.644	1'56.734	231,9	13:09'49.206
7	27.298	16.285	32.490	33.911	1'49.984	236,9	13:11'39.190
8	27.614	15.975	32.442	33.930	1'49.961	239,5	13:13'29.151
9	27.418	15.945	32.533	34.094	1'49.990	236,9	13:15'19.141
10	26.997	15.987	32.179	33.870	1'49.033	238,4	13:17'08.174
11	27.345	16.402	34.676	11'02.922	12'21.395P	236,9	13:29'29.569
12	35.024	16.706	34.986	33.816	2'00.532P	230,0	13:31'30.101
13	26.657	15.813	31.713	32.850	1'47.033	235,4	13:33'17.134
14	26.463	16.000	32.004	34.107	1'48.574	234,4	13:35'05.708
15	26.851	15.956	31.458	33.176	1'47.441	235,9	13:36'53.149
16	31.767	16.397	33.096	37.319	1'58.579	233,4	13:38'51.728
17	27.438	16.309	35.294	37.313	1'56.354	232,9	13:40'48.082
18	26.347	15.793	31.522	32.837	1'46.499	238,4	13:42'34.581
19	26.337	16.140	33.682	34.056	1'50.215	237,9	13:44'24.796
20	26.314	15.827	31.303	32.526	1'45.970	236,4	13:46'10.766

20° 6 E. PUSCEDDU [1'45.909]							
Lap	Seg.1	Seg.2	Seg.3	Seg.4	Lap Time	km/h	Local Time
1							13:02'08.567
2					1'56.009		13:04'04.576
3					1'52.363		13:05'56.939
4					4'11.771P		13:10'08.710
5	35.922	16.830	33.488	35.157	2'01.397P	232,4	13:12'10.107
6	27.878	16.219	32.369	34.389	1'50.855	232,9	13:14'00.962
7	27.412	16.134	32.210	33.865	1'49.621	232,9	13:15'50.583
8	27.111	16.118	32.033	33.851	1'49.113	232,9	13:17'39.696
9	26.907	15.970	31.867	33.694	1'48.438	234,9	13:19'28.134
10	28.847	17.312	35.072	33.852	1'55.083	206,7	13:21'23.217
11	26.965	16.015	32.575	8'44.827	10'00.382P	234,9	13:31'23.599
12	38.166	18.455	33.919	34.061	2'04.601P	220,3	13:33'28.200
13	26.566	15.879	31.681	32.869	1'46.995	233,4	13:35'15.195

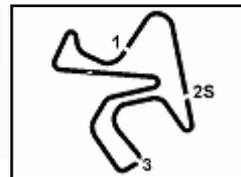
23° 95 T. MACKENZIE [1'46.123]							
Lap	Seg.1	Seg.2	Seg.3	Seg.4	Lap Time	km/h	Local Time
1							13:00'56.334
2	36.670	18.265	35.671	36.486	2'07.092P	227,6	13:03'03.426
3	30.415	17.157	33.757	35.707	1'57.036C	234,9	13:05'00.462
4	30.087	17.182	34.543	34.867	1'56.679	230,9	13:06'57.141
5	28.689	17.095	33.044	34.392	1'53.220	229,0	13:08'50.361
6	27.675	16.712	32.615	34.220	1'51.222	233,4	13:10'41.583
7	27.385	16.270	32.362	33.714	1'49.731	233,4	13:12'31.314
8	27.221	16.009	32.374	33.846	1'49.450	234,9	13:14'20.764
9	26.928	15.980	32.159	33.257	1'48.324	235,4	13:16'09.088
10	30.627	17.021	33.341	10'08.102	11'29.091P	226,7	13:27'38.179
11	37.533	19.343	33.243	33.147	2'03.266P	182,4	13:29'41.445

27/10/2023

P = Pits In/Out - C = Lap Time Cancelled

These data/results cannot be reproduced, stored and/or transmitted in whole or in part by any manner of electronic, mechanical, photocopying, recording, broadcasting or otherwise now known or herein after developed without the previous express consent by the copyright owner, except for reproduction in daily press and regular printed publications on sale to the public within 60 days of the event related to those data/results and always provided that copyright symbol appears together as follows below.

© DORNA WSBK ORGANIZATION Srl 2023



Jerez 4.423 m

Prometeon Spanish Round, 27 - 29 October 2023
Chronological Analysis Free Practice 2nd Session

5 / 6

12	26.373	15.919	31.897	33.253	1'47.442	235,4	13:31'28.887	9	35.164	16.673	32.479	33.582	1'57.898P	224,4	13:28'08.767
13	26.207	15.854	31.689	32.688	1'46.438	235,4	13:33'15.325	10	27.209	16.048	31.989	33.513	1'48.759	228,5	13:29'57.526
14	26.435	15.680	31.460	32.617	1'46.192	236,4	13:35'01.517	11	27.025	16.250	31.817	33.580	1'48.672	226,2	13:31'46.198
15	26.069	15.659	31.465	32.930	1'46.123	236,9	13:36'47.640	12	26.864	16.159	31.798	33.360	1'48.181	226,7	13:33'34.379
16	26.315	15.734	31.368	32.772	1'46.189	236,4	13:38'33.829	13	26.776	16.010	32.401	33.643	1'48.830	229,0	13:35'23.209
17	26.201	15.729	31.480	32.720	1'46.130	236,9	13:40'19.959	14	26.598	16.120	32.019	33.201	1'47.938	228,1	13:37'11.147

24° 35 L. TACCINI [1'46.337]

Lap	Seg1	Seg2	Seg3	Seg4	Lap Time	km/h	Local Time
1							13:00'08.856
2	36.330	19.323	37.058	37.735	2'10.446P	227,1	13:02'19.302
3	28.593	17.108	33.986	35.225	1'54.912	235,9	13:04'14.214
4	27.981	16.293	33.342	35.663	1'53.279	241,1	13:06'07.493
5	28.053	16.267	32.626	34.891	1'51.837	236,4	13:07'59.330
6	27.276	16.274	32.423	34.717	1'50.690	239,5	13:09'50.020
7	27.401	16.278	32.546	34.389	1'50.614	235,9	13:11'40.634
8	28.474	16.367	32.352	34.500	1'51.693	236,9	13:13'32.327
9	27.644	16.247	32.397	14'02.899	15'19.187P	238,4	13:28'51.514
10	36.847	16.947	32.927	34.199	2'00.920P	232,9	13:30'52.434
11	27.129	16.601	32.440	33.638	1'49.808	233,9	13:32'42.242
12	26.836	16.070	32.097	33.160	1'48.163	235,4	13:34'30.405
13	26.401	15.860	31.827	33.101	1'47.189	236,9	13:36'17.594
14	26.418	15.901	31.902	33.213	1'47.434	234,9	13:38'05.028
15	26.552	15.923	32.006	33.330	1'47.811	237,4	13:39'52.839
16	26.796	16.119	31.593	33.083	1'47.591	237,9	13:41'40.430
17	26.424	15.923	31.645	33.035	1'47.027	237,4	13:43'27.457
18	26.191	15.743	31.554	32.849	1'46.337	238,4	13:45'13.794

27° 24 A. WONGTHANON [1'46.964]

Lap	Seg1	Seg2	Seg3	Seg4	Lap Time	km/h	Local Time
1							13:00'08.635
2	34.006	17.428	36.418	37.097	2'04.949P	238,4	13:02'13.584
3	29.010	16.670	33.349	34.810	1'53.839	239,0	13:04'07.423
4	29.039	16.454	32.848	37.915	1'56.256	241,1	13:06'03.679
5	27.877	16.868	32.765	34.832	1'52.342	234,4	13:07'56.021
6	27.799	16.367	32.908	34.189	1'51.263	239,0	13:09'47.284
7	30.554	16.471	32.543	34.047	1'53.615	240,5	13:11'40.899
8	27.324	16.006	32.738	34.094	1'50.162	242,1	13:13'31.061
9	27.178	16.196	32.070	33.750	1'49.194	237,9	13:15'20.255
10	27.613	16.293	33.773	37.342	1'55.021	237,4	13:17'15.276
11	27.082	16.408	32.977	10'58.433	12'14.900P	234,9	13:29'30.176
12	34.613	16.769	35.254	33.755	2'00.391P	233,9	13:31'30.567
13	26.843	15.857	31.489	32.775	1'46.964	236,4	13:33'17.531
14	26.620	15.769	31.895	32.989	1'47.273	238,4	13:35'04.804
15	28.802	15.898	31.893	33.017	1'49.610	237,9	13:36'54.414
16	30.014	16.355	34.567	34.812	1'55.748	235,9	13:38'50.162
17	30.866	15.957	32.150	37.432	1'56.405	238,4	13:40'46.567
18	27.074	15.804	31.502	32.679	1'47.059	240,0	13:42'33.626
19	29.117	16.008	39.891	35.071	2'00.087	236,9	13:44'33.713
20	26.282	15.912	31.959	33.148	1'47.301	239,0	13:46'21.014

25° 37 J. PEREZ GONZALEZ [1'46.583]

Lap	Seg1	Seg2	Seg3	Seg4	Lap Time	km/h	Local Time
1							13:00'03.647
2	37.313	18.269	37.617	37.004	2'10.203P	236,4	13:02'13.850
3	30.145	17.582	34.658	35.730	1'58.115	238,4	13:04'11.965
4	28.762	16.785	33.413	34.869	1'53.829	241,1	13:06'05.794
5	28.339	16.549	33.414	34.396	1'52.698	242,6	13:07'58.492
6	27.884	16.429	32.923	34.556	1'51.792	237,9	13:09'50.284
7	27.618	16.279	32.484	33.995	1'50.376	240,0	13:11'40.660
8	27.321	16.225	32.541	33.802	1'49.889	240,0	13:13'30.549
9	27.145	16.126	32.295	33.851	1'49.417	240,0	13:15'19.966
10	27.624	16.192	33.015	34.936	1'51.767	239,0	13:17'11.733
11	27.779	16.222	33.548	7'50.314	9'07.863P	236,9	13:26'19.596
12	36.528	16.655	33.443	34.316	2'00.942P	233,9	13:28'20.538
13	27.303	16.226	32.116	33.404	1'49.049	234,4	13:30'09.587
14	27.189	15.925	31.823	32.904	1'47.841	235,9	13:31'57.428
15	26.796	15.890	31.527	32.742	1'46.955	236,9	13:33'44.383
16	26.491	16.447	32.198	33.725	1'48.861	227,6	13:35'33.244
17	26.631	16.002	31.823	34.025	1'48.481	236,9	13:37'21.725
18	26.718	15.878	31.695	33.377	1'47.668	237,4	13:39'09.393
19	26.491	15.989	31.767	32.846	1'47.093	237,9	13:40'56.486
20	26.391	15.910	31.515	32.984	1'46.800	239,5	13:42'43.286
21	26.280	15.812	31.590	32.901	1'46.583	240,5	13:44'29.869
22	31.220	16.217	32.348	33.459	1'53.244	240,0	13:46'23.113

28° 32 O. BAYLISS [1'47.200]

Lap	Seg1	Seg2	Seg3	Seg4	Lap Time	km/h	Local Time
1							12:59'59.945
2	40.034	18.595	36.910	38.061	2'13.600P	231,4	13:02'13.545
3	30.283	17.365	34.574	36.317	1'58.539	239,5	13:04'12.084
4	28.979	16.834	34.236	35.612	1'55.661	240,5	13:06'07.745
5	28.049	16.702	33.869	35.043	1'53.663C	237,9	13:08'01.408
6	27.822	16.637	33.265	34.609	1'52.333	236,4	13:09'53.741
7	27.556	16.535	33.223	34.153	1'51.467	237,9	13:11'45.208
8	27.334	16.285	32.735	34.099	1'50.453	239,0	13:13'35.661
9	29.790	16.851	35.225	34.801	1'56.667	239,0	13:15'32.328
10	27.394	16.302	32.759	33.731	1'50.186	237,4	13:17'22.514
11	27.217	16.225	32.632	33.556	1'49.630	237,9	13:19'12.144
12	27.169	17.153	34.188	6'18.442	7'36.952P	228,1	13:26'49.096
13	33.416	16.267	32.983	34.363	1'57.029P	236,4	13:28'46.125
14	27.054	16.230	32.540	33.459	1'49.283	237,4	13:30'35.408
15	26.654	16.375	34.912	33.687	1'51.628	236,4	13:32'27.036
16	26.464	15.865	31.971	33.218	1'47.518	239,0	13:34'14.554
17	26.378	15.911	31.931	32.980	1'47.200	235,9	13:36'01.754
18	28.623	15.865	31.983	33.224	1'49.695	238,4	13:37'51.449
19	26.519	16.140	31.993	33.194	1'47.846	235,9	13:39'39.295
20	26.448	16.048	31.844	33.040	1'47.380	238,4	13:41'26.675
21	26.377	15.973	31.839	33.043	1'47.232	237,9	13:43'13.907
22	31.540	15.951	35.245	33.045	1'55.781	237,9	13:45'09.688

26° 75 M. PONS PAYERAS [1'46.803]

Lap	Seg1	Seg2	Seg3	Seg4	Lap Time	km/h	Local Time
1							13:00'28.409
2	35.693	17.990	35.084	36.203	2'04.970P	223,0	13:02'33.379
3	31.336	17.564	34.237	35.806	1'58.943	226,7	13:04'32.322
4	29.460	16.524	32.905	34.350	1'53.239	230,9	13:06'25.561
5	28.760	16.337	32.843	34.078	1'52.018	229,5	13:08'17.579
6	28.168	16.389	32.543	34.268	1'51.368	226,7	13:10'08.947
7	28.402	16.380	32.380	34.071	1'51.233	226,7	13:12'00.180
8	28.142	16.260	32.485	12'53.802	14'10.689P	226,7	13:26'10.869

29° 89 K. BIN PAWI [1'47.540]

Lap	Seg1	Seg2	Seg3	Seg4	Lap Time	km/h	Local Time
1							13:00'15.929

27/10/2023 P = Pits In/Out - C = Lap Time Cancelled

These data/results cannot be reproduced, stored and/or transmitted in whole or in part by any manner of electronic, mechanical, photocopying, recording, broadcasting or otherwise now known or herein after developed without the previous express consent by the copyright owner, except for reproduction in daily press and regular printed publications on sale to the public within 60 days of the event related to those data/results and always provided that copyright symbol appears together as follows below.

© DORNA WSBK ORGANIZATION Srl 2023





Jerez 4.423 m

6 / 6

Prometeon Spanish Round, 27 - 29 October 2023
Chronological Analysis Free Practice 2nd Session

2	41.845	17.707	38.818	37.020	2'15.390P	230,5	13:02'31.319
3	32.827	17.401	37.843	36.118	2'04.189	235,4	13:04'35.508
4	28.957	16.556	33.937	35.685	1'55.135	239,0	13:06'30.643
5	28.876	16.624	33.627	35.042	1'54.169	235,9	13:08'24.812
6	28.334	16.601	33.283	35.137	1'53.355	236,9	13:10'18.167
7	29.493	16.327	34.488	34.759	1'55.067	233,9	13:12'13.234
8	27.777	16.206	32.991	34.332	1'51.306	237,4	13:14'04.540
9	28.803	16.785	34.054	8'48.542	10'08.184P	231,4	13:24'12.724
10	36.834	19.911	35.276	35.610	2'07.631P	175,7	13:26'20.355
11	27.601	16.041	32.765	34.224	1'50.631	236,4	13:28'10.986
12	27.049	16.060	32.520	34.020	1'49.649	236,9	13:30'00.635
13	26.836	16.074	32.507	33.801	1'49.218	236,4	13:31'49.853
14	26.753	16.130	32.397	33.582	1'48.862	235,9	13:33'38.715
15	28.133	16.353	33.329	3'29.543	4'47.358P	234,4	13:38'26.073
16	37.374	18.420	37.857	34.180	2'07.831P	150,5	13:40'33.904
17	26.822	15.853	31.878	33.320	1'47.873	237,9	13:42'21.777
18	27.118	15.907	31.978	33.352	1'48.355	238,4	13:44'10.132
19	26.579	15.919	31.944	33.098	1'47.540	236,4	13:45'57.672

30° 26 M. NORRODIN [1'48.494]

Lap	Seg.1	Seg.2	Seg.3	Seg.4	Lap Time	km/h	Local Time
1							13:00'27.208
2	35.134	17.298	34.353	36.363	2'03.148P	233,4	13:02'30.356
3	32.572	17.905	35.893	36.668	2'03.038	232,4	13:04'33.394
4	29.656	17.032	34.441	35.930	1'57.059	233,9	13:06'30.453
5	29.645	16.783	33.502	34.918	1'54.848	233,9	13:08'25.301
6	28.312	16.653	33.362	34.766	1'53.093	232,9	13:10'18.394
7	28.813	16.672	33.286	34.631	1'53.402	231,4	13:12'11.796
8	28.024	16.463	33.108	13'52.799	15'10.394P	233,9	13:27'22.190
9	38.734	16.957	33.234	35.224	2'04.149P	227,6	13:29'26.339
10	27.652	16.406	32.663	34.210	1'50.931	231,9	13:31'17.270
11	27.110	16.337	32.187	33.942	1'49.576	231,4	13:33'06.846
12	27.634	16.295	39.781	33.739	1'57.449	232,9	13:35'04.295
13	26.607	16.247	32.115	33.745	1'48.714	232,9	13:36'53.009
14	29.602	16.166	32.268	3'37.347	4'55.383P	230,9	13:41'48.392
15	36.269	16.141	32.250	33.822	1'58.482P	235,4	13:43'46.874
16	26.555	16.156	32.118	33.665	1'48.494	235,9	13:45'35.368

31° 50 O. VOSTATEK

Lap	Seg.1	Seg.2	Seg.3	Seg.4	Lap Time	km/h	Local Time
1							13:00'27.310
2	34.644	17.214	34.611	35.072	2'01.541P	237,4	13:02'28.851

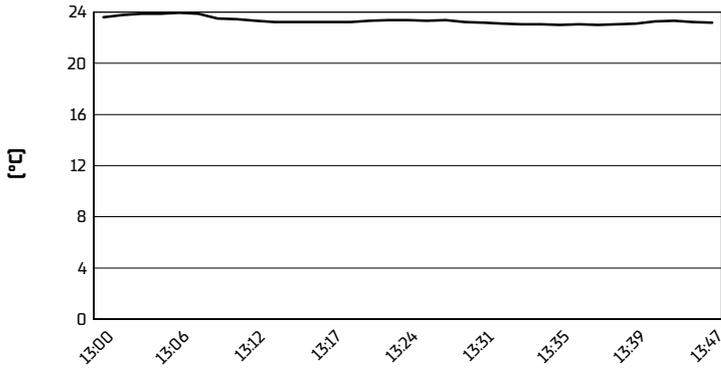
27/10/2023 P = Pits In/Out - C = Lap Time Cancelled

These data/results cannot be reproduced, stored and/or transmitted in whole or in part by any manner of electronic, mechanical, photocopying, recording, broadcasting or otherwise now known or herein after developed without the previous express consent by the copyright owner, except for reproduction in daily press and regular printed publications on sale to the public within 60 days of the event related to those data/results and always provided that copyright symbol appears together as follows below.

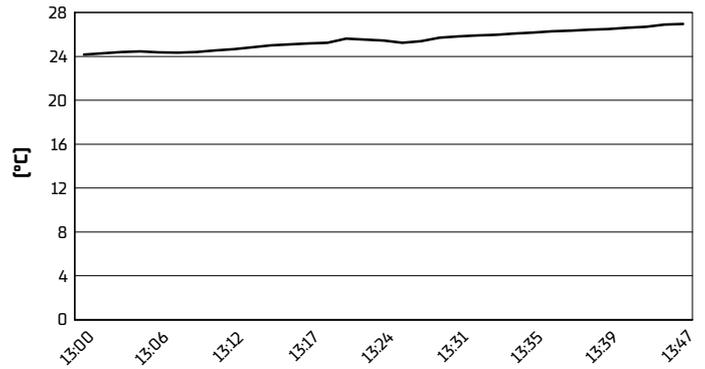
© DORNA WSBK ORGANIZATION Srl 2023

Prometeon Spanish Round, 27 - 29 October 2023
Weather Report Free Practice 2nd Session
Session started 13:00 - Session ended 13:48

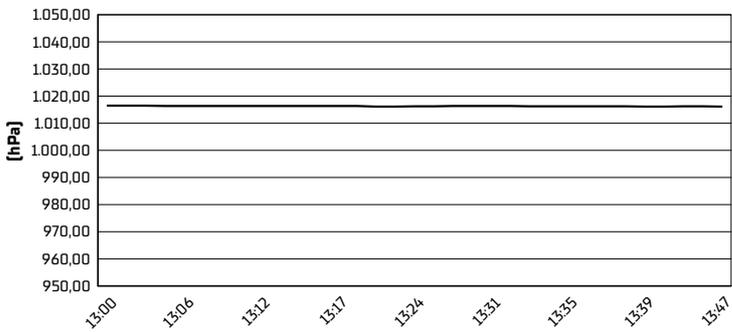
Air Temperature



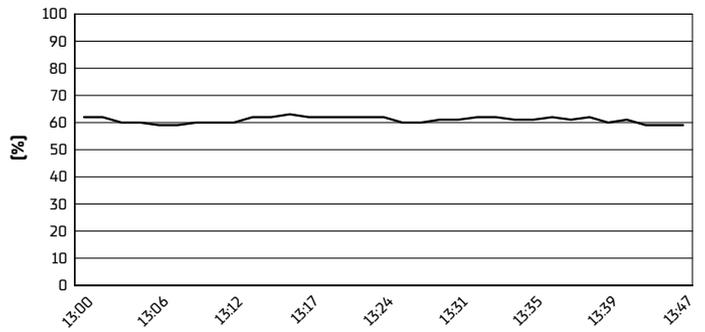
Track Temperature



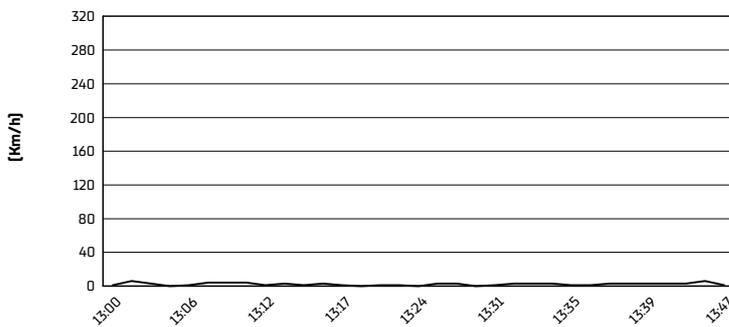
Air Pressure



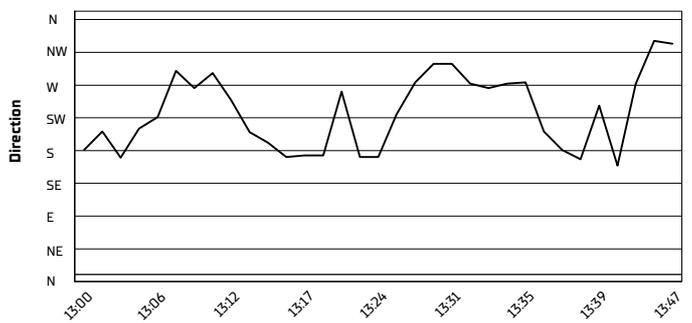
Humidity



Wind Speed



Wind Direction



27/10/2023

These data/results cannot be reproduced, stored and/or transmitted in whole or in part by any manner of electronic, mechanical, photocopying, recording, broadcasting or otherwise now known or herein after developed without the previous express consent by the copyright owner, except for reproduction in daily press and regular printed publications on sale to the public within 60 days of the event related to those data/results and always provided that copyright symbol appears together as follows below.

© DORNA WSBK ORGANIZATION Srl 2023



Jerez 4.423 m

Prometeon Spanish Round, 27 - 29 October 2023
Best Laps & Speeds

1 / 2

No.	Rider	Nat	Best Lap		FP1		FP2											
			LL	SPD	LL	SPD	LL	SPD										
1	11 N. BULEGA Ducati Panigale V2	ITA	1'43.171	18 246,4			1'43.171	18 246,4										
2	55 Y. MONTELLA Ducati Panigale V2	ITA	1'43.799	20 242,6			1'43.799	20 242,6										
3	62 S. MANZI Yamaha YZF R6	ITA	1'44.012	19 239,4			1'44.012	19 239,4										
4	23 M. SCHROETTER MV Agusta F3 800 RR	GER	1'44.110	20 245,3			1'44.110	20 245,3										
5	94 V. DEBISE Yamaha YZF R6	FRA	1'44.123	26 242,1	2'00.656 5 231,9		1'44.123	21 242,1										
6	61 C. ONCU Kawasaki ZX-6R	TUR	1'44.232	17 238,9			1'44.232	17 238,9										
7	64 F. CARICASULO Ducati Panigale V2	ITA	1'44.465	22 245,3			1'44.465	22 245,3										
8	20 M. VAN DER VOORT Yamaha YZF R6	NED	1'44.645	9 240,0			1'44.645	9 240,0										
9	54 B. SOFUOGLU MV Agusta F3 800 RR	TUR	1'44.709	22 245,3			1'44.709	22 245,3										
10	9 J. NAVARRO Yamaha YZF R6	ESP	1'44.733	19 243,7			1'44.733	19 243,7										
11	40 S. CORSI Yamaha YZF R6	ITA	1'44.786	17 241,5			1'44.786	17 241,5										
12	48 L. DALLA PORTA Yamaha YZF R6	ITA	1'44.814	18 243,1			1'44.814	18 243,1										
13	99 A. HUERTAS Kawasaki ZX-6R	ESP	1'44.878	20 244,8			1'44.878	20 244,8										
14	3 R. DE ROSA Ducati Panigale V2	ITA	1'44.986	18 241,5			1'44.986	18 241,5										
15	29 N. SPINELLI Yamaha YZF R6	ITA	1'45.539	22 243,1	2'02.001 4 229,5		1'45.539	18 243,1										
16	66 N. TUULI Triumph Street Triple RS 765	FIN	1'45.615	16 242,6			1'45.615	16 242,6										
17	28 G. VAN STRAALEN Yamaha YZF R6	NED	1'45.638	20 240,0			1'45.638	20 240,0										
18	12 G. GIANNINI Kawasaki ZX-6R	ITA	1'45.716	17 238,4			1'45.716	17 238,4										
19	72 Y. RUIZ Yamaha YZF R6	ESP	1'45.868	19 236,9			1'45.868	19 236,9										
20	6 E. PUSCEDDU Yamaha YZF R6	ITA	1'45.909	18 237,4			1'45.909	18 237,4										
21	21 F. FULIGNI Yamaha YZF R6	ITA	1'45.919	16 241,0			1'45.919	16 241,0										
22	51 A. SARMOON Yamaha YZF R6	THA	1'45.970	19 239,4			1'45.970	19 239,4										
23	95 T. MACKENZIE Honda CBR600RR	GBR	1'46.123	16 236,9			1'46.123	16 236,9										
24	35 L. TACCINI Kawasaki ZX-6R	ITA	1'46.337	24 241,0	2'05.020 7 230,4		1'46.337	17 241,0										
25	37 J. PEREZ GONZALEZ Ducati Panigale V2	ESP	1'46.583	27 242,6	2'02.831 6 231,9		1'46.583	21 242,6										

27/10/2023

These data/results cannot be reproduced, stored and/or transmitted in whole or in part by any manner of electronic, mechanical, photocopying, recording, broadcasting or otherwise now known or herein after developed without the previous express consent by the copyright owner, except for reproduction in daily press and regular printed publications on sale to the public within 60 days of the event related to those data/results and always provided that copyright symbol appears together as follows below.

© DORNA WSBK ORGANIZATION Srl 2023

FICR PERUGIA TIMING





Jerez 4.423 m

Prometeon Spanish Round, 27 - 29 October 2023
Best Laps & Speeds

2 / 2

No.	Rider	Nat	Best Lap		FP1		FP2							
			LL	SPD	LL	SPD	LL	SPD						
26	75 M. PONS PAYERAS Yamaha YZF R6	ESP	1'46.803 30	234,8	2'00.293 12	224,8	1'46.803 18	234,8						
27	24 A. WONGTHANANON Yamaha YZF R6	THA	1'46.964 19	242,1			1'46.964 19	242,1						
28	32 O. BAYLISS Ducati Panigale V2	AUS	1'47.200 27	240,5	2'07.121 6	229,5	1'47.200 21	240,5						
29	89 K. BIN PAWI Honda CBR600RR	MAS	1'47.540 18	238,9			1'47.540 18	238,9						
30	26 M. NORRODIN Honda CBR600RR	MAS	1'48.494 15	235,8			1'48.494 15	235,8						
31	50 O. VOSTATEK Triumph Street Triple RS 765	CZE												

27/10/2023

These data/results cannot be reproduced, stored and/or transmitted in whole or in part by any manner of electronic, mechanical, photocopying, recording, broadcasting or otherwise now known or herein after developed without the previous express consent by the copyright owner, except for reproduction in daily press and regular printed publications on sale to the public within 60 days of the event related to those data/results and always provided that copyright symbol appears together as follows below.

© DORNA WSBK ORGANIZATION Srl 2023

FICR PERUGIA TIMING

