

Pirelli Dutch Round, 11-13 April 2025

Results Tissot Superpole Race

Laps 10 = 45,420 Km - Time of Race 17'32.242 - Avg. 155,394 km/h

1 / 2

Pos	Grid	No. Rider	Nat	Team	Bike	Class	LL	Gap	Rel.	Fastest Lap	Speed	Qualifying	Speed
1	3	1 T. RAZGATLIOGLU	TUR	ROKIT BMW Motorrad WorldSBK Team	BMW M1000RR		10			1'44.096	276,2	1'32.815	292,7
2	1	14 S. LOWES	GBR	ELF Marc VDS Racing Team	Ducati Panigale V4R	IND	10	3.798	3.798	1'44.296	278,4	1'32.596	291,1
3	5	19 A. BAUTISTA	ESP	Aruba.it Racing - Ducati	Ducati Panigale V4R		10	6.865	3.067	1'44.728	285,7	1'32.901	295,9
4	6	55 A. LOCATELLI	ITA	Pata Maxus Yamaha	Yamaha YZF R1		10	9.907	3.042	1'45.391	277,6	1'32.959	287,2
5	13	60 M. VAN DER MARK	NED	ROKIT BMW Motorrad WorldSBK Team	BMW M1000RR		10	10.147	0.240	1'45.104	276,9	1'33.451	288,0
6	16	45 S. REDDING	GBR	MGM BONDVO Racing	Ducati Panigale V4R	IND	10	11.621	1.474	1'44.888	281,3	1'33.597	291,9
7	8	87 R. GARDNER	AUS	GYTR GRT Yamaha WorldSBK Team	Yamaha YZF R1		10	12.093	0.472	1'45.512	279,8	1'33.169	284,2
8	12	5 Y. MONTELLA	ITA	Barni Spark Racing Team	Ducati Panigale V4R	IND	10	13.099	1.006	1'45.345	281,3	1'33.401	293,5
9	15	95 T. MACKENZIE	GBR	PETRONAS MIE Honda Racing Team	Honda CBR1000 RR-R	IND	10	14.860	1.761	1'45.315	277,6	1'33.539	289,5
10	21	17 R. VICKERS	GBR	Motocorsa Racing	Ducati Panigale V4R	IND	10	16.834	1.974	1'45.876	276,9	1'34.819	291,1
11	9	22 A. LOWES	GBR	bimota by Kawasaki Racing Team	bimota KB998 Rimini		10	17.059	0.225	1'45.500	278,4	1'33.235	289,5
12	4	47 A. BASSANI	ITA	bimota by Kawasaki Racing Team	bimota KB998 Rimini		10	17.500	0.441	1'45.481	280,5	1'32.899	288,8
13	7	9 D. PETRUCCI	ITA	Barni Spark Racing Team	Ducati Panigale V4R	IND	10	24.164	6.664	1'46.108	280,5	1'33.130	292,7
14	14	7 I. LECUONA	ESP	Honda HRC	Honda CBR1000 RR-R		10	29.765	5.601	1'47.159	277,6	1'33.469	290,3
15	22	20 J. O'HALLORAN	AUS	Pata Maxus Yamaha	Yamaha YZF R1		10	30.203	0.438	1'46.875	272,7	1'35.165	284,2
16	17	31 G. GERLOFF	USA	Kawasaki WorldSBK Team	Kawasaki ZX-10RR		10	32.048	1.845	1'47.265	279,8	1'33.646	293,5
17	11	77 D. AEGERTER	SUI	GYTR GRT Yamaha WorldSBK Team	Yamaha YZF R1		10	35.812	3.764	1'42.697	280,5	1'33.274	289,5
18	19	99 B. SOFUOGLU	TUR	Yamaha Motoxrcing WorldSBK Team	Yamaha YZF R1	IND	10	50.329	14.517	1'46.797	276,2	1'34.133	284,2
19	23	21 Z. ZAIDI	MAS	PETRONAS MIE Honda Racing Team	Honda CBR1000 RR-R	IND	10	57.519	7.190	1'48.660	270,7		285,7
Not Classified													
RET	2	11 N. BULEGA	ITA	Aruba.it Racing - Ducati	Ducati Panigale V4R		7	3 Laps		1'44.958	283,5	1'32.760	295,9
RET	10	29 A. IANNONE	ITA	Team Pata Go Eleven	Ducati Panigale V4R	IND	1	9 Laps			276,2	1'33.272	292,7
RET	18	97 X. VIERGE	ESP	Honda HRC	Honda CBR1000 RR-R		1	9 Laps			236,8	1'33.690	293,5
RET	20	53 T. RABAT	ESP	Yamaha Motoxrcing WorldSBK Team	Yamaha YZF R1	IND	0					1'34.737	286,5

AIR	Humidity:	81%	Temp:	15°C
TRACK	Condition:	Wet	Temp:	16°C

Records	Pole [SP]	2025	S.Lowes	1'32.596	176,586 Km/h
	Race [RC1]	2025	N.Bulega	1'33.581	174,728 Km/h
	All Times [SP]	2025	S.Lowes	1'32.596	176,586 Km/h
Race Fastest Lap		Lap 10	D.Aegerter	1'42.697	159,218 Km/h

LAP LEADERS					
No. Rider	From	To	Laps	Total	
11 N. BULEGA	1	1	1	1	
1 T. RAZGATLIOGLU	2	10	9	9	

TOTAL LEADER LAPS		
No. Rider	Laps	
11 N. BULEGA	87	
1 T. RAZGATLIOGLU	33	
17 R. VICKERS	1	
22 A. LOWES	1	

13/04/2025 Start 11:00 End 11:25 The results are provisional until the end of the time limit for protests and appeals and the completion of the technical checks.

These data/results cannot be reproduced, stored and/or transmitted in whole or in part by any manner of electronic, mechanical, photocopying, recording, broadcasting or otherwise now known or herein after developed without the previous express consent by the copyright owner, except for reproduction in daily press and regular printed publications on sale to the public within 60 days of the event related to those data/results and always provided that copyright symbol appears together as follows below.

© DORNA WSBK ORGANIZATION Srl 2025

Pirelli Dutch Round, 11-13 April 2025
Results Tissot Superpole Race

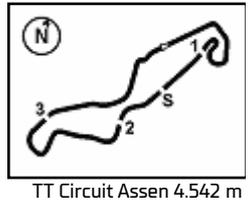
Race Highlights

Time	No. Rider	Description
10.51.09		WET RACE
10.57.52		Warm Up Lap Started
11.00.28		Start of Session
11.00.48	53 T. RABAT	#53 Crashed - Turn 1
11.00.48	97 X. VIERGE	#97 Crashed - Turn 1
11.01.31	97 X. VIERGE	#97 Rejoined
11.01.36		No Jump Starts
11.02.06	53 T. RABAT	#53 Not Actively Competing
11.02.20	29 A. IANNONE	#29 On the Gravel - Rejoined - Turn 17
11.02.29		Incident in turn 1 - To be reviewed after the race
11.03.27	29 A. IANNONE	#29 Not Actively Competing
11.03.30	97 X. VIERGE	#97 Entered Pit Lane
11.06.38	97 X. VIERGE	#97 Retired
11.11.57	11 N. BULEGA	#11 Technical Problem - Rider is slowing down - Turn 6
11.13.11	11 N. BULEGA	#11 Entered Pit Lane
11.17.05	11 N. BULEGA	#11 Retired
11.18.16		Podium Confirmed
11.24.35	47 A. BASSANI	#47 Penalized to Drop 1 Position - Irresponsible Riding on Final Lap - Turn 17
11.25.27		End of Session

13/04/2025 Start End The results are provisional until the end of the time limit for protests and appeals and the completion of the technical checks.

These data/results cannot be reproduced, stored and/or transmitted in whole or in part by any manner of electronic, mechanical, photocopying, recording, broadcasting or otherwise now known or herein after developed without the previous express consent by the copyright owner, except for reproduction in daily press and regular printed publications on sale to the public within 60 days of the event related to those data/results and always provided that copyright symbol appears together as follows below.

© DORNA WSBK ORGANIZATION Srl 2025



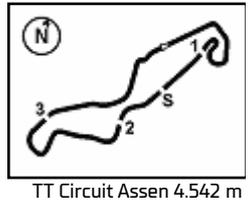
Pirelli Dutch Round, 11-13 April 2025 Riders Standings

	Points	Points From First	Points From Previous	February 23 PHILLIP ISLAND	March 23 PORTIMAO	April 13 ASSEN	May 4 CREMONA	May 18 MOST	June 15 MISANO	July 13 DONINGTON	July 27 BALATON	September 7 MAGNY-COURS	September 28 ARAGON	October 12 ESTORIL	October 19 JEREZ			
1 BULEGA Nicolo (ITA)	136			25 25 12	20 20 9	25												
2 RAZGATLIOGLU Toprak (TUR)	107	29		20	25 25 12	13 12												
3 LOCATELLI Andrea (ITA)	82	54	25	9 9 4	16 13 5	20 6												
4 PETRUCCI Danilo (ITA)	76	60	6	13 11 7	13 10 6	16												
5 BAUTISTA Alvaro (ESP)	66	70	10	16 20	16 7	7												
6 IANNONE Andrea (ITA)	44	92	22	10 16 9	9													
7 REDDING Scott (GBR)	41	95	3	11 13 6	1	6 4												
8 LOWES Sam (GBR)	39	97	2	6 10 5	5 4	9												
9 VAN DER MARK Michael (NED)	38	98	1	2	10 11 3	7 5												
10 VIERGE Xavi (ESP)	33	103	5	5 5	11 2	10												
11 AEGERTER Dominique (SUI)	32	104	1	4 4	8 7	9												
12 BASSANI Axel (ITA)	30	106	2	7 6 1	7 9													
13 LECUONA Iker (ESP)	25	111	5		5 8 1	11												
14 LOWES Alex (GBR)	24	112	1	8 8 3		5												
15 GARDNER Remy (AUS)	17	119	7		6	8 3												
16 MONTELLA Yari (ITA)	17	119	0	7 2	6	2												
17 GERLOFF Garrett (USA)	14	122	3	3	4 4	3												
18 MACKENZIE Tarran (GBR)	7	129	7		2	4 1												
19 SOFUOGLU Bahattin (TUR)	7	129	0	1	3 3													
20 VICKERS Ryan (GBR)	7	129	0	3 1	2	1												
21 RABAT Tito (ESP)	3	133	4		1	2												
22 NAGASHIMA Tetsuta (JPN)	2	134	1	2														

13/04/2025 First Line: Race 1 & 2 - Second Line: Tissot Superpole Race

These data/results cannot be reproduced, stored and/or transmitted in whole or in part by any manner of electronic, mechanical, photocopying, recording, broadcasting or otherwise now known or herein after developed without the previous express consent by the copyright owner, except for reproduction in daily press and regular printed publications on sale to the public within 60 days of the event related to those data/results and always provided that copyright symbol appears together as follows below.

© DORNA WSBK ORGANIZATION Srl 2025



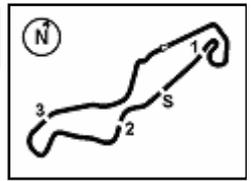
Pirelli Dutch Round, 11-13 April 2025
Riders Standings

Points	Points From First	Points From Previous	Independent Riders																
			February 23 PHILLIP ISLAND	March 23 PORTIMAO	April 13 ASSEN	May 4 CREMONA	May 18 MOST	June 15 MISANO	July 13 DONINGTON	July 27 BALATON	September 7 MAGNY-COURS	September 28 ARAGON	October 12 ESTORIL	October 19 JEREZ					
1	PETRUCCI Danilo (ITA)	76	13	11	13	10	16												
2	IANNONE Andrea (ITA)	44 32	10	16	9														
3	REDDING Scott (GBR)	41 35 3	11	13	1	6													
4	LOWES Sam (GBR)	39 37 2	6	10	5	9													
5	MONTELLA Yari (ITA)	17 59 22	7	6	2														
6	MACKENZIE Tarran (GBR)	7 69 10	2	4	1														
7	SOFUOGLU Bahattin (TUR)	7 69 0	1	3	3														
8	VICKERS Ryan (GBR)	7 69 0	3	1	2	1													
9	RABAT Tito (ESP)	3 73 4	1	2															

13/04/2025 First Line: Race 1 & 2 - Second Line: Tissot Superpole Race

These data/results cannot be reproduced, stored and/or transmitted in whole or in part by any manner of electronic, mechanical, photocopying, recording, broadcasting or otherwise now known or herein after developed without the previous express consent by the copyright owner, except for reproduction in daily press and regular printed publications on sale to the public within 60 days of the event related to those data/results and always provided that copyright symbol appears together as follows below.

© DORNA WSBK ORGANIZATION Srl 2025



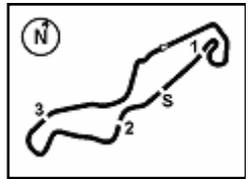
Pirelli Dutch Round, 11-13 April 2025
Manufacturers Standings

	Points	Points From First	Points From Previous	February 23 PHILLIP ISLAND	March 23 PORTIMAO	April 13 ASSEN	May 4 CREMONA	May 18 MOST	June 15 MISANO	July 13 DONINGTON	July 27 BALATON	September 7 MAGNY-COURS	September 28 ARAGON	October 12 ESTORIL	October 19 JEREZ			
1 DUCATI	145			25 25 12	20 20 9	25 9												
2 BMW	109	36		20 2 12	25 25 12	13 12												
3 YAMAHA	82	63	27	9 9 4	16 13 5	20 6												
4 HONDA	43	102	39	5 5	11 8 2	11 1												
5 BIMOTA	40	105	3	8 8 3	7 9	5												
6 KAWASAKI	14	131	26	3	4 4	3												

13/04/2025 First Line: Race 1 & 2 - Second Line: Tissot Superpole Race

These data/results cannot be reproduced, stored and/or transmitted in whole or in part by any manner of electronic, mechanical, photocopying, recording, broadcasting or otherwise now known or herein after developed without the previous express consent by the copyright owner, except for reproduction in daily press and regular printed publications on sale to the public within 60 days of the event related to those data/results and always provided that copyright symbol appears together as follows below.

© DORNA WSBK ORGANIZATION Srl 2025



	February 23 PHILLIP ISLAND	March 23 PORTIMAO	April 13 ASSEN	May 4 CREMONA	May 18 MOST	June 15 MISANO	July 13 DONINGTON	July 27 BALATON	September 7 MAGNY-COURS	September 28 ARAGON	October 12 ESTORIL	October 19 JEREZ								
1 Aruba.it Racing - Ducati	202																			
BULEGA Nicolo	136	25 12	25	20 9	20	25														
BAUTISTA Alvaro	66	16	20	16	7															
2 ROKIT BMW Motorrad WorldSBK Team	145 [-57]																			
RAZGATLIOGLU Toprak	107	20	25 12	25	13 12															
VAN DER MARK Michael	38	2	10	11	7	5														
3 Barni Spark Racing Team	93 [-109]																			
PETRUCCI Danilo	76	13 7	11	13 6	10	16														
MONTELLA Yari	17	7	2	6	2															
4 Pata Maxus Yamaha	82 [-120]																			
LOCATELLI Andrea	82	9 4	9	16 5	13	20 6														
5 Honda HRC	60 [-142]																			
VIERGE Xavi	33	5	5	11 2	10															
LECUONA Iker	25			5 1	8	11														
NAGASHIMA Tetsuta	2	2																		
6 bimota by Kawasaki Racing Team	54 [-148]																			
BASSANI Axel	30	7 1	6	7	9															
LOWES Alex	24	8 3	8		5															
7 GYTR GRT Yamaha WorldSBK Team	49 [-153]																			
AEGERTER Dominique	32	4	4	8	7	9														
GARDNER Remy	17			6	8 3															
8 Team Pata Go Eleven	44 [-158]																			
IANNONE Andrea	44	10 9	16	9																
9 MGM BONOVO Racing	41 [-161]																			
REDDING Scott	41	11 6	13	1	6 4															
10 ELF Marc VDS Racing Team	39 [-163]																			
LOWES Sam	39	6 5	10	5 4	9															
11 Kawasaki WorldSBK Team	14 [-188]																			
GERLOFF Garrett	14		3	4	4	3														
12 Yamaha Motoxrcing WorldSBK Team	10 [-192]																			
SOFUOGLU Bahattin	7	1		3	3															
RABAT Tito	3			1	2															

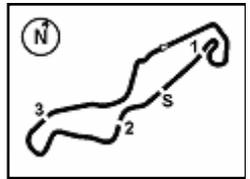
13/04/2025

These data/results cannot be reproduced, stored and/or transmitted in whole or in part by any manner of electronic, mechanical, photocopying, recording, broadcasting or otherwise now known or herein after developed without the previous express consent by the copyright owner, except for reproduction in daily press and regular printed publications on sale to the public within 60 days of the event related to those data/results and always provided that copyright symbol appears together as follows below.

© DORNA WSBK ORGANIZATION Srl 2025

FICR PERUGIA TIMING





	February 23 PHILLIP ISLAND	March 23 PORTIMAO	April 13 ASSEN	May 4 CREMONA	May 18 MOST	June 15 MISANO	July 13 DONINGTON	July 27 BALATON	September 7 MAGNY-COURS	September 28 ARAGON	October 12 ESTORIL	October 19 JEREZ		
13 PETRONAS MIE Honda Racing Team	7 [-195]													
MACKENZIE Tarran	7	2	4 1											
14 Motocorsa Racing	7 [-195]													
VICKERS Ryan	7	3 1	2 1											

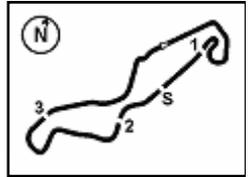
13/04/2025

These data/results cannot be reproduced, stored and/or transmitted in whole or in part by any manner of electronic, mechanical, photocopying, recording, broadcasting or otherwise now known or herein after developed without the previous express consent by the copyright owner, except for reproduction in daily press and regular printed publications on sale to the public within 60 days of the event related to those data/results and always provided that copyright symbol appears together as follows below.

© DORNA WSBK ORGANIZATION Srl 2025

FICR PERUGIA TIMING





Pirelli Dutch Round, 11-13 April 2025

Teams Standings

	February 23 PHILLIP ISLAND	March 23 PORTIMAO	April 13 ASSEN	May 4 CREMONA	May 18 MOST	June 15 MISANO	July 13 DONINGTON	July 27 BALATON	September 7 MAGNY-COURS	September 28 ARAGON	October 12 ESTORIL	October 19 JEREZ			
Referent Teams															
1 Aruba.it Racing - Ducati	202														
BULEGA Nicolo	136	25 12	25	20 9	20	25									
BAUTISTA Alvaro	66	16	20	7	16	7									
2 ROKIT BMW Motorrad WorldSBK Team	145 [-57]														
RAZGATLIOGLU Toprak	107	20	25 12	25	13 12										
VAN DER MARK Michael	38	2	10	11 3	7	5									
3 Pata Maxus Yamaha	82 [-120]														
LOCATELLI Andrea	82	9 4	9	16 5	13	20 6									
4 Honda HRC	60 [-142]														
VIERGE Xavi	33	5	5	11 2	10										
LECUONA Iker	25			5 1	8	11									
NAGASHIMA Tetsuta	2	2													
5 bimota by Kawasaki Racing Team	54 [-148]														
BASSANI Axel	30	7 1	6	7	9										
LOWES Alex	24	8 3	8		5										
6 GYTR GRT Yamaha WorldSBK Team	49 [-153]														
AEGERTER Dominique	32	4	4	8	7	9									
GARDNER Remy	17			6	8 3										
7 Kawasaki WorldSBK Team	14 [-188]														
GERLOFF Garrett	14	3		4	4	3									

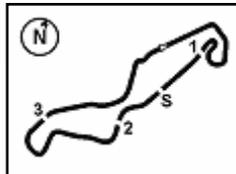
13/04/2025

These data/results cannot be reproduced, stored and/or transmitted in whole or in part by any manner of electronic, mechanical, photocopying, recording, broadcasting or otherwise now known or herein after developed without the previous express consent by the copyright owner, except for reproduction in daily press and regular printed publications on sale to the public within 60 days of the event related to those data/results and always provided that copyright symbol appears together as follows below.

© DORNA WSBK ORGANIZATION Srl 2025

FICR PERUGIA TIMING





Pirelli Dutch Round, 11-13 April 2025

Teams Standings

	February 23 PHILLIP ISLAND	March 23 PORTIMAO	April 13 ASSEN	May 4 CREMONA	May 18 MOST	June 15 MISANO	July 13 DONINGTON	July 27 BALATON	September 7 MAGNY-COURS	September 28 ARAGON	October 12 ESTORIL	October 19 JEREZ						
Independent Teams																		
1 Barni Spark Racing Team	93																	
PETRUCCI Danilo	76	13 7	11 7	13 6	10 6	16												
MONTELLA Yari	17		7		6	2												
2 Team Pata Go Eleven	44 [-49]																	
IANNONE Andrea	44	10 9	16 9	9														
3 MGM BONDOVO Racing	41 [-52]																	
REDDING Scott	41	11 6	13 6	1	6 4													
4 ELF Marc VDS Racing Team	39 [-54]																	
LOWES Sam	39	6 5	10 5	5 4	9													
5 Yamaha Motoxrcing WorldSBK Team	10 [-83]																	
SOFUOGLU Bahattin	7	1	3 3															
RABAT Tito	3		1	2														
6 PETRONAS MIE Honda Racing Team	7 [-86]																	
MACKENZIE Tarran	7		2	4 1														
7 Motocorsa Racing	7 [-86]																	
VICKERS Ryan	7	3 1		2	1													

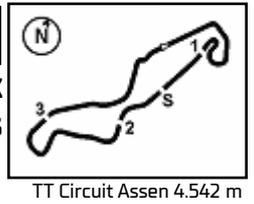
13/04/2025

These data/results cannot be reproduced, stored and/or transmitted in whole or in part by any manner of electronic, mechanical, photocopying, recording, broadcasting or otherwise now known or herein after developed without the previous express consent by the copyright owner, except for reproduction in daily press and regular printed publications on sale to the public within 60 days of the event related to those data/results and always provided that copyright symbol appears together as follows below.

© DORNA WSBK ORGANIZATION Srl 2025

FICR PERUGIA TIMING





Pirelli Dutch Round, 11-13 April 2025
Tissot Superpole Award

Points	Points From First	Points From Previous	February 23	March 23	April 13	May 4	May 18	June 15	July 13	July 27	September 7	September 28	October 12	October 19				
			PHILLIP ISLAND	PORTIMAO	ASSEN	CREMONA	MOST	MISANO	DONINGTON	BALATON	MAGNY-COURS	ARAGON	ESTORIL	JEREZ				
1	RAZGATLIOGLU Toprak (TUR)	52	9	12 12	7 12													
2	BULEGA Nicolo (ITA)	51	1	12 12	9 9	9												
3	LOWES Sam (GBR)	35	17	16	5	5 4	12 9											
4	PETRUCCI Danilo (ITA)	28	24	7	5 7	7 6	3											
5	LOCATELLI Andrea (ITA)	27	25	1	2 4	6 5	4 6											
6	BAUTISTA Alvaro (ESP)	26	26	1	6	1 7	5 7											
7	IANNONE Andrea (ITA)	16	36	10	7 9													
8	REDDING Scott (GBR)	14	38	2	4 6		4											
9	VAN DER MARK Michael (NED)	14	38	0	3	3 3	5											
10	BASSANI Axel (ITA)	7	45	7	1		6											
11	VIERGE Xavi (ESP)	6	46	1		4 2												
12	GARDNER Remy (AUS)	6	46	0	1		2 3											
13	MONTELLA Yari (ITA)	4	48	2	2		2											
14	LOWES Alex (GBR)	4	48	0	3		1											
15	AEGERTER Dominique (SUI)	2	50	2		2												
16	MACKENZIE Tarran (GBR)	1	51	1			1											
17	LECUONA Iker (ESP)	1	51	0		1												

13/04/2025 Odd points columns: Tissot Superpole Even points columns: Tissot Superpole Race

These data/results cannot be reproduced, stored and/or transmitted in whole or in part by any manner of electronic, mechanical, photocopying, recording, broadcasting or otherwise now known or herein after developed without the previous express consent by the copyright owner, except for reproduction in daily press and regular printed publications on sale to the public within 60 days of the event related to those data/results and always provided that copyright symbol appears together as follows below.

© DORNA WSBK ORGANIZATION Srl 2025

Pirelli Dutch Round, 11-13 April 2025

Best Sectors & Speed Tissot Superpole Race

RESULTS

Pos	Rank	Name	Team	Laps
1	1	T. RAZGATLIOGLU	BMW M1000RR	10
2	14	S. LOWES	Ducati Panigale V4R	3.798
3	19	A. BAUTISTA	Ducati Panigale V4R	6.865
4	55	A. LOCATELLI	Yamaha YZF R1	9.907
5	60	M. VAN DER MARK	BMW M1000RR	10.147
6	45	S. REDDING	Ducati Panigale V4R	11.621
7	87	R. GARDNER	Yamaha YZF R1	12.093
8	5	Y. MONTELLA	Ducati Panigale V4R	13.099
9	95	T. MACKENZIE	Honda CBR1000 RR-R	14.860
10	17	R. VICKERS	Ducati Panigale V4R	16.834
11	22	A. LOWES	bimota KB998 Rimini	17.059
12	47	A. BASSANI	bimota KB998 Rimini	17.500
13	9	D. PETRUCCI	Ducati Panigale V4R	24.164
14	7	I. LECUONA	Honda CBR1000 RR-R	29.765
15	20	J. O'HALLORAN	Yamaha YZF R1	30.203
16	31	G. GERLOFF	Kawasaki ZX-10RR	32.048
17	77	D. AEGERTER	Yamaha YZF R1	35.812
18	99	B. SOFUOGLU	Yamaha YZF R1	50.329
19	21	Z. ZAIDI	Honda CBR1000 RR-R	57.519
RET	11	N. BULEGA	Ducati Panigale V4R	3 Laps
RET	29	A. IANNONE	Ducati Panigale V4R	9 Laps
RET	97	X. VIERGE	Honda CBR1000 RR-R	9 Laps
RET	53	T. RABAT	Yamaha YZF R1	

SPEED

Pos	Rank	Name	Team	Speed
1	19	A. BAUTISTA	Ducati Panigale V4R	285,7
2	11	N. BULEGA	Ducati Panigale V4R	283,5
3	5	Y. MONTELLA	Ducati Panigale V4R	281,3
4	45	S. REDDING	Ducati Panigale V4R	281,3
5	47	A. BASSANI	bimota KB998 Rimini	280,5
6	9	D. PETRUCCI	Ducati Panigale V4R	280,5
7	77	D. AEGERTER	Yamaha YZF R1	280,5
8	87	R. GARDNER	Yamaha YZF R1	279,8
9	31	G. GERLOFF	Kawasaki ZX-10RR	279,8
10	22	A. LOWES	bimota KB998 Rimini	278,4
11	14	S. LOWES	Ducati Panigale V4R	278,4
12	95	T. MACKENZIE	Honda CBR1000 RR-R	277,6
13	7	I. LECUONA	Honda CBR1000 RR-R	277,6
14	55	A. LOCATELLI	Yamaha YZF R1	277,6
15	17	R. VICKERS	Ducati Panigale V4R	276,9
16	60	M. VAN DER MARK	BMW M1000RR	276,9
17	29	A. IANNONE	Ducati Panigale V4R	276,2
18	1	T. RAZGATLIOGLU	BMW M1000RR	276,2
19	99	B. SOFUOGLU	Yamaha YZF R1	276,2
20	20	J. O'HALLORAN	Yamaha YZF R1	272,7
21	21	Z. ZAIDI	Honda CBR1000 RR-R	270,7
22	97	X. VIERGE	Honda CBR1000 RR-R	236,8

SEG. 1

1	77	D. AEGERTER	34.238
2	1	T. RAZGATLIOGLU	34.315
3	14	S. LOWES	34.410
4	19	A. BAUTISTA	34.456
5	55	A. LOCATELLI	34.532
6	45	S. REDDING	34.586
7	60	M. VAN DER MARK	34.646
8	99	B. SOFUOGLU	34.681
9	11	N. BULEGA	34.683
10	47	A. BASSANI	34.693
11	95	T. MACKENZIE	34.702
12	22	A. LOWES	34.718
13	87	R. GARDNER	34.798
14	9	D. PETRUCCI	34.870
15	5	Y. MONTELLA	34.882
16	17	R. VICKERS	34.894
17	20	J. O'HALLORAN	34.951
18	7	I. LECUONA	35.052
19	31	G. GERLOFF	35.189
20	21	Z. ZAIDI	35.715
21	29	A. IANNONE	39.586
22	97	X. VIERGE	1'50.880

SEG. 2

1	14	S. LOWES	15.193
2	11	N. BULEGA	15.227
3	19	A. BAUTISTA	15.252
4	1	T. RAZGATLIOGLU	15.259
5	77	D. AEGERTER	15.315
6	45	S. REDDING	15.368
7	60	M. VAN DER MARK	15.380
8	87	R. GARDNER	15.397
9	5	Y. MONTELLA	15.437
10	17	R. VICKERS	15.438
11	22	A. LOWES	15.439
12	55	A. LOCATELLI	15.441
13	95	T. MACKENZIE	15.457
14	47	A. BASSANI	15.463
15	9	D. PETRUCCI	15.688
16	31	G. GERLOFF	15.694
17	7	I. LECUONA	15.745
18	20	J. O'HALLORAN	15.770
19	99	B. SOFUOGLU	15.804
20	29	A. IANNONE	15.820
21	21	Z. ZAIDI	16.147
22	97	X. VIERGE	18.748

SEG. 3

1	77	D. AEGERTER	29.639
2	14	S. LOWES	30.202
3	1	T. RAZGATLIOGLU	30.400
4	60	M. VAN DER MARK	30.409
5	11	N. BULEGA	30.416
6	87	R. GARDNER	30.490
7	45	S. REDDING	30.493
8	95	T. MACKENZIE	30.504
9	55	A. LOCATELLI	30.563
10	22	A. LOWES	30.584
11	5	Y. MONTELLA	30.600
12	19	A. BAUTISTA	30.630
13	17	R. VICKERS	30.641
14	47	A. BASSANI	30.687
15	9	D. PETRUCCI	30.803
16	31	G. GERLOFF	30.915
17	20	J. O'HALLORAN	30.937
18	29	A. IANNONE	31.108
19	7	I. LECUONA	31.160
20	99	B. SOFUOGLU	31.213
21	21	Z. ZAIDI	31.229
22	97	X. VIERGE	35.269

SEG. 4

1	77	D. AEGERTER	23.505
2	1	T. RAZGATLIOGLU	23.997
3	19	A. BAUTISTA	24.068
4	14	S. LOWES	24.140
5	45	S. REDDING	24.223
6	60	M. VAN DER MARK	24.239
7	87	R. GARDNER	24.251
8	5	Y. MONTELLA	24.274
9	95	T. MACKENZIE	24.277
10	17	R. VICKERS	24.348
11	22	A. LOWES	24.352
12	55	A. LOCATELLI	24.372
13	47	A. BASSANI	24.477
14	11	N. BULEGA	24.526
15	9	D. PETRUCCI	24.633
16	99	B. SOFUOGLU	24.780
17	7	I. LECUONA	24.859
18	20	J. O'HALLORAN	24.895
19	31	G. GERLOFF	25.087
20	21	Z. ZAIDI	25.421

13/04/2025

These data/results cannot be reproduced, stored and/or transmitted in whole or in part by any manner of electronic, mechanical, photocopying, recording, broadcasting or otherwise now known or herein after developed without the previous express consent by the copyright owner, except for reproduction in daily press and regular printed publications on sale to the public within 60 days of the event related to those data/results and always provided that copyright symbol appears together as follows below.

© DORNA WSBK ORGANIZATION Srl 2025

Pirelli Dutch Round, 11-13 April 2025
Lap Chart Tissot Superpole Race

1 / 3

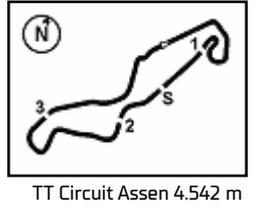
		Lap									
	1	2	3	4	5	6	7	8	9	10	
1	11	1	1	1	1	1	1	1	1	1	1
2	1	11	11	11	11	11	14	14	14	14	14
3	55	19	19	14	14	14	19	19	19	19	19
4	19	55	14	19	19	19	55	55	55	55	55
5	22	22	55	55	60	55	60	60	60	60	60
6	87	14	22	87	55	60	87	87	87	45	45
7	5	87	87	60	87	87	45	45	45	87	87
8	14	5	60	22	5	5	5	5	5	5	5
9	60	60	5	5	95	45	95	95	95	95	95
10	47	47	47	47	45	95	47	47	47	17	17
11	9	95	95	95	22	22	22	22	22	47	47
12	95	9	9	45	47	47	17	17	17	22	22
13	7	17	45	17	17	17	9	9	9	9	9
14	17	45	17	9	9	9	20	20	20	7	7
15	31	7	7	7	7	20	7	7	7	20	20
16	45	31	20	20	20	7	31	31	31	31	31
17	20	20	31	31	31	31	77	77	77	77	77
18	77	21	21	21	21	21	21	99	99	99	99
19	21	77	77	77	77	77	99	21	21	21	21
20	99	99	99	99	99	99	11				
21	29										
22	97										

Final Result		
1	1 T. RAZGATLIOGLU	Laps 10
2	14 S. LOWES	3.798
3	19 A. BAUTISTA	6.865
4	55 A. LOCATELLI	9.907
5	60 M. VAN DER MARK	10.147
6	45 S. REDDING	11.621
7	87 R. GARDNER	12.093
8	5 Y. MONTELLA	13.099
9	95 T. MACKENZIE	14.860
10	17 R. VICKERS	16.834
11	22 A. LOWES	17.059
12	47 A. BASSANI (P)	17.500
13	9 D. PETRUCCI	24.164
14	7 I. LECUONA	29.765
15	20 J. O'HALLORAN	30.203
16	31 G. GERLOFF	32.048
17	77 D. AEGERTER	35.812
18	99 B. SOFUOGLU	50.329
19	21 Z. ZAIDI	57.519
RET	11 N. BULEGA	3 Laps
RET	29 A. IANNONE	9 Laps
RET	97 X. VIERGE	9 Laps
RET	53 T. RABAT	

13/04/2025

These data/results cannot be reproduced, stored and/or transmitted in whole or in part by any manner of electronic, mechanical, photocopying, recording, broadcasting or otherwise now known or herein after developed without the previous express consent by the copyright owner, except for reproduction in daily press and regular printed publications on sale to the public within 60 days of the event related to those data/results and always provided that copyright symbol appears together as follows below.

© DORNA WSBK ORGANIZATION Srl 2025



Pirelli Dutch Round, 11-13 April 2025

Lap Chart Tissot Superpole Race

Lap 1		
1	11 N.Bulega	1'49.602
2	1 T.Razgatlioglu	0.299
3	55 A.Locatelli	1.562
4	19 A.Bautista	1.942
5	22 A.Lowes	2.308
6	87 R.Gardner	2.466
7	5 Y.Montella	2.538
8	14 S.Lowes	2.645
9	60 M.van der Mark	3.262
10	47 A.Bassani	3.271
11	9 D.Petrucci	3.601
12	95 T.Mackenzie	3.769
13	7 I.Lecuona	4.537
14	17 R.Vickers	4.616
15	31 G.Gerloff	5.228
16	45 S.Redding	5.605
17	20 J.O'Halloran	6.358
18	77 D.Aegerter	10.706
19	21 Z.Zaidi	10.980
20	99 B.Sofuoglu	13.120
21	29 A.Iannone	33.590
22	97 X.Vierge	1'30.520

4	19 A.Bautista	4.674
5	55 A.Locatelli	5.098
6	87 R.Gardner	5.431
7	60 M.van der Mark	5.464
8	22 A.Lowes	5.949
9	5 Y.Montella	6.447
10	47 A.Bassani	6.463
11	95 T.Mackenzie	6.761
12	45 S.Redding	7.202
13	17 R.Vickers	8.756
14	9 D.Petrucci	9.823
15	7 I.Lecuona	12.944
16	20 J.O'Halloran	13.343
17	31 G.Gerloff	14.296
18	21 Z.Zaidi	27.504
19	77 D.Aegerter	28.853
20	99 B.Sofuoglu	32.101

Lap 5		
1	1 T.Razgatlioglu	8'47.979
2	11 N.Bulega	2.680
3	14 S.Lowes	4.050
4	19 A.Bautista	5.666
5	60 M.van der Mark	6.472
6	55 A.Locatelli	6.505
7	87 R.Gardner	7.415
8	5 Y.Montella	7.696
9	95 T.Mackenzie	8.410
10	45 S.Redding	8.774
11	22 A.Lowes	9.417
12	47 A.Bassani	9.532
13	17 R.Vickers	10.965
14	9 D.Petrucci	12.259
15	7 I.Lecuona	16.036
16	20 J.O'Halloran	16.369
17	31 G.Gerloff	17.617
18	21 Z.Zaidi	32.438
19	77 D.Aegerter	32.994
20	99 B.Sofuoglu	38.061

Lap 6		
1	1 T.Razgatlioglu	10'32.292
2	11 N.Bulega	3.716
3	14 S.Lowes	4.422
4	19 A.Bautista	6.259
5	55 A.Locatelli	7.612
6	60 M.van der Mark	8.377
7	87 R.Gardner	9.273
8	5 Y.Montella	9.440
9	45 S.Redding	9.781
10	95 T.Mackenzie	10.034
11	22 A.Lowes	11.482
12	47 A.Bassani	11.558
13	17 R.Vickers	12.882
14	9 D.Petrucci	14.821
15	20 J.O'Halloran	19.537
16	7 I.Lecuona	20.152
17	31 G.Gerloff	20.714
18	21 Z.Zaidi	36.785
19	77 D.Aegerter	36.792
20	99 B.Sofuoglu	41.311

Lap 7		
1	1 T.Razgatlioglu	12'17.353
2	14 S.Lowes	4.161
3	19 A.Bautista	6.421
4	55 A.Locatelli	8.280
5	60 M.van der Mark	8.432
6	87 R.Gardner	9.907
7	45 S.Redding	10.080
8	5 Y.Montella	10.582
9	95 T.Mackenzie	11.325
10	47 A.Bassani	12.498

11	22 A.Lowes	12.708
12	17 R.Vickers	13.736
13	9 D.Petrucci	16.809
14	20 J.O'Halloran	21.929
15	7 I.Lecuona	22.553
16	31 G.Gerloff	22.918
17	77 D.Aegerter	38.570
18	21 Z.Zaidi	41.134
19	99 B.Sofuoglu	43.192
20	11 N.Bulega	43.691

Lap 8		
1	1 T.Razgatlioglu	14'02.040
2	14 S.Lowes	3.948
3	19 A.Bautista	7.110
4	55 A.Locatelli	9.275
5	60 M.van der Mark	9.366
6	87 R.Gardner	10.960
7	45 S.Redding	11.078
8	5 Y.Montella	11.855
9	95 T.Mackenzie	12.190
10	47 A.Bassani	14.177
11	22 A.Lowes	14.464
12	17 R.Vickers	15.113
13	9 D.Petrucci	19.309
14	20 J.O'Halloran	24.769
15	7 I.Lecuona	25.224
16	31 G.Gerloff	25.802
17	77 D.Aegerter	39.030
18	99 B.Sofuoglu	45.302
19	21 Z.Zaidi	45.892

Lap 9		
1	1 T.Razgatlioglu	15'46.958
2	14 S.Lowes	3.834
3	19 A.Bautista	6.920
4	55 A.Locatelli	9.800
5	60 M.van der Mark	10.140
6	87 R.Gardner	11.865
7	45 S.Redding	11.938
8	5 Y.Montella	12.790
9	95 T.Mackenzie	13.369
10	47 A.Bassani	15.482
11	22 A.Lowes	15.665
12	17 R.Vickers	16.148
13	9 D.Petrucci	21.479
14	20 J.O'Halloran	27.870
15	7 I.Lecuona	27.890
16	31 G.Gerloff	28.605
17	77 D.Aegerter	38.399
18	99 B.Sofuoglu	48.189
19	21 Z.Zaidi	51.482

Lap 10		
1	1 T.Razgatlioglu	17'32.242
2	14 S.Lowes	3.798
3	19 A.Bautista	6.865
4	55 A.Locatelli	9.907
5	60 M.van der Mark	10.147
6	45 S.Redding	11.621
7	87 R.Gardner	12.093
8	5 Y.Montella	13.099
9	95 T.Mackenzie	14.860
10	17 R.Vickers	16.834
11	47 A.Bassani	16.836
12	22 A.Lowes	17.059
13	9 D.Petrucci	24.164
14	7 I.Lecuona	29.765
15	20 J.O'Halloran	30.203
16	31 G.Gerloff	32.048
17	77 D.Aegerter	35.812
18	99 B.Sofuoglu	50.329
19	21 Z.Zaidi	57.519

Lap 2		
1	1 T.Razgatlioglu	3'34.915
2	11 N.Bulega	0.694
3	19 A.Bautista	1.917
4	55 A.Locatelli	2.333
5	22 A.Lowes	2.495
6	14 S.Lowes	2.797
7	87 R.Gardner	2.915
8	5 Y.Montella	3.402
9	60 M.van der Mark	3.657
10	47 A.Bassani	4.256
11	95 T.Mackenzie	4.766
12	9 D.Petrucci	5.066
13	17 R.Vickers	5.615
14	45 S.Redding	6.097
15	7 I.Lecuona	6.818
16	31 G.Gerloff	7.857
17	20 J.O'Halloran	7.995
18	21 Z.Zaidi	17.117
19	77 D.Aegerter	17.652
20	99 B.Sofuoglu	20.859

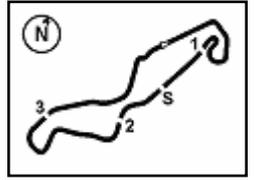
Lap 3		
1	1 T.Razgatlioglu	5'19.565
2	11 N.Bulega	1.053
3	19 A.Bautista	3.228
4	14 S.Lowes	3.514
5	55 A.Locatelli	3.668
6	22 A.Lowes	3.966
7	87 R.Gardner	4.002
8	60 M.van der Mark	4.369
9	5 Y.Montella	4.827
10	47 A.Bassani	5.087
11	95 T.Mackenzie	5.764
12	9 D.Petrucci	6.524
13	45 S.Redding	6.632
14	17 R.Vickers	7.198
15	7 I.Lecuona	9.722
16	20 J.O'Halloran	10.786
17	31 G.Gerloff	11.228
18	21 Z.Zaidi	22.617
19	77 D.Aegerter	24.200
20	99 B.Sofuoglu	26.665

Lap 4		
1	1 T.Razgatlioglu	7'03.883
2	11 N.Bulega	1.693
3	14 S.Lowes	3.850

13/04/2025

These data/results cannot be reproduced, stored and/or transmitted in whole or in part by any manner of electronic, mechanical, photocopying, recording, broadcasting or otherwise now known or herein after developed without the previous express consent by the copyright owner, except for reproduction in daily press and regular printed publications on sale to the public within 60 days of the event related to those data/results and always provided that copyright symbol appears together as follows below.

© DORNA WSBK ORGANIZATION Srl 2025



Race Pace Comparison

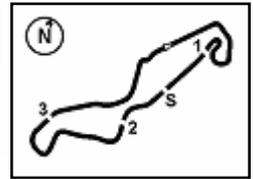
	1 Raz	14 SLo	19 Bau	55 Loc	60 vdM	45 Red	87 Gar	5 Mon	95 Mac	17 Vic	22 ALo	47 Bas	9 Pet	7 Lec
1	1'49.901	1'52.247	1'51.544	1'51.164	1'52.864	1'55.207	1'52.068	1'52.140	1'53.371	1'54.218	1'51.910	1'52.873	1'53.203	1'54.139
2	1'45.014	1'45.465	1'45.288	1'46.084	1'45.708	1'45.805	1'45.762	1'46.177	1'46.310	1'46.312	1'45.500	1'46.298	1'46.778	1'47.594
3	1'44.650	1'45.367	1'45.961	1'45.985	1'45.362	1'45.185	1'45.737	1'46.075	1'45.648	1'46.233	1'46.121	1'45.481	1'46.108	1'47.554
4	1'44.318	1'44.654	1'45.764	1'45.748	1'45.413	1'44.888	1'45.747	1'45.938	1'45.315	1'45.876	1'46.301	1'45.694	1'47.617	1'47.540
5	1'44.096	1'44.296	1'45.088	1'45.503	1'45.104	1'45.668	1'46.080	1'45.345	1'45.745	1'46.305	1'47.564	1'47.165	1'46.532	1'47.188
6	1'44.313	1'44.685	1'44.906	1'45.420	1'46.218	1'45.320	1'46.171	1'46.057	1'45.937	1'46.230	1'46.378	1'46.339	1'46.875	1'48.429
7	1'45.061	1'44.800	1'45.223	1'45.729	1'45.116	1'45.360	1'45.695	1'46.203	1'46.352	1'45.915	1'46.287	1'46.001	1'47.049	1'47.462
8	1'44.687	1'44.474	1'45.376	1'45.682	1'45.621	1'45.685	1'45.740	1'45.960	1'45.552	1'46.064	1'46.443	1'46.366	1'47.187	1'47.358
9	1'44.918	1'44.804	1'44.728	1'45.443	1'45.692	1'45.778	1'45.823	1'45.853	1'46.097	1'45.953	1'46.119	1'46.223	1'47.088	1'47.584
10	1'45.284	1'45.248	1'45.229	1'45.391	1'45.291	1'44.967	1'45.512	1'45.593	1'46.775	1'45.970	1'46.678	1'46.638	1'47.969	1'47.159

	20 OHa	31 Ger	77 Aeg	99 Sof	21 Zai	11 Bul	29 Ian	97 Vie
1	1'55.960	1'54.830	2'00.308	2'02.722	2'00.582	1'49.602	2'23.192	3'20.122
2	1'46.950	1'47.942	1'52.259	1'53.052	1'51.450	1'46.007		
3	1'47.441	1'48.021	1'51.198	1'50.456	1'50.150	1'45.009		
4	1'46.875	1'47.386	1'48.971	1'49.754	1'49.205	1'44.958		
5	1'47.122	1'47.417	1'48.237	1'50.056	1'49.030	1'45.083		
6	1'47.481	1'47.410	1'48.111	1'47.563	1'48.660	1'45.349		
7	1'47.453	1'47.265	1'46.839	1'46.942	1'49.410	2'25.036		
8	1'47.527	1'47.571	1'45.147	1'46.797	1'49.445			
9	1'48.019	1'47.721	1'44.287	1'47.805	1'50.508			
10	1'47.617	1'48.727	1'42.697	1'47.424	1'51.321			

13/04/2025

These data/results cannot be reproduced, stored and/or transmitted in whole or in part by any manner of electronic, mechanical, photocopying, recording, broadcasting or otherwise now known or herein after developed without the previous express consent by the copyright owner, except for reproduction in daily press and regular printed publications on sale to the public within 60 days of the event related to those data/results and always provided that copyright symbol appears together as follows below.

© DORNA WSBK ORGANIZATION Srl 2025



Pirelli Dutch Round, 11-13 April 2025
Chronological Analysis Tissot Superpole Race

TT Circuit Assen 4.542 m

Start at 11:00'23.295

1 / 3

1° 1.T. RAZGATLIOGLU [1'44.096]							
Lap	Seg1	Seg2	Seg3	Seg4	Lap Time	km/h	Local Time
1		15.634	30.534	24.377	1'49.901	273,4	11:02'13.196
2	34.886	15.366	30.481	24.281	1'45.014	275,5	11:03'58.210
3	34.602	15.427	30.481	24.140	1'44.650	274,8	11:05'42.860
4	34.451	15.362	30.400	24.105	1'44.318	275,5	11:07'27.178
5	34.315	15.259	30.417	24.105	1'44.096	276,2	11:09'11.274
6	34.329	15.354	30.500	24.130	1'44.313	274,1	11:10'55.587
7	34.842	15.434	30.630	24.155	1'45.061	274,8	11:12'40.648
8	34.626	15.319	30.736	24.006	1'44.687	274,1	11:14'25.335
9	34.624	15.420	30.877	23.997	1'44.918	274,8	11:16'10.253
10	34.882	15.440	30.700	24.262	1'45.284	275,5	11:17'55.537
Race Time 17'32.242							

10	34.958	15.470	30.622	24.241	1'45.291	274,8	11:18'05.684
----	--------	--------	--------	--------	----------	-------	--------------

Race Time 17'42.389

2° 14 S. LOWES [1'44.296]							
Lap	Seg1	Seg2	Seg3	Seg4	Lap Time	km/h	Local Time
1		16.004	30.939	24.845	1'52.247	273,4	11:02'15.542
2	34.825	15.523	30.511	24.606	1'45.465	276,9	11:04'01.007
3	34.741	15.587	30.393	24.646	1'45.367	278,4	11:05'46.374
4	34.471	15.479	30.403	24.301	1'44.654	277,6	11:07'31.028
5	34.588	15.193	30.202	24.313	1'44.296	278,4	11:09'15.324
6	34.410	15.371	30.395	24.509	1'44.685	278,4	11:11'00.009
7	34.647	15.268	30.453	24.432	1'44.800	276,9	11:12'44.809
8	34.533	15.224	30.437	24.280	1'44.474	276,9	11:14'29.283
9	34.689	15.298	30.677	24.140	1'44.804	277,6	11:16'14.087
10	34.916	15.346	30.580	24.406	1'45.248	276,9	11:17'59.335
Race Time 17'36.040							

6° 45 S. REDDING [1'44.888]							
Lap	Seg1	Seg2	Seg3	Seg4	Lap Time	km/h	Local Time
1		15.682	31.005	24.885	1'55.207	276,9	11:02'18.502
2	34.961	15.368	30.859	24.617	1'45.805	281,3	11:04'04.307
3	34.723	15.479	30.493	24.490	1'45.185	279,8	11:05'49.492
4	34.586	15.404	30.512	24.386	1'44.888	281,3	11:07'34.380
5	34.847	15.660	30.805	24.356	1'45.668	280,5	11:09'20.048
6	34.720	15.512	30.637	24.451	1'45.320	271,4	11:11'05.368
7	34.772	15.433	30.883	24.272	1'45.360	278,4	11:12'50.728
8	34.995	15.573	30.829	24.288	1'45.685	276,2	11:14'36.413
9	35.293	15.408	30.788	24.289	1'45.778	278,4	11:16'22.191
10	34.700	15.446	30.598	24.223	1'44.967	278,4	11:18'07.158
Race Time 17'43.863							

3° 19 A. BAUTISTA [1'44.728]							
Lap	Seg1	Seg2	Seg3	Seg4	Lap Time	km/h	Local Time
1		15.855	30.991	24.806	1'51.544	285,0	11:02'14.839
2	34.456	15.455	30.720	24.657	1'45.288	285,7	11:04'00.127
3	34.815	15.651	30.912	24.583	1'45.961	285,0	11:05'46.088
4	34.709	15.432	30.947	24.676	1'45.764	284,2	11:07'31.852
5	34.553	15.274	30.775	24.486	1'45.088	285,7	11:09'16.940
6	34.576	15.321	30.725	24.284	1'44.906	282,7	11:11'01.846
7	34.626	15.407	30.890	24.300	1'45.223	283,5	11:12'47.069
8	34.901	15.318	31.059	24.098	1'45.376	283,5	11:14'32.445
9	34.700	15.330	30.630	24.068	1'44.728	281,3	11:16'17.173
10	34.797	15.252	30.841	24.339	1'45.229	283,5	11:18'02.402
Race Time 17'39.107							

7° 87 R. GARDNER [1'45.512]							
Lap	Seg1	Seg2	Seg3	Seg4	Lap Time	km/h	Local Time
1		16.061	30.973	25.223	1'52.068	271,4	11:02'15.363
2	34.839	15.570	30.490	24.863	1'45.762	275,5	11:04'01.125
3	34.834	15.604	30.678	24.621	1'45.737	275,5	11:05'46.862
4	34.798	15.490	30.801	24.658	1'45.747	277,6	11:07'32.609
5	35.009	15.530	30.846	24.695	1'46.080	279,8	11:09'18.689
6	35.130	15.427	30.940	24.674	1'46.171	277,6	11:11'04.860
7	34.981	15.527	30.935	24.252	1'45.695	274,1	11:12'50.555
8	34.955	15.531	30.967	24.287	1'45.740	272,7	11:14'36.295
9	35.224	15.424	30.847	24.328	1'45.823	274,1	11:16'22.118
10	35.022	15.397	30.842	24.251	1'45.512	276,2	11:18'07.630
Race Time 17'44.335							

4° 55 A. LOCATELLI [1'45.391]							
Lap	Seg1	Seg2	Seg3	Seg4	Lap Time	km/h	Local Time
1		16.193	30.882	24.813	1'51.164	272,0	11:02'14.459
2	34.655	15.948	30.687	24.794	1'46.084	272,7	11:04'00.543
3	34.705	15.642	30.723	24.915	1'45.985	274,1	11:05'46.528
4	34.581	15.541	30.784	24.842	1'45.748	277,6	11:07'32.276
5	34.532	15.471	30.564	24.936	1'45.503	276,2	11:09'17.779
6	34.659	15.441	30.563	24.757	1'45.420	272,0	11:11'03.199
7	34.819	15.506	30.748	24.656	1'45.729	272,7	11:12'48.928
8	34.797	15.667	30.789	24.429	1'45.682	268,7	11:14'34.610
9	34.829	15.593	30.649	24.372	1'45.443	271,4	11:16'20.053
10	34.736	15.492	30.745	24.418	1'45.391	271,4	11:18'05.444
Race Time 17'42.149							

8° 5 Y. MONTELLA [1'45.345]							
Lap	Seg1	Seg2	Seg3	Seg4	Lap Time	km/h	Local Time
1		15.971	31.412	24.892	1'52.140	281,3	11:02'15.435
2	35.309	15.531	30.830	24.507	1'46.177	276,9	11:04'01.612
3	35.110	15.778	30.696	24.491	1'46.075	270,0	11:05'47.687
4	35.152	15.675	30.701	24.410	1'45.938	269,3	11:07'33.625
5	35.014	15.457	30.600	24.274	1'45.345	279,1	11:09'18.970
6	35.040	15.499	30.810	24.708	1'46.057	278,4	11:11'05.027
7	35.164	15.728	30.841	24.470	1'46.203	264,1	11:12'51.230
8	34.903	15.635	30.776	24.646	1'45.960	274,1	11:14'37.190
9	34.980	15.437	31.055	24.381	1'45.853	281,3	11:16'23.043
10	34.882	15.474	30.948	24.289	1'45.593	279,8	11:18'08.636
Race Time 17'45.341							

5° 60 M. VAN DER MARK [1'45.104]							
Lap	Seg1	Seg2	Seg3	Seg4	Lap Time	km/h	Local Time
1		16.243	30.798	25.112	1'52.864	266,0	11:02'16.159
2	34.791	15.766	30.659	24.492	1'45.708	274,1	11:04'01.867
3	34.726	15.663	30.428	24.545	1'45.362	275,5	11:05'47.229
4	34.766	15.580	30.504	24.563	1'45.413	274,8	11:07'32.642
5	34.728	15.502	30.409	24.465	1'45.104	276,2	11:09'17.746
6	35.806	15.380	30.411	24.621	1'46.218	273,4	11:11'03.964
7	34.646	15.425	30.694	24.351	1'45.116	276,9	11:12'49.080
8	34.945	15.557	30.871	24.248	1'45.621	275,5	11:14'34.701
9	35.258	15.446	30.749	24.239	1'45.692	274,1	11:16'20.393
Race Time 17'47.102							

9° 95 T. MACKENZIE [1'45.315]							
Lap	Seg1	Seg2	Seg3	Seg4	Lap Time	km/h	Local Time
1		16.307	31.077	24.937	1'53.371	274,1	11:02'16.666
2	35.245	15.597	30.726	24.742	1'46.310	275,5	11:04'02.976
3	34.702	15.840	30.613	24.493	1'45.648	276,9	11:05'48.624
4	35.077	15.457	30.504	24.277	1'45.315	277,6	11:07'33.939
5	34.893	15.704	30.758	24.390	1'45.745	266,7	11:09'19.684
6	34.814	15.734	30.868	24.521	1'45.937	274,1	11:11'05.621
7	35.669	15.471	30.830	24.382	1'46.352	276,2	11:12'51.973
8	34.926	15.480	30.770	24.376	1'45.552	273,4	11:14'37.525
9	35.121	15.566	30.963	24.447	1'46.097	272,0	11:16'23.622
10	35.254	15.706	30.985	24.830	1'46.775	274,1	11:18'10.397
Race Time 17'47.102							

10° 17 R. VICKERS [1'45.876]							
Lap	Seg1	Seg2	Seg3	Seg4	Lap Time	km/h	Local Time
1		16.120	31.527	25.233	1'54.218	261,5	11:02'17.513
2	35.291	15.743	30.667	24.611	1'46.312	273,4	11:04'03.825
3	34.937	15.717	30.937	24.642	1'46.233	276,9	11:05'50.058
4	34.937	15.587	30.641	24.711	1'45.876	274,1	11:07'35.934
5	34.894	15.813	30.991	24.607	1'46.305	275,5	11:09'22.239
6	34.912	15.555	30.914	24.849	1'46.230	276,2	11:11'08.469
7	35.039	15.589	30.851	24.436	1'45.915	273,4	11:12'54.384
Race Time 17'47.102							

13/04/2025 P = Pits In/Out - C = Lap Time Cancelled

These data/results cannot be reproduced, stored and/or transmitted in whole or in part by any manner of electronic, mechanical, photocopying, recording, broadcasting or otherwise now known or herein after developed without the previous express consent by the copyright owner, except for reproduction in daily press and regular printed publications on sale to the public within 60 days of the event related to those data/results and always provided that copyright symbol appears together as follows below.

© DORNA WSBK ORGANIZATION Srl 2025

Pirelli Dutch Round, 11-13 April 2025

Chronological Analysis Tissot Superspole Race

Start at 11:00'23.295

2 / 3

8	35.007	15.495	31.041	24.521	1'46.064	276.9	11:14'40.448	6	34.951	15.806	31.508	25.216	1'47.481	269,3	11:11'15.124
9	35.157	15.438	31.010	24.348	1'45.953	276.9	11:16'26.401	7	35.227	15.896	31.211	25.119	1'47.453	270,0	11:13'02.577
10	35.163	15.505	30.939	24.363	1'45.970	275.5	11:18'12.371	8	35.463	15.864	31.213	24.987	1'47.527	270,7	11:14'50.104

Race Time 17'49.076

11° 22 A. LOWES [1'45.500]

Lap	Seg.1	Seg.2	Seg.3	Seg.4	Lap Time	km/h	Local Time
1		15.916	30.712	24.888	1'51.910	274,1	11:02'15.205
2	34.718	15.520	30.584	24.678	1'45.500	275,5	11:04'00.705
3	34.848	15.606	30.882	24.785	1'46.121	272,0	11:05'46.826
4	35.277	15.655	30.713	24.656	1'46.301	270,7	11:07'33.127
5	35.519	16.102	31.258	24.685	1'47.564	273,4	11:09'20.691
6	34.936	15.665	30.989	24.788	1'46.378	274,8	11:11'07.069
7	35.253	15.696	30.863	24.475	1'46.287	278.4	11:12'53.356
8	35.138	15.504	31.139	24.662	1'46.443	274,8	11:14'39.799
9	35.151	15.439	31.177	24.352	1'46.119	272,7	11:16'25.918
10	35.297	15.558	30.973	24.850	1'46.678	275,5	11:18'12.596

Race Time 17'49.301

16° 31 G. GERLOFF [1'47.265]

Lap	Seg.1	Seg.2	Seg.3	Seg.4	Lap Time	km/h	Local Time
1		16.159	31.434	25.563	1'54.830	263,4	11:02'18.125
2	35.783	15.860	31.143	25.156	1'47.942	275,5	11:04'06.067
3	35.534	15.789	31.546	25.152	1'48.021	276,9	11:05'54.088
4	35.300	15.894	30.978	25.214	1'47.386	279,1	11:07'41.474
5	35.251	15.707	30.915	25.544	1'47.417	276,2	11:09'28.891
6	35.454	15.757	31.112	25.087	1'47.410	279,8	11:11'16.301
7	35.189	15.795	31.148	25.133	1'47.265	279,8	11:13'03.566
8	35.431	15.794	31.136	25.210	1'47.571	276,9	11:14'51.137
9	35.341	15.694	31.474	25.212	1'47.721	279,1	11:16'38.858
10	35.894	15.809	31.340	25.684	1'48.727	277,6	11:18'27.585

Race Time 18'02.445

12° 47 A. BASSANI [1'45.481]

Lap	Seg.1	Seg.2	Seg.3	Seg.4	Lap Time	km/h	Local Time
1		16.257	31.002	25.287	1'52.873	280.5	11:02'16.168
2	35.152	15.755	30.750	24.641	1'46.298	279,8	11:04'02.466
3	34.693	15.559	30.752	24.477	1'45.481	280.5	11:05'47.947
4	34.766	15.538	30.687	24.703	1'45.694	277,6	11:07'33.641
5	35.488	15.952	31.085	24.640	1'47.165	276,2	11:09'20.806
6	35.160	15.551	31.003	24.625	1'46.339	277,6	11:11'07.145
7	34.975	15.463	31.009	24.554	1'46.001	277,6	11:12'53.146
8	35.050	15.516	31.108	24.692	1'46.366	274,1	11:14'39.512
9	35.017	15.483	31.138	24.585	1'46.223	274,8	11:16'25.735
10	35.185	15.565	31.155	24.733	1'46.638	274,8	11:18'12.373

Race Time 17'49.078 + 0.664Pen

17° 77 D. AEGERTER [1'42.697]

Lap	Seg.1	Seg.2	Seg.3	Seg.4	Lap Time	km/h	Local Time
1		16.796	33.105	26.694	2'00.308	270,0	11:02'23.603
2	37.100	16.352	32.581	26.226	1'52.259	276,2	11:04'15.862
3	36.515	16.358	32.256	26.069	1'51.198	276,2	11:06'07.060
4	35.984	16.068	31.509	25.410	1'48.971	276,2	11:07'56.031
5	35.748	15.874	31.598	25.017	1'48.237	278,4	11:09'44.268
6	35.501	16.185	31.453	24.972	1'48.111	278,4	11:11'32.379
7	35.124	15.889	31.222	24.604	1'46.839	274,8	11:13'19.218
8	34.627	15.706	30.726	24.088	1'45.147	277,6	11:15'04.365
9	34.640	15.534	30.284	23.829	1'44.287	278,4	11:16'48.652
10	34.238	15.315	29.639	23.505	1'42.697	280,5	11:18'31.349

Race Time 18'08.054

13° 9 D. PETRUCCI [1'46.108]

Lap	Seg.1	Seg.2	Seg.3	Seg.4	Lap Time	km/h	Local Time
1		16.468	31.003	25.069	1'53.203	254,1	11:02'16.498
2	35.233	15.792	30.956	24.797	1'46.778	279,8	11:04'03.276
3	34.870	15.688	30.803	24.747	1'46.108	278,4	11:05'49.384
4	36.094	15.893	30.889	24.741	1'47.617	278,4	11:07'37.001
5	34.916	15.780	31.061	24.775	1'46.532	279,1	11:09'23.533
6	35.301	15.725	31.144	24.705	1'46.875	278,4	11:11'10.408
7	35.223	15.898	31.213	24.715	1'47.049	280.5	11:12'57.457
8	35.287	15.928	31.339	24.633	1'47.187	276,2	11:14'44.644
9	35.084	15.852	31.326	24.826	1'47.088	277,6	11:16'31.732
10	35.538	16.002	31.290	25.139	1'47.969	275,5	11:18'19.701

Race Time 17'56.406

18° 99 B. SOFUOGLU [1'46.797]

Lap	Seg.1	Seg.2	Seg.3	Seg.4	Lap Time	km/h	Local Time
1		17.157	33.306	26.666	2'02.722	259,0	11:02'26.017
2	37.440	16.665	32.871	26.076	1'53.052	270,7	11:04'19.069
3	36.543	16.294	32.264	25.355	1'50.456	273,4	11:06'09.525
4	36.118	16.651	31.564	25.421	1'49.754	260,9	11:07'59.279
5	36.263	16.309	31.753	25.731	1'50.056	271,4	11:09'49.335
6	35.269	16.009	31.334	24.951	1'47.563	274,1	11:11'36.898
7	35.021	15.804	31.213	24.904	1'46.942	274,8	11:13'23.840
8	34.681	15.909	31.368	24.839	1'46.797	276,2	11:15'10.637
9	35.311	15.954	31.651	24.889	1'47.805	274,8	11:16'58.442
10	35.101	15.996	31.547	24.780	1'47.424	274,8	11:18'45.866

Race Time 18'22.571

14° 7 I. LECUONA [1'47.159]

Lap	Seg.1	Seg.2	Seg.3	Seg.4	Lap Time	km/h	Local Time
1		16.167	31.497	25.291	1'54.139	276,2	11:02'17.434
2	35.417	15.972	31.182	25.023	1'47.594	266,0	11:04'05.028
3	35.230	15.929	31.194	25.201	1'47.554	275,5	11:05'52.582
4	35.191	15.996	31.160	25.193	1'47.540	275,5	11:07'40.122
5	35.052	15.873	31.255	25.008	1'47.188	273,4	11:09'27.310
6	36.215	15.910	31.207	25.097	1'48.429	275,5	11:11'15.739
7	35.169	15.930	31.209	25.154	1'47.462	277,6	11:13'03.201
8	35.331	15.877	31.285	24.865	1'47.358	274,1	11:14'50.559
9	35.293	15.832	31.335	25.124	1'47.584	275,5	11:16'38.143
10	35.318	15.745	31.237	24.859	1'47.159	274,1	11:18'25.302

Race Time 18'02.007

19° 21 Z. ZAIDI [1'48.660]

Lap	Seg.1	Seg.2	Seg.3	Seg.4	Lap Time	km/h	Local Time
1		17.041	32.711	26.809	2'00.582	248,8	11:02'23.877
2	36.896	16.474	32.124	25.956	1'51.450	266,7	11:04'15.327
3	36.022	16.562	31.555	26.011	1'50.150	267,3	11:06'05.477
4	35.926	16.355	31.229	25.695	1'49.205	267,3	11:07'54.682
5	35.922	16.194	31.353	25.561	1'49.030	269,3	11:09'43.712
6	35.715	16.147	31.377	25.421	1'48.660	267,3	11:11'32.372
7	35.720	16.173	31.571	25.946	1'49.410	270,7	11:13'21.782
8	35.961	16.479	31.342	25.663	1'49.445	265,4	11:15'11.227
9	36.203	16.633	31.884	25.788	1'50.508	268,7	11:17'01.735
10	36.277	16.748	31.933	26.363	1'51.321	264,7	11:18'53.056

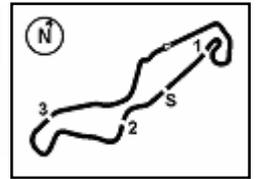
Race Time 18'29.761

15° 20 J. O'HALLORAN [1'46.875]

Lap	Seg.1	Seg.2	Seg.3	Seg.4	Lap Time	km/h	Local Time
1		16.173	31.392	25.837	1'55.960	268,7	11:02'19.255
2	35.191	15.866	30.998	24.895	1'46.950	270,7	11:04'06.205
3	35.185	16.224	30.964	25.068	1'47.441	268,0	11:05'53.646
4	35.018	15.857	30.937	25.063	1'46.875	270,7	11:07'40.521
5	35.192	15.824	31.088	25.018	1'47.122	271,4	11:09'27.643

RET 11 N. BULEGA [1'44.958]

Lap	Seg.1	Seg.2	Seg.3	Seg.4	Lap Time	km/h	Local Time
1		15.552	30.515	24.692	1'49.602	279,8	11:02'12.897
2	35.346	15.48					



Start at 11:00'23.295

4	34.683	15.247	30.467	24.561	1'44.958	283,5	11:07'28.871
5	34.690	15.227	30.611	24.555	1'45.083	282,7	11:09'13.954
6	34.727	15.316	30.681	24.625	1'45.349	281,3	11:10'59.303
7	36.392	31.872	37.329	39.443	2'25.036P	117,8	11:13'24.339

Race Time 13'01.044

RET **29 A. IANNONE**

Lap	Seg1	Seg2	Seg3	Seg4	Lap Time	km/h	Local Time
1		15.820	31.108	56.678	2'23.192P	276,2	11:02'46.487

Race Time 2'23.192

RET **97 X. VIERGE**

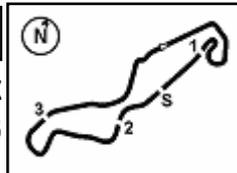
Lap	Seg1	Seg2	Seg3	Seg4	Lap Time	km/h	Local Time
1		18.748	35.269	35.225	3'20.122P	236,8	11:03'43.417

Race Time 3'20.122

13/04/2025 P = Pits In/Out - C = Lap Time Cancelled

These data/results cannot be reproduced, stored and/or transmitted in whole or in part by any manner of electronic, mechanical, photocopying, recording, broadcasting or otherwise now known or herein after developed without the previous express consent by the copyright owner, except for reproduction in daily press and regular printed publications on sale to the public within 60 days of the event related to those data/results and always provided that copyright symbol appears together as follows below.

© DORNA WSBK ORGANIZATION Srl 2025



Pirelli Dutch Round, 11-13 April 2025

Best Laps & Speeds

TT Circuit Assen 4.542 m

No.	Rider Bike	Nat	Best Lap		FP1		FP2		FP3		SP		RC1		WUP		SPRC	
			LL	SPD	LL	SPD	LL	SPD	LL	SPD	LL	SPD	LL	SPD	LL	SPD	LL	SPD
1	14 S. LOWES Ducati Panigale V4R	GBR	1'32.596 78 293,5		1'35.283 18 289,5	1'34.135 21 288,0	1'34.117 12 293,5	1'32.596 7 291,1	1'34.245 6 290,3	1'45.741 4 279,1	1'44.296 10 278,4							
2	11 N. BULEGA Ducati Panigale V4R	ITA	1'32.760 91 299,2		1'34.637 21 291,9	1'33.592 20 291,1	1'33.366 10 299,2	1'32.760 7 295,9	1'33.581 21 292,7	1'45.102 5 282,0	1'44.958 7 283,5							
3	1 T. RAZGATLIOGLU BMW M1000RR	TUR	1'32.815 82 293,5		1'34.467 15 285,0	1'33.911 20 285,7	1'33.561 9 291,1	1'32.815 7 292,7	1'33.921 21 293,5		1'44.096 10 276,2							
4	47 A. BASSANI bimota KB998 Rimini	ITA	1'32.899 84 294,3		1'35.458 17 284,2	1'33.844 17 285,7	1'33.654 9 286,5	1'32.899 7 288,8	1'34.948 20 294,3	1'50.704 4 272,7	1'45.481 10 280,5							
5	19 A. BAUTISTA Ducati Panigale V4R	ESP	1'32.901 78 300,8		1'34.365 19 295,9	1'34.025 22 294,3	1'33.734 10 297,5	1'32.901 7 295,9	1'33.804 6 300,8	1'48.415 4 284,2	1'44.728 10 285,7							
6	55 A. LOCATELLI Yamaha YZF R1	ITA	1'32.959 90 288,8		1'34.946 20 288,8	1'34.014 18 286,5	1'33.359 11 288,8	1'32.959 7 287,2	1'34.235 21 288,8	1'45.601 3 273,4	1'45.391 10 277,6							
7	9 D. PETRUCCI Ducati Panigale V4R	ITA	1'33.130 90 295,1		1'35.095 16 291,9	1'34.232 21 291,9	1'33.520 11 292,7	1'33.130 6 292,7	1'34.253 21 295,1	1'46.556 5 275,5	1'46.108 10 280,5							
8	87 R. GARDNER Yamaha YZF R1	AUS	1'33.169 88 289,5		1'34.988 18 283,5	1'34.540 20 283,5	1'33.645 9 287,2	1'33.169 6 284,2	1'34.454 21 289,5	1'47.445 4 273,4	1'45.512 10 279,8							
9	22 A. LOWES bimota KB998 Rimini	GBR	1'33.235 96 289,5		1'35.220 19 288,8	1'34.620 24 285,7	1'33.966 11 288,8	1'33.235 6 289,5	1'34.209 21 288,8	1'46.889 5 273,4	1'45.500 10 278,4							
10	29 A. IANNONE Ducati Panigale V4R	ITA	1'33.272 57 296,7		1'34.760 17 291,9	1'34.142 14 291,9	1'33.957 9 294,3	1'33.272 6 292,7	1'34.374 6 296,7	1'48.041 4 279,8		1 276,2						
11	77 D. AEGERTER Yamaha YZF R1	SUI	1'33.274 94 292,7		1'34.865 22 287,2	1'34.506 20 285,0	1'34.442 10 291,1	1'33.274 7 289,5	1'34.861 21 292,7	1'53.774 4 270,7	1'42.697 10 280,5							
12	5 Y. MONTELLA Ducati Panigale V4R	ITA	1'33.401 72 293,5		1'35.880 19 291,1	1'34.490 21 288,8	1'33.937 10 291,1	1'33.401 6 293,5	1'34.220 1 289,5	1'46.220 5 279,1	1'45.345 10 281,3							
13	60 M. VAN DER MARK BMW M1000RR	NED	1'33.451 77 292,7		1'34.936 17 285,0	1'34.360 19 287,2	1'41.569 3 289,5	1'33.451 7 288,0	1'34.271 21 292,7		1'45.104 10 276,9							
14	7 I. LECUONA Honda CBR1000 RR-R	ESP	1'33.469 91 291,9		1'35.391 17 285,7	1'35.249 19 285,0	1'34.570 12 288,0	1'33.469 7 290,3	1'34.462 21 291,9	1'47.457 5 272,7	1'47.159 10 277,6							
15	95 T. MACKENZIE Honda CBR1000 RR-R	GBR	1'33.539 83 289,5		1'35.637 16 285,7	1'34.787 16 283,5	1'34.644 9 288,8	1'33.539 7 289,5	1'35.081 21 287,2	1'49.290 4 270,7	1'45.315 10 277,6							
16	45 S. REDDING Ducati Panigale V4R	GBR	1'33.597 82 292,7		1'35.400 18 290,3	1'34.422 18 288,8	1'35.326 5 292,7	1'33.597 5 291,9	1'34.843 21 291,1	1'45.704 5 278,4	1'44.888 10 281,3							
17	31 G. GERLOFF Kawasaki ZX-10RR	USA	1'33.646 94 293,5		1'35.319 20 286,5	1'34.848 22 288,0	1'34.543 9 292,7	1'33.646 7 293,5	1'35.265 21 291,9	1'48.993 5 269,3	1'47.265 10 279,8							
18	97 X. VIERGE Honda CBR1000 RR-R	ESP	1'33.690 66 295,1		1'38.160 1 280,5	1'34.715 21 287,2	1'34.661 11 293,5	1'33.690 7 293,5	1'34.678 21 295,1	1'49.102 4 264,7		1 236,8						
19	99 B. SOFUOGLU Yamaha YZF R1	TUR	1'34.133 57 286,5		1'36.461 18 284,2	1'35.558 7 285,0	1'34.167 10 286,5	1'34.133 7 284,2	1'34.986 5 286,5		1'46.797 10 276,2							
20	53 T. RABAT Yamaha YZF R1	ESP	1'34.737 81 286,5		1'35.993 20 283,5	1'34.898 22 284,2	1'35.575 7 282,0	1'34.737 6 286,5	1'35.295 21 286,5	1'52.025 5 265,4								
21	17 R. VICKERS Ducati Panigale V4R	GBR	1'34.819 88 291,1		1'35.966 18 288,8	1'35.594 15 287,2	1'35.534 12 291,1	1'34.819 7 291,1	1'35.665 21 288,0	1'47.817 5 262,1	1'45.876 10 276,9							
22	20 J. O'HALLORAN Yamaha YZF R1	AUS	1'35.165 90 287,2		1'37.793 20 280,5	1'35.559 16 282,0	1'35.902 12 287,2	1'35.165 6 284,2	1'36.767 21 282,0	1'47.499 5 267,3	1'46.875 10 272,7							
23	21 Z. ZAIDI Honda CBR1000 RR-R	MAS	1'37.256 79 285,7		1'40.003 19 279,1	1'39.152 15 278,4	1'38.017 8 285,7	1'37.256 6 285,7	1'37.824 21 283,5		1'48.660 10 270,7							

13/04/2025

These data/results cannot be reproduced, stored and/or transmitted in whole or in part by any manner of electronic, mechanical, photocopying, recording, broadcasting or otherwise now known or herein after developed without the previous express consent by the copyright owner, except for reproduction in daily press and regular printed publications on sale to the public within 60 days of the event related to those data/results and always provided that copyright symbol appears together as follows below.

© DORNA WSBK ORGANIZATION Srl 2025

FICR PERUGIA TIMING



Pirelli Dutch Round, 11-13 April 2025

Fastest Laps Tissot Superpole Race

No.	Rider	Nat	Team	Bike	Class	Lap	Time	Gap
1	77 D. AEGERTER	SUI	GYTR GRT Yamaha WorldSBK Team	Yamaha YZF R1		10	1'42.697	
2	1 T. RAZGATLIOGLU	TUR	ROKIT BMW Motorrad WorldSBK Team	BMW M1000RR		5	1'44.096	1.399
3	14 S. LOWES	GBR	ELF Marc VDS Racing Team	Ducati Panigale V4R	IND	5	1'44.296	1.599
4	19 A. BAUTISTA	ESP	Aruba.it Racing - Ducati	Ducati Panigale V4R		9	1'44.728	2.031
5	45 S. REDDING	GBR	MGM BONDVO Racing	Ducati Panigale V4R	IND	4	1'44.888	2.191
6	11 N. BULEGA	ITA	Aruba.it Racing - Ducati	Ducati Panigale V4R		4	1'44.958	2.261
7	60 M. VAN DER MARK	NED	ROKIT BMW Motorrad WorldSBK Team	BMW M1000RR		5	1'45.104	2.407
8	95 T. MACKENZIE	GBR	PETRONAS MIE Honda Racing Team	Honda CBR1000 RR-R	IND	4	1'45.315	2.618
9	5 Y. MONTELLA	ITA	Barni Spark Racing Team	Ducati Panigale V4R	IND	5	1'45.345	2.648
10	55 A. LOCATELLI	ITA	Pata Maxus Yamaha	Yamaha YZF R1		10	1'45.391	2.694
11	47 A. BASSANI	ITA	bimota by Kawasaki Racing Team	bimota KB998 Rimini		3	1'45.481	2.784
12	22 A. LOWES	GBR	bimota by Kawasaki Racing Team	bimota KB998 Rimini		2	1'45.500	2.803
13	87 R. GARDNER	AUS	GYTR GRT Yamaha WorldSBK Team	Yamaha YZF R1		10	1'45.512	2.815
14	17 R. VICKERS	GBR	Motocorsa Racing	Ducati Panigale V4R	IND	4	1'45.876	3.179
15	9 D. PETRUCCI	ITA	Barni Spark Racing Team	Ducati Panigale V4R	IND	3	1'46.108	3.411
16	99 B. SOFUOGLU	TUR	Yamaha Motoxracing WorldSBK Team	Yamaha YZF R1	IND	8	1'46.797	4.100
17	20 J. O'HALLORAN	AUS	Pata Maxus Yamaha	Yamaha YZF R1		4	1'46.875	4.178
18	7 I. LECUONA	ESP	Honda HRC	Honda CBR1000 RR-R		10	1'47.159	4.462
19	31 G. GERLOFF	USA	Kawasaki WorldSBK Team	Kawasaki ZX-10RR		7	1'47.265	4.568
20	21 Z. ZAIDI	MAS	PETRONAS MIE Honda Racing Team	Honda CBR1000 RR-R	IND	6	1'48.660	5.963

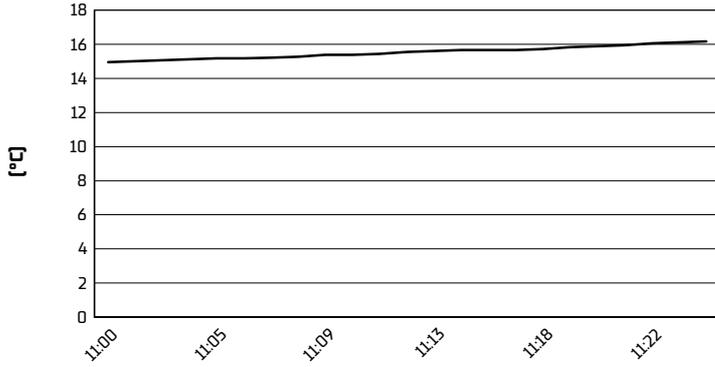
13/04/2025

These data/results cannot be reproduced, stored and/or transmitted in whole or in part by any manner of electronic, mechanical, photocopying, recording, broadcasting or otherwise now known or herein after developed without the previous express consent by the copyright owner, except for reproduction in daily press and regular printed publications on sale to the public within 60 days of the event related to those data/results and always provided that copyright symbol appears together as follows below.

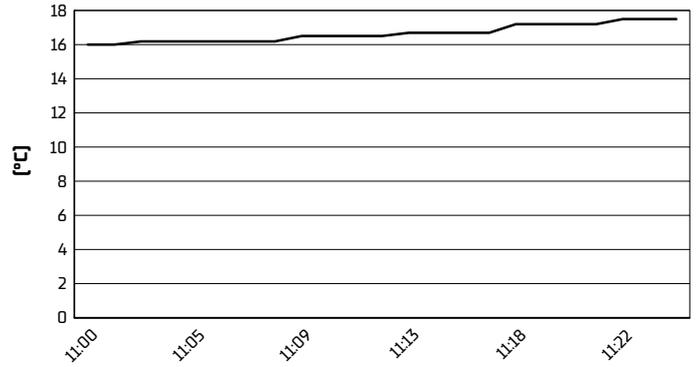
© DORNA WSBK ORGANIZATION Srl 2025

Pirelli Dutch Round, 11-13 April 2025
Weather Report Tissot Superpole Race
Session started 11:00 - Session ended 11:25


Air Temperature



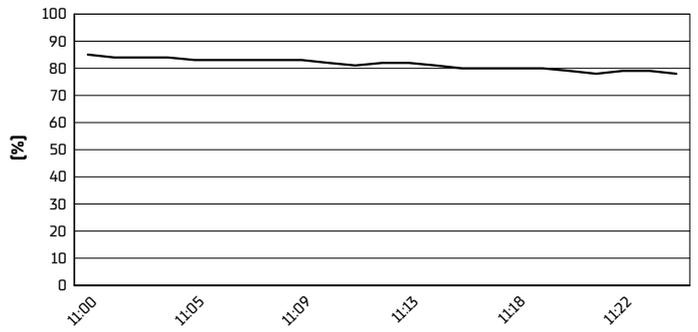
Track Temperature



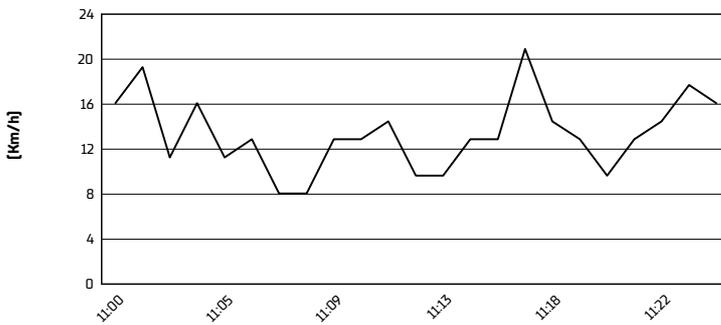
Air Pressure



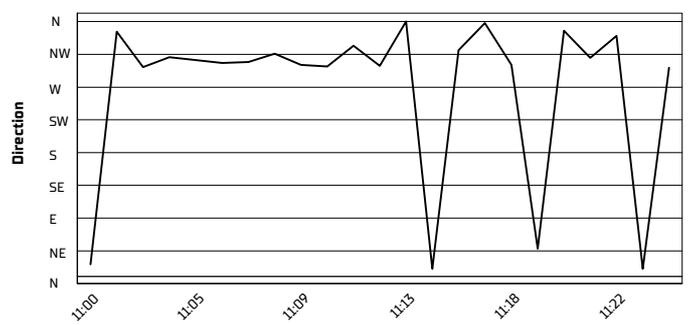
Humidity



Wind Speed



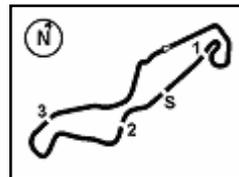
Wind Direction



13/04/2025

These data/results cannot be reproduced, stored and/or transmitted in whole or in part by any manner of electronic, mechanical, photocopying, recording, broadcasting or otherwise now known or herein after developed without the previous express consent by the copyright owner, except for reproduction in daily press and regular printed publications on sale to the public within 60 days of the event related to those data/results and always provided that copyright symbol appears together as follows below.

© DORNA WSBK ORGANIZATION Srl 2025



TT Circuit Assen 4.542 m

Pirelli Dutch Round, 11-13 April 2025
Starting Grid - Race 2 [21 Laps x 4,542 km = 95,382 km]

1	1	1 RAZGATLIOGLU T. BMW	2	14 LOWES S. Ducati	3	19 BAUTISTA A. Ducati
2	4	55 LOCATELLI A. Yamaha	5	60 VAN DER MARK M. BMW	6	45 REDDING S. Ducati
3	7	87 GARDNER R. Yamaha	8	5 MONTELLA Y. Ducati	9	95 MACKENZIE T. Honda
4	10	11 BULEGA N. Ducati	11	47 BASSANI A. bimota	12	9 PETRUCCI D. Ducati
5	13	22 LOWES A. bimota	14	29 IANNO A. Ducati	15	77 AEGERTER D. Yamaha
6	16	7 LECUONA I. Honda	17	31 GERLOFF G. Kawasaki	18	97 VIERGE X. Honda
7	19	99 SOFUOGLU B. Yamaha	20	53 RABAT T. Yamaha	21	17 VICKERS R. Ducati
8	22	20 O'HALLORAN J. Yamaha	23	21 ZAIDI Z. Honda		

N.97 (Vierge X.) has been penalized with a Long Lap Penalty - Irresponsible Riding during Superpole Race - Causing a crash

13/04/2025 The Race Director

* = Penalized

These data/results cannot be reproduced, stored and/or transmitted in whole or in part by any manner of electronic, mechanical, photocopying, recording, broadcasting or otherwise now known or herein after developed without the previous express consent by the copyright owner, except for reproduction in daily press and regular printed publications on sale to the public within 60 days of the event related to those data/results and always provided that copyright symbol appears together as follows below. © DORNA WSBK ORGANIZATION Srl 2025